TOWN OF HYPOLUXO, FLORIDA FINANCIAL REPORT FOR THE FISCAL YEAR ENDED SEPTEMBER 30, 2020

TOWN OF HYPOLUXO, FLORIDA

TABLE OF CONTENTS

	Page
INDEPENDENT AUDITOR'S REPORT	1-2
MANAGEMENT'S DISCUSSION AND ANALYSIS	3-6
BASIC FINANCIAL STATEMENTS	
Government-Wide Financial Statements:	_
Statement of Net Position	7
Statement of Activities	8
Fund Financial Statements: Balance Sheet – Governmental Funds	9
Reconciliation of the Balance Sheet – Governmental Funds	9
to the Statement of Net Position	10
Statement of Revenues, Expenditures and Changes in Fund Balances –	10
Governmental Funds	11
Reconciliation of the Statement of Revenues, Expenditures and Changes in	
Fund Balances of Governmental Funds to the Statement of Activities	12
Notes to the Financial Statements	13-21
REQUIRED SUPPLEMENTARY INFORMATION Schedule of Revenues, Expenditures and Changes in Fund Balances – Budget and Actual – General Fund Notes to Required Supplementary Information	22 23
SUPPLEMENTAL INFORMATION Selected Trend Information	24-26
INDEPENDENT AUDITOR'S REPORT ON INTERNAL CONTROL OVER FINANCIAL REPORTING AND ON COMPLIANCE AND OTHER MATTERS BASED ON AN AUDIT OF FINANCIAL STATEMENTS PERFORMED IN ACCORDANCE WITH GOVERNMENT AUDITING STANDARDS	27-28
INDEPENDENT AUDITOR'S REPORT ON COMPLIANCE WITH THE REQUIREMENTS OF SECTION 218.415, FLORIDA STATUTES, REQUIRED BY RULE 10.556(10) OF THE AUDITOR GENERAL OF THE STATE OF FLORIDA	29
MANAGEMENT LETTER PURSUANT TO THE RULES OF THE AUDITOR GENERAL OF THE STATE OF FLORIDA	30-31



951 Yamato Road • Suite 280 Boca Raton, Florida 33431 (561) 994-9299 • (800) 299-4728 Fax (561) 994-5823 www.graucpa.com

INDEPENDENT AUDITOR'S REPORT

To the Town Council Town of Hypoluxo, Florida

Report on the Financial Statements

We have audited the accompanying financial statements of the governmental activities and each major fund of the Town of Hypoluxo (the "Town") as of and for the fiscal year ended September 30, 2020, and the related notes to the financial statements, which collectively comprise the Town's basic financial statements as listed in the table of contents.

Management's Responsibility for the Financial Statements

Management is responsible for the preparation and fair presentation of these financial statements in accordance with accounting principles generally accepted in the United States of America; this includes the design, implementation, and maintenance of internal control relevant to the preparation and fair presentation of financial statements that are free from material misstatement, whether due to fraud or error.

Auditor's Responsibility

Our responsibility is to express opinions on these financial statements based on our audit. We conducted our audit in accordance with auditing standards generally accepted in the United States of America and the standards applicable to financial audits contained in *Government Auditing Standards*, issued by the Comptroller General of the United States. Those standards require that we plan and perform the audit to obtain reasonable assurance about whether the financial statements are free from material misstatement.

An audit involves performing procedures to obtain audit evidence about the amounts and disclosures in the financial statements. The procedures selected depend on the auditor's judgment, including the assessment of the risks of material misstatement of the financial statements, whether due to fraud or error. In making those risk assessments, the auditor considers internal control relevant to the entity's preparation and fair presentation of the financial statements in order to design audit procedures that are appropriate in the circumstances, but not for the purpose of expressing an opinion on the effectiveness of the entity's internal control. Accordingly, we express no such opinion. An audit also includes evaluating the appropriateness of accounting policies used and the reasonableness of significant accounting estimates made by management, as well as evaluating the overall presentation of the financial statements.

We believe that the audit evidence we have obtained is sufficient and appropriate to provide a basis for our audit opinions.

Opinions

In our opinion, the financial statements referred to above present fairly, in all material respects, the respective financial position of the governmental activities and each major fund of the Town of Hypoluxo as of September 30, 2020, and the respective changes in financial position thereof for the fiscal year then ended in accordance with accounting principles generally accepted in the United States of America.

Other Matters

Required Supplementary Information

Accounting principles generally accepted in the United States of America require that the management's discussion and analysis and budgetary comparison information be presented to supplement the basic financial statements. Such information, although not a part of the basic financial statements, is required by the Governmental Accounting Standards Board, who considers it to be an essential part of financial reporting for placing the basic financial statements in an appropriate operational, economic, or historical context. We have applied certain limited procedures to the required supplementary information in accordance with auditing standards generally accepted in the United States of America, which consisted of inquiries of management about the methods of preparing the information and comparing the information for consistency with management's responses to our inquiries, the basic financial statements, and other knowledge we obtained during our audit of the basic financial statements. We do not express an opinion or provide any assurance on the information because the limited procedures do not provide us with sufficient evidence to express an opinion or provide any assurance.

Other Information

Our audit was conducted for the purpose of forming opinions on the financial statements that collectively comprise the Town's basic financial statements. The selected trend information is presented for purposes of additional analysis and is not a required part of the basic financial statements.

The selected trend information has not been subjected to the auditing procedures applied in the audit of the basic financial statements and, accordingly, we do not express an opinion or provide any assurance on it.

Other Reporting Required by Government Auditing Standards

In accordance with *Government Auditing Standards*, we have also issued our report dated June 29, 2021, on our consideration of the Town's internal control over financial reporting and on our tests of its compliance with certain provisions of laws, regulations, contracts, grant agreements and other matters. The purpose of that report is solely to describe the scope of our testing of internal control over financial reporting and compliance and the results of that testing, and not to provide an opinion on the effectiveness of the Town's internal control over financial reporting or on compliance. That report is an integral part of an audit performed in accordance with *Government Auditing Standards* in considering the Town's internal control over financial reporting and compliance.

D' hav & associates

June 29, 2021

MANAGEMENT'S DISCUSSION AND ANALYSIS

Our discussion and analysis of the Town of Hypoluxo, Florida's (the "Town") financial accomplishments provides an overview of the Town's financial activities for the fiscal year ended September 30, 2020. Please read it in conjunction with the Town's Independent Auditor's Report, basic financial statements, accompanying notes and supplementary information to the basic financial statements themselves.

FINANCIAL HIGHLIGHTS

The assets of the Town exceeded its liabilities at the close of the fiscal year ended September 30, 2020 by \$5,121,221 (net position). Of this amount, \$2,944,739 (unrestricted net position) may be used to meet the Town's ongoing obligations to residents.

The change in the Town's total net position in comparison with the prior fiscal year was \$106,050, an increase. The key components of the Town's net position and change in net position are reflected in the table in the government-wide financial analysis section.

At September 30, 2020, the Town's governmental funds reported combined ending fund balances of \$4,069,874, an increase of \$108,371 in comparison with the prior fiscal year. Of that amount, \$23,143 is nonspendable for prepaid expenses, \$34,465 is assigned for capital projects; \$353,142 is restricted for infrastructure projects, \$1,000,280 is restricted for purchase of the water plant and the remainder is unassigned and available for spending at the Town's discretion.

OVERVIEW OF FINANCIAL STATEMENTS

This discussion and analysis are intended to serve as the introduction to the Town's basic financial statements. The Town's basic financial statements are comprised of three components: 1) government-wide financial statements, 2) fund financial statements, and 3) notes to the financial statements. This report also contains other supplementary information in addition to the basic financial statements themselves.

Government-Wide Financial Statements

The government-wide financial statements are designed to provide readers with a broad overview of the Town's finances, in a manner similar to a private-sector business.

The statement of net position presents information on all the Town's assets, deferred outflows of resources, liabilities, and deferred inflows of resources with the residual amount being reported as net position. Over time, increases or decreases in net position may serve as a useful indicator of whether the financial position of the Town is improving or deteriorating.

The statement of activities presents information showing how the government's net position changed during the most recent fiscal year. All changes in net position are reported as soon as the underlying event giving rise to the change occurs, regardless of the timing of related cash flows. Thus, revenues and expenses are reported in this statement for some items that will only result in cash flows in future fiscal periods.

Both of the government-wide financial statements distinguish functions of the Town that are principally supported by taxes, grants and special assessments (governmental activities) and other functions that are intended to recover all or a significant portion of their costs through user fees. The Town does not have any business-type activities. The governmental activities of the Town include operation and management functions (general government, public safety, physical environment, and human resources) and capital project.

Fund Financial Statements

A fund is a grouping of related accounts that is used to maintain control over resources that have been segregated for specific activities or objectives. The Town, like other state and local governments, uses fund accounting to ensure and demonstrate compliance with finance-related legal requirements. All of the funds of the Town are governmental funds.

OVERVIEW OF FINANCIAL STATEMENTS (Continued)

Governmental Funds

Governmental funds are used to account for essentially the same functions reported as governmental activities in the government-wide financial statements. However, unlike the government-wide financial statements, governmental fund financial statements focus on near-term inflows and outflows of spendable resources, as well as on balances of spendable resources available at the end of the fiscal year. Such information may be useful in evaluating a Town's near-term financing requirements.

Because the focus of governmental funds is narrower than that of the government-wide financial statements, it is useful to compare the information presented for governmental funds with similar information presented for governmental activities in the government-wide financial statements. By doing so, readers may better understand the long-term impact of the Town's near-term financing decisions. Both the governmental fund balance sheet and the governmental fund statement of revenues, expenditures, and changes in fund balance provide a reconciliation to facilitate this comparison between governmental funds and governmental activities.

The Town maintains two governmental funds for external reporting. Information is presented separately in the governmental fund balance sheet and the governmental fund statement of revenues, expenditures, and changes in fund balances for the general fund and capital projects fund, all of which are considered to be major funds.

The Town adopts an annual appropriated budget for its general fund. A budgetary comparison schedule has been provided for the general fund to demonstrate compliance with the budget.

Notes to the Financial Statements

The notes provide additional information that is essential to a full understanding of the data provided in the government-wide and fund financial statements.

GOVERNMENT-WIDE FINANCIAL ANALYSIS

As noted earlier, net position may serve over time as a useful indicator of an entity's financial position. In the case of the Town, assets exceeded liabilities at the close of the most recent fiscal year.

NET POSITION

Key components of the Town's net position are reflected in the following table:

HETT CONTON						
SEPTEMBER 30,						
		2020		2019		
Assets, excluding capital assets	\$	4,353,318	\$	4,125,526		
Capital assets, net of depreciation		823,060		923,148		
Total assets		5,176,378		5,048,674		
Liabilities, excluding long-term liabilities		48,025		25,870		
Long-term liabilities		7,132		7,633		
Total liabilities		55,157		33,503		
Net position						
Net investment in capital assets		823,060		923,148		
Restricted for water plant purchase		1,000,280		-		
Restricted for infrastructure projects		353,142		282,441		
Unrestricted		2,944,739		3,809,582		
Total net position	\$	5,121,221	\$	5,015,171		

A portion of the Town's net position reflects its investment in capital assets (e.g. land, building, equipment and improvements). The Town uses these capital assets in the operation of the Town; therefore, they are not available for future spending. An additional portion of the Town's net position represents resources that are subject to external restrictions on how they may be used. The remaining balance of unrestricted net position may be used to meet the Town's ongoing obligations.

GOVERNMENT-WIDE FINANCIAL ANALYSIS (Continued)

The restricted portion of the Town's net position represents resources that are subject to external restrictions on how they may be used. The remaining balance of unrestricted net position may be used to meet the Town's other obligations.

The Town's net position increased during the most recent fiscal year. The majority of the decrease represents the extent to which cost of operations and depreciation expense exceeded ongoing program revenues.

Key elements of the change in net position are reflected in the following table:

FOR THE FISCAL YEAR ENDED SEPTEMBER 30,						
		2020	2019			
Program revenues						
Charges for service	\$	136,752	\$	158,193		
Operating grants and contributions		368,081		261,847		
General revenues						
Property taxes		1,134,700		1,087,636		
Other revenues and interest		707,017		731,743		
Total revenues		2,346,550		2,239,419		
Expenses:						
General government		217,941		236,557		
Public safety		1,233,628		1,153,032		
Physical environment		541,562		326,414		
Human resources		247,369		255,202		
Total expenses		2,240,500		1,971,205		
Change in net position		106,050		268,214		
Net position - beginning		5,015,171		4,746,957		
Net position - ending	\$	5,121,221	\$	5,015,171		

CHANGES IN NET POSITION FOR THE FISCAL YEAR ENDED SEPTEMBER 30,

As noted above and in the statement of activities, the cost of all governmental activities during the fiscal year ended September 30, 2020 was approximately \$2.24 million. The majority of these activities were financed through general revenues of approximately \$1.84 million, which consist primarily of ad valorem, utility and other taxes. Approximately \$505,000 of the total cost was paid by program revenues, which consist primarily of licenses and permits, special assessments, grant revenues and other revenue.

FINANCIAL ANALYSIS OF GOVERNMENTAL FUNDS

The Town uses fund accounting to ensure and demonstrate compliance with finance related legal requirements. The focus of the Town's governmental funds is to provide information on near-term inflows, outflows, and balances of spendable resources. Such information is useful in assessing the Town's financing requirements. In particular, unassigned fund balance may serve as a useful measure of a government's resources available for spending at the end of the fiscal year.

As of the end of the current fiscal year, the Town's governmental funds reported combined ending fund balances of \$4,069,874. Approximately 65% constitutes unassigned fund balance, which is available for spending at the government's discretion. The remainder of fund balance (aside from assigned balances which are technically unrestricted) is either in non-spendable form or restricted and is not available for new spending.

The general fund is the chief operating fund of the Town. At the end of the current fiscal year, unassigned fund balance of the general fund was \$2,658,844. As a measure of the general fund's liquidity, it may be useful to compare total fund balance to total fund expenditures. Unassigned fund balance represents approximately 146% of total general fund expenditures.

BUDGETING AND OPERATING HIGHLIGHTS

An operating budget was adopted and maintained by the governing board for the Town pursuant to the requirements of Florida Statutes. The budget is adopted using the same basis of accounting that is used in preparation of the fund financial statements. The legal level of budgetary control, the level at which expenditures may not exceed the budget is in the aggregate. Any budget amendments that increase the aggregate budgeted appropriations must be approved by the Town Council. Actual general fund expenditures did not exceed appropriations for the fiscal year ended September 30, 2020.

CAPITAL ASSET

Capital Asset

At September 30, 2020, the Town had \$2,629,940 invested in land, equipment and furnishings, building and improvements, and park improvements. Of this amount, \$1,806,879 in accumulated depreciation has been taken, which resulted in a net book value of \$823,061. More detailed information about the Town's capital assets is presented in the notes of the financial statements.

ECONOMIC FACTORS

The Town's revenues are comprised of 57% of ad valorem property taxes. Florida has an exemption from this taxation of up to \$50,000, the first \$25,000 of the assessed value, and up to \$25,000 on the assessed value between \$50,000 and \$75,000, excluding school Town taxes. In addition, state law allows a city or county to enact a local ordinance allowing homeowners over 65 and who have income less than \$24,214 an additional exemption of \$25,000 of the assessed value. As of September 30, 2020, this option has not been utilized by the Town. An amendment to the Florida Constitution further limits homestead property to a maximum of 3% increase in assessed value per year, or less, if inflation is less. An amendment to the Florida Constitution further limits homestead property tax exemption by law for those members deployed in the previous year on active duty outside the United States in support of military operations designated by the Legislature. The exempt amount will be based upon the number of days in the previous calendar year that the person was deployed on active duty outside the United States in support of military operations designated by the Legislature. The amendment took effect January 1, 2011.

Town anticipates various project being started for the subsequent fiscal year. In addition, it is anticipated that general operations of the Town will increase.

CONTACTING THE TOWN'S FINANCIAL MANAGEMENT

This financial report is designed to provide our citizens, taxpayers, customers, investors and creditors with a general overview of the Town's finances and to demonstrate the Town's accountability for the financial resources it manages and the stewardship of the facilities it maintains. If you have questions about this report or need additional financial information, contact the Town of Hypoluxo, 7580 South Federal Highway, Hypoluxo, Florida 33462.

TOWN OF HYPOLUXO, FLORIDA STATEMENT OF NET POSITION SEPTEMBER 30, 2020

ASSETSCash\$ 460,010Investments2,563,462Intergovernmental receivable47,763Grants receivable136,364Interest receivable11,358Prepaid items23,143Assessments receivable, long term98,737Restricted assets:23,143Cash1,000,280Intergovernmental receivable12,201Capital assets:12,201Capital assets:218,325Total assets5,176,378LIABILITIES38,652Accounts payable38,652Unearned revenue9,373Non-current liabilities:9,373Due in more than one year7,132Total liabilities55,157NET POSITION823,060Investment in capital assets823,060Restricted for water plant purchase1,000,280Restricted for infrastructure projects353,142Unrestricted2,944,739Total net position\$ 5,121,221	ASSETS	Go	overnmental Activities
Investments2,563,462Intergovernmental receivable47,763Grants receivable136,364Interest receivable11,358Prepaid items23,143Assessments receivable, long term98,737Restricted assets:2Cash1,000,280Intergovernmental receivable12,201Capital assets:218,325Depreciable assets, net of accumulated depreciation604,735Nondepreciable assets218,325Total assets5,176,378LIABILITIES38,652Unearned revenue9,373Non-current liabilities:9,373Due in more than one year7,132Total liabilities55,157NET POSITION1,000,280Investment in capital assets823,060Restricted for water plant purchase1,000,280Restricted for infrastructure projects353,142Unrestricted2,944,739		¢	460.010
Intergovernmental receivable 47,763 Grants receivable 136,364 Interest receivable 136,364 Interest receivable 11,358 Prepaid items 23,143 Assessments receivable, long term 98,737 Restricted assets: Cash 1,000,280 Intergovernmental receivable 12,201 Capital assets: Depreciable assets, net of accumulated depreciation 604,735 Nondepreciable assets 218,325 Total assets 5,176,378 LIABILITIES Accounts payable 38,652 Unearned revenue 9,373 Non-current liabilities: Due in more than one year 7,132 Total liabilities 55,157 NET POSITION Investment in capital assets 823,060 Restricted for water plant purchase 1,000,280 Restricted for infrastructure projects 353,142 Unrestricted 2,944,739	• • • • • •	φ	,
Grants receivable136,364Interest receivable11,358Prepaid items23,143Assessments receivable, long term98,737Restricted assets:98,737Cash1,000,280Intergovernmental receivable12,201Capital assets:0Depreciable assets, net of accumulated depreciation604,735Nondepreciable assets218,325Total assets5,176,378LIABILITIES38,652Unearned revenue9,373Non-current liabilities:9,373Due in more than one year7,132Total liabilities55,157NET POSITION823,060Investment in capital assets823,060Restricted for water plant purchase1,000,280Restricted for infrastructure projects353,142Unrestricted2,944,739			
Interest receivable11,358Prepaid items23,143Assessments receivable, long term98,737Restricted assets:1,000,280Intergovernmental receivable12,201Capital assets:12,201Depreciable assets, net of accumulated depreciation604,735Nondepreciable assets218,325Total assets5,176,378LIABILITIES38,652Unearned revenue9,373Non-current liabilities:21,132Due in more than one year7,132Total liabilities55,157NET POSITION823,060Investment in capital assets823,060Restricted for water plant purchase1,000,280Restricted for infrastructure projects353,142Unrestricted2,944,739	-		,
Prepaid items23,143Assessments receivable, long term98,737Restricted assets:1,000,280Intergovernmental receivable12,201Capital assets:004,735Depreciable assets, net of accumulated depreciation604,735Nondepreciable assets218,325Total assets5,176,378LIABILITIES38,652Accounts payable9,373Non-current liabilities:9,373Due in more than one year7,132Total liabilities55,157NET POSITION823,060Restricted for water plant purchase1,000,280Restricted for infrastructure projects353,142Unrestricted2,944,739	-		,
Assessments receivable, long term98,737Restricted assets: Cash1,000,280Intergovernmental receivable12,201Capital assets: Depreciable assets, net of accumulated depreciation604,735Nondepreciable assets218,325Total assets5,176,378LIABILITIES Accounts payable38,652Unearned revenue9,373Non-current liabilities: Due in more than one year Total liabilities7,132DET POSITION Investment in capital assets823,060Restricted for water plant purchase Restricted for infrastructure projects353,142Unrestricted2,944,739			,
Restricted assets:1,000,280Intergovernmental receivable12,201Capital assets:Depreciable assets, net of accumulated depreciation604,735Nondepreciable assets218,325Total assets5,176,378LIABILITIESStressAccounts payable38,652Unearned revenue9,373Non-current liabilities:7,132Due in more than one year7,132Total liabilities55,157NET POSITION1,000,280Restricted for water plant purchase1,000,280Restricted for infrastructure projects353,142Unrestricted2,944,739			
Intergovernmental receivable12,201Capital assets: Depreciable assets, net of accumulated depreciation604,735Nondepreciable assets218,325Total assets5,176,378LIABILITIES Accounts payable38,652Unearned revenue9,373Non-current liabilities: Due in more than one year Total liabilities7,132NET POSITION Investment in capital assets823,060Restricted for water plant purchase Restricted for infrastructure projects1,000,280Restricted for infrastructure projects353,142Unrestricted2,944,739			00,101
Intergovernmental receivable12,201Capital assets: Depreciable assets, net of accumulated depreciation604,735Nondepreciable assets218,325Total assets5,176,378LIABILITIES Accounts payable38,652Unearned revenue9,373Non-current liabilities: Due in more than one year Total liabilities7,132NET POSITION Investment in capital assets823,060Restricted for water plant purchase Restricted for infrastructure projects1,000,280Restricted for infrastructure projects353,142Unrestricted2,944,739	Cash		1.000.280
Capital assets: Depreciable assets, net of accumulated depreciation604,735 218,325 218,325 5,176,378LIABILITIES Accounts payable Unearned revenue38,652 9,373Non-current liabilities: Due in more than one year Total liabilities7,132 55,157NET POSITION Investment in capital assets823,060 1,000,280 353,142 2,944,739	Intergovernmental receivable		
Depreciable assets, net of accumulated depreciation604,735Nondepreciable assets218,325Total assets5,176,378LIABILITIES38,652Accounts payable38,652Unearned revenue9,373Non-current liabilities:7,132Due in more than one year7,132Total liabilities55,157NET POSITION823,060Restricted for water plant purchase1,000,280Restricted for infrastructure projects353,142Unrestricted2,944,739	-		, -
Nondepreciable assets218,325Total assets5,176,378LIABILITIES38,652Accounts payable38,652Unearned revenue9,373Non-current liabilities:7,132Due in more than one year7,132Total liabilities55,157NET POSITION823,060Restricted for water plant purchase1,000,280Restricted for infrastructure projects353,142Unrestricted2,944,739			604,735
LIABILITIESAccounts payable38,652Unearned revenue9,373Non-current liabilities:9,373Due in more than one year7,132Total liabilities55,157NET POSITION1nvestment in capital assetsRestricted for water plant purchase1,000,280Restricted for infrastructure projects353,142Unrestricted2,944,739	Nondepreciable assets		218,325
Accounts payable38,652Unearned revenue9,373Non-current liabilities:9,373Due in more than one year7,132Total liabilities55,157NET POSITION823,060Investment in capital assets823,060Restricted for water plant purchase1,000,280Restricted for infrastructure projects353,142Unrestricted2,944,739	Total assets		5,176,378
Accounts payable38,652Unearned revenue9,373Non-current liabilities:7,132Due in more than one year7,132Total liabilities55,157NET POSITION823,060Investment in capital assets823,060Restricted for water plant purchase1,000,280Restricted for infrastructure projects353,142Unrestricted2,944,739			
Unearned revenue9,373Non-current liabilities:7,132Due in more than one year7,132Total liabilities55,157NET POSITION55,157Investment in capital assets823,060Restricted for water plant purchase1,000,280Restricted for infrastructure projects353,142Unrestricted2,944,739	LIABILITIES		
Non-current liabilities:7,132Due in more than one year7,132Total liabilities55,157NET POSITION823,060Investment in capital assets823,060Restricted for water plant purchase1,000,280Restricted for infrastructure projects353,142Unrestricted2,944,739	Accounts payable		38,652
Due in more than one year Total liabilities7,132 55,157NET POSITION Investment in capital assets823,060 1,000,280 353,142 Unrestricted for infrastructure projectsRestricted for infrastructure projects353,142 2,944,739	Unearned revenue		9,373
Total liabilities55,157NET POSITION1000,280Investment in capital assets823,060Restricted for water plant purchase1,000,280Restricted for infrastructure projects353,142Unrestricted2,944,739	Non-current liabilities:		
NET POSITIONInvestment in capital assets823,060Restricted for water plant purchase1,000,280Restricted for infrastructure projects353,142Unrestricted2,944,739	Due in more than one year		
Investment in capital assets823,060Restricted for water plant purchase1,000,280Restricted for infrastructure projects353,142Unrestricted2,944,739	Total liabilities		55,157
Investment in capital assets823,060Restricted for water plant purchase1,000,280Restricted for infrastructure projects353,142Unrestricted2,944,739			
Restricted for water plant purchase1,000,280Restricted for infrastructure projects353,142Unrestricted2,944,739			823 060
Restricted for infrastructure projects353,142Unrestricted2,944,739	•		
Unrestricted 2,944,739			
			,
	•••••••••	\$	

TOWN OF HYPOLUXO, FLORIDA STATEMENT OF ACTIVITIES FOR THE FISCAL YEAR ENDED SEPTEMBER 30, 2020

				Program F			R	et (Expense) evenue and Changes in let Position
			~			perating	~	
		_		narges for		rants and	G	overnmental
Functions/Programs	ł	Expenses		Services	Co	ntributions		Activities
Primary government: Governmental activities:								
General government	\$	217,941	\$	136,752	\$	-	\$	(81,189)
Public safety		1,233,628		-		-		(1,233,628)
Physical environment		541,562		-		368,081		(173,481)
Human resources		247,369		-		-		(247,369)
Total governmental activities		2,240,500		136,752		368,081		(1,735,667)
		eral revenues xes:	8:					
	/	Ad valorem ta	xes					1,134,700
	l	Jtility taxes						264,806
	I	Franchise tax	es					57,199
	(Other taxes						307,147
	U	nrestricted inv	/estrr	nent earning	s			77,865
		Total gener	al re	venues				1,841,717
	Cha	nge in net po	sitior	ı				106,050
	Net	position - beg	ginnir	ng				5,015,171
	Net	position - end	ling				\$	5,121,221

TOWN OF HYPOLUXO, FLORIDA BALANCE SHEET GOVERNMENTAL FUNDS SEPTEMBER 30, 2020

	Major Funds				Total			
						Governmental		
		General	Capi	tal Projects		Funds		
ASSETS								
Cash	\$	377,292	\$	82,718	\$	460,010		
Restricted cash		1,000,280		-		1,000,280		
Investments		2,563,462		-		2,563,462		
Special assessments receivable		98,737		-		98,737		
Intergovernmental receivable		47,763		12,201		59,964		
Due from other fund		-		324,538		324,538		
Grants receivable		12,900		123,464		136,364		
Interest receivable		11,358		-		11,358		
Prepaid items		23,143		-		23,143		
Total assets	\$	4,134,935	\$	542,921	\$	4,677,856		
LIABILITIES, DEFERRED INFLOWS OF RESOURCES AND FUND BALANCES Liabilities:								
Accounts payable	\$	6,802	\$	31,850	\$	38,652		
Due to other funds		324,538		-		324,538		
Unearned revenue		9,373		-		9,373		
Total liabilities		340,713		31,850		372,563		
Deferred Inflows Of Resources:								
Unavailable revenue - special assessments		98,737		-		98,737		
Unavailable revenue - grant revenue		13,218		123,464		136,682		
Total deferred inflows of resources		111,955		123,464		235,419		
Fund balances: Non-spendable:								
Prepaid items		23,143		-		23,143		
Restricted for:								
Water plant purchase		1,000,280		-		1,000,280		
Infrastructure projects		-		353,142		353,142		
Assigned to:								
Capital projects		-		34,465		34,465		
Unassigned		2,658,844		-		2,658,844		
Total fund balances		3,682,267		387,607		4,069,874		
Total liabilities, deferred inflows of								
resources, and fund balances	\$	4,134,935	\$	542,921	\$	4,677,856		

TOWN OF HYPOLUXO, FLORIDA RECONCILIATION OF THE BALANCE SHEET - GOVERNMENTAL FUNDS TO THE STATEMENT OF NET POSITION SEPTEMBER 30, 2020

Amounts reported for governmental activities in the statement of net position are different because:

Fund balance in total governmental funds Capital assets used in governmental activities are not financial resources and, therefore, are not reported as assets in the governmental funds. The statement of net position includes those		\$ 4,069,874
capital assets, net of any accumulated depreciation, in the net position of the government as a whole. Cost of capital assets	2,629,939	
Accumulated depreciation	(1,806,879)	823,060
Liabilities not due and payable from current available resources are not reported as liabilities in the governmental fund financial statements. All liabilities, both current and long-term, are		
reported in the government-wide financial statements.		(7,132)
Assets recorded in the governmental fund financial statements that are not available to pay for the current-period expenditures		
are unavailable revenue in the governmental funds.		235,419
Net position of governmental activities		\$ 5,121,221

TOWN OF HYPOLUXO, FLORIDA STATEMENT OF REVENUES, EXPENDITURES, AND CHANGES IN FUND BALANCES GOVERNMENTAL FUNDS FOR THE FISCAL YEAR ENDED SEPTEMBER 30, 2020

	Major Funds					Total		
	Capital					Governmental		
		General Projects		Funds				
REVENUES								
Ad valorem taxes	\$	1,134,700	\$	-	\$	1,134,700		
Utility taxes		264,806		-		264,806		
Other taxes		234,528		-		234,528		
Franchise taxes		57,199		-		57,199		
Licenses and permits		136,752		-		136,752		
Grant revenue		-		48,430		48,430		
State revenue sharing		72,619		-		72,619		
Sales infrastructure surtax		-		188,644		188,644		
Special assessments		33,742		-		33,742		
Interest and other revenues		70,844		7,021		77,865		
Total revenues		2,005,190		244,095		2,249,285		
EXPENDITURES								
Current:		101.110				101110		
General government		194,412		-		194,412		
Public safety		1,233,628		-		1,233,628		
Physical environment		142,943		322,061		465,004		
Human resources		247,870		-		247,870		
Total expenditures		1,818,853		322,061		2,140,914		
Excess (deficiency) of revenues								
over (under) expenditures		186,337		(77,966)		108,371		
		,		(,)		,		
OTHER FINANCING SOURCES (USES)								
Operating transfers in (out)		(33,007)		33,007		-		
Total other financing sources (uses)		(33,007)		33,007		-		
Net change in fund balances		153,330		(44,959)		108,371		
Fund balances - beginning		3,528,937		432,566		3,961,503		
Fund balances - ending	\$	3,682,267	\$	387,607	\$	4,069,874		

TOWN OF HYPOLUXO, FLORIDA RECONCILIATION OF THE STATEMENT OF REVENUES, EXPENDITURES AND CHANGES IN FUND BALANCES OF GOVERNMENTAL FUNDS TO THE STATEMENT OF ACTIVITIES FOR THE FISCAL YEAR ENDED SEPTEMBER 30, 2020

Amounts reported for governmental activities in the statement of activities are different because:	9	
Net change in fund balances - total governmental funds	\$	108,371
Depreciation on capital assets is not recognized in the governmental fund financial statements but is reported as an expense in the statement of activities.		(100,087)
Special assessment revenues were unavailable for the governmental fund financial statements in the prior fiscal year. In the current fiscal year, these revenues were recorded in the governmental fund financial statements.		(18,417)
Revenues in the statement of activities that do not provide current financial resources are not reported as revenues in the governmental fund financial statements.		115,682
The change in compensated absences reported in the statement of activities and are not reported in governmental funds.		501
Change in net position of governmental activities	\$	106,050

TOWN OF HYPOLUXO, FLORIDA NOTES TO FINANCIAL STATEMENTS

NOTE 1 - NATURE OF ORGANIZATION AND REPORTING ENTITY

The Town was incorporated on July 4, 1955, as a municipal corporation by the State of Florida and exists as a Council-Strong Mayor form of municipal government. The Mayor serves as a chairperson of public meetings and executes certain documents authorized by charter, ordinance, or resolution. Each year, the Council elects a Vice Mayor who serves in the capacity of the Mayor when the Mayor is unable to perform his or her duties.

The financial statements were prepared in accordance with Governmental Accounting Standards Board ("GASB") Statements. Under the provisions of those standards, the financial reporting entity consists of the primary government, organizations for which the Town Council is considered to be financially accountable and other organizations for which the nature and significance of their relationship with the Town are such that, if excluded, the financial statements of the Town would be considered incomplete or misleading. There are no entities considered to be component units of the Town; therefore, the financial statements include only the operations of the Town.

NOTE 2 – SUMMARY OF SIGNIFICANT ACCOUNTING POLICIES

Government-Wide and Fund Financial Statements

The basic financial statements include both government-wide and fund financial statements.

The government-wide financial statements (i.e., the statement of net position and the statement of activities) report information on all of the non-fiduciary activities of the primary government. For the most part, the effect of interfund activity has been removed from these statements.

The statement of activities demonstrates the degree to which the direct expenses of a given function or segment is offset by program revenues. *Direct expenses* are those that are clearly identifiable with a specific function or segment. *Program revenues* include 1) charges to customers who purchase, use or directly benefit from goods, services or privileges provided by a given function or segment (operating-type special assessments for maintenance and debt service are treated as charges for services) and 2) grants and contributions that are restricted to meeting the operational or capital requirements of a particular function or segment. Taxes and other items not properly included among program revenues are reported instead as *general revenues*.

Measurement Focus, Basis of Accounting and Financial Statement Presentation

The government-wide financial statements are reported using the *economic resources measurement* focus and the *accrual basis of accounting*. Revenues are recorded when earned and expenses are recorded when a liability is incurred, regardless of the timing of related cash flows. Property taxes and assessments are recognized as revenues in the year for which they are levied. Grants and similar items are recognized as revenue as soon as all eligibility requirements imposed by the provider have been met.

Governmental fund financial statements are reported using the *current financial resources measurement focus* and the *modified accrual basis of accounting*. Revenues are recognized as soon as they are both measurable and available. Revenues are considered to be *available* when they are collectible within the current period or soon enough thereafter to pay liabilities of the current period. For this purpose, the government considers revenues to be available if they are collected within 60 days of the end of the current fiscal period. Expenditures are recorded when a liability is incurred, as under accrual accounting. However, debt service expenditures, as well as expenditures related to compensated absences, are recorded only when payment is due.

Measurement Focus, Basis of Accounting and Financial Statement Presentation (Continued)

Property Taxes

Property taxes are levied each November 1 on property as of the previous January 1. The Palm Beach County, Florida Tax Collector's Office bills and collects ad valorem taxes on behalf of the Town. The ad valorem tax rate for fiscal year ended September 30, 2020 was \$3.20 per \$1,000 of assessed taxable property value. The fiscal year for which annual assessments are levied begins on October 1 with a maximum discount available for payments through November 30 and become delinquent on April 1. Tax certificates are sold to satisfy liens on delinquent assessments in July. Property taxes relating to the current budget and collected within 60 days after the end of the budget period are recognized as revenue.

Assessments, property taxes, sales taxes, franchise taxes, licenses and interest associated with the current fiscal period are all considered to be susceptible to accrual and so have been recognized as revenues of the current fiscal period. All other revenue items are considered to be measurable and available only when cash is received by the government. In the government-wide financial statements property taxes are recorded when assessed and levied.

The Town reports the following major governmental funds:

General Fund

The general fund is the general operating fund of the Town. It is used to account for all financial resources except those required to be accounted for in another fund.

Capital Projects Fund

The capital projects fund is used to account for the proceeds of specific revenue sources that are legally restricted for expenditures of major capital projects.

As a general rule the effect of interfund activity has been eliminated from the government-wide financial statements.

When both restricted and unrestricted resources are available for use, it is the government's policy to use restricted resources first, then unrestricted resources as they are needed.

Assets, Liabilities and Net Position or Equity

Restricted Assets

Restricted assets represent resources which have been set aside for capital projects, purchase of the water plant, building code activities and the State law regarding the infrastructure tax.

Deposits and Investments

The Town's cash and cash equivalents are considered to be cash on hand and demand deposits (interest and non-interest bearing).

The Town has elected to proceed under the Alternative Investment Guidelines as set forth in Section 218.415 (17) Florida Statutes. The Town may invest any surplus public funds in the following:

- a) The Local Government Surplus Trust Funds, or any intergovernmental investment pool authorized pursuant to the Florida Interlocal Cooperation Act;
- b) Securities and Exchange Commission registered money market funds with the highest credit quality rating from a nationally recognized rating agency;
- c) Interest bearing time deposits or savings accounts in qualified public depositories;
- d) Direct obligations of the U.S. Treasury.

Assets, Liabilities and Net Position or Equity (Continued)

Deposits and Investments

Securities listed in paragraph c and d shall be invested to provide sufficient liquidity to pay obligations as they come due.

The Town records all interest revenue related to investment activities in the respective funds. Investments are measured at amortized cost or reported at fair value as required by generally accepted accounting principles.

Inventories and Prepaid Items

Inventories of governmental funds are recorded as expenditures when consumed rather than when purchased.

Certain payments to vendors reflect costs applicable to future accounting periods and are recorded as prepaid items in both government-wide and fund financial statements.

Capital Assets

Capital assets which include property, plant and equipment, are reported in the government activities columns in the government-wide financial statements. Capital assets are defined by the government as assets with an initial, individual cost of more than \$5,000 (amount not rounded) and an estimated useful life in excess of two years. Such assets are recorded at historical cost or estimated historical cost if purchased or constructed. Donated capital assets are recorded at acquisition value at the date of donation.

The costs of normal maintenance and repairs that do not add to the value of the asset or materially extend assets lives are not capitalized. Major outlays for capital assets and improvements are capitalized as projects are constructed.

Property, plant and equipment of the Town are depreciated using the straight-line method over the following estimated useful lives:

Assets	<u>Years</u>
Buildings and improvements Equipment and furnishings	40 8
Park improvements	20

In the governmental fund financial statements, amounts incurred for the acquisition of capital assets are reported as fund expenditures. Depreciation expense is not reported in the governmental fund financial statements.

Compensated Absences

Permanent full-time employees accrue paid time off at various rates depending on the number of years of service ranging from 3.75 to 5.25 hours per week with a maximum carryover each year. Permanent part-time employees accrue the same amounts based on the number of hours worked per day as a ratio to an 8 hour day. A liability for these amounts is reported in governmental funds only if they have matured, for example, as a result of employee resignation and retirements. Liability for accrued compensated absences of the governmental activities is not reported in the balance sheet of the governmental funds and, accordingly, represents a reconciling item between the fund and government-wide presentations. Payments are generally paid out of the general fund.

Upon separation from employment, the employees are paid for all accrued paid time off remaining up to the maximum carryover at the time of separation at the employee's current rate of pay.

Assets, Liabilities and Net Position or Equity (Continued)

Unearned Revenue

Governmental funds report unearned revenue in connection with resources that have been received, but not yet earned. Unearned revenue in the general fund consists of business tax receipt fees collected in the current fiscal year for the subsequent fiscal year.

Long-Term Obligations

In the government-wide financial statements long-term debt and other long-term obligations are reported as liabilities in the statement of net position.

Deferred Outflows/Inflows of Resources

In addition to assets, the statement of financial position will sometimes report a separate section for deferred outflows of resources. This separate financial statement element, deferred outflows of resources, represents a consumption of net position that applies to a future period(s) and so will not be recognized as an outflow of resources (expense/expenditure) until then.

In addition to liabilities, the statement of financial position will sometimes report a separate section for deferred inflows of resources. This separate financial statement element, deferred inflows of resources, represents an acquisition of net position that applies to a future period(s) and so will not be recognized as an inflow of resources (revenue) until that time.

Fund Equity/Net Position

In the fund financial statements, governmental funds report non spendable and restricted fund balance for amounts that are not available for appropriation or are legally restricted by outside parties for use for a specific purpose. Assignments of fund balance represent tentative management plans that are subject to change.

The Town can establish limitations on the use of fund balance as follows:

<u>Committed fund balance</u> – Amounts that can be used only for the specific purposes determined by a formal action (resolution) of the Town Council. Commitments may be changed or lifted only by the Town Council taking the same formal action (resolution) that imposed the constraint originally. Resources accumulated pursuant to stabilization arrangements sometimes are reported in this category.

<u>Assigned fund balance</u> – Includes spendable fund balance amounts that are intended to be used for specific purposes that are neither considered restricted nor committed. The Town Council may also assign fund balance as it does when appropriating fund balance to cover differences in estimated revenue and appropriations in the subsequent year's appropriated budget. Assignments are generally temporary and normally the same formal action need not be taken to remove the assignment.

The Town uses restricted amounts to be spent first when both restricted and unrestricted fund balance is available unless there are legal agreements that prohibit doing this, such as in grant agreements requiring dollar for dollar spending. Additionally, the Town would first use committed fund balance, followed by assigned fund balance and then unassigned fund balance when expenditures are incurred for purposes for which amounts in any of the unrestricted fund balance classifications could be used.

Net position is the difference between assets and deferred outflows of resources less liabilities and deferred inflows of resources. Net position in the government-wide financial statements are categorized as net investment in capital assets, restricted or unrestricted. Net investment in capital assets represents net position related to infrastructure and property, plant and equipment. Restricted net position represents the assets restricted by the Town's Bond covenants or other contractual restrictions. Unrestricted net position consists of the net position not meeting the definition of either of the other two components.

Other Disclosures

Use of Estimates

The preparation of financial statements in conformity with generally accepted accounting principles requires management to make estimates and assumptions that affect the reported amounts of assets and liabilities, and disclosure of contingent assets and liabilities at the date of the financial statements, and the reported amounts of revenues and expenditures during the reporting period. Actual results could differ from those estimates.

NOTE 3 – BUDGETARY INFORMATION

The Town is required to establish a budgetary system and an approved Annual Budget. Annual Budgets are adopted on a basis consistent with generally accepted accounting principles for the general fund. All annual appropriations lapse at fiscal year-end.

The Town follows these procedures in establishing the budgetary data reflected in the financial statements.

- a) Each year the Town submits to the Town Council a proposed operating budget for the fiscal year commencing the following October 1.
- b) Public hearings are conducted to obtain taxpayer comments.
- c) Prior to October 1, the budget is legally adopted by the Town Council.
- d) All budget changes must be approved by the Town Council.
- e) The budgets are adopted on a basis consistent with generally accepted accounting principles.
- f) Unused appropriation for annually budgeted funds lapse at the end of the year.

NOTE 4 – DEPOSITS

Deposits

The Town's cash balances as shown below were entirely covered by federal depository insurance or by a collateral pool pledged to the State Treasurer. Florida Statutes Chapter 280, "Florida Security for Public Deposits Act", requires all qualified depositories to deposit with the Treasurer or another banking institution eligible collateral equal to various percentages of the average daily balance for each month of all public deposits in excess of any applicable deposit insurance held. The percentage of eligible collateral (generally, U.S. Governmental and agency securities, state or local government debt, or corporate bonds) to public deposits is dependent upon the depository's financial history and its compliance with Chapter 280. In the event of a failure of a qualified public depository, the remaining public depositories would be responsible for covering any resulting losses.

Investments

The Town's investments were held as follows at September 30, 2020:

	Am	ortized cost	Credit Risk	Weighted Average Maturity
Certificates of Deposit	\$	2,312,092	N/A	October 27, 2020 - December 1, 2025
BMO Government Money Market		251,370	N/A	N/A
Total Investments	\$	2,563,462		

Credit risk – For investments, credit risk is generally the risk that an issuer of an investment will not fulfill its obligation to the holder of the investment. This is measured by the assignment of a rating by a nationally recognized statistical rating organization. Investment ratings by investment type are included in the preceding summary of investments.

Concentration risk – The Town places no limit on the amount the Town may invest in any one issuer.

Interest rate risk – The Town does not have a formal policy that limits investment maturities as a means of managing exposure to fair value losses arising from increasing interest rates.

NOTE 4 – DEPOSITS (Continued)

Investments (Continued)

Fair Value Measurement – When applicable, the Town measures and records its investments using fair value measurement guidelines established in accordance with GASB Statements. The framework for measuring fair value provides a fair value hierarchy that prioritizes the inputs to valuation techniques.

These guidelines recognize a three-tiered fair value hierarchy, in order of highest priority, as follows:

- Level 1: Investments whose values are based on unadjusted quoted prices for identical investments in active markets that the Town has the ability to access;
- Level 2: Investments whose inputs other than quoted market prices are observable either directly or indirectly; and,
- Level 3: Investments whose inputs are unobservable.

The fair value measurement level within the fair value hierarchy is based on the lowest level of any input that is significant to the entire fair value measurement. Valuation techniques used should maximize the use of observable inputs and minimize the use of unobservable inputs.

Money market investment that have a maturity at the time of purchase of one year or less and are held by governmemts other than external investment pools should be measured at amortized cost. Non- negotiable, non-transferable certificates of deposits that do not consider market rates are required to be reported at amortized cost. As such, the investments have been reported at amortized cost above.

NOTE 5 – SPECIAL ASSESSMENTS RECEIVABLE

In June 2000, the Town adopted a resolution declaring a special assessment for the construction of sanitary sewers totaling an estimated cost of approximately \$1.2 million. To fund this project, the Town received, in 2001, a \$450,000 grant from the Lake Worth Lagoon Partnership Program, obtained a loan from the Florida Department of Environmental Protection (See Note 8), and received an advance from the General Fund.

In June 2002, the Town declared the final assessment roll and ratified and confirmed the special assessment. The total special assessment was determined by the actual cost of the sewer improvements and related expenses, \$746,764 (the amount in excess of the grant expenditures). The adoption of the final assessment roll in June 2002 established a lien on the property owners benefiting from the construction of the sanitary sewers. The Town anticipates the collections of the special assessments will be used to pay-down the Florida Department of Environmental Protection Loan.

The special assessment is payable annually to the Town in equal installments, commencing June 1, 2003, for a period not to exceed 20 years at an annual interest rate equal to 4% of the unpaid balance. There is no penalty for prepayments and the entire assessment may be paid within one year after completion of the improvements with no interest accruing to the property owner. There are 70 properties which have been assessed \$10,668 and will pay \$755 a year, commencing on June 1, 2003.

In 2009 the Town adopted a resolution declaring a second special assessment for the construction of sanitary sewer and drainage and water improvements totaling an estimated cost of \$907,929. To fund this project, the Town was reimbursed in the amount of \$174,000 by the Town of Manalapan, grant reimbursements of \$366,297, and loans in the amount of \$90,448 during 2008 and \$267,000 during 2009 from the Florida Department of Environmental Protection. In April 2009, the Town declared the final assessment roll and ratified and confirmed the special assessment. The total special assessment was determined by the actual cost of the sewer improvements and related expenses covered under the loans in the amount of \$355,086. The adoption of the final assessment roll in April 2009 established a lien on the property owners benefiting from the construction of the sanitary sewers.

The special assessment is payable annually to the Town in equal installments, for a period not to exceed 20 years at an annual interest rate equal to 2.35% of the unpaid balance. There is no penalty for prepayments and the entire assessment may be paid through February 1, 2010 with no interest accruing to the property owner. There are 30 properties which have been assessed \$12,244.34 and will pay \$797 a year, commencing February 1, 2010.

NOTE 5 – SPECIAL ASSESSMENTS RECEIVABLE (Continued)

During a prior fiscal year, the Town utilized funds in the general fund to pay off the loans. The assessments to homeowners will be used to replenish the general fund. During fiscal year ended September 30, 2020, the Town collected \$33,742 for all special assessments from property owners.

NOTE 6 - INTERFUND RECEIVABLES, PAYABLES, AND TRANSFERS

Interfund receivable and payable balances as of September 30, 2020 were as follows:

	R	eceivable	Payable
General fund	\$	-	\$ 324,538
Capital projects fund		324,538	-
	\$	324,538	\$ 324,538

The balance due from the general fund to the capital projects funds represents amounts collected for infrastructure surtax funds and impact fees that have not yet been moved to the capital projects fund at yearend.

Interfund transfers for the fiscal year ended September 30, 2020 were as follows:

	Tra	insfers In	Transfers (Out)			
General fund	\$	-	\$	33,007		
Capital projects fund		33,007		-		
	\$	33,007	\$	33,007		

The balance relates to loans previously made to the capital projects fund to establish working capital. Due to a lack of spendable resources in the capital projects fund, it is was decided that the amounts would not be repaid and a transfer recorded in the current year.

NOTE 7 – CAPITAL ASSETS

Capital asset activity for the fiscal year ended September 30, 2020 was as follows:

	Beginning Balance		Increases		Decreases		Ending Balance	
Governmental activities								
Capital assets, not being depreciated								
Land	\$	218,326	\$	-	\$	-	\$	218,326
Total capital assets, not being depreciated		218,326		-		-		218,326
Capital assets, being depreciated								
Park improvements		1,531,163		-		-		1,531,163
Buildings and improvements		715,873		-		-		715,873
Equipment and furnishings		164,578		-		-		164,578
Total capital assets, being depreciated		2,411,614		-		-		2,411,614
Less accumulated depreciation for:								
Park improvements		1,127,576		76,558		-		1,204,134
Buildings and improvements		420,577		17,897		-		438,474
Equipment and furnishings		158,639		5,632		-		164,271
Total accumulated depreciation		1,706,792		100,087		-		1,806,879
Total capital assets, being depreciated, net		704,822		(100,087)		-		604,735
Governmental activities capital assets, net	\$	923,148	\$	(100,087)	\$	-	\$	823,061

NOTE 7 – CAPITAL ASSETS (Continued)

Depreciation expense was charged to function/programs as follows:

Governmental activities:	
General government	\$ 23,529
Physical Environment	 76,558
Total depreciation expense	\$ 100,087

NOTE 8 – LONG-TERM LIABILITIES

The changes in long-term liabilities for the fiscal year ended September 30, 2020, were as follows:

	ginning alance	A	dditions	Re	ductions	Ending Balance	Within e Year
Governmental activities							
Compensated absences	\$ 7,633	\$	11,275	\$	11,776	\$ 7,132	\$ -
Govermental activity long-term liabilities	\$ 7,633	\$	11,275	\$	11,776	\$ 7,132	\$ -

NOTE 9 – OTHER TAXES

Revenues from other taxes for the general fund consist of intergovernmental revenues and are comprised of the following:

Sales tax- 1/2 cent	\$ 216,658
Additional gas tax	 17,870
	\$ 234,528

NOTE 10 – PENSION AND DEFERRED COMPENSATION PLANS

1

The Town provides pension benefits for its present Deputy Town Clerk and Administrative Clerk through a defined contribution plan with a private insurance carrier (Variable Annuity Life Insurance Company). In a defined contribution plan, benefits depend solely on amounts contributed to the plan plus investment earnings. This Pension Plan was approved by the Town Council on September 14, 1988. Town Council has the authority to amend the plan provisions and contribution percentage. Under the plan, the Town provides an annual contribution of 10% of participants' salary.

Under the Pension Plan, the Deputy Town Clerk and Administrative Clerk are 100% vested and any other participants will vest as follows:

0%	After 1 year of Service
20%	After 2 years of Service
40%	After 3 years of Service
60%	After 4 years of Service
80%	After 5 years of Service
00%	After 6 years of Service

The Town's total payroll in fiscal year ended September 30, 2020 was \$206,681 of which covered payroll was \$126,545. The Town contributed 10% of the covered payroll, which amounted to \$8,228.

The Town also has a deferred compensation plan where eligible employees can contribute up to a maximum of \$18,000 or 1/3 of their salary. The plan is maintained in accordance with Section 457 of the Internal Revenue Code. During 1998 the Town complied with the new law requiring that the deferred compensation plan's assets be held in the trust for the exclusive benefit of the participants and their beneficiaries. Under the deferred compensation plan the eligible employees are not required to contribute to the deferred compensation plan. The Town does not have access to the assets associated with the deferred compensation plan. As such, activity has not been included in the September 30, 2020 basic financial statements.

NOTE 11 – RISK MANAGEMENT

The Town is exposed to various risks of loss related to torts; theft of, damage to, and destruction of assets; errors and omissions; and natural disasters. These risks are covered by commercial insurance from independent third parties to mitigate the costs of these risks; coverage may not extend to all situations. There were no settled claims during the past three years

NOTE 12 – GRANTS

In the prior fiscal year, the Town was approved for a Beautification Grant for the project along Federal Highway. The grant is in the amount of \$48,430 with the Town of Hypoluxo's match. Total project cost is estimated to be \$100,150 and will take 24 months to complete the work. In the current fiscal year, the Town received the amounts from the grant.

In the prior fiscal year, the Town was approved for Recreational Trail Funding (RTP). The grant is in the amount of \$200,000 with the Town of Hypoluxo's match of \$50,000. Total project cost is estimated to be \$250,000 and will take 24 months to complete the project. In the current fiscal year, the Town incurred \$154,330 for the project. A receivable has been reported for grant amounts earned in the prior and current fiscal years of \$134,364. Subsequent to year end, the Town submitted a reimbursement request and received the funds.

TOWN OF HYPOLUXO, FLORIDA GENERAL FUND SCHEDULE OF REVENUES, EXPENDITURES AND CHANGES IN FUND BALANCES – BUDGET TO ACTUAL FOR THE FISCAL YEAR ENDED SEPTEMBER 30, 2020

	 Budgeted Amounts ginal & Final	Actual Amounts	Fina F	iance with Il Budget - Positive legative)
REVENUES				
Ad valorem taxes	\$ 1,171,494	\$ 1,134,700	\$	(36,794)
Utility taxes	238,029	264,806		26,777
Other taxes	238,000	234,528		(3,472)
Franchise taxes	45,254	57,199		11,945
Licenses and permits	76,000	136,752		60,752
Fines and forfeitures	250	73		(177)
State revenue sharing	81,596	72,619		(8,977)
Grant revenue	1,000	-		(1,000)
Special assessments	-	33,742		33,742
Interest and other revenues	 44,000	70,771		26,771
Total revenues	 1,895,623	2,005,190		109,567
EXPENDITURES Current:				
General government	267,563	194,412		73,151
Public safety	1,218,860	1,233,628		(14,768)
Physical environment	96,000	142,943		(46,943)
Human resources	 313,200	247,870		65,330
Total expenditures	 1,895,623	1,818,853		76,770
Excess (deficiency) of revenues over (under) expenditures	-	186,337		186,337
OTHER FINANCING SOURCES (USES)				
Transfer in (out)	 -	(33,007)		(33,007)
Total other financing sources (uses)	 -	(33,007)		(33,007)
Net change in fund balance	\$ -	153,330	\$	153,330
Fund balances - beginning		3,528,937		
Fund balances - ending		\$ 3,682,267		

TOWN OF HYPOLUXO, FLORIDA NOTES TO REQUIRED SUPPLEMENTARY INFORMATION

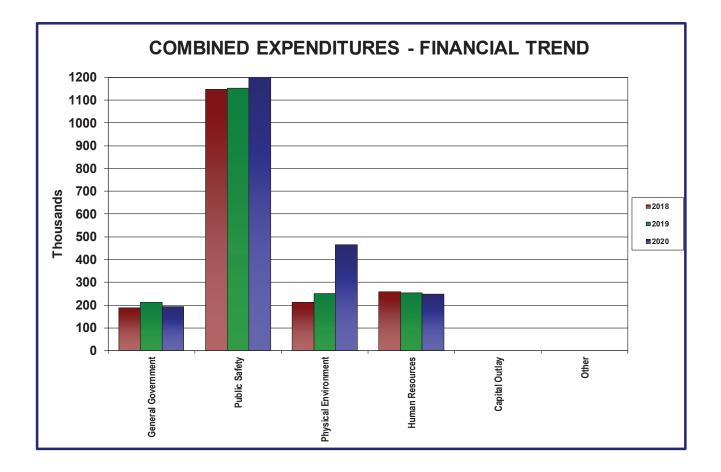
The Town Charter requires that the Town establish a budgetary system and an approved Annual Budget. The Town's budgeting process is based on estimates of cash receipts and cash expenditures, which are approved by the Town Council and approximates a basis consistent with accounting principles generally accepted in the United States of America (generally accepted accounting principles).

The legal level of budgetary control, the level at which expenditures may not exceed the budget is in the aggregate. Any budget amendments that increase the aggregate budgeted appropriations must be approved by the Town Council. Actual general fund expenditures did not exceed appropriations for the fiscal year ended September 30, 2020.

TOWN OF HYPOLUXO, FLORIDA SELECTED TREND INFORMATION

Expenditures Governmental Funds Selected Financial Trend

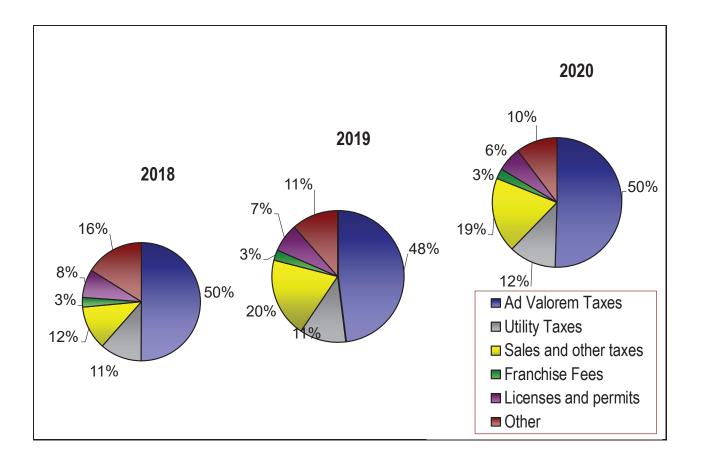
	2018	2019	2020	
General Government	\$ 188,000	\$ 213,000	\$ 194,000	
Public Safety	1,148,000	1,153,000	1,234,000	
Physical Environment	212,000	250,000	465,000	
Human Resources	258,000	254,000	248,000	
Total Expenditures	\$ 1,806,000	\$ 1,870,000	\$ 2,141,000	



TOWN OF HYPOLUXO, FLORIDA SELECTED TREND INFORMATION (Continued)

Revenues Governmental Funds Selected Financial Trend

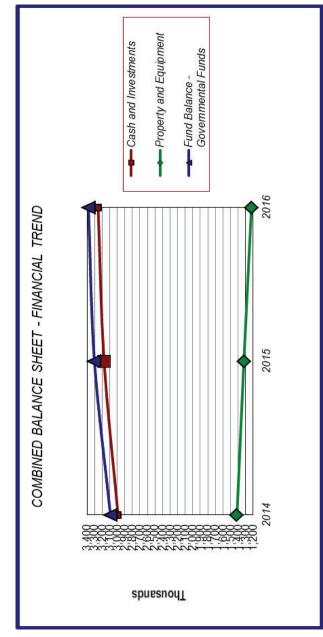
	2018	2019	2020
Ad Valorem Taxes	\$ 1,058,000	\$ 1,088,000	\$ 1,135,000
Utility Taxes	241,000	258,000	265,000
Sales and other taxes	254,000	443,000	423,000
Franchise Fees	56,000	58,000	57,000
Licenses and permits	163,000	158,000	137,000
Other	340,000	260,000	232,000
Total Revenues	\$ 2,112,000	\$ 2,265,000	\$ 2,249,000



TOWN OF HYPOLUXO, FLORIDA SELECTED TREND INFORMATION (Continued)

Balance Sheet Selected Financial Trend (In Thousands)

2019 2020	3,905 4,024	923 823	3,962 4,070
2018	3,541	1,023	3,568
	Cash and Investments	Property and Equipment	Fund Balance - Governmental Funds





INDEPENDENT AUDITOR'S REPORT ON INTERNAL CONTROL OVER FINANCIAL REPORTING AND ON COMPLIANCE AND OTHER MATTERS BASED ON AN AUDIT OF FINANCIAL STATEMENTS PERFORMED IN ACCORDANCE WITH GOVERNMENT AUDITING STANDARDS

To the Town Council Town of Hypoluxo, Florida

We have audited, in accordance with the auditing standards generally accepted in the United States of America and the standards applicable to financial audits contained in *Government Auditing Standards* issued by the Comptroller General of the United States, the financial statements of the governmental activities and each major fund of the Town of Hypoluxo (the "Town"), as of and for the fiscal year ended September 30, 2020, and the related notes to the financial statements, which collectively comprise the Town's basic financial statements, and have issued our opinion thereon dated June 29, 2021.

Internal Control Over Financial Reporting

In planning and performing our audit of the financial statements, we considered the Town's internal control over financial reporting (internal control) to determine the audit procedures that are appropriate in the circumstances for the purpose of expressing our opinions on the financial statements, but not for the purpose of expressing an opinion on the effectiveness of the Town's internal control. Accordingly, we do not express an opinion on the effectiveness of the Town's internal control.

A *deficiency in internal control* exists when the design or operation of a control does not allow management or employees, in the normal course of performing their assigned functions, to prevent, or detect and correct, misstatements on a timely basis. A *material weakness* is a deficiency, or a combination of deficiencies, in internal control, such that there is a reasonable possibility that a material misstatement of the entity's financial statements will not be prevented, or detected and corrected on a timely basis. A *significant deficiency* is a deficiency, or a combination of deficiencies, in internal control that is less severe than a material weakness, yet important enough to merit attention by those charged with governance.

Our consideration of internal control was for the limited purpose described in the first paragraph of this section and was not designed to identify all deficiencies in internal control that might be material weaknesses or, significant deficiencies. Given these limitations, during our audit we did not identify any deficiencies in internal control that we consider to be material weaknesses. However, material weaknesses may exist that have not been identified.

Compliance and Other Matters

As part of obtaining reasonable assurance about whether the Town's financial statements are free from material misstatement, we performed tests of its compliance with certain provisions of laws, regulations, contracts, and grant agreements, noncompliance with which could have a direct and material effect on the determination of financial statement amounts. However, providing an opinion on compliance with those provisions was not an objective of our audit, and accordingly, we do not express such an opinion. The results of our tests disclosed no instances of noncompliance or other matters that are required to be reported under *Government Auditing Standards*.

We noted a certain matter involving the internal control over financial reporting and compliance that we have reported to management of the Town in a separate letter dated June 29, 2021.

The Town's response to the finding identified in our audit is described in the accompanying Management Letter. We did not audit the Town's response and, accordingly, we express no opinion on it.

Purpose of this Report

The purpose of this report is solely to describe the scope of our testing of internal control and compliance and the results of that testing, and not to provide an opinion on the effectiveness of the entity's internal control or on compliance. This report is an integral part of an audit performed in accordance with *Government Auditing Standards* in considering the entity's internal control and compliance. Accordingly, this communication is not suitable for any other purpose.

B hav & associates

June 29, 2021



951 Yamato Road • Suite 280 Boca Raton, Florida 33431 (561) 994-9299 • (800) 299-4728 Fax (561) 994-5823 www.graucpa.com

INDEPENDENT AUDITOR'S REPORT ON COMPLIANCE WITH THE REQUIREMENTS OF SECTION 218.415, FLORIDA STATUTES, REQUIRED BY RULE 10.556(10) OF THE AUDITOR GENERAL OF THE STATE OF FLORIDA

To the Town Council Town of Hypoluxo, Florida

We have examined the Town of Hypoluxo, Florida's (the "Town") compliance with the requirements of Section 218.415, Florida Statutes, in accordance with Rule 10.556(10) of the Auditor General of the State of Florida during the fiscal year ended September 30, 2020. Management is responsible for the Town's compliance with those requirements. Our responsibility is to express an opinion on the Town's compliance based on our examination.

Our examination was conducted in accordance with attestation standards established by the American Institute of Certified Public Accountants. Those standards require that we plan and perform the examination to obtain reasonable assurance about whether the Town complied, in all material respects, with the specified requirements referenced in Section 218.415, Florida Statutes. An examination involves performing procedures to obtain evidence about whether the Town complied with the specified requirements. The nature, timing, and extent of the procedures selected depend on our judgment, including an assessment of the risks of material noncompliance, whether due to fraud or error. We believe that the evidence we obtained is sufficient and appropriate to provide a reasonable basis for our opinion. Our examination does not provide a legal determination on the Town's compliance with specified requirements.

In our opinion, the Town complied, in all material respects, with the aforementioned requirements for the fiscal year ended September 30, 2020.

This report is intended solely for the information and use of the Legislative Auditing Committee, members of the Florida Senate and the Florida House of Representatives, the Florida Auditor General, management, and the Town Council of the Town of Hypoluxo, Florida and is not intended to be and should not be used by anyone other than these specified parties.

Dhav & Associates

June 29, 2021



MANAGEMENT LETTER PURSUANT TO THE RULES OF THE AUDITOR GENERAL OF THE STATE OF FLORIDA

To the Town Council Town of Hypoluxo, Florida

Report on the Financial Statements

We have audited the accompanying basic financial statements of the Town of Hypoluxo, Florida (the "Town") as of and for the fiscal year ended September 30, 2020, and have issued our report thereon dated June 29, 2021.

Auditor's Responsibility

We conducted our audit in accordance with auditing standards generally accepted in the United States of America; the standards applicable to financial audits contained in *Government Auditing Standards*, issued by the Comptroller General of the United States; and Chapter 10.550, Rules of the Auditor General.

Other Reporting Requirements

We have issued our Independent Auditor's Report on Internal Control over Financial Reporting and on Compliance and Other Matters Based on an Audit of the Financial Statements Performed in Accordance with *Government Auditing Standards;* and Independent Auditor's Report on an examination conducted in accordance with *AICPA Professional Standards*, AT-C Section 315, regarding compliance requirements in accordance with Chapter 10.550, Rules of the Auditor General. Disclosures in those reports, which are dated June 29, 2021, should be considered in conjunction with this management letter.

Purpose of this Letter

The purpose of this letter is to comment on those matters required by Chapter 10.550 of the Rules of the Auditor General of the state of Florida. Accordingly, in connection with our audit of the financial statements of the Town, as described in the first paragraph, we report the following:

- I. Current year findings and recommendations.
- II. Status of prior year findings and recommendations.
- III. Compliance with the Provisions of the Auditor General of the State of Florida.

Our management letter is intended solely for the information and use of the Legislative Auditing Committee, members of the Florida Senate and the Florida House of Representatives, the Florida Auditor General, Federal and other granting agencies, as applicable, management, and the Town Council of the Town and is not intended to be and should not be used by anyone other than these specified parties.

We wish to thank the Town and the personnel associated with it, for the opportunity to be of service to them in this endeavor as well as future engagements and the courtesies extended to us.

Draw & Associates

June 29, 2021

I. CURRENT YEAR FINDINGS AND RECOMMENDATIONS

2020-01 Adjusting Journal Entries

<u>Observation</u>: During the audit, it was necessary to propose numerous adjusting journal entries to correct the Town's trial balance.

<u>Recommendation</u>: We recommend that staff be provided training and a knowledgeable individual perform a quarterly review of reconciliations and financial transactions recorded.

Reference Number for Prior Year Finding: 2019-1

<u>Management Response</u>: Management will provide training to ensure the Town's accounting transactions are properly recorded and will review reconciliations of accounts throughout the year to identify any discrepancies in the accounting records. All adjusting journal entries that were required to be made by the auditor will be reviewed and every attempt will be made to prevent these adjustments in the future and ensure that they are properly recorded. Training is an ongoing process. Accounts are reviewed throughout the year and any discrepancies investigated and corrected. Accounts are recorded, reviewed and approved by Management.

II. PRIOR YEAR FINDINGS AND RECOMMENDATIONS

2019-01 Adjusting journal entries

Current Status: See finding no. 2019-01 above.

III. COMPLIANCE WITH THE PROVISIONS OF THE AUDITOR GENERAL OF THE STATE OF FLORIDA

Unless otherwise required to be reported in the auditor's report on compliance and internal controls, the management letter shall include, but not be limited to the following:

1. A statement as to whether or not corrective actions have been taken to address findings and recommendations made in the preceding annual financial audit report.

There were no significant findings and recommendations made in the preceding annual financial audit report for the fiscal year ended September 30, 2019, except as noted above.

2. Any recommendations to improve the local governmental entity's financial management.

There were no such matters discovered by, or that came to the attention of, the auditor, to be reported for the fiscal year ended September 30, 2020, except as noted above.

3. Noncompliance with provisions of contracts or grant agreements, or abuse, that have occurred, or are likely to have occurred, that have an effect on the financial statements that is less than material but which warrants the attention of those charged with governance.

There were no such matters discovered by, or that came to the attention of, the auditor, to be reported, for the fiscal year ended September 30, 2020.

- 4. The name or official title and legal authority of the Town are disclosed in the notes to the financial statements.
- 5. The Town has not met one or more of the financial emergency conditions described in Section 218.503(1), Florida Statutes.
- 6. We applied financial condition assessment procedures and no deteriorating financial conditions were noted as of September 30, 2020. It is management's responsibility to monitor financial condition, and our financial condition assessment was based in part on representations made by management and the review of financial information provided by same.