CITY OF AVON PARK, FLORIDA FINANCIAL STATEMENTS YEAR ENDED SEPTEMBER 30, 2021



CPAs | CONSULTANTS | WEALTH ADVISORS

CLAconnect.com

CITY OF AVON PARK, FLORIDA TABLE OF CONTENTS YEAR ENDED SEPTEMBER 30, 2021

INDEPENDENT AUDITORS' REPORT	1
MANAGEMENT'S DISCUSSION AND ANALYSIS	4
BASIC FINANCIAL STATEMENTS	
GOVERNMENT-WIDE FINANCIAL STATEMENTS	
STATEMENT OF NET POSITION	16
STATEMENT OF ACTIVITIES	17
FUND FINANCIAL STATEMENTS	
BALANCE SHEET – GOVERNMENTAL FUNDS	18
RECONCILIATION OF THE BALANCE SHEET – GOVERNMENTAL FUNDS TO THE STATEMENT OF NET POSITION	19
STATEMENT OF REVENUES, EXPENDITURES, AND CHANGES IN FUND BALANCES – GOVERNMENTAL FUNDS	20
RECONCILIATION OF THE STATEMENT OF REVENUES, EXPENDITURES, AND CHANGES IN FUND BALANCES OF GOVERNMENTAL FUNDS TO THE STATEMENT OF ACTIVITIES	21
STATEMENT OF REVENUES, EXPENDITURES, AND CHANGES IN FUND BALANCE – BUDGET AND ACTUAL – GENERAL FUND	22
STATEMENT OF REVENUES, EXPENDITURES, AND CHANGES IN FUND BALANCE – BUDGET AND ACTUAL – INFRASTRUCTURE FUND	23
STATEMENT OF REVENUES, EXPENDITURES, AND CHANGES IN FUND BALANCE – BUDGET AND ACTUAL – CRA FUND	24
STATEMENT NET POSITION – PROPRIETARY FUNDS	25
STATEMENT OF REVENUES, EXPENSES, AND CHANGES IN FUND NET POSITION – PROPRIETARY FUNDS	26
STATEMENT OF CASH FLOWS – PROPRIETARY FUNDS	27
STATEMENT OF FIDUCIARY NET POSITION – PENSION TRUST FUNDS	29
STATEMENT OF CHANGES IN FIDUCIARY NET POSITION – PENSION TRUST FUNDS	30
NOTES TO FINANCIAL STATEMENTS	31
REQUIRED SUPPLEMENTARY INFORMATION	
SCHEDULE OF CHANGES IN THE CITY'S TOTAL OPEB LIABILITY AND RELATED RATIOS	76

CITY OF AVON PARK, FLORIDA TABLE OF CONTENTS YEAR ENDED SEPTEMBER 30, 2021

SCHEDULE OF CHANGES IN NET PENSION LIABILITY AND RELATED RATIOS – POLICE OFFICERS' RETIREMENT SYSTEM	77
SCHEDULE OF CHANGES IN NET PENSION LIABILITY AND RELATED RATIOS – FIREFIGHTERS' RETIREMENT SYSTEM	79
SCHEDULE OF CITY CONTRIBUTIONS – POLICE OFFICERS' RETIREMENT SYSTEM	81
SCHEDULE OF CITY CONTRIBUTIONS – FIREFIGHTERS' RETIREMENT SYSTEM	82
SCHEDULE OF THE CITY'S PROPORTIONATE SHARE OF THE NET PENSION LIABILITY – FLORIDA RETIREMENT SYSTEM PENSION PLAN	83
SCHEDULE OF THE CITY'S CONTRIBUTIONS – FLORIDA RETIREMENT SYSTEM PENSION PLAN	84
SCHEDULE OF THE CITY'S PROPORTIONATE SHARE OF THE NET PENSION LIABILITY – HEALTH INSURANCE SUBSIDY PENSION PLAN	85
SCHEDULE OF THE CITY'S CONTRIBUTIONS – HEALTH INSURANCE SUBSIDY PENSION PLAN	86
SUPPLEMENTARY INFORMATION	
COMBINING SCHEDULE OF REVENUES, EXPENDITURES, AND CHANGES IN FUND BALANCES – CRA FUNDS	87
SCHEDULE OF REVENUES, EXPENDITURES, AND CHANGES IN FUND BALANCE – BUDGET AND ACTUAL – CDBG FUND	88
COMBINING STATEMENT OF FIDUCIARY NET POSITION – PENSION TRUST FUNDS	89
COMBINING STATEMENT OF CHANGES IN FIDUCIARY NET POSITION – PENSION TRUST FUNDS	90
OTHER REPORTING	
INDEPENDENT AUDITORS' REPORT ON INTERNAL CONTROL OVER FINANCIAL REPORTING AND ON COMPLIANCE AND OTHER MATTERS BASED ON AN AUDIT OF FINANCIAL STATEMENTS PERFORMED IN ACCORDANCE WITH <i>GOVERNMENT AUDITING STANDARDS</i>	91
MANAGEMENT LETTER	93
SCHEDULE OF FINDINGS AND RESPONSES	95 95
INDEPENDENT ACCOUNTANTS' REPORT	99

This page was intentionally left blank.



CliftonLarsonAllen LLP CLAconnect.com

INDEPENDENT AUDITORS' REPORT

Honorable Mayor and Members of the City Council City of Avon Park, Florida

Report on the Financial Statements

We have audited the accompanying financial statements of the governmental activities, the businesstype activities, each major fund, and the aggregate remaining fund information of the City of Avon Park, Florida (the City), as of and for the year ended September 30, 2021, and the related notes to the financial statements, which collectively comprise the City's basic financial statements as listed in the table of contents.

Management's Responsibility for the Financial Statements

Management is responsible for the preparation and fair presentation of these financial statements in accordance with accounting principles generally accepted in the United States of America; this includes the design, implementation, and maintenance of internal control relevant to the preparation and fair presentation of financial statements that are free from material misstatement, whether due to fraud or error.

Auditors' Responsibility

Our responsibility is to express opinions on these financial statements based on our audit. We did not audit the financial statements of the Firefighters' pension trust fund, which represents 54%, 54%, and 57%, respectively, of the assets, net position and revenues of the aggregate remaining fund information. Those statements were audited by other auditors whose report has been furnished to us, and our opinion, insofar as it relates to the amounts included for the pension trust funds, is based solely on the report of the other auditors. We conducted our audit in accordance with auditing standards generally accepted in the United States of America and the standards applicable to financial audits contained in *Government Auditing Standards*, issued by the Comptroller General of the United States. Those standards require that we plan and perform the audit to obtain reasonable assurance about whether the financial statements are free from material misstatement. The financial statements of the Police Officers' pension trust fund were not audited in accordance with *Government Auditing Standards*.

An audit involves performing procedures to obtain audit evidence about the amounts and disclosures in the financial statements. The procedures selected depend on the auditors' judgment, including the assessment of the risks of material misstatement of the financial statements, whether due to fraud or error. In making those risk assessments, the auditor considers internal control relevant to the entity's preparation and fair presentation of the financial statements in order to design audit procedures that are appropriate in the circumstances, but not for the purpose of expressing an opinion on the effectiveness of the entity's internal control. Accordingly, we express no such opinion. An audit also includes evaluating the appropriateness of accounting policies used and the reasonableness of significant accounting estimates made by management, as well as evaluating the overall presentation of the financial statements. We believe that the audit evidence we have obtained is sufficient and appropriate to provide a basis for our audit opinions.

Opinions

In our opinion, based on our audit and the report of other auditors, the financial statements referred to above present fairly, in all material respects, the respective financial position of the governmental activities, the business-type activities, each major fund, and the aggregate remaining fund information of the City as of September 30, 2021, and the respective changes in financial position and, where applicable, cash flows thereof and the budgetary comparison for the General Fund, Infrastructure Fund, and CRA Fund for the year then ended in accordance with accounting principles generally accepted in the United States of America.

Other Matters

Required Supplementary Information

Accounting principles generally accepted in the United States of America require that the management's discussion and analysis on pages 4 through 15, information on other postemployment benefits on page 78, and information on pension benefits on pages 79 through 88 be presented to supplement the basic financial statements. Such information, although not a part of the basic financial statements, is required by the Governmental Accounting Standards Board who considers it to be an essential part of financial reporting for placing the basic financial statements in an appropriate operational, economic, or historical context. We and the other auditors have applied certain limited procedures to the required supplementary information in accordance with auditing standards generally accepted in the United States of America, which consisted of inquiries of management about the methods of preparing the information and comparing the information for consistency with management's responses to our inquiries, the basic financial statements, and other knowledge we obtained during our audit of the basic financial statements. We do not express an opinion or provide any assurance on the information because the limited procedures do not provide us with sufficient evidence to express an opinion or provide any assurance.

Other Information

Our audit was conducted for the purpose of forming opinions on the financial statements that collectively comprise the City's basic financial statements. The combining and individual fund financial statements and schedules are presented for purposes of additional analysis and are not a required part of the basic financial statements.

The combining and individual fund financial statements are the responsibility of management and were derived from and relate directly to the underlying accounting and other records used to prepare the basic financial statements. Such information has been subjected to the auditing procedures applied in the audit of the basic financial statements and certain additional procedures, including comparing and reconciling such information directly to the underlying accounting and other records used to prepare the basic financial statements or to the basic financial statements themselves, and other additional procedures in accordance with auditing standards generally accepted in the United States of America by us and the other auditors. In our opinion, based on our audit, the procedures performed as described above, and the report of the other auditors, the information is fairly stated, in all material respects, in relation to the basic financial statements as a whole.

Honorable Mayor and Members of the City Council City of Avon Park, Florida

Other Reporting Required by Government Auditing Standards

In accordance with *Government Auditing Standards*, we have also issued our report dated September 7, 2022, on our consideration of the City's internal control over financial reporting and on our tests of its compliance with certain provisions of laws, regulations, contracts, and grant agreements and other matters. The purpose of that report is solely to describe the scope of our testing of internal control over financial reporting and compliance and the results of that testing, and not to provide an opinion on the effectiveness of the City's internal control over financial reporting or on compliance. That report is an integral part of an audit performed in accordance with *Government Auditing Standards* in considering the City's internal control over financial reporting and compliance.

Clifton Larson Allen LLP

CliftonLarsonAllen LLP

Sebring, Florida September 7, 2022 MANAGEMENT'S DISCUSSION AND ANALYSIS

The management of the City of Avon Park (the City) offers this narrative overview and analysis of the financial activities of the City for the fiscal year ended September 30, 2021.

FINANCIAL HIGHLIGHTS

- The City's assets and deferred outflows exceeded its liabilities and deferred inflows at the close of the fiscal year by \$59.0 million (net position). Of this amount, \$35.4 million represented the City's net investment in capital assets, and \$8.0 million was restricted by laws or capital projects. The remaining \$15.6 million (unrestricted net position) may be used to meet the City's ongoing obligations to citizens and creditors.
- The City's net position increased \$1.6 million from its current year activity, of which \$2.0 million was an increase from governmental activities, and \$0.4 million was a decrease from business-type activities.
- As of September 30, 2021, the City reported combined governmental ending fund balances of \$14.3 million, an increase of \$2.4 million from the prior year. In addition, the City reported a combined proprietary fund net position of \$38.3 million, a decrease of \$ 0.4 million from the prior year.
- On September 30, 2021, unassigned fund balance (the City's Reserves) for the general fund was \$5.5 million, or 105% of total general fund expenditures compared to 95% in the prior year. By policy, the City is only required to keep reserves of 20%.

OVERVIEW OF THE FINANCIAL STATEMENTS

This discussion and analysis are intended to serve as an introduction to the City's basic financial statements. The City's basic financial statements comprise three components: 1) Government-wide Financial Statements; 2) Fund Financial Statements; and 3) Notes to Financial Statements. This report also contains other supplementary information in addition to the basic financial statements.

Government-wide Financial Statements. The government-wide financial statements are designed to provide readers with a broad overview of the City's finances in a manner similar to private-sector businesses.

The statement of net position presents information on all the City's assets, deferred outflows of resources, liabilities, and deferred inflows of resources, with the difference reported as net position. Over time, increases or decreases in net position may serve as a useful indicator of whether the financial position of the City is improving or deteriorating.

The statement of activities presents information showing how the government's net position changed during the most recent fiscal year. All changes in net position are reported as soon as the underlying event giving rise to the change occurs, regardless of the timing of related cash flows. Thus, revenues and expenses reported in this statement for some items may result in cash flows for future fiscal periods.

Both government-wide financial statements distinguish functions of the City principally supported by taxes and intergovernmental revenues (governmental activities) from other functions intended to recover all or a significant portion of their costs through user fees and charges (business-type activities). Governmental activities of the City include general government, public safety, transportation, culture and recreation, and economic environment. Business-type activities of the City include water and sewer, airport, and solid waste activities.

The government-wide financial statements can be found by referencing the table of contents of this report.

Fund Financial Statements. A *fund* is a grouping of related accounts used to maintain control over resources segregated for specific activities or objectives. The City, like other state and local governments, uses fund accounting to ensure and demonstrate compliance with finance related legal requirements. All of the funds of the City can be divided into three categories: Governmental Funds, Proprietary Funds, and Fiduciary Funds.

Governmental Funds. Governmental funds are used to account for essentially the same functions reported as *governmental activities* in the government-wide financial statements. However, unlike government-wide financial statements, governmental fund financial statements focus on near-term inflows and outflows of spendable resources, as well as on the balance of spendable resources available at the end of the fiscal year. Such information may be useful in evaluating a government's near-term financing requirements.

Because the focus of *governmental funds* is narrower than that of the government-wide financial statements, it is useful to compare the information presented for governmental funds with similar information presented for *governmental activities* in the government-wide financial statements. By doing so, readers may better understand the long-term impact of the government's near-term financing decisions. Both the governmental fund balance sheet and the governmental fund statement of revenues, expenditures, and changes in fund balances provide a reconciliation to facilitate this comparison between *governmental funds* and *governmental activities*.

The City maintains four individual governmental funds. Information is presented separately in the governmental fund balance sheet and in the governmental fund statement of revenues, expenditures, and changes in fund balances for the General Fund, Infrastructure Fund, CRA Fund (Main Street, South Side, and Airport), and Community Development Block Grant (CDBG) fund. The General Fund, Infrastructure Fund, and CRA Fund are considered major funds.

The City adopts an annual appropriated budget for its General Fund, Infrastructure Fund, CRA Fund, and CDBG Fund. A budgetary comparison statement has been provided for the General Fund, Infrastructure Fund, CRA Fund, and CDBG Fund to demonstrate compliance with these budgets.

The basic governmental fund financial statements can be found by referencing the table of contents of this report.

Proprietary Funds. The City of Avon Park maintains three proprietary funds. Proprietary funds are used to report the same functions presented as *business-type activities* in the government-wide financial statements. The City uses proprietary funds to account for its water and sewer, airport, and solid waste operations.

Proprietary funds provide the same type of information as the government-wide financial statements, only in more detail. The proprietary fund financial statements provide separate information for the water and sewer operations, airport operations and solid waste operations, all considered major funds of the City. The basic proprietary fund financial statements can be found by referencing the table of contents of this report.

Fiduciary Funds. Fiduciary funds are used to account for resources held for the benefit of parties outside the government. Fiduciary funds are not reflected in the government-wide financial statement because the resources of those funds are *not* available to support the City's own programs. The accounting used for fiduciary funds is much like that used for proprietary funds.

The basic fiduciary fund financial statements can be found by referencing the table of contents of this report.

Notes to Financial Statements. The notes provide additional information essential to a full understanding of the data provided in the government-wide and fund financial statements. The notes to financial statements can be found by referencing the table of contents of this report.

Other Information. In addition to the basic financial statements and accompanying notes, this report also presents certain *required supplementary information* concerning the City's progress in funding its obligation to provide pension and other postemployment benefits to its employees. Required supplementary information can be found by referencing the table of contents of this report.

Government-Wide Financial Analysis

Statement of Net Position:

As noted earlier, net position may serve over time as a useful indicator of a government's financial position. In the case of the City, assets and deferred outflows exceeded liabilities and deferred inflows by \$59 million at the close of the most recent fiscal year.

The largest portion of the City's net position, \$35.4 million (60%), reflects its investment in capital assets (e.g., land, buildings, machinery, and equipment) less any related debt, if any, used to acquire those assets still outstanding. The City used these capital assets to provide services to citizens; consequently, these assets are not available for future spending.

An additional portion of the City's net position, \$8.0 million (14%), represents resources subject to external restrictions on how they may be used. The remaining balance of unrestricted net position is \$15.6 million (26%).

The following table reflects a condensed statement of net position for the current year as compared to the prior year. For more detailed information, see the statement of net position by referencing the table of contents of this report.

CITY OF AVON PARK'S NET POSITION

	Governmental Activities		Business-T	ype Activities	Total		
	2021	2020	2021	2020	2021	2020	
Current and Other							
Assets	\$14,569,897	\$12,147,743	\$15,880,935	\$14,804,289	\$30,450,832	\$26,952,032	
Capital Assets	8,241,997	8,784,908	27,188,347	28,032,851	35,430,344	36,817,759	
Total Assets	22,811,894	20,932,651	43,069,282	42,837,140	65,881,176	63,769,791	
Deferred Outflows							
of Resources	1,090,713	1,216,663	390,537	647,481	1,481,250	1,864,144	
Long-Term							
Liabilities							
Outstanding	2,037,242	2,552,813	793,547	1,642,896	2,830,789	4,195,709	
Other Liabilities	252,842	321,110	3,711,818	3,108,036	3,964,660	3,429,146	
Total Liabilities	2,290,084	2,873,923	4,505,365	4,750,932	6,795,449	7,624,855	
Deferred Inflows							
of Resources	804,677	418,449	701,731	120,348	1,506,408	538,797	
Net Position:							
Net Investment in							
Capital Assets	8,230,176	8,781,986	27,178,409	26,754,316	35,408,585	35,536,302	
Restricted	7,797,676	6,203,096	235,694	188,382	8,033,370	6,391,478	
Unrestricted	4,779,994	3,871,860	10,838,620	11,670,643	15,618,614	15,542,503	
Total Net Position	\$20,807,846	\$18,856,942	\$38,252,723	\$38,613,341	\$59,060,569	\$57,470,283	

Governmental Activities. For the current year, total assets increased \$1,879,243 or 9%; deferred outflows of resources decreased \$125,950 or 10%; total liabilities decreased \$583,839 or 20%; deferred inflows of resources increased \$386,228 or 92%; resulting in an increase to net position of \$1,950,904 or 10%.

The significant changes in total assets include an increase in cash of \$2,353,672 or 21% partially offset by a \$542,911 or 6% decrease in capital assets and other increases of \$68,482 or 6%.

The decrease in deferred outflows and the increase in deferred inflows represent actuarial differences for pension and other postemployment benefits to be recognized as expenses in future periods and is primarily due to the current year's investment performance of the City's pension plans which were greater than the actuarial projection for the current year and due to changes in the assumed mortality rates for the firefighters' pension trust fund.

The significant changes in total liabilities, include a decrease in net pension liability of \$578,666 or 26% while other noncurrent liabilities increased by \$63,095 or 18%. Other liabilities decreased \$68,268 or 21%.

Business-type Activities. For the current year, total assets increased \$232,142 or 1%; deferred outflows of resources decreased \$256,944 or 40%; total liabilities decreased \$245,567 or 5%; and deferred inflows of resources increased \$581,383 or 483%, which resulted in a decrease to net position of \$360,618 or 1%.

Significant changes in total assets include an increase in total cash of \$2,659,197 or 23%, a decrease in due from other governments of \$1,715,133 or 72% and a decrease in capital assets of \$844,504 or 6%. Of the decrease in due from other governments, \$971,500 is from water and sewer and \$743,633 is from airport and are caused by the collection of grant reimbursements accrued as a receivable as of September 30, 2020. The decrease in capital assets is primarily from \$1,064,188 of additions that was offset from current year depreciation of \$1,908,692. Stated another way, the increase in new capital assets was less than the depreciation of all capital assets. Other assets increased by \$132,582 or 15%.

Significant changes in total liabilities include decreases in long-term liabilities of \$849,349 or 52% and increases in other liabilities of \$603,782 or 19%.

The decrease in long-term liabilities is from net pension liabilities decreasing \$868,435 or 62% from the City's participation in the Florida Retirement System partially offset by increased other postemployment benefits of \$19,086 or 8%. The increase in other liabilities is mainly due to increased unearned revenue of \$1,793,520 or 706% and increased customer deposits of \$68,600 or 6% partially offset by a decrease in accounts payable of \$1,258,338 or 78%. The decrease to accounts payable is primarily related to the payment of unpaid Water and Sewer capital project costs that were unpaid on September 30, 2020 and the increase in customer deposits is from the connection of new water and sewer customers. The increase in unearned revenue is due to the receipt of the American Rescue Plan Fiscal Relief Funds in 2021 that have not been used to pay for allowable costs as of September 30, 2021.

Statement of Activities:

The following table reflects a condensed statement of activities for the current year as compared to the prior year. For more detailed information, see the statement of activities by referencing the table of contents of this report.

	Governmer	tal Activities	Business-ty	/pe Activities	Total		
	2021	2020	2021	2020	2021	2020	
Program Revenues:							
Charges for							
Services	\$ 821,732	\$ 758,153	\$ 7,321,762	\$ 6,932,255	\$ 8,143,494	\$ 7,690,408	
Operating Grants							
and Contributions	111,800	128,404	-	-	111,800	128,404	
Capital Grants							
and Contributions	160,521	166,993	122,479	3,998,405	283,000	4,165,398	
General Revenues:							
Property Taxes	611,901	338,171	-	-	611,901	338,171	
Other Taxes	3,119,529	2,871,960	-	-	3,119,529	2,871,960	
Insurance Recoveries	1,736	1,000	-	24,470	1,736	25,470	
Other	1,848,700	1,671,508	22,714	24,334	1,871,414	1,695,842	
Total Revenues	\$ 6,675,919	\$ 5,936,189	\$ 7,466,955	\$10,979,464	\$14,142,874	\$16,915,653	

CITY OF AVON PARK'S CHANGES IN NET POSITION

	Governmen	tal Activities	Business-Ty	pe Activities	Total		
	2021	2020	2021	2020	2021	2020	
Total Revenues	\$ 6,675,919	\$ 6,376,974	\$ 7,466,955	\$ 7,532,712	\$14,142,874	\$16,915,653	
Expenses:							
General							
Government	925,651	936,078	-	-	925,651	936,078	
Public Safety	3,606,025	4,025,710	-	-	3,606,025	4,025,710	
Transportation	745,819	743,041	-	-	745,819	743,041	
Culture and							
Recreation	535,810	581,857	-	-	535,810	581,857	
Economic							
Environment	87,935	56,580	-	-	87,935	56,580	
Water and Sewer	-	-	3,955,607	4,278,627	3,955,607	4,278,627	
Airport	-	-	1,096,766	805,160	1,096,766	805,160	
Solid Waste	-	-	1,598,975	1,611,204	1,598,975	1,611,204	
Total Expenses	5,901,240	6,343,266	6,651,348	6,694,991	12,552,588	13,038,257	
Excess (Deficiency)							
before Transfers	774,679	(407,077)	815,607	4,284,473	1,590,286	3,877,396	
Transfers	1,176,225	591,526	(1,176,225)	(591,526)	-	-	
Change in							
Net Position	1,950,904	184,449	(360,618)	3,692,947	1,590,286	3,877,396	
Net Position -							
Beginning	18,856,942	18,672,493	38,613,341	34,920,394	57,470,283	53,592,887	
Net Position -							
Ending	\$20,807,846	\$18,856,942	\$38,252,723	\$38,613,341	\$59,060,569	\$57,470,283	

(Continued)

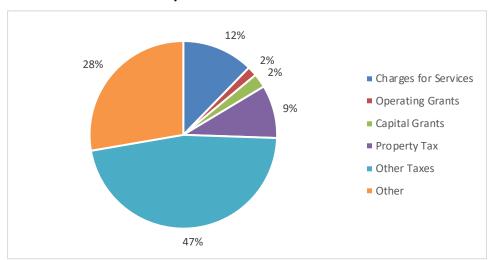
Governmental Activities. The City's governmental activities' change in net position for the year was an increase of \$1,950,904, \$1,766,455 more than last year's increase. Key components of the improvement compared to the prior year were total revenues increased by \$739,730 or 12% while total expenses decreased \$422,026 or 7%, while transfers increased by \$584,699 or 99% during the year.

The increase in total revenues of \$739,730 includes the following significant changes. An increase of \$521,299 or 16% in property taxes and other taxes and a \$177,192 or 11% increase in other revenue. The increase in taxes is due to increased property values and economic activity and the increase in other revenue is mainly due to increased state shared revenue due to increased economic activity.

Increases in functional expenditures include transportation (\$2,778 or <1%) and economic environment (\$31,355 or 55%). Decreases in functional expenditures include general government which decreased \$10,427 or 1%, public safety which decreased \$419,685 or 10% and culture and recreation which decreased \$46,047 or 8%.

The decrease in public safety is due to decreases of \$613,976 in police and fire pension expense.

The following graphic reflects sources of revenue and charges for services for governmental activities.



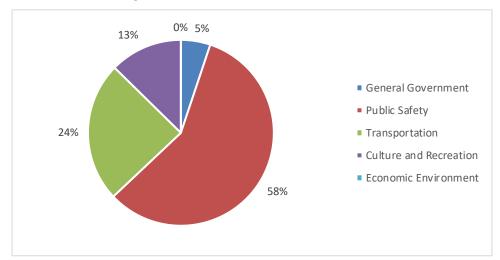
Revenue by Source – Governmental Activities

In total, the increase in governmental activities' revenues of \$739,730 is due virtually to a \$521,299 increase in property and other taxes.

The largest revenue category for the governmental activities is tax revenue (property and other taxes) which account for 56% (54% in the prior year) of governmental activities revenue followed by other revenue totaling 28% (28% in the prior year) and charges for services at 12% (13% in the prior year).

Program Revenue increased \$40,503 or 4% compared to the prior year activity. Public Safety generated \$630,965 in program revenues/charges for services. The source of this revenue is primarily fire assessments on commercial and residential property. Assessments are charged on a per parcel basis and not property value. Assessments supplement fire department funding and are used as an alternative to property taxes. The fire assessment funds approximately 33% (27% in the prior year) of the department's operating budget. Assessments are not used to purchase capital and large equipment purchases.

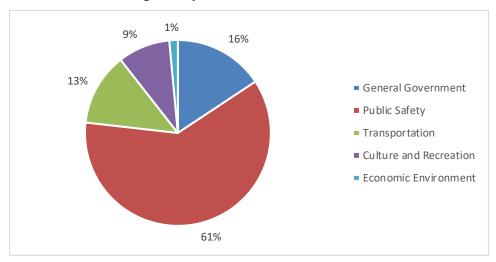
Program revenues and program expenses, by function, are illustrated in the following charts.



Program Revenue for Governmental Activities

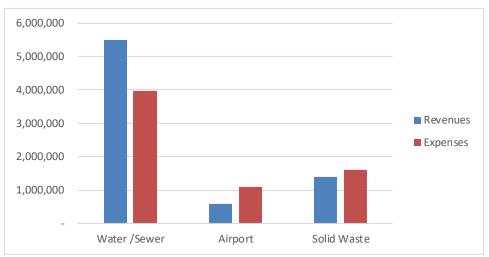
Total program expenses for governmental activities decreased \$442,026 or 7% when compared to the prior year. Significant relationships between program revenues and expenses are as follows:

- General government accounts for 5% of program revenues and 16% of program expenses.
- Public safety accounts for 58% of program revenues and 61% of program expenses.
- Transportation accounts for 24% of program revenues and 13% of program expenses.



Program Expenses – Governmental Funds

Business-type Activities. Business-type activities account for 65% of the City's net position down from 67% in the prior year. Business-type activities include the Water Department Fund, the Airport Fund, and the Solid Waste (Sanitation) Fund. These funds differ from Governmental activities and funds in that Business-Type funds generally charge a fee to users of the service. The Water Fund derives income from water and sewer fees; Solid Waste from service fees; and Airport from facility rentals.



Program Revenues and Expenses – Business-Type Activities

The City's business-type activities had excess revenue before transfers of \$815,607, a decrease of \$3,468,866 in comparison to the prior year. After transfers, business-type activities decreased its net position by \$360,618, which was a decrease of \$4,053,565 in comparison to the prior year. Key elements of this change from the prior year were as follows:

The Water Fund had operating income of \$1,417,757, an increase of \$432,813 compared to the prior year. The fund had a net increase in operating revenue of \$155,641 (3%). Personnel costs decreased \$255,309; supply costs decreased \$125,351; and depreciation expense decreased \$103,488. Overall operating expenses decreased \$277,172.

The Airport Fund had an operating loss of \$530,106, a deterioration of \$52,547 when compared to the prior year's loss. Operating revenues increased \$239,059 and operating expenses increased \$291,606, of which depreciation increased \$75,171 and supplies expense increased \$216,435. On a cash flow basis, the Airport Fund had a positive operating cash flow of \$13,108 compared to \$28,914 in the prior year. Because of its large investment in capital assets, the Airport Fund likely will not experience operating income for several years until operating revenues increase to offset the depreciation expense.

The Solid Waste Fund had an operating loss of \$217,237, which is \$3,806 better off than the prior year. Operating revenues decreased \$5,193 and operating expenses increased \$8,999 when compared to the prior year. The change in expenses includes decreases in personnel costs of \$18,667, an increase in materials and supplies of \$24,192 and a decrease in depreciation of \$14,524. On a cash flow basis, the Solid Waste Fund had a positive operating cash flow of \$43,468 compared to \$94,363 in the prior year.

FINANCIAL ANALYSIS OF THE GOVERNMENT'S FUNDS

As noted earlier, the City uses fund accounting to ensure and demonstrate compliance with finance related legal requirements.

Governmental Funds. As of the end of the current fiscal year, the City's governmental funds reported combined ending Fund Balances of \$14,263,722, an increase of \$2,424,338 in comparison to the prior year. The unassigned fund balance of \$5,432,694, or 38% (39% in the prior year), is available for spending at the City's discretion. Note the City assigned \$275,000 of fund balance during the 2019 fiscal year. This assignment is the balance of an insurance settlement for the old police station. Assigned funds will be used to improve that specific site. \$237,747 is committed to payment of compensated absences. The fund balances of the City's Infrastructure and CRA Funds are restricted in their use.

The General Fund is the main operating fund of the City. At the end of the current fiscal year, unassigned fund balance of the general fund was \$5,490,651 while total fund balance reached \$6,542,337. As a measure of the general fund's liquidity, it may be useful to compare both unassigned fund balance and total fund balance to total fund expenditures. Unassigned fund balance for the current year and prior year as a percent of total general fund expenditures was 105% and 95%, respectively. The City's fund balance in the general fund for the fiscal year increased \$874,978 or 15%.

The fund balance of the City's infrastructure fund increased by \$1,299,899 during the current fiscal year due to the City spending less than it received in revenues.

Proprietary Funds. The City of Avon Park's proprietary funds provide the same type of information found in the government-wide financial statements, but in more detail.

Unrestricted net position of the Water and Sewer Fund at the end of the year was \$10,042,301. The Airport and Solid Waste fund's unrestricted net position was (\$129,664) and \$925,983 respectively. Other factors concerning the finances of these three funds have already been addressed in the discussion of the City's business-type activities.

GOVERNMENTAL FUND BUDGETARY HIGHLIGHTS

Management has the authority to transfer budgeted funds among departments within a fund provided it is less than \$25,000 and the total original appropriation does not increase though the General Fund's budget for 2021 was not amended. The overall budget variance for expenditures of the General Fund was \$608,076 positive.

The Infrastructure Fund had no changes in total expenditures between the original and final amended budget. For the year, there was an overall favorable budget variance for expenditures in the amount of \$1,281,577. The reason for the favorable variance is because the City has not yet started certain projects it expected to begin and be completed during the current year.

The CRA Fund's budget for 2021 was not amended. Actual revenues exceeded budgeted amounts for a favorable revenue budget variance of \$46,095. Expenditures were less than budgeted amounts for a favorable expenditure budget variance of \$242,413 and transfers were \$71,609 less than the budget. The above budgetary variances resulted in an overall positive budgetary variance of \$360,117.

CAPITAL ASSET AND DEBT ADMINISTRATION

Capital Assets. The City's investment in capital assets for its governmental and business-type activities as of September 30, 2021, net of accumulated depreciation, is \$35,430,344. Capital assets includes land, buildings, water production and distributions systems, wastewater collection and treatment plant, machinery and equipment, park facilities, roads, and curbs and sidewalks. The \$1,387,415 net increase in the City's investment in capital assets for the current fiscal year is the result of depreciation expense exceeding capital additions for the current year.

	Govern	Governmental Activities			pe Activities	Total		
	2021		2020	2021	2021 2020		2020	
Land	\$ 404,2	02	\$ 404,202	\$ 2,349,207	\$ 2,349,207	\$ 2,753,409	\$ 2,753,409	
Buildings and								
System	6,621,1	54	6,607,254	48,091,918	45,716,336	54,713,072	52,323,590	
Machinery and								
Equipment	3,793,8	45	3,677,412	8,246,026	7,280,380	12,039,871	10,957,792	
Infrastructure	8,290,6	77	8,276,053	-	-	8,290,677	8,276,053	
Construction in								
Progress		-	-	73,026	2,350,066	73,026	2,350,066	
Total Capital								
Assets	19,109,8	78	18,964,921	58,760,177	57,695,989	77,870,055	76,660,910	
Less: Accumulated								
Depreciation	(10,867,8	81)	(10,180,013)	(31,571,830)	(29,663,138)	(42,439,711)	(39,843,151)	
	\$ 8,241,9	97	\$ 8,784,908	\$27,188,347	\$28,032,851	\$35,430,344	\$36,817,759	

City of Avon Park - Changes in Capital Assets

Additional information on the City's capital assets can be found on Note 4 of the Notes to Financial Statements which can be found by referencing the table of contents of this report.

Long-term debt. On September 30, 2021 and September 30, 2020, the City had no formal long-term debt outstanding.

ECONOMIC FACTORS AND NEXT YEAR'S BUDGETS AND RATES

The City continues efforts to stimulate local growth, and attract businesses, by maintaining one of the lowest municipal taxable millage rates within the state of Florida and the lowest in Highlands County – 1.24 mills per \$1,000 of valuation for fiscal years 2021 which was increased to 2.24 mills per \$1,000 of valuation for the fiscal year ended September 30, 2022. Furthermore, the City's taxable value increased by \$15,241,570 which will provide an additional \$684,740 in property tax revenue.

City Council increased the current fire assessment from \$120 to \$130 for a single-family home, though methodology studies support a rate as high as \$140. Fire assessment revenue is expected to be \$666,270 for 2022 compared to the 2021 budgeted amount of \$571,000.

The unemployment rate for the County was 5.4% for the month of September 2021 compared to 7.1% a year prior after reach a high of 11.5% in the month of July 2020 due to the impact of the COVID-19 Virus impact. This decline since the peak in the month of July 2020 is a positive sign of improving local financial health. (Source: https://fred.stlouisfed.org/series/FLHIGH5URN)

For the 2021-22 budget cycle, fees for services generally remained unchanged. Charges for services and utility tax budgeted revenues remained the same.

REQUESTS FOR INFORMATION

This financial report is designed to provide a general overview of the City's finances for all those with an interest in the government's finances. Questions concerning any of the information in this report or requests for additional financial information should be addressed to the Office of the City Manager, 110 E. Main Street, Avon Park, Florida 33825.

BASIC FINANCIAL STATEMENTS

CITY OF AVON PARK, FLORIDA STATEMENT OF NET POSITION SEPTEMBER 30, 2021

	Governmental Activities	Business-Type Activities	Total
ASSETS			
Equity in Pooled Cash and Cash Equivalents	\$ 13,360,694	\$ 13,975,412	\$ 27,336,106
Restricted Equity in Pooled Cash and			
Cash Equivalents	-	235,694	235,694
Receivables, Net	186,709	1,087,520	1,274,229
Internal Balances	203,207	(203,207)	-
Due from Other Governments	507,848	670,019	1,177,867
Prepaid Items	1,009	-	1,009
Inventory	-	115,497	115,497
Real Estate for Sale	310,430	-	310,430
Capital Assets:			
Land	404,202	2,349,207	2,753,409
Buildings and System	6,621,154	48,091,918	54,713,072
Equipment	3,793,845	8,246,026	12,039,871
Infrastructure	8,290,677	-	8,290,677
Construction in Progress	-	73,026	73,026
Accumulated Depreciation	(10,867,881)	(31,571,830)	(42,439,711)
Total Assets	22,811,894	43,069,282	65,881,176
DEFERRED OUTFLOWS OF RESOURCES			
Deferred Outflows Related to Pensions	1,090,713	390,537	1,481,250
	1,030,710	550,557	1,401,200
LIABILITIES			
Accounts Payable and Accrued Liabilities	211,889	356,922	568,811
Deposits	23,830	1,307,219	1,331,049
Unearned Revenue	17,123	2,047,677	2,064,800
Noncurrent Liabilities:			
Net Pension Liability	1,627,397	540,038	2,167,435
Total OPEB Liability	172,098	178,716	350,814
Due within One Year	202,100	74,793	276,893
Due in More than One Year	35,647	-	35,647
Total Liabilities	2,290,084	4,505,365	6,795,449
DEFERRED INFLOWS OF RESOURCES			
Deferred Inflows Related to Pensions	722,128	616,013	1,338,141
Deferred Inflows Related to PEB	82,549	85,718_	168,267
Total Deferred Inflows of Resources	804,677	701,731	1,506,408
	004,077	701,731	1,000,400
NET POSITION			
Net Investment in Capital Assets	8,230,176	27,178,409	35,408,585
Restricted for:			
Pension Benefits	-	-	-
Infrastructure	6,628,542	235,694	6,864,236
Community Redevelopment	1,154,841	-	1,154,841
Other	14,293	-	14,293
Unrestricted	4,779,994	10,838,620	15,618,614
Total Net Position	\$ 20,807,846	\$ 38,252,723	\$ 59,060,569

CITY OF AVON PARK, FLORIDA STATEMENT OF ACTIVITIES YEAR ENDED SEPTEMBER 30, 2021

		Program Revenues				(Expense) Revenue hanges in Net Position	
					Primary G	overnment	
	Expenses	Charges for Services	Operating Grants and Contributions	Capital Grants and Contributions	Governmental Activities	Business-Type Activities	Total
Functions/Programs Governmental Activities: General Government Public Safety Transportation Culture and Recreation Economic Environment Total Governmental Activities	\$ 925,651 3,606,025 745,819 535,810 87,935 5,901,240	\$ 56,150 630,965 106,277 28,340 - - 821,732	\$ - 1,800 - 110,000 - - 111,800	\$ - 160,521 - 160,521	\$ (869,501) (2,973,260) (479,021) (397,470) (87,935) (4,807,187)	\$ - - - - -	\$ (869,501) (2,973,260) (479,021) (397,470) (87,935) (4,807,187)
Business-Type Activities: Water and Sewer Airport Solid Waste Total Business-Type Activities	3,955,607 1,096,766 1,598,975 6,651,348	5,373,364 566,660 1,381,738 7,321,762	- - 	109,479 13,000 122,479	- - - 	1,527,236 (517,106) (217,237) 792,893	1,527,236 (517,106) (217,237) 792,893
Total Primary Government	\$ 12,552,588	\$ 8,143,494	\$ 111,800	\$ 283,000	(4,807,187)	792,893	(4,014,294)
	General Revenues: Taxes: Property Fuel Infrastructure Surtax Utility and Communication Services Other Franchise Fees Unrestricted Intergovernmental Revenue Investment Earnings Insurance Recoveries Gain on Sale of Capital Assets Miscellaneous Transfers Total General Revenues and Transfers				611,901 402,805 1,370,790 1,200,621 145,313 652,269 1,149,528 27,199 1,736 - - 19,704 1,176,225 6,758,091	- - - - 22,054 - - 660 - - (1,176,225) - (1,153,511)	611,901 402,805 1,370,790 1,200,621 145,313 652,269 1,149,528 49,253 1,736 660 19,704
	Change in Net Pos				1,950,904	(360,618)	1,590,286
	Net Position - Begi	0			18,856,942	38,613,341	57,470,283
	Net Position - End	of Year			\$ 20,807,846	\$ 38,252,723	\$ 59,060,569

See accompanying Notes to Financial Statements.

CITY OF AVON PARK, FLORIDA BALANCE SHEET GOVERNMENTAL FUNDS SEPTEMBER 30, 2021

ASSETS	General	Infrastructure	CRA	Non-Major CDBG	Total Governmental Funds
Equity in Pooled Cash and Cash	¢ = 920 = 60	¢ 6 202 702	¢ 1 156 241	<u></u>	¢ 12 260 604
Equivalents Receivables, Net	\$ 5,820,560 186,709	\$ 6,383,793	\$ 1,156,341	\$ -	\$ 13,360,694 186,709
Due from Other Governments	209,765	- 244,750	-	- 53,333	507,848
Due from Other Funds	209,703 54,624	244,730	-		54,624
Prepaid Items	1,009	-	-	-	1,009
Real Estate for Sale	310,430	-	-	-	310,430
Advances to Other Funds	213,207				213,207
Total Assets	\$ 6,796,304	\$ 6,628,543	\$ 1,156,341	\$ 53,333	\$ 14,634,521
LIABILITIES, DEFERRED INFLOWS OF RESOURCES, AND FUND BALANCES					
LIABILITIES					
Accounts Payable and Accrued					
Liabilities	\$ 203,014	\$ 4,042	\$ 1,500	\$ 3,333	\$ 211,889
Due to Other funds	10,000	-	-	54,624	64,624
Deposits	23,830	-	-	-	23,830
Unearned Revenue	17,123				17,123
Total Liabilities	253,967	4,042	1,500	57,957	317,466
DEFERRED INFLOWS OF RESOURCES					
Unavailable Revenues	-			53,333	53,333
FUND BALANCES					
Nonspendable:					
Prepaid Items	1,009	-	-	-	1,009
Advances to Other Fund	213,207	-	-	-	213,207
Real Estate for Sale	310,430	-	-	-	310,430
Restricted for:					
Law Enforcement	7,811	-	-	-	7,811
Bouis Fountain	6,482	-	-	-	6,482
Infrastructure	-	6,624,501	-	-	6,624,501
Community Redevelopment	-	-	1,154,841	-	1,154,841
Committed for Compensated Absences Assigned for Capital Improvements	237,747	-	-	-	237,747
Unassigned	275,000 5,490,651	-	-	- (57,957)	275,000 5,432,694
Total Fund Balances	6,542,337	6,624,501	1,154,841	(57,957)	14,263,722
Total Liabilities, Deferred Inflows of Resources, and Fund Balances	<u>\$ 6,796,304</u>	\$ 6,628,543	\$ 1,156,341	\$ 53,333	\$ 14,634,521

See accompanying Notes to Financial Statements.

CITY OF AVON PARK, FLORIDA RECONCILIATION OF THE BALANCE SHEET – GOVERNMENTAL FUNDS TO THE STATEMENT OF NET POSITION SEPTEMBER 30, 2021

Fund Balances - Total Government Funds		\$ 14,263,722
Amounts Reported for Governmental Activities in the Statement of Net Position are different because:		
Revenues in the statement of activities that do not provide current financial resources are reported as deferred inflows of resources in the governmental funds.		53,333
Deferred outflows and inflows of resources related to pensions are applicable to future reporting periods and, therefore, are not reported in the funds.		
Deferred Outflows of Resources - Pension Related, Deferred Inflows of Resources - Pension Related	\$ 1,090,713 (722,128)	368,585
Deferred outflows and inflows of resources related to OPEB are applicable to future reporting periods and, therefore, are not reported in the funds.		,
Deferred Inflows of Resources - OPEB Related		(82,549)
Capital assets used in governmental activities are not financial resources and, therefore, are not reported in the funds. Cost of Capital Assets Accumulated Depreciation	19,109,878 (10,867,881)	8,241,997
Long-term liabilities, are not due and payable in the current period and, therefore, are not reported in the funds. OPEB Liability Compensated Absences Net Pension Liability	(172,098) (237,747) (1,627,397)	0,241,997
	(1,021,001)	(2,037,242)
Net Position of Governmental Activities		\$ 20,807,846

CITY OF AVON PARK, FLORIDA STATEMENT OF REVENUES, EXPENDITURES, AND CHANGES IN FUND BALANCES – GOVERNMENTAL FUNDS YEAR ENDED SEPTEMBER 30, 2021

					Non-Major	Total Governmental
	General	Infrastructure		CRA	CDBG	Funds
REVENUES				0.0.		
Taxes	\$ 2,058,572	\$ 1,370,790	\$	302,068	\$-	\$ 3,731,430
Charges for Services	7,598	-		-	-	7,598
Permits, Fees, and Special						
Assessment	1,213,935	-		-	-	1,213,935
Intergovernmental	1,491,758	-		-	-	1,491,758
Fines and Forfeitures	68,507	-		-	-	68,507
Investment Earnings	26,167	1,032		-	-	27,199
Miscellaneous	97,388			-		97,388
Total Revenues	4,963,925	1,371,822		302,068	-	6,637,815
EXPENDITURES						
Current:						
General Government	822,563	-		-	-	822,563
Public Safety	3,516,908	-		-	-	3,516,908
Transportation	446,022	-		-	-	446,022
Culture and Recreation	372,175	-		-	-	372,175
Economic Environment	-	-		43,560	44,375	87,935
Capital Outlay	73,912	71,923		-		145,835
Total Expenditures	5,231,580	71,923		43,560	44,375	5,391,438
EXCESS (DEFICIENCY) OF REVENUE						
OVER EXPENDITURES	(267,655)	1,299,899		258,508	(44,375)	1,246,377
OTHER FINANCING SOURCES (USES)						
Insurance Proceeds	1,736	-		-	-	1,736
Transfers in	1,176,225	-		35,328	-	1,211,553
Transfers out	(35,328)			-		(35,328)
Total Other Financing						
Sources	1,142,633			35,328		1,177,961
NET CHANGE IN FUND						
BALANCES (DEFICITS)	874,978	1,299,899		293,836	(44,375)	2,424,338
Fund Balances (Deficits) - Beginning						
of Year	5,667,359	5,324,602		861,005	(13,582)	11,839,384
FUND BALANCES (DEFICITS) - END						
OF YEAR	\$ 6,542,337	\$ 6,624,501	\$ 1	1,154,841	\$ (57,957)	\$ 14,263,722

See accompanying Notes to Financial Statements.

CITY OF AVON PARK, FLORIDA RECONCILIATION OF THE STATEMENT OF REVENUES, EXPENDITURES, AND CHANGES IN FUND BALANCES OF GOVERNMENTAL FUNDS TO THE STATEMENT OF ACTIVITIES YEAR ENDED SEPTEMBER 30, 2021

Net Change in Fund Balances - Total Government Funds		\$ 2,424,338
Amounts Reported for Governmental Activities in the Statement of Net Position are different because:		
Revenues in the statement of activities that do not provide current financial resources are not reported as revenues in the funds.		36,368
Pension contributions are reported as expenditures in the governmental funds when made. However, they are reported as deferred outflows of resources in the statement of net position because the reported net pension asset or liability is measured for the police and fire pension plans and for the FRS and HIS plans, a year and three months, respectively, before the City's report date. Pension expense, which is the change in net pension liability adjusted for changes in deferred outflows and inflows related to pension, is reported in the statement of activities. Adjustments to Pension Expense		85,799
Governmental funds report capital outlays as expenditures. However in the statement of activities, some of these expenditures are capitalized and depreciated over their estimated useful lives. Expenditures for Capital Assets that were Capitalized \$ Depreciation Expense	144,957 (687,868)	(540.044)
Some expense reported in the statement of activities do not require the use of current financial resources and therefore, are not reported as expenditures in governmental funds such as: OPEB Liability Compensated Absences	1,407 (54,097)	 (542,911) (52,690)
Changes in Net Position of Governmental Activities		\$ 1,950,904

CITY OF AVON PARK, FLORIDA STATEMENT OF REVENUES, EXPENDITURES, AND CHANGES IN FUND BALANCE – BUDGET AND ACTUAL GENERAL FUND YEAR ENDED SEPTEMBER 30, 2021

	Budgeted Amounts						Va	ariance with
					F	inal Budget		
		Onimin al		F ire al		A . t l		Positive
REVENUES		Original		Final		Actual	(Negative)
Taxes	\$	1,870,037	\$	1,870,037	\$	2,058,572	\$	188,535
Charges for Services	Ψ	4,450	Ψ	4,450	Ψ	7,598	Ψ	3,148
Permits, Fees, and Special		4,400		7,700		7,000		5,140
Assessments		1,187,000		1,187,000		1,213,935		26,935
Intergovernmental		1,194,670		1,194,670		1,491,758		297,088
Fines and Forfeitures		35,000		35,000		68,507		33,507
Investment Earnings		5,000		5,000		26,167		21,167
Miscellaneous		73,500		73,500		97,388		23,888
Total Revenues		4,369,657		4,369,657		4,963,925		594,268
		1,000,001		1,000,001		1,000,020		001,200
EXPENDITURES								
General Government:								
City Council		61,801		61,801		56,666		5,135
City Manager		445,216		355,216		295,330		59,886
Finance		170,451		170,451		91,092		79,359
Legal Counsel		140,650		140,650		102,526		38,124
Other Governmental Services		170,760		260,760		251,949		8,811
Public Safety:								
Police		1,462,838		1,602,838		1,593,361		9,477
Fire		1,743,890		1,743,890		1,739,183		4,707
Code Enforcement		311,817		311,817		190,281		121,536
Planning and Zoning		28,500		28,500		25,000		3,500
Transportation:								
Street		603,842		603,842		504,350		99,492
Culture/Recreation:								
Parks		429,401		429,401		270,436		158,965
Recreation		101,990		101,990		82,448		19,542
Community Center		28,500		28,500		28,958		(458)
Total Expenditures		5,699,656		5,839,656		5,231,580		608,076
EXCESS (DEFICIENCY) OF REVENUES								
OVER (UNDER) EXPENDITURES		(1,329,999)		(1,469,999)		(267,655)		1,202,344
		()))		(,,,		(- , ,		, - , -
OTHER FINANCING SOURCES (USES)								
Insurance Proceeds		-		-		1,736		1,736
Transfers in		1,175,000		1,175,000		1,176,225		1,225
Transfers out		(68,727)		(68,727)		(35,328)		33,399
Total Other Financing		4 400 000		4 400 000				
Sources (Uses)		1,106,273		1,106,273		1,142,633		36,360
NET CHANGE IN FUND BALANCE		(223,726)		(363,726)		874,978		1,238,704
Fund Balance - Beginning of Year		223,726		363,726		5,667,359		5,303,633
FUND BALANCE - END OF YEAR	\$		\$		\$	6,542,337	\$	6,542,337

See accompanying Notes to Financial Statements.

CITY OF AVON PARK, FLORIDA STATEMENT OF REVENUES, EXPENDITURES, AND CHANGES IN FUND BALANCE – BUDGET AND ACTUAL INFRASTRUCTURE FUND YEAR ENDED SEPTEMBER 30, 2021

	Budgeted Amounts						 ariance with
	Original Final		Actual		nal Budget Positive Negative)		
REVENUES							
Taxes	\$	1,100,000	\$	1,100,000	\$	1,370,790	\$ 270,790
Intergovernmental		175,000		175,000		-	(175,000)
Investment Earnings		7,500		7,500		1,032	 (6,468)
Total Revenues		1,282,500		1,282,500		1,371,822	89,322
EXPENDITURES							
General Government:							
Other Governmental Services		570,000		570,000		13,900	556,100
Public Safety:							
Police		30,000		30,000		30,000	-
Fire		153,500		153,500		13,013	140,487
Transportation:							
Street		500,000		500,000		15,010	484,990
Culture/Recreation:							
Parks		100,000		100,000		-	 100,000
Total Expenditures		1,353,500		1,353,500		71,923	 1,281,577
EXCESS (DEFICIENCY) OF REVENUES							
OVER (UNDER) EXPENDITURES		(71,000)		(71,000)		1,299,899	1,370,899
Fund Balance - Beginning of Year		71,000		71,000		5,324,602	 5,253,602
FUND BALANCE - END OF YEAR	\$		\$		\$	6,624,501	\$ 6,624,501

CITY OF AVON PARK, FLORIDA STATEMENT OF REVENUES, EXPENDITURES, AND CHANGES IN FUND BALANCE – BUDGET AND ACTUAL CRA FUND YEAR ENDED SEPTEMBER 30, 2021

	Budgeted Amounts							iance with
	Original		Final		Actual		F	al Budget Positive legative)
REVENUES	•	055 070	•	055 070	•		^	40.005
Taxes	\$	255,973	\$	255,973	\$	302,068	\$	46,095
EXPENDITURES								
Economic Environment								
Main Street		181,709		181,709		41,280		140,429
South Side		59,383		59,383		1,140		58,243
Airport		44,881		44,881		1,140		43,741
Total Expenditures		285,973		285,973		43,560		242,413
EXCESS (DEFICIENCY) OF REVENUES OVER (UNDER) EXPENDITURES		(30,000)		(30,000)		258,508		288,508
OTHER FINANCING SOURCES (USES) Transfers in Transfers out		- (36,281)		- (36,281)		35,328 -		35,328 36,281
Total Other Financing Sources (Uses)		(36,281)		(36,281)		35,328		71,609
NET CHANGE IN FUND BALANCE		(66,281)		(66,281)		293,836		360,117
Fund Balance - Beginning of Year		-		497,636		861,005		363,369
FUND BALANCE - END OF YEAR	\$	(66,281)	\$	431,355	\$	1,154,841	\$	723,486

CITY OF AVON PARK, FLORIDA STATEMENT OF NET POSITION PROPRIETARY FUNDS SEPTEMBER 30, 2021

			ess-Type Activit	ies - E	nterprise Funds	3		
		Water and		Airport	S	olid Waste		
	Sewer Fund		Fund			Fund		Total
ASSETS								
Current Assets:								
Equity in Pooled Cash and Cash								
Equivalents	\$	12,391,012	\$	667,224	\$	917,176	\$	13,975,412
Receivables, Net		908,407		106,661		72,452		1,087,520
Due from Other Governments		657,019		13,000		-		670,019
Due from Other Funds		-		10,000		-		10,000
Inventories		75,846		39,651		-		115,497
Total Current Assets		14,032,284		836,536		989,628		15,858,448
Noncurrent Assets:								
Equity in Pooled Cash and Cash								
Equivalents Restricted for Impact Fees		235,694		-		-		235,694
Advance to Other Funds		-		-		381,540		381,540
Capital Assets:								
Land		1,648,740		700,467		-		2,349,207
Building and System		32,400,862		15,689,201		1,855		48,091,918
Equipment		5,573,374		283,600		2,389,052		8,246,026
Construction in Progress		-		73,026		-		73,026
Accumulated Depreciation		(22,458,570)		(7,612,849)		(1,500,411)		(31,571,830)
Capital Assets, Net of Accumulated		(,,		(.,,,		(1,000,111)		(0.1,01.1,000)
Depreciation		17,164,406		9,133,445		890,496		27,188,347
Total Noncurrent Assets		17,400,100		9,133,445		1,272,036		27,805,581
Total Assets		31,432,384		9,969,981		2,261,664		43,664,029
DEFERRED OUTFLOWS OF RESOURCES				-,,		_,,		,
Deferred Outflows Related to Pensions		260,685		_		129,852		390,537
		200,000				120,002		000,007
LIABILITIES								
Current Liabilities:								
Accounts payable and Accrued Liabilities		161,130		110,856		84,936		356,922
Compensated Absences		47,425		-		27,368		74,793
Deposits		1,250,777		56,442		-		1,307,219
Unearned Revenue		1,843,522		45,000		-		1,888,522
Total Current Liabilities		3,302,854		212,298		112,304		3,627,456
Noncurrent Liabilities:								
Advances from Other Funds		-		594,747		-		594,747
Total OPEB Liability		125,763		-		52,953		178,716
Net Pension Liability		360,478		-		179,560		540,038
Unearned Revenue		-		159,155		-		159,155
Total Noncurrent Liabilities		486,241		753,902		232,513		1,472,656
Total Liabilities		3,789,095		966,200		344,817		5,100,112
DEFERRED INFLOWS OF RESOURCES								
Deferred Inflows Related to Pensions		411,191		-		204,822		616,013
Deferred Inflows Related to OPEB		60,320		-		25,398		85,718
Total Deferred Inflows of Resources	_	471,511		-		230,220		701,731
NET POSITION								
Net Investment in Capital Assets		17,154,468		9,133,445		890,496		27,178,409
Restricted		235,694		5,105,445		000,400		235,694
Unrestricted		10,042,301		- (129,664)		- 925,983		10,838,620
Total Net Position	\$	27,432,463	\$	9,003,781	\$	1,816,479	\$	38,252,723
	Ψ	21,402,400	Ψ	0,000,701	Ψ	1,010,110	Ψ	00,202,120

See accompanying Notes to Financial Statements.

CITY OF AVON PARK, FLORIDA STATEMENT OF REVENUES, EXPENSES, AND CHANGES IN FUND NET POSITION PROPRIETARY FUNDS YEAR ENDED SEPTEMBER 30, 2021

			Busine	ess-Type Activiti	ies - Ei	nterprise Funds	;	
	Water and		Airport		Solid Waste			
	Se	wer Fund		Fund		Fund		Total
OPERATING REVENUES								
Charges for Services	\$	5,369,183	\$	309,984	\$	1,381,133	\$	7,060,300
Sales of Fuel		-		173,073		-		173,073
Miscellaneous		4,181		83,603		605		88,389
Total Operating Revenues		5,373,364		566,660		1,381,738		7,321,762
OPERATING EXPENSES								
Personal Services		1,204,160		-		641,440		1,845,600
Materials, Supplies, Services and Other								
Operating Expenses		1,698,307		473,086		725,663		2,897,056
Depreciation		1,053,140		623,680		231,872		1,908,692
Total Operating Expenses		3,955,607		1,096,766		1,598,975		6,651,348
OPERATING INCOME (LOSS)		1,417,757		(530,106)		(217,237)		670,414
NONOPERATING REVENUES								
Investment Earnings		20,930		-		1,124		22,054
Gain (Loss) from Sale								
of Capital Assets		660		-		-		660
Total Nonoperating Revenues		21,590		-		1,124		22,714
INCOME (LOSS) BEFORE TRANSFERS AND								
CAPITAL CONTRIBUTIONS		1,439,347		(530,106)		(216,113)		693,128
CAPITAL CONTRIBUTIONS AND TRANSFERS								
Capital Grants		38,500		13,000		-		51,500
Capital Contributions - Impact Fees and								
Capital Contributions		70,979		-		-		70,979
Transfers In		-		-		1,982		1,982
Transfers Out		(1,175,000)		(3,207)		-		(1,178,207)
Total Capital Contributions								
and Transfers		(1,065,521)		9,793		1,982		(1,053,746)
CHANGES IN NET POSITION		373,826		(520,313)		(214,131)		(360,618)
Total Net Position - Beginning of Year		27,058,637		9,524,094		2,030,610		38,613,341
TOTAL NET POSITION - END OF YEAR	\$	27,432,463	\$	9,003,781	\$	1,816,479	\$	38,252,723

CITY OF AVON PARK, FLORIDA STATEMENT OF CASH FLOWS PROPRIETARY FUNDS YEAR ENDED SEPTEMBER 30, 2021

	Business-Type Activities - Enterprise Funds						;	
	Water and			Airport		olid Waste		
	S	Sewer Fund		Fund		Fund		Total
CASH FLOWS FROM OPERATING								
ACTIVITIES								
Cash Received from Customers	\$	7,240,909	\$	446,477	\$	1,382,336	\$	9,069,722
Cash Paid to Suppliers		(1,767,166)		(433,369)		(716,810)		(2,917,345)
Cash Paid to Employees		(1,217,151)				(622,058)		(1,839,209)
Net Cash Provided by Operating Activities		4,256,592		13,108		43,468		4,313,168
CASH FLOWS FROM NONCAPITAL								
FINANCING ACTIVITIES								
Transfers from (to) Other Funds		(1,175,000)		(60,002)		16,910		(1,218,092)
Net Cash Provided (Used) by								
Noncapital Financing Activities		(1,175,000)		(60,002)		16,910		(1,218,092)
CASH FLOWS FROM CAPITAL AND								
RELATED FINANCING ACTIVITIES								
Acquisition and construction of Capital								
Assets		(1,862,670)		(188,745)		(281,371)		(2,332,786)
Proceeds from Capital Grants		1,010,000		756,633		-		1,766,633
Proceeds from Sale of Asset		660		-				660
Capital Contributions		107,560		-		-		107,560
Net Cash Provided (Used) by								
Capital and Related Financing		(= =				(00 (07 ()		
Activities		(744,450)		567,888		(281,371)		(457,933)
CASH FLOWS FROM INVESTING ACTIVITIES								
Receipts of Interest		20,930		-		1,124		22,054
NET INCREASE (DECREASE) IN CASH AND								
CASH EQUIVALENTS		2,358,072		520,994		(219,869)		2,659,197
Faulty in Decled Cash and Cash								
Equity in Pooled Cash and Cash Equivalents - Beginning of Year		10,268,634		146,230		1,137,045		11,551,909
		10,200,004		140,200		1,107,040		11,001,000
EQUITY IN POOLED CASH AND CASH								
EQUIVALENTS - END OF YEAR	\$	12,626,706	\$	667,224	\$	917,176	\$	14,211,106
RECONCILIATION OF CASH AND CASH EQUIVALENTS TO THE STATEMENT OF NET POSITION								
Equity in Pooled Cash and								
Cash Equivalents	\$	12,391,012	\$	667,224	\$	917,176	\$	13,975,412
Equity in Pooled Cash and Cash								
Equivalents Restricted for Impact								
Fees		235,694		-		-		235,694
EQUITY IN POOLED CASH AND CASH								
EQUIVALENTS - END OF YEAR	\$	12,626,706	\$	667,224	\$	917,176	\$	14,211,106

See accompanying Notes to Financial Statements.

CITY OF AVON PARK, FLORIDA STATEMENT OF CASH FLOWS PROPRIETARY FUNDS (CONTINUED) YEAR ENDED SEPTEMBER 30, 2021

	Business-Type Activities - Enterprise Funds								
	Water and			Airport	Solid Waste				
	S	ewer Fund	Fund		Fund			Total	
RECONCILIATION OF OPERATING INCOME									
(LOSS) TO NET CASH PROVIDED BY									
OPERATING ACTIVITIES									
Operating Income (Loss)	\$	1,417,757	\$	(530,106)	\$	(217,237)	\$	670,414	
Adjustment to Reconcile Operating									
Income (Loss) to Net Cash Provided by									
Operating Activities:									
Depreciation		1,053,140		623,680		231,872		1,908,692	
Changes in Certain Assets, Deferred									
Outflows Liabilities and Deferred Inflows:									
Accounts Receivable		(29,601)		(85,157)		598		(114,160)	
Inventories		-		(13,136)		-		(13,136)	
Deferred Outflows of Resources		185,364		-		71,580		256,944	
Accounts Payable and Accrued									
Liabilities		(53,385)		52,853		10,792		10,260	
Compensated Absences		2,237		-		7,504		9,741	
Deposits		58,626		9,974		-		68,600	
Unearned Revenue		1,838,520		(45,000)		-		1,793,520	
Other Postemployment Benefits		6,576		-		2,769		9,345	
Net Pension Liability		(609,816)		-		(258,619)		(868,435)	
Deferred Inflows of Resources		387,174		-		194,209		581,383	
Net Cash Provided by Operating									
Activities	\$	4,256,592	\$	13,108	\$	43,468	\$	4,313,168	
NONCASH INVESTING, CAPITAL, AND FINANCING ACTIVITIES									
Assets Acquired Through Retainage	¢	9,938	¢		¢		¢	0.029	
and Accounts Payable	Φ	9,938	\$	-	Φ	-	Φ	9,938	

CITY OF AVON PARK, FLORIDA STATEMENT OF FIDUCIARY NET POSITION PENSION TRUST FUNDS SEPTEMBER 30, 2021

	 Pension rust Funds
ASSETS	
Cash and Cash Equivalents	\$ 233,491
Receivables:	
Contribution Receivable:	
Plan Members	3,402
Accrued Income	 12,985
Total Receivables	16,387
Prepaid Benefit Payments	73,294
Investments, at Fair Market Value:	
Multi-Sector Fixed Income Mutual Funds	364,306
Fixed Income Mutual Funds	2,280,120
U.S. Government and Agencies	1,147,198
Corporate and Foreign Bonds	397,704
Equity Securities and Mutual Funds	10,108,166
Real Estate Investment Fund	 1,094,524
Total Investments	 15,392,018
Total Assets	15,715,190
LIABILITIES	
Accounts Payable	 23,934
Total Liabilities	 23,934
Net Position Restricted for Pensions	\$ 15,691,256

CITY OF AVON PARK, FLORIDA STATEMENT OF CHANGES IN FIDUCIARY NET POSITION PENSION TRUST FUNDS YEAR ENDED SEPTEMBER 30, 2021

		Pension rust Funds
ADDITIONS		
Contributions: City	\$	399,766
Plan Members	φ	119,099
State of Florida		41,848
Total Contributions		560,713
		000,110
Investment Income		2,813,094
Less Investment Expenses:		
Investment Management Fees		21,287
Custodial Fees		7,360
Performance Evaluation Fees		38,250
Total Investment Expenses		66,897
Net Investment Income		2,746,197
Total Additions		3,306,910
DEDUCTIONS		
Administrative Expenses		130,826
Payments to Retirees and Participants		972,888
Total Deductions		1,103,714
NET INCREASE IN NET POSITION		2,203,196
Net Position Restricted for Pension - Beginning of Year		13,488,060
NET POSITION RESTRICTED FOR PENSION - END OF YEAR	\$	15,691,256

NOTE 1 SUMMARY OF SIGNIFICANT ACCOUNTING POLICIES

A. Reporting Entity

The City, a municipality under the law of the state of Florida, is located in Highlands County and is approximately 9.84 square miles in area. It was first incorporated in 1926 when Florida Law Chapter 12512 approved its original charter. In 1931, it was reestablished as a municipal government when its present charter was approved by the voters at a general referendum and by the Laws of Florida 14622 and the Act of 1929. The City Council is comprised of the Mayor and four City Council persons. The City provides public safety, public works, recreation, and general government services to its approximately 11,000 residents. The City also operates water and wastewater, airport, and solid waste enterprises.

The accompanying financial statements include all those separately administered departments and funds for which the City has financial accountability. In evaluating the City as a reporting entity, management has addressed all potential component units (legally separate reporting entities) for which the City may be financially accountable and, as such, should be included within the City's financial statements. The City (the primary government) is financially accountable if it appoints a voting majority of the organization's governing board and (1) it is able to impose its will on the organization, or (2) there is a potential for the organization to provide specific financial burden on the City. Organizations for which the City is not financially accountable are also included when doing so is necessary in order to prevent the City's financial statements from being misleading.

The component unit discussed in the following paragraph is included in the City's reporting entity because of the significance of its operational and financial relationship with the City.

The Community Redevelopment Agency of the City of Avon Park (the CRA) was created on March 28, 1988 pursuant to Florida Statute 163.356, by the passage of City Ordinance No. 822 and is responsible for the redevelopment of defined areas within the city limits. The City Council serves as the board of commissioners for the CRA. Although the CRA is legally separate, it meets the criteria for blending and is presented as a governmental fund of the primary government. The City and County are obligated to pay the CRA any tax revenues relating to an increase in the assessed value of the property within the redevelopment areas. The City's payment to the CRA is reported as a transfer between funds. Separate financial statements for the CRA may be obtained by writing to the CRA, Office of the City Manager, 110 E. Main Street, Avon Park, FL 33825.

Related Organizations

The City Council is responsible for appointing the board members of the Avon Park Housing Authority (the Authority), but the City's accountability for this organization does not extend beyond making the appointments. The Authority is a related organization of the City and not a component unit.

NOTE 1 SUMMARY OF SIGNIFICANT ACCOUNTING POLICIES (CONTINUED)

B. Measurement Focus and Basis of Accounting

The basic financial statements of the City are composed of the following:

- Government-wide financial statements
- Fund financial statements
- Notes to the financial statements

Government-Wide Financial Statements

Government-wide financial statements display information about the reporting government as a whole, except for its fiduciary activities. These statements include separate columns for the governmental and business-type activities of the primary government. Governmental activities, which normally are supported by taxes and intergovernmental revenues, are reported separately from business-type activities, which rely, to a significant extent, on fees and charges for support.

Government-wide financial statements are reported using the economic resources measurement focus and the accrual basis of accounting, as are the proprietary fund and fiduciary fund financial statements. Under the accrual basis of accounting, revenues, expenses, gain, losses, assets, deferred outflows of resources, liabilities, and deferred inflows of resources resulting from exchange and exchange-like transactions are recognized when the exchange takes place. Revenues, expenses, gains, losses, assets, deferred outflows of resources resulting from nonexchange transactions are recognized in accordance with the requirements of GASB Statement No. 33, Accounting and Financial Reporting for Nonexchange Transactions.

Program revenues are derived directly from the program itself or from parties outside the reporting government's taxpayers or citizenry, and as a whole they reduce the cost of the function to be financed from the government's general revenues. Program revenues include charges for services, program specific operating grants and contributions, and program specific capital grants and contributions. Program revenues are netted with program expenses in the statement of activities to present the net cost of each program.

Amounts paid to acquire capital assets are capitalized as assets in the government-wide financial statements, rather than reported as expenditures. Proceeds of long-term debt are recorded as liabilities in the government-wide financial statements, rather than as other financing sources. Amounts paid to reduce long-term indebtedness of the reporting government are reported as a reduction of the related liability, rather than as expenditures.

As a general rule, the effect of interfund activity has been eliminated from the governmentwide financial statements. Exceptions to the general rule are other charges between the government's water and sewer, airport, and solid waste functions and various other functions of the government. Elimination of these charges would distort the direct costs and program revenues reported for the various functions concerned.

NOTE 1 SUMMARY OF SIGNIFICANT ACCOUNTING POLICIES (CONTINUED)

B. Measurement Focus and Basis of Accounting (Continued)

Government-Wide Financial Statements (Continued)

The City's pension trust funds are presented in the fund financial statements by type (fiduciary). Since these assets are being held for the benefit of others (plan members) and cannot be used to address activities or obligations of the government, these funds are not incorporated into the government-wide statements.

Fund Financial Statements

The underlying accounting system of the City is organized and operated on the basis of separate funds, each of which is considered to be a separate accounting entity. The operations of each fund are accounted for with a separate set of self-balancing accounts that comprise its assets, deferred outflows of resources, liabilities, deferred inflows of resources, fund equity, revenues, and expenditures or expenses, as appropriate. Governmental resources are allocated to and accounted for within individual funds based upon the purposes for which they are to be spent and the means by which spending activities are controlled.

Fund financial statements for the primary government, which are comprised of governmental, proprietary, and fiduciary funds, are presented after the government-wide financial statements. These statements display information about major funds individually and nonmajor funds in the aggregate for governmental and proprietary funds. The fiduciary statement includes financial information for the pension trust funds.

When both restricted and unrestricted resources are combined in a fund, expenses are considered to be paid first from restricted resources and then from unrestricted resources.

Governmental Funds

Governmental fund financial statements are reported using the current financial resources measurement focus and the modified accrual basis of accounting. Revenues are recognized as soon as they are both measurable and available. Revenues are considered to be available when they are collected within the current period or soon enough thereafter to pay liabilities of the current period. Property taxes, intergovernmental revenues, and interest earned associated with the current fiscal period are all considered to be susceptible to accrual and so have been recognized as revenues of the current fiscal period. All other revenue items are considered to be measurable only when cash is received by the City. For this purpose, the City considers revenues to be available if they are collected within 60 days of the end of the current fiscal period. Expenditures generally are recorded when a liability is incurred, as under accrual accounting.

NOTE 1 SUMMARY OF SIGNIFICANT ACCOUNTING POLICIES (CONTINUED)

B. Measurement Focus and Basis of Accounting (Continued)

Governmental Funds (Continued)

Under the current financial resources measurement focus, only current assets, deferred outflows of resources, current liabilities, and deferred inflows of resources are generally included on the balance sheet. The reported fund balance is considered to be a measure of "available spendable resources". Governmental funds operating statements present increases (revenues and other financing sources) and decreases (expenditures and other financing uses) in net current assets. Accordingly, they are said to present a summary of sources and uses of "available spendable resources" during a period.

Because of their spending measurement focus, expenditure recognition for governmental funds excludes amounts represented by noncurrent liabilities. Since they do not affect net current assets, such long-term amounts are not recognized as governmental fund expenditures or fund liabilities.

Amounts expended to acquire capital assets are recorded as expenditures in the year that resources were expended, rather than as fund assets. The proceeds of long-term debt are recorded as an other financing source rather than as a fund liability. However, debt service expenditures and claims and judgments, are recorded only when payment is due.

Proprietary Funds

The City's enterprise funds are proprietary funds. In the fund financial statements, proprietary funds are presented using the accrual basis of accounting. Revenues are recognized when they are earned and expenses are recognized when the related goods or services are delivered. In the fund financial statements, proprietary funds are presented using the economic resources measurement focus. This means that all assets and all liabilities (whether current or noncurrent) associated with their activity are included on their statement of net position. Proprietary funds operating statements present increases (revenues) and decreases (expenses) in total net position.

Proprietary fund operating revenues, such as charges for services, result from exchange transactions associated with the principal activity of the fund. Exchange transactions are those in which each party receives and gives up essentially equal values. Nonoperating revenues, such as grants, investment earnings, and miscellaneous other revenues result from nonexchange transactions or ancillary activities. Operating expenses for proprietary funds include personal services, materials, supplies, other services, and depreciation on capital assets. All expenses not meeting this definition are reported as nonoperating expenses.

Amounts paid to acquire capital assets are capitalized as assets in the fund financial statements, rather than reported as an expense. Proceeds of long-term debt are recorded as a liability in the fund financial statements, rather than as an other financing source. Amounts paid to reduce long-term indebtedness are reported as a reduction of the related liabilities, rather than as an expense.

NOTE 1 SUMMARY OF SIGNIFICANT ACCOUNTING POLICIES (CONTINUED)

B. Measurement Focus and Basis of Accounting (Continued)

Basis of Presentation

GASB Statement No. 34 sets forth minimum criteria (percentage of the assets, liabilities, revenues or expenditures/expenses of either fund category or the governmental and enterprise combined) for the determination of major funds. The City has used GASB Statement No. 34 minimum criteria for major fund determination. Major governmental funds are reported as separate columns in the fund financial statements.

The following is a brief description of the funds used by the City.

Governmental Major Funds

General Fund – This fund is the City's primary operating fund and accounts for all financial resources except those required to be accounted for in another fund. Resources are generated primarily from local property and utilities service taxes, franchise fees, licenses and permits, intergovernmental revenue, and charges for services. Expenditures are incurred to provide general government, public safety, transportation, culture and recreation, and economic environment services.

Infrastructure Fund – This special revenue fund accounts for the one cent local option sales tax. The proceeds for this surtax are restricted to be expended on assets specified by statutes.

CRA Fund – This special revenue fund is used to account for additional ad valorem taxes resulting from an increase in the assessed value above a designated base year of property within the Main Street, South Side, and Airport redevelopment areas. The uses of those resources are restricted by Chapter 163, Florida Statutes.

Community Development Block Grant (CDBG) Fund – This special revenue fund is used to account for Federal CDBG revenues that are legally restricted for expenditures of specific purposes.

Proprietary Major Funds

Water and Sewer Fund – This fund accounts for the facilities and administration relating to residential and commercial water and sewer services provided to customers inside and outside of city limits.

Airport Fund – This fund accounts for the operations and facilities at the City owned airport. This fund includes rental properties.

Solid Waste Fund – This fund accounts for the facilities and operations relating to the sanitary disposal of solid waste.

NOTE 1 SUMMARY OF SIGNIFICANT ACCOUNTING POLICIES (CONTINUED)

B. Measurement Focus and Basis of Accounting (Continued)

Basis of Presentation (Continued)

Other Funds

Pension Trust Funds – These funds account for financial activity of the pension plans for policemen and firemen of the City. The City's Pension Trust Funds are the Police Officers' Retirement System and the Firefighters' Retirement System. Each plan is administered by a board of trustees.

Noncurrent Governmental Assets/Liabilities

GASB Statement No. 34 requires noncurrent governmental assets, such as land and buildings, and noncurrent governmental liabilities, such as general obligation bonds and capital leases, be reported in the governmental activities column in the government-wide statement of net position.

C. Budgets and Budgetary Accounting

Budgets are prepared for the General Fund, Infrastructure Fund, CRA Fund, and CDBG Fund on a basis consistent with the basis of accounting utilized for the respective funds, the modified accrual basis of accounting.

The City also adopts operating budgets for the Enterprise Funds on a modified accrual basis, which is not the same basis of accounting as that used to account for actual results of operation (accrual basis). The primary differences between the budgetary basis and the basis used to account for the results of operations are that the City budgets capital outlays and debt service payments, which include principal payments.

Budgets are not prepared for the Pension Trust Funds.

The legal level of budgetary control is at the department level.

For the year ended September 30, 2021, the Community Center department of the General Fund reported expenditures in excess of budgeted appropriations in the amount of \$458.

Encumbrance accounting, under which purchase orders, contracts, and other commitments for the expenditure of monies are recorded in order to reserve that portion of the applicable appropriation, is employed as an extension of formal budgetary integration in all funds except the Pension Trust Funds. Encumbrances are not the equivalent of expenditures, and lapse at year-end.

D. Reconciliation of Government-Wide and Fund Financial Statements

"Total" fund balance of the City's governmental funds of \$14,263,722 differs from "net position" of governmental activities, \$20,807,846 reported in the statement of net position. This difference primarily results from the long-term economic focus of the statement of net position versus the current financial resources focus of the governmental fund balance sheet.

NOTE 1 SUMMARY OF SIGNIFICANT ACCOUNTING POLICIES (CONTINUED)

D. Reconciliation of Government-Wide and Fund Financial Statements (Continued)

The "net change in fund balances" for governmental funds, an increase of \$2,424,338, differs from the "change in net position" for governmental activities, an increase of \$1,950,904, reported in the statement of activities. The differences arise primarily from the long-term economic focus of the statement of activities versus the current financial resources focus of the governmental funds.

E. Reclassifications and Eliminations

Transfers in and transfers out between governmental activities and business-type activities in the amount of \$35,328 and \$1,982, respectively, were eliminated. Amounts due to and due from between governmental activities of \$54,624 were eliminated. In addition, advances to and advances from between governmental and business-type activities in the amount of \$-0- and \$381,540, respectively, were also eliminated.

F. Cash and Cash Equivalents

The City considers cash and cash equivalents to be cash on hand, cash in banks, and short-term investments with maturities less than three months when acquired, including restricted assets.

Cash balances from the majority of funds are pooled for investment purposes. Earnings from such investments are allocated to the respective funds based on applicable cash participation by each fund. The investment pools are managed such that all participating funds have the ability to deposit and withdraw cash as if they were demand deposit accounts and, therefore, all balances representing participant's equity in the investment pools are classified as cash equivalents for purposes of these financial statements.

For purposes of the Statement of Cash Flows, each fund's equity in the investment pool is considered to be a cash equivalent since deposits and withdrawals can be made at any time without prior notice or penalty.

G. Investments

Investments are stated at fair value, except for short-term investments, which are stated at amortized cost. Fair value is based on the price that would be received to sell an investment in an orderly transaction between market participants.

H. Receivables

Receivables are shown at their net realizable value and reduced by an allowance for those uncollectible accounts, where determined by management. Uncollectible accounts are those 90 days old and greater.

NOTE 1 SUMMARY OF SIGNIFICANT ACCOUNTING POLICIES (CONTINUED)

I. Real Estate Available for Sale

Real estate available for sale is recorded at the lower of cost or market value.

J. Inventories

Inventories are stated at cost, which is not in excess of market. Cost is determined on a weighted average method. The consumption method is used to account for inventories.

K. Prepaid items

Certain payments to vendors reflect cost applicable to future periods and are recorded as prepaid items. Prepaids are expensed in the periods benefited.

L. Interfund Transactions

Interfund transactions are accounted for in the following manner:

Transactions for services rendered are recorded as revenues in the receiving fund and as expenditures in or expenses (as appropriate) in the disbursing fund. Transactions to reimburse a fund for expenditures made by it for the benefit of another fund are recorded as expenditures or expenses (as appropriate) in the disbursing fund and as a reduction of expenditures or expenses (as appropriate) in the receiving fund; and transactions to shift revenues from the fund budgeted to receive them to the fund budgeted to expend them are recorded as transfers in and out, respectively.

Transfers are reported in the "Other Financing Sources (Uses)" section in the statement of revenues, expenditures, and changes in fund balances and in the "Transfers" section in the statement of revenues, expenses, and changes in fund net position. As of fiscal year-end, any unpaid amounts related to these transactions are reported as due to/from other funds on the governmental funds balance sheet or proprietary funds statement of net position.

Long-term interfund loans are reported as "Advances to Other Funds" and as "Nonspendable Fund Balance" in the general fund to maintain accountability and to property disclose the amount available for appropriations. Repayments are recorded as reductions in the receivable.

M. Capital Assets

Capital assets, which include property, plant, equipment, and infrastructure assets (e.g., roads, bridges, rights-of-way, water and sewer distribution systems and similar items), are reported in the applicable governmental or business-type activities column in the government-wide financial statements. Only the infrastructure assets acquired or constructed beginning in the fiscal year 2004 are reported and depreciated. Retroactive reporting of infrastructure assets prior to the fiscal year 2004 will not be implemented in accordance with the provisions of GASB Statement No. 34.

NOTE 1 SUMMARY OF SIGNIFICANT ACCOUNTING POLICIES (CONTINUED)

M. Capital Assets (Continued)

Capital assets are defined by the City as assets with an initial, individual cost of \$1,000 or more and an estimated useful life in excess of one year. Capital assets are valued at historical cost or estimated historical cost if actual is not available. Donated capital assets are recorded at acquisition value at the date of donation. Prior to 1985, land, building improvements, and equipment were recorded on either a cost basis where known, or on an estimated cost basis based on discounted independent appraisals.

The costs of normal maintenance and repairs that do not add to the value of the asset or materially extend its useful life are not capitalized.

Capital assets acquired by lease/purchase agreements or multiple year installment purchase contracts are recorded in the governmental funds in the year acquired as capital outlay expenditures and as other financing sources in the amount of the discounted present value of the total stipulated payments.

Property, plant, and equipment of the primary government are depreciated using the straight-line method over the estimated useful lives of the assets which are as follows:

Infrastructure	30 Years
Buildings	10 to 30 Years
Plant and Improvements Other than Buildings	5 to 40 Years
Equipment	3 to 20 Years

N. Unearned Revenues

Unearned Revenue arises only when the City receives resources before it has a legal claim to them. Governmental Funds report unearned revenue in connection with resources that have been received, but not yet earned.

Revenues in the Proprietary Funds which have not been earned are reported in accordance with the accrual basis of accounting as unearned revenue. The unearned revenue will be recognized as revenues in the fiscal year in which they are earned.

O. Compensated Absences

Upon separation of service, regular full-time employees receive payment for vacation time earned but not used at their last rate of pay as follows:

- General government employees will be paid up to a maximum of twice the employee's annual accrual.
- Police officers will be paid up to a maximum of 240 hours.
- Firefighters will be paid up to a maximum of 480 hours.

NOTE 1 SUMMARY OF SIGNIFICANT ACCOUNTING POLICIES (CONTINUED)

O. Compensated Absences (Continued)

• City manager and department heads are not limited and will be paid in full unless under a contractual agreement. The maximum paid at separation of service in accordance with those contracts ranges from 500 to 700 hours.

Upon separation of service, regular full time employees receive payment for sick leave earned but not used at their last rate of pay as follows:

- General government employees shall be paid for one-half of the accumulated unused sick leave up to a maximum of 480 hours after 10 years of services or death.
- Police officers and firefighters shall be paid for one-half of the accumulated unused sick leave up to a maximum of 480 hours at retirement or death.
- Employees under contractual agreements shall be paid in accordance with their agreement. Current agreements stipulate one-half to 100% of accumulated unused sick leave up to a maximum of 300 to 600 hours.

Compensated absences are reported in governmental funds when payment is due. As accumulated sick and annual leave would not be liquidated with expendable available resources, a long-term liability of accrued sick and annual leave has been recorded in the government-wide statement of net position at September 30, 2021, representing the City's commitment to fund such costs from future operations. The liability for compensated absences is liquidated in the fund in which an employee's payroll expense is normally recorded. The general fund has been used in prior years to liquidate the liability for compensated absences in governmental funds.

P. Deferred Outflows of Resources/Deferred Inflows of Resources

The City has multiple items that qualify for reporting as deferred outflows of resources, which is reported in the government-wide and proprietary funds statement of net position. This separate financial statement element, deferred outflows of resources, represents a consumption of net position that applies to a future period(s) and so will not be recognized as an outflow of resources (expense/expenditure) until then. These items include differences in expected and actual experience, changes in actuarial assumptions, net difference between projected and actual earnings on pension and OPEB plan investments, changes in the proportion and differences between the city's contributions and proportionate share of contributions relating to the Florida Retirement System Pension Plan and the Retiree health Insurance Subsidy Program and the City's contributions subsequent to the measurement date. The other amounts will be recognized as increases in pension expense in future years.

Details on the composition of deferred outflows related to pensions and OPEB are reported in subsequent notes.

NOTE 1 SUMMARY OF SIGNIFICANT ACCOUNTING POLICIES (CONTINUED)

P. Deferred Outflows of Resources/Deferred Inflows of Resources (Continued)

The City has multiple items that qualify for reporting as deferred inflows of resources in the government-wide and proprietary funds statement of net position, and one item that qualifies as a deferred inflow of resources in the governmental funds. This separate financial statement element represents an acquisition of net position or fund balance that applies to a future period(s) and so will not be recognized as an inflow of resources (revenue) until that time. In the government-wide and proprietary funds statement of net position these items include the difference between expected and actual economic experience, net difference between projected and actual earnings on pension and OPEB plan investments, and changes in the proportion and differences between the city's contributions and proportionate share of contributions, relating to the Florida Retirement System Pension Plan and the Retiree Health Insurance Subsidy Program.

In the governmental funds, a deferred inflow of resources is reported for unavailable intergovernmental revenues that were not received within sixty days of year-end. The amounts are deferred and recognized as an inflow of resources in the period in which the amounts become available.

Details on the composition of deferred inflows related to pensions are reported in a subsequent note.

Q. Pension Plans

The City has pension plans covering substantially all of its regularly employed employees. It is the policy of the City to fund pension costs for defined benefit plans on an actuarial basis, which includes amortization of prior service costs, and to fund defined contribution plans as pension costs accrue.

In the government-wide and proprietary funds statement of net position, liabilities are recognized for the City's share of each defined benefit pension plan's net pension asset or liability. For purposes of measuring the net pension asset, liability, deferred outflows of resources, and deferred inflows of resources related to pensions, and pension expense, information about the fiduciary net position of the City's sponsored single employer plans, the Florida Retirement System (FRS) defined benefit plan and the Health Insurance Subsidy (HIS) defined benefit plan and additions to/deduction from the City's sponsored single employer plans, the FRS and the HIS fiduciary net position have been determined on the same basis as they are reported by the City's sponsored single employer plans, the FRS and the HIS plans. For this purpose, defined benefit payments (including refund of employee contributions) are recognized when due and payable in accordance with benefit terms. Investments are reported at fair value.

NOTE 1 SUMMARY OF SIGNIFICANT ACCOUNTING POLICIES (CONTINUED)

R. Other Postemployment Benefits Obligation (OPEB)

In the statement of net position, liabilities are recognized for the City's total OPEB liability as determined by an actuarial review of the healthcare coverage purchased by retirees to continue participation in the City's health plan. OPEB expense is recognized immediately for changes in the OPEB liability resulting from current year service cost, interest on the total OPEB liability, and changes of benefit terms or actuarial assumptions.

S. Long-Term Obligations

In the government-wide financial statements, and proprietary funds in the fund financial statements, long-term debt and other long-term obligations are reported as liabilities in the applicable governmental activities, business-type activities, or proprietary funds statement of net position.

T. Fund Balance Policy

The City's policy for fund balance of the general fund is to maintain minimum fund balance equal to 20% of the current year operating expenditures budgeted. If prior committed or assigned fund balance causes the unassigned fund balance to fall below 20%, the City shall take action necessary to restore the unassigned fund balance to acceptable levels within two years.

U. Property Tax Revenues

Ad valorem taxes for the current fiscal year (beginning October 1, 2020) were assessed on July 1, 2020 based on property values of January 1, 2020. The taxes were billed in the month of November 2020 by the Highlands County Tax Collector who remits collected taxes to the City monthly. Taxes were due November 1, 2020 (levy date) and became delinquent April 1, 2021. Tax certificates were issued for delinquent taxes by June 1, 2021 (lien date). Generally, the City collects substantially all of its current year property taxes during the year in which they are due.

V. Use of Estimates

The preparation of financial statements in conformity with accounting principles generally accepted in the United States, as applicable to governmental entities, requires management to make use of estimates that affect the reported amounts in the financial statements. Actual results could differ from estimates.

W. Government-Wide and Proprietary Fund Net Position

Government-wide and proprietary fund net position is divided into three categories:

<u>Net Investment in Capital Assets</u> – consists of the historical cost of capital assets less accumulated depreciation and less any debt that remains outstanding and was used to finance those assets.

NOTE 1 SUMMARY OF SIGNIFICANT ACCOUNTING POLICIES (CONTINUED)

W. Government-Wide and Proprietary Fund Net Position (Continued)

<u>Restricted Net Position</u> – consists of amounts constrained to specific purposes by their providers (such as grantors, bondholders, higher levels of government, and contributors), through constitutional provisions, by enabling legislation, or contributor restrictions.

<u>Unrestricted</u> – all other net position is reported in this category.

X. Governmental Fund Balances

In the governmental fund financial statements, fund balances are classified as follows:

<u>Nonspendable</u> – amounts that are not in spendable form (such as inventory or prepaid items) or are required to be maintained intact.

<u>Restricted</u> – amounts constrained to specific purposes by their providers (such as grantors, bondholders, and higher levels of government), through constitutional provisions, or by enabling legislation.

<u>Committed</u> – amounts constrained to specific purposes by the City itself, using its highest level of decision-making authority, the City Council. To be reported as committed, amounts cannot be used for any other purpose unless the City takes the same highest level action to remove or change the constraint.

<u>Assigned</u> – amounts the City intends to use for a specific purpose. Intent can be expressed by the City Council or by an official or body to which the City Council delegates the authority.

<u>Unassigned</u> – amounts that are available for any purpose. Positive amounts are reported only in the General Fund. Unassigned fund balance may also include negative balances for any governmental fund if expenditures exceed amounts restricted, committed, or assigned for those purposes.

Disbursements of fund balance will first be made from restricted amounts when both restricted and unrestricted fund balance is available. Additionally, the City will first use committed fund balance, followed by assigned fund balance, and then unassigned fund balance when expenditures are incurred for purposes where amounts in any of the unrestricted fund balance classifications could be used.

NOTE 2 CASH, CASH EQUIVALENTS, AND INVESTMENTS

A reconciliation of deposits and investments to amounts shown on the statement of net position and statement of fiduciary net position is as follows:

Deposits Cash on Hand Investments Total	\$ 25,805,527 2,000 17,389,782 43,197,309
Statement of Net Position: Equity in Pooled Cash and Cash Equivalents Restricted Equity in Pooled Cash and Cash Equivalents Statement of Fiduciary Net Position:	\$ 27,336,106 235,694
Cash and Cash Equivalents Investments Total	\$ 233,491 15,392,018 43,197,309

Fair Value. The City categorizes its fair value measurements within the fair value hierarchy established by accounting principles generally accepted in the United States of America. Debt and equity securities classified as Level 1 of the fair value hierarchy are valued using prices quoted in active markets for those securities. Securities classified as Level 2 of the fair value hierarchy are valued using quoted prices for similar assets in active markets. The City had the following fair value measurements as of September 30, 2021:

	Total		 Level 1	 Level 2	 Level 3
Investments by Fair Value Level					
Multi-Sector Fixed Income					
Mutual Funds	\$	364,306	\$ 364,306	\$ -	\$ -
Fixed Income Mutual Funds		2,280,120	2,280,120	-	-
U.S. Government and Agencies		1,147,198	58,908	1,088,290	-
Corporate and Foreign Bonds		397,704	-	397,704	-
Equity Securities and Equity Mutual Funds	1	0,108,166	 10,108,166	 -	 -
Total Investments Measured					
at Fair Value	1	4,297,494	\$ 12,811,500	\$ 1,485,994	\$ -
Investments Measured at Net Asset Value: Real Estate Investment Fund		1,094,524			
Investments Measured at Amortized Cost: SBA Florida PRIME		1,997,764			
		, ,			
Total Investments	\$ 1	7,389,782			

NOTE 2 CASH, CASH EQUIVALENTS, AND INVESTMENTS (CONTINUED)

The City owns shares in a real estate investment fund which is a pooled investment fund that is a broadly diversified core real estate fund that reports is value at net asset value (NAV) per share. Redemption requests of units in the real estate investment fund may be made at any time and are effective at the end of the calendar quarter in which the request is received by the investment fund. The units that are subject to the City's redemption notice may be redeemed in installments as funds become available for such purpose and the redemption price will be the value per unit at such time the payment is made. The real estate investment fund is not required to liquidate or encumber assets or defer investments in order to make redemptions.

All investments in the real estate investment fund are apprised by an independent thirdparty MAI appraiser each and every quarter, commencing the quarter after the investment is made. The appraiser must hold a nationally recognized professional appraisal designation (MAI with the Appraisal Institute) and comply with the Uniform Standards of Professional Appraisal Practice as adapted by the Appraisal Standards Board of the Appraisal Foundation and Appraisal Institute.

Interest Rate Risk. As a means of limiting its exposure to fair value losses arising from rising interest rates, the City's investment policy limits investments of current operating funds to have maturities of no longer than 18 months. Investments of the City's fiduciary funds (pension plans) shall have a term appropriate to the need to fund future retiree benefits and in accordance with each plan's governing board's investment policy. As of September 30, 2021, the City had the following investments in debt securities and related maturities:

			Remaining Maturities (in Years)								
Investment Type		Fair Value		Less than 1		1-5		6-10		More than 10	
Governmental and Business-											
Type Activities:											
SBA Florida PRIME	\$	1,997,764	\$	1,997,764	\$	-	\$	-	\$	-	
Fiduciary:											
Multi-Sector Fixed Income											
Mutual Funds		364,306		73		139,019		152,681		72,533	
Fixed Income Mutual Funds		2,280,120		-		1,234,538		1,045,582		-	
U.S. Government and Agencies		1,147,198		195,475		25,183		633,839		292,701	
Corporate and Foreign Bonds		397,704		-		41,594		263,733		92,377	
Total Fair Value	\$	6,187,092	\$	2,193,312	\$	1,440,334	\$	2,095,835	\$	457,611	

NOTE 2 CASH, CASH EQUIVALENTS, AND INVESTMENTS (CONTINUED)

Credit Risk. Credit risk is the risk that an insurer of an investment will not fulfill its obligation to the holder of the investment. This is measured by the assignment of a rating by a nationally recognized statistical rating organization. The City's investment policy minimizes credit risk by limiting the maximum percentage that may be invested in any one entity or instrument at any one time. Presented below is the actual rating as of September 30, 2021 for each type of investment in debt securities.

S&P Rating	Market Value
Governmental and Business-Type Activities:	
AAAm <u>Fiduciary:</u>	\$ 1,997,764
Not Rated AAA to A- BBB+ to BBB Below B	2,280,120 1,353,972 541,758 13,478
Total	<u>\$ 6,187,092</u>

The City follows the guidelines of Florida Statute 218.415, which allows certain types of investments. The City's investment policy allows investment in government-sponsored agencies such as investment pools, tax-exempt municipal bonds, direct obligations, and bonds guaranteed by the U.S. government, with a minimum AA rating by Standard and Poor's.

Custodial Credit Risk. For an investment, custodial credit risk is the risk that in the event of the failure of the counterparty, the City will not be able to recover the value of its investments or collateral securities that are in the possession of an outside party.

Concentration of Investment Risk. Concentration of investment risk is the risk of losses that may occur from having a large portion of the City's holdings in a particular investment relative to the overall portfolio. GASB Statement 40 and GASB Statement 67, require disclosure of investments (other than those issued or guaranteed by the U.S. Government) in any one organization that represents 5% or more of total investments or fiduciary net position. At September 30, 2021, the City and the Police Retirement System did not hold investments in any one organization that exceeded the threshold. At September 30, 2021 investment in the following mutual funds represented more than 5% of the Firefighters' Retirement System's net position:

	% of Plan
Investment Fund	Net Position
JP Morgan Equity Income Fund	7.95%
MFS Growth Fund	8.41%
Vanguard 500 Index Fund	20.55%
Vanguard Extended Market Index Fund	8.32%
Delaware Small Cap Core Fund	7.69%
American Funds Europacific Growth Fund	16.14%

NOTE 2 CASH, CASH EQUIVALENTS, AND INVESTMENTS (CONTINUED)

All deposit accounts of the City are placed in banks that qualify as a public depository, as required by law (Florida Security for Public Deposits Act, Chapter 280, Florida Statutes). Chapter 280 of the Florida Statutes provides that qualified public depositories must maintain eligible collateral having a market value equal to 25% of the average daily balance for each month of all public deposits in excess of any applicable deposit insurance held by the depository during the 12 months immediately preceding the date of any computation of the balance. As such, the depository is not required to hold collateral in the City's name, nor specify which collateral is held for the City's benefit.

The Public Deposit Security Trust Fund, as created under the laws of the state of Florida, would be required to pay the City for any deposits not covered by depository insurance or collateral pledged by the depository as previously described. Florida Statutes and the City's investment policy authorize the City to use interest bearing time deposit, savings accounts, and money market accounts in qualified public depositories. All deposits are entirely insured.

The City invests funds throughout the year with Florida PRIME, an investment pool administered by the State Board of Administration (SBA), under the regulatory oversight of the state of Florida. Investments in Florida PRIME are made pursuant to Chapter 125.31, Florida Statutes. The investments are not categorized because they are not evidenced by securities that exist in physical or book entry form. Throughout the year and as of September 30, 2021, Florida PRIME contained certain floating and adjustable rate securities which were indexed based on the prime rate and/or one and three month LIBOR rates. These investments represented 4.4% of the Florida PRIME's portfolio at September 30, 2021.

Florida PRIME meets all of the necessary criteria to elect to measure all of the investments in Florida PRIME at amortized cost, as a cash equivalent.

The weighted average days to maturity (WAM) of Florida PRIME as of September 30, 2021 was 49 days. Next interest rate reset dates for floating securities are used in the calculation of the WAM. The weighted average life (WAL) of the Florida PRIME at September 30, 2021 was 64 days. Investments in Florida PRIME must carry an "AAAm" rating from Standard and Poor's. On September 30, 2021, Standard and Poor's Ratings Services assigned the Florida PRIME an "AAAm" principal stability funding rating.

NOTE 2 CASH, CASH EQUIVALENTS, AND INVESTMENTS (CONTINUED)

With regard to redemption gates, Chapter 218.409(8)(a), Florida Statutes, states that "The principal, and any part thereof, of each account constituting the trust fund is subject to payment at any time from the moneys in the trust fund. However, the Executive Director may, in good faith, on the occurrence of an event that has a material impact on liquidity or operations of the trust fund, for 48 hours limit contributions to or withdrawals from the trust fund to ensure that the Board can invest moneys entrusted to it in exercising its fiduciary responsibility. Such action must be immediately disclosed to all participants, the Trustees, the Joint Legislative Auditing Committee and the Investment Advisory Council. The Trustees shall convene an emergency meeting as soon as practicable from the time the Executive Director has instituted such measures and review the necessity of those measures. If the Trustees are unable to convene an emergency meeting before the expiration of the 48-hour moratorium on contributions and withdrawals, the moratorium may be extended by the Executive Director until the Trustees are able to meet to review the necessity for the moratorium. If the Trustees agree with such measures, the Trustees shall vote to continue the measures for up to an additional 15 days. The Trustees must convene and vote to continue any such measures before the expiration of the time limit set, but in no case may the time limit set by the Trustees exceed 15 days."

With regard to liquidity fees, Florida Statute 218.409(4) provides authority for the SBA to impose penalties for early withdrawal, subject to disclosure in the enrollment materials of the amount and purpose of such fees. At present, no such disclosure has been made.

As of September 30, 2021, there were no redemption fees, maximum transaction amounts, or any other requirements that serve to limit a participant's daily access to 100% of their account value.

Concentration of Credit Risk. Assets are to be diversified to control the risk of loss resulting from concentration of assets in a specific maturity, issue, instruments, deals, or bank through which the investments are bought and sold.

Foreign Currency Risk. The City is not exposed to any foreign currency risk.

NOTE 3 RECEIVABLES

Receivables as of September 30, 2021 for the City's individual major funds, including the applicable allowances for uncollectible accounts, are as follows:

	 vernmental								
	 Activities		Bu	sines	s-Type Activit	ies			
		١	Nater and		Solid				
	 General		Sewer		Airport		Waste		Total
Utility and Franchise Taxes	\$ 150,364	\$	-	\$	-	\$	-	\$	150,364
Code Enforcement	36,279		-		-		-		36,279
Customer Charges	-		1,623,563		114,659		195,277		1,933,499
Miscellaneous	 17,234		-		-		-		17,234
Gross Receivables	 203,877		1,623,563		114,659		195,277		2,137,376
Allowance for Doubtful Accounts	 (17,168)	_	(715,156)		(7,998)		(122,825)		(863,147)
Total	\$ 186,709	\$	908,407	\$	106,661	\$	72,452	\$	1,274,229

NOTE 4 CAPITAL ASSETS

Capital asset activity for the year ended September 30, 2021 was as follows:

	E	Beginning Balance	In	creases		Transfers	Decreases		Ending Balance
Governmental Activities:									
Capital Assets Not Being									
Depreciated:									
Land	\$	404,202	\$	-	\$	-	\$ -	\$	404,202
Construction in Progress		-		-		-			-
Total Capital Assets Not									
Being Depreciated		404,202		-		-	-		404,202
Capital Assets being Depreciated:									
Buildings		6,607,254		13,900		-	-		6,621,154
Equipment		3,677,412		116,433		-	-		3,793,845
Infrastructure		8,276,053		14,624		-			8,290,677
Total Capital Assets Being									
Depreciated		18,560,719		144,957		-	-		18,705,676
Less Accumulated									
Depreciation for:									
Buildings		(4,121,373)		(239,926)		-	-		(4,361,299)
Equipment		(2,984,084)		(143,692)		-	-		(3,127,776)
Infrastructure		(3,074,556)		(304,250)		-			(3,378,806)
Total Accumulated									
Depreciation	(10,180,013)		(687,868)		-			(10,867,881)
Total Capital Assets Being									
Depreciated, Net	_	8,380,706	_	(542,911)	_	-	-	_	7,837,795
Governmental Activities Capital									
Assets, Net	\$	8,784,908	\$	(542,911)	\$		\$ -	\$	8,241,997
	r	Poginning							Ending
		Beginning Balance	In	oroococ		Transfers	Decreases		Balance
Business-Type Activities:		Dalance		creases			Decreases		Dalarice
Capital Assets not being									
Depreciated:									
Land	\$	2,349,207	\$	_	\$	_	\$ -	\$	2,349,207
Construction in Progress	Ψ	2,350,066	Ψ	2,500	Ψ	(2,279,540)	Ψ -	Ψ	73,026
Total Capital Assets Not		2,000,000		2,000		(2,210,040)			10,020
Being Depreciated		4,699,273		2,500		(2,279,540)	_		2,422,233
Capital Assets being Depreciated:		1,000,210		2,000		(2,210,010)			2, 122,200
Buildings and Systems		45,716,336		96,042		2,279,540	_		48,091,918
Equipment		7,280,380		965,646		-	_		8,246,026
Total Capital Assets Being		1,200,000		000,010					0,210,020
Depreciated				1,061,688		2,279,540	-		56,337,944
Less Accumulated Depreciation		52 996 716							00,001,011
-		52,996,716							
for:		52,996,716							
for: Buildings and Systems							_		(26 280 782)
Buildings and Systems	(24,963,178)		(1,317,604)		-	-		(26,280,782) (5,291,048)
Buildings and Systems Equipment	(-			(26,280,782) (5,291,048)
Buildings and Systems Equipment Total Accumulated		24,963,178) (4,699,960)		(1,317,604) (591,088)					(5,291,048)
Buildings and Systems Equipment Total Accumulated Depreciation		24,963,178)		(1,317,604)		- - -	- 		
Buildings and Systems Equipment Total Accumulated Depreciation Total Capital Assets Being		24,963,178) (4,699,960) 29,663,138)		(1,317,604) (591,088) (1,908,692)		2 279 540	- 		(5,291,048) (31,571,830)
Buildings and Systems Equipment Total Accumulated Depreciation Total Capital Assets Being Depreciated, Net		24,963,178) (4,699,960)		(1,317,604) (591,088)		2,279,540	- 		(5,291,048)
Buildings and Systems Equipment Total Accumulated Depreciation Total Capital Assets Being	(24,963,178) (4,699,960) 29,663,138)		(1,317,604) (591,088) (1,908,692)	\$	2,279,540	- - - - -		(5,291,048) (31,571,830) 24,766,114

NOTE 4 CAPITAL ASSETS (CONTINUED)

Depreciation and amortization expense was charged to functions/programs of the primary government as follows:

Governmental Activities:		
General Government	\$	74,576
Public Safety		161,549
Transportation		294,378
Culture and Recreation		157,365
Total Depreciation	\$	687,868
Business-Type Activities: Water and Sewer Airport Solid Waste Total Depreciation Expense	\$ \$	1,053,140 623,680 231,872 1,908,692

NOTE 5 COMMITMENTS

Construction Commitments

At September 30, 2021, the City had the following construction commitments:

Governmental Activities: Road Improvements	\$ 287,888
Business-Type Activities: Airport Fund: Engineering Services	\$ 199,286

NOTE 6 LONG-TERM LIABILITIES

The summary of changes in long-term liabilities for the fiscal year ended September 30, 2021, is as follows:

A

		eginning Balance	Additions			Reductions		Ending Balance		Amounts Due within One Year	
Governmental Activities:	<u>^</u>	100.050	<u>_</u>		_		•		<u>^</u>		
Compensated Absences	\$	183,650	\$	184,898	\$	130,801	\$	237,747	\$	202,100	
Total Governmental Activities Long-Term Liabilities	\$	183,650	\$	184,898	\$	130,801	\$	237,747	\$	202,100	
Business-Type Activities:											
Compensated Absences Total Business-Type Activities	\$	65,052	\$	104,969	\$	95,228	\$	74,793	\$	74,793	
Long-Term Liabilities	\$	65,052	\$	104,969	\$	95,228	\$	74,793	\$	74,793	

NOTE 7 OTHER POSTEMPLOYMENT BENEFITS

Plan Description

The City is obligated to make available to qualified retired employees the option to maintain coverage with the group health, life, and dental insurance plans. The City of Avon Park Plan (the Plan) is a single-employer defined benefit OPEB plan. The Plan is currently being funded on a pay as you go basis. No trust or agency fund has been established for the Plan.

Benefits Provided

All employees of the City of Avon Park are eligible to receive postemployment health care benefits. The benefits provided are the same as those provided for active employees. Spouses and dependents of eligible retirees are also eligible for medical coverage. Coverage for retirees and their spouses and dependents is provided for the life of the retiree. Retirees participating in the group insurance plans offered by the City are required to contribute 100% of the active premiums less any subsidy received from FRS.

Employees Covered by Benefit Terms

At September 30, 2021, the following employees were covered by the benefit terms:

Inactive Plan Members or Beneficiaries Currently Receiving Benefits Active Plan Members Total

Total OPEB Liability

The City's Total OPEB liability was measured as of September 30, 2021 and was determined by an actuarial valuation as of October 1, 2019. The following table shows the City's total OPEB liability for the year ended September 30, 2021.

	Total OPEB Liability	
Balance - October 1, 2020	\$ 332,471	
Changes for the Year:		
Service Cost	26,719	
Interest	7,449	
Changes in Assumptions	(1,477)	
Benefit Payments	 (14,348)	
Net Changes	 18,343	
Balance - September 30, 2021	\$ 350,814	

NOTE 7 OTHER POSTEMPLOYMENT BENEFITS (CONTINUED)

Discount Rate Sensitivity

The following presents the total OPEB liability of the City, as well as what the City's total OPEB liability would be if it were calculated using a discount rate that is 1-percentage-point lower or 1-percentage-point higher than the current discount rate:

	1% Decrease in				1%	Increase in
Description	Dis	count Rate	Dis	count Rate	Dise	count Rate
OPEB Plan Discount Rate	1.29 %			2.29 %		3.29 %
Total OPEB Liability	\$	403,159	\$	350,814	\$	308,690

Healthcare Trend Rate Sensitivity

The following presents the total OPEB liability of the City, as well as what the City's total OPEB liability would be if it were calculated using healthcare cost trend rates that are 1-percentage-point lower or 1-percentage-point higher than the current healthcare cost trend rates:

	1% Decrease in Healthcare Cost Healthcare Cost					Increase in Ithcare Cost
Description	Trend Rate			rend Rate	Trend Rat	
OPEB Plan Healthcare Cost Rate	6.00 %			7.00 %		8.00 %
Total OPEB Liability	\$	298,286	\$	350,814	\$	415,591

Deferred Outflows of Resources and Deferred Inflows of Resources Related to OPEB

For the year ended September 30, 2021, the City recognized OPEB expense of \$11,471. At September 30, 2021, the City reported deferred outflows of resources and deferred inflows of resources from the following sources:

	Deferred	[Deferred
	Outflows of	h	nflows of
	Resources	R	esources
Changes of Assumptions	\$ -	\$	168,267

Amounts reported as deferred inflows of resources related to OPEB will be amortized over nine years and will be recognized in OPEB expenses as follows:

Year Ending September 30,	A	Amount
2022	\$	(22,697)
2023		(22,697)
2024		(22,697)
2025		(22,697)
2026		(22,696)
Thereafter		(54,783)

NOTE 7 OTHER POSTEMPLOYMENT BENEFITS (CONTINUED)

Actuarial Assumptions

The total OPEB liability in the October 1, 2019 actuarial valuation was determined using the following actuarial assumptions, applied to all periods included in the measurement, unless otherwise specified:

Inflation Salary Increases Healthcare Cost Trend Rates 2.29% 3.00% Initial rate of 7.0% in October 1, 2021, then gradually decreasing to an ultimate trend rate of 4.5% in October 1, 2026, and later

The actuarial cost method used was the Entry Age Normal as a level Percentage of Payroll cost method. Mortality rates were based on the PUB-2010 mortality tables with mortality improvements using the MP-2019 Improvement Scale. The discount rate used to measure the total OPEB liability was 2.29%, based on the average of three 20-year bond indices.

Since the most recent valuation, the discount rate was changed from 2.26% as of the beginning of the measurement period to 2.29% as of September 30, 2021.

NOTE 8 RISK MANAGEMENT

<u>Risk Pool</u>

Effective October 1, 2015, the City became a member of Preferred Governmental Insurance Trust (PGIT), a governmental insurance carrier. PGIT administers insurance activities relating to property, general liability, public official's and employment practices liability, automobile, crime, and worker's compensation. The City is liable for deductible on certain coverages. PGIT meets GASB Statement No. 10, as amended as GASB Statement No. 30, guidelines for governmental entity pools and provides audited financial statements annually. Premiums are paid by the General Fund and are reimbursed from other funds for their share. The City does not have any claim liability in addition to premiums paid to PGIT.

NOTE 9 INTERFUND RECEIVABLES AND PAYABLES

Individual interfund receivable and payable balances at September 30, 2021 were as follows:

Due to/from other funds:

	Payable Fund:					
Receivable Fund:	Gen	eral Fund		CDBG		Total
General Fund	\$	-	\$	54,624	\$	54,624
Airport		10,000		-		10,000
Total	\$	10,000	\$	54,624	\$	64,624

NOTE 9 INTERFUND RECEIVABLES AND PAYABLES (CONTINUED)

Advance to/from other funds:

	Payable Fund
Receivable Fund:	Airport Fund
General Fund	\$ 213,207
Solid Waste Fund	381,540
Total	\$ 594,747

The General Fund has an outstanding advance to the Airport Fund of \$213,207 at year-end. This advance was used to provide funds for the environmental cleanup of two contaminated sites at the airport. Environmental cleanup was completed in a prior year. The advance from Solid Waste Fund to the Airport Fund of \$381,540 is a result of prior years' operating losses.

NOTE 10 TRANSFERS

Transfers during the year ended September 30, 2021 consisted of the following:

		Transfer In:						
Transfer Out:	Genera	General Fund CRA Solid Waste				Total		
General Fund	\$	-	\$	35,328	\$	-	\$	35,328
Water and Sewer	1,1	75,000		-		-		1,175,000
Airport		1,225		-		1,982		3,207
Total	\$ 1,1	76,225	\$	35,328	\$	1,982	\$	1,213,535

Transfers are used 1) to move revenues from the fund that state law required to collect them to the fund that state law requires to expend them, or 2) to provide resources from the City's enterprise operations to its General fund as a return on the City's investment in the activity.

NOTE 11 FUND BALANCE RESTRICTIONS

Restrictions of fund balances for governmental funds at September 30, 2021 are summarized below:

Law Enforcement

The restriction for law enforcement was created to restrict the use of resources deposited into the Law Enforcement Trust Fund. State statutes require that the resources be restricted.

Bouis Fountain

The restriction for Bouis Fountain was created to restrict the use of resources contributed to the maintenance of this fountain located on Main Street. The restriction was mandated by donor agreement.

NOTE 11 FUND BALANCE RESTRICTIONS (CONTINUED)

Infrastructure

The restriction for infrastructure was created to restrict the use of resources from the proceeds of the one cent local option sales tax. State statutes require that the resources be restricted.

Community Redevelopment

The restriction for community redevelopment was created to restrict the use of resources deposited into the CRA Fund. State statutes require that the resources be restricted.

NOTE 12 EMPLOYEE RETIREMENT SYSTEMS AND PENSION PLANS

Substantially all full-time employees of the City of Avon Park are covered by one or more of five pension plans: Police Officers' Retirement System, Firefighters' Retirement System, Florida Retirement System, Health Insurance Subsidy Program, or a defined contribution plan.

Police Officers' Retirement System (PORS)

General Information about the PORS

Plan Description – All full-time police officers who are certified as a police officer as a condition of employment, excluding civilian, clerical and other employees of the City's police department, participate in the PORS, a single-employer, defined benefit pension plan that was established by City Ordinance 406 on August 24, 1959 in accordance with Chapter 185, Florida Statutes, and is currently governed by city ordinance as amended from time to time and administered by the PORS Board of Trustees. PORS provides retirement, disability, and death benefits to plan members and their beneficiaries. The City Council by ordinance maintains the authority to establish new and amend existing benefit provisions of the plan. The PORS is reported in the City's fiduciary financial statements as a Pension Trust Fund.

The PORS is administered by a board of trustees comprised of two City residents appointed by the City Council, two police officers elected by majority of covered Members, and a fifth Member elected by the other four and appointed by City Council.

Plan Membership – As of October 1, 2019, the members of the PORS consisted of:

Inactive Plan Members or Beneficiaries Currently Receiving Benefits	18
Inactive Plan Members Entitled to but not yet Receiving Benefits	11
Total	29

NOTE 12 EMPLOYEE RETIREMENT SYSTEMS AND PENSION (CONTINUED)

Police Officers' Retirement System (PORS) (Continued)

General Information about the PORS (Continued)

Benefits Provided – The Plan provides retirement, termination, disability, and death benefits. All benefits are 100% vested after 10 years of credited service. If a member terminates with less than 10 years of credited service, he or she will receive a refund of member contributions with interest at 3%. Normal retirement is the earlier of age 55 with 10 years of credited service, the attainment of age 60 regardless of years of service, or the attainment of 20 years (25 years for members hired after April 27, 2014) of service regardless of age. Members who have attained age 50 and have completed 10 years of service are eligible for early retirement at reduced benefits. Benefits at normal retirement are computed at 3% (2.0% for members hired after April 27, 2014) of the average earnings for the highest five years of the preceding 10 year period times the number of years of credited service.

The Plan provides for annual 1.46% cost of living adjustments for the life of all retirees, certain beneficiaries and terminated vested members. Cost of living adjustments will be made on the first October following the normal retirement date for retirees and actual retirement date for disabled retirees and in each October thereafter. Optional equivalent forms of this cost of living adjustment are available.

Contributions – The City Council establishes and may amend the contribution requirements of plan members. The City, taking into account the state contribution, is required by city ordinance and state statutes to make additional contributions to fund the pension plans on an actuarially sound basis and at a minimum must contribute 5% of employee compensation. The amounts contributed by the State to the PORS represent the City's portion of a 0.85% tax on all premiums collected on casualty insurance policies on property within the City. The City, for funding purposes, is limited by state statutes on the amount of the state contribution that can be credited toward the annual required contribution. Administrative costs for each plan are financed through investment earnings. The City's required contribution, including the State's portion, for the year ended September 30, 2021 was \$122,172. Actual contributions for the year equaled \$185,853 or 152% of the required contributions.

Net Pension Liability

The City's net pension liability was measured as of September 30, 2020, and the total pension liability used to calculate the net pension liability was determined as of that date.

Actuarial Assumptions – The total pension liability was determined by an actuarial valuation as of October 1, 2019 updated to September 30, 2020 using the following actuarial assumptions applied to all measurement periods.

Inflation	2.50%
Discount Rate	7.00%
Investment Rate of Return	7.00%

Assumed rates of mortality were based on the PubS.H-2010 Table.

NOTE 12 EMPLOYEE RETIREMENT SYSTEMS AND PENSION (CONTINUED)

Police Officers' Retirement System (PORS) (Continued)

Net Pension Liability (Continued)

The long-term expected rate of return on pension plan investments was determined using a building-block method in which best-estimate ranges of expected future real rates of return (expected returns, net of pension plan investments expenses and inflation) are developed for each major asset class. These ranges are combined to produce the long-term expected rate of return by weighting the expected future real rates of return by the target asset allocation percentage and by adding expected inflation. Best estimates of arithmetic real rates of return for each major asset include in the pension plan's target asset allocation as of September 30, 2020 are summarized in the following table:

		Long-Term
	Target	Expected Real
Asset Class	Allocation	Rate of Return
Domestic Equity	45.00 %	7.50%
International Equity	15.00	8.50%
Domestic Fixed Income	27.50	2.50%
Global Fixed Income	5.00	3.50%
Real Estate	7.50	4.50%
Total	100.00 %	

Discount Rate – The discount rate used to measure the total pension liability was 7.00%. The projection of cash flows used to determine the discount rate assumed that plan member contributions will be made at the current contribution rate and that City contributions will be made at rates equal to the difference between actuarially determined contribution rates and the member rate. Based on those assumptions, the pensions plan's fiduciary net position was projected to be available to make all projected future benefit payments of current plan members. Therefore, the long-term expected rate of return on pension plan investments was applied to all periods of projected benefit payments to determine the total pension liability.

NOTE 12 EMPLOYEE RETIREMENT SYSTEMS AND PENSION (CONTINUED)

Police Officers' Retirement System (PORS) (Continued)

Net Pension Liability (Continued)

Changes in Net Pension Liability – The components of the changes in net pension liabilities was as follows:

	Increase (Decrease)				
	Total Pension	Plan Fiduciary	Net Pension		
	Liability	Net Position	Liability (Asset)		
	(a)	(b)	(a)-(b)		
Balances at September 30, 2019	\$ 7,010,340	\$ 6,399,342	\$ 610,998		
Changes for the Year:					
Service Cost	-	-	-		
Interest	471,760	-	471,760		
Change in Excess State Money	(49,075)	-	(49,075)		
Share Plan Allocation	102,480	-	102,480		
Differences between Expected and					
Actual Experience	160,751	-	160,751		
Changes of Assumptions	(77,922)	-	(77,922)		
Contributions - State	-	75,222	(75,222)		
Contributions - Employee	-	-	-		
Net Investment Income	-	445,999	(445,999)		
Benefit Payments, Including Refunds					
of Employee Contributions	(443,687)	(443,687)	-		
Administrative Expense		(51,577)	51,577		
Net Changes	164,307	25,957	138,350		
Balances at September 30, 2020	\$ 7,174,647	\$ 6,425,299	\$ 749,348		

Sensitivity of the Net Pension (Asset) Liability to Changes in the Discount Rate – The following presents the net pension liability of the City, calculated using the discount rate of 7.00%, as well as what the City's net pension liability would be if it were calculated using a discount rate that is 1 percentage point lower (6.00%) or 1 percentage point higher (8.00%) than the current rate:

		Current	
	1% Decrease	Discount Rate	1% Increase
	6.00%	7.00%	8.00%
City's Net Pension (Asset) Liability	\$ 1,681,171	\$ 749,348	\$ 6,162

Fiduciary Net Position – Detailed information about the pensions plan's fiduciary net position is publicly available in a separately issued financial report that may be obtained by writing to the City of Avon Park, City Manager, 110 E. Main Street, Avon Park, Florida 33825, calling 863-452-4400, or from the City's website: <u>http://www.avonpark.cc/finance_department.php</u>.

NOTE 12 EMPLOYEE RETIREMENT SYSTEMS AND PENSION (CONTINUED)

Police Officers' Retirement System (PORS) (Continued)

Net Pension Liability (Continued)

Deferred Outflows and Inflows of Resources Related to PORS – For the year ended September 30, 2021, the City recognized a pension expense of \$263,596. On September 30, 2021, the City reported deferred outflows of resources and deferred inflows of resources related to pensions from the following sources:

	C	Deferred	Defe	erred
	0	utflows of	Inflo	ws of
Description	R	esources	Reso	urces
Net Difference Between Projected and Actual				
on Pension Plan Investments	\$	137,633	\$	-
City and State Contributions Subsequent to the				
Measurement Date		185,853		-
Total	\$	323,486	\$	-

The deferred outflows of resources related to the PORS, totaling \$185,853 resulting from City contributions to the plan subsequent to the measurement date, will be recognized as a reduction of the net pension liability in the fiscal year ended September 30, 2022. Other amounts reported as deferred outflows of resources related to the PORS will be recognized in pension expense as follows:

<u>Year Ending September 30,</u>	Amount	
2022	\$	16,743
2023		64,811
2024		58,674
2024		(2,595)

Payables to PORS Pension Plan – At September 30, 2021, the City reported no payables for outstanding contributions to the Pension Plan required for the fiscal year ended September 30, 2021.

Plan Description – All General Information about the FFRS full-time officers and firefighters of the City's fire department participate in the FFRS, a single-employer, defined benefit pension plan that was established by City Ordinance 363 on September 14, 1953 in accordance with Chapter 175, Florida Statutes and is currently governed by city ordinance as amended from time to time. FFRS provides retirement, disability, and death benefits to plan members and their beneficiaries.

The City Council by ordinance maintains the authority to establish new and amend existing benefit provisions of the plan. The FFRS is reported in the City's fiduciary financial statements as a Pension Trust Fund.

The Plan is administered by a board of trustees comprised of two legal residents appointed by the City Council, two Members of the System elected by the other covered Members, and a fifth Member elected by the other four and appointed by City Council.

NOTE 12 EMPLOYEE RETIREMENT SYSTEMS AND PENSION (CONTINUED)

Firefighters' Retirement System (FFRS)

General Information about the FFRS

Plan Membership – As of October 1, 2019, the members of the FFRS consisted of:

Inactive Plan Members or Beneficiaries Currently Receiving Benefits	13
Inactive Plan Members Entitled to but not yet Receiving Benefits	2
Active Plan Members	14
Total	29

Benefits Provided – The Plan provides retirement, termination, disability, and death benefits. All benefits are 100% vested after 10 years of credited service. If a member terminates with less than 10 years of credited service he or she will receive a refund of member contributions with no interest. Normal retirement is the earlier of age 55 with 10 years of credited service or age 52 with 25 years of credited service. Members who have attained age 50 and have completed 10 years of service are eligible for early retirement at reduced benefits. Benefits at normal retirement are computed at 3.16% (2.0% for members hired after October 31, 2013) of the average earnings for the highest five years of the preceding 10 year period times the number of years of credited service.

The Plan provides for all retirees, including disability retirees and beneficiaries, but excluding vested terminated Members, who complete at least fifteen years of credited service to receive five annual 3.0% increase cost-of-living adjustments in their benefits each October 1 beginning the later of age 58 and one year after retirement.

Contributions – The City Council establishes and may amend the contribution requirements of plan members. The City, taking into account the state contribution, is required by city ordinance and state statutes to make additional contributions to fund the pension plans on an actuarially sound basis and at a minimum must contribute 5% of employee compensation. The amounts contributed by the State to the FFRS represent a 1.85% tax on all premiums collected on property insurance policies covering property within the City. The City, for funding purposes, is limited by state statutes on the amount of the state contribution that can be credited toward the annual required contribution. Administrative costs for each plan are financed through investment earnings. The City's required contribution, including the State's portion, for the year ended September 30, 2021 was \$357,940. Actual contributions for the year equaled \$329,917, or 92% of the required contributions.

Net Pension Liability

The City's net pension liability was measured as of September 30, 2020, and the total pension liability used to calculate the net pension liability was determined as of that date.

NOTE 12 EMPLOYEE RETIREMENT SYSTEMS AND PENSION (CONTINUED)

Firefighters' Retirement System (FFRS) (Continued)

Net Pension Liability (Continued)

Actuarial Assumptions – The total pension liability was determined by an actuarial valuation as of October 1, 2019 updated to September 30, 2020 using the following actuarial assumptions applied to all measurement periods.

Inflation	2.50%
Salary Increases	Service Based
Discount Rate	7.50%
Investment Rate of Return	7.50%

Assumed rates of mortality were based on the PubS.H-2010 table.

The long-term expected rate of return on pension plan investments was determined using a building-block method in which best-estimate ranges of expected future real rates of return (expected returns, net of pension plan investments expenses and inflation) are developed for each major asset class. These ranges are combined to produce the long-term expected rate of return by weighting the expected future real rates of return by the target asset allocation percentage and by adding expected inflation. Best estimates of arithmetic real rates of return for each major asset include in the pension plan's target asset allocation as of September 30, 2020 are summarized in the following table:

		Long-Term
	Target	Expected Real
Asset Class	Allocation	Rate of Return
Domestic Equity	50.00 %	7.50%
International Equity	15.00	8.50%
Domestic Fixed Income	20.00	2.50%
Global Fixed Income	5.00	3.50%
Real Estate	10.00	4.50%
Total	100.00 %	

Discount Rate – The discount rate used to measure the total pension liability was 7.50%. The projection of cash flows used to determine the discount rate assumed that plan member contributions will be made at the current contribution rate and that City contributions will be made at rates equal to the difference between actuarially determined contribution rates and the member rate. Based on those assumptions, the pensions plan's fiduciary net position was projected to be available to make all projected future benefit payments of current plan members. Therefore, the long-term expected rate of return on pension plan investments was applied to all periods of projected benefit payments to determine the total pension liability.

NOTE 12 EMPLOYEE RETIREMENT SYSTEMS AND PENSION (CONTINUED)

Firefighters' Retirement System (FFRS) (Continued)

Net Pension Liability (Continued)

Changes in Net Pension Liability – The components of the changes in the net pension liability were as follows:

	Increase (Decrease)		
	Total Pension	Plan Fiduciary	Net Pension
	Liability	Net Position	Liability (Asset)
	(a)	(b)	(a)-(b)
Balances at September 30, 2019	\$ 7,407,824	\$ 6,465,931	\$ 941,893
Changes for the Year:			
Service Cost	143,225	-	143,225
Interest	551,494	-	551,494
Change in Excess State Money	-	-	-
Share Plan Allocation	-	-	-
Benefit Terms	-	-	-
Differences between Expected and			
Actual Experience	127,858	-	127,858
Changes of Assumptions	(163,864)	-	(163,864)
Contributions - Employer	-	345,025	(345,025)
Contributions - State	-	39,085	(39,085)
Contributions - Employee	-	39,090	(39,090)
Net Investment Income	-	640,648	(640,648)
Benefit Payments, Including Refunds			
of Employee Contributions	(395,581)	(395,581)	-
Administrative Expense		(71,437)	71,437
Net Changes	263,132	596,830	(333,698)
Balances at September 30, 2020	\$ 7,670,956	\$ 7,062,761	\$ 608,195

Sensitivity of the Net Pension Liability to Changes in the Discount Rate – The following presents the net pension liability of the City, calculated using the discount rate of 7.50%, as well as what the City's net pension liability would be if it were calculated using a discount rate that is 1 percentage point lower (6.50%) or 1 percentage point higher (8.50%) than the current rate:

		Current	
	1% Decrease	Discount Rate	1% Increase
	6.50%	7.50%	8.50%
City's Net Pension (Asset) Liability	\$ 1,525,580	\$ 608,195	\$ (161,106)

Fiduciary Net Position – Detailed information about the FFRS's fiduciary net position is publicly available in a separately issued financial report that may be obtained by writing to the City of Avon Park, City Manager, 110 E. Main Street, Avon Park, Florida 33825, calling 863-452-4400, or from the City's website: <u>http://www.avonpark.cc/finance_department.php</u>

NOTE 12 EMPLOYEE RETIREMENT SYSTEMS AND PENSION (CONTINUED)

Firefighters' Retirement System (FFRS) (Continued)

Net Pension Liability (Continued)

Deferred Outflows and Inflows of Resources Related to FFRS – For the year ended September 30, 2021, the City recognized a pension expense of \$187,236. On September 30, 2021, the City reported deferred outflows of resources and deferred inflows of resources related to pensions from the following sources:

	0	Deferred	[Deferred
	0	utflows of	I	nflows of
Description	R	esources	R	esources
Difference Between Expected and Actual Experience	\$	207,781	\$	(209,107)
Changes of Assumptions		34,379		(153,899)
Net Difference Between Projected and Actual				
on Pension Plan Investments		-		(51,304)
City and State Contributions Subsequent to the				
Measurement Date		329,917		-
Total	\$	572,077	\$	(414,310)

The deferred outflows of resources related to the FFRS, totaling \$329,917 resulting from City contributions to the plan subsequent to the measurement date, will be recognized as a reduction of the net pension liability in the fiscal year ended September 30, 2022. Other amounts reported as deferred outflows and inflows of resources related to the FFRS will be recognized as an increase (decrease) pension expense as follows:

<u>Year Ending September 30,</u>	<i>I</i>	Amount	
2022	\$	(57,495)	
2023		632	
2024		15,206	
2025		(62,936)	
2026		(58,555)	
Thereafter		(9,002)	

Payables to FFRS Pension Plan – At September 30, 2021, the City reported no payables for outstanding contributions to the Pension Plan required for the fiscal year ended September 30, 2021.

NOTE 12 EMPLOYEE RETIREMENT SYSTEMS AND PENSION (CONTINUED)

Florida Retirement System (FRS)

General Information about the FRS

The FRS was created by Chapter 121, Florida Statutes, to provide a defined benefit pension plan for participating public employees. The FRS was amended in 1998 to add the Deferred Retirement Option Program under the defined benefit plan and amended in 2000 to provide a defined contribution plan alternative to the defined benefit plan for FRS members effective July 1, 2002. This integrated defined contribution pension plan is the FRS Investment Plan. Chapter 112, Florida Statutes, established the Retiree Health Insurance Subsidy (HIS) Program, a cost-sharing multiple-employer defined benefit pension plan, to assist retired members of any State-administered retirement system in paying the costs of health insurance.

Essentially all regular employees of the City are eligible to enroll as members of the State-administered FRS. Provisions relating to the FRS are established by Chapters 121 and 122, Florida Statutes; Chapter 112, Part IV, Florida Statutes; Chapter 238, Florida Statutes; and FRS Rules, Chapter 60S, Florida Administrative Code; wherein eligibility, contributions, and benefits are defined and described in detail. Such provisions may be amended at any time by further action from the Florida Legislature. The FRS is a single retirement system administered by the Florida Department of Management Services, Division of Retirement, and consists of the two cost-sharing, multiple-employer defined benefit plans and other nonintegrated programs. A comprehensive annual financial report of the FRS, which includes its financial statements, required supplementary information, actuarial report, and other relevant information, is available from the Florida Department of Management Services' website www.dms.myflorida.com.

The City's pension expense for both plans totaled \$145,852 for the fiscal year ended September 30, 2021.

FRS Pension Plan

Plan Description – The FRS Pension Plan (Plan) is a cost-sharing multiple-employer defined benefit pension plan, with Deferred Retirement Option Program (DROP) for eligible employees. The general classes of membership are as follows:

- Regular Class Members of the FRS who do not qualify for membership in the other classes.
- Senior Management Service Class (SMSC) Members in senior management level positions.

NOTE 12 EMPLOYEE RETIREMENT SYSTEMS AND PENSION (CONTINUED)

Florida Retirement System (FRS) (Continued)

FRS Pension Plan (Continued)

Employees enrolled in the FRS Plan prior to July 1, 2011, vest at six years of creditable service and employees enrolled in the FRS Plan on or after July 1, 2011, vest at eight years of creditable service. All vested members, enrolled prior to July 1, 2011, are eligible for normal retirement benefits at age 62, or at any age after 30 years of service, except for members classified as special risk who are eligible for normal retirement benefits at age 55 or at any age after 25 years of service. All members enrolled in the FRS Plan on or after July 1, 2011, once vested, are eligible for normal retirement benefits at age 65 or any time after 33 years of creditable service, except for members classified as special risk who are eligible for normal retirement benefits at age 65 or any time after 33 years of creditable service, except for members classified as special risk who are eligible for normal retirement benefits at age 60 or at any age after 30 years of service. Employees enrolled in the FRS Plan may include up to four years of credit for military service toward creditable service. The FRS Plan also includes an early retirement provision; however, there is a benefit reduction for each year a member retires before his or her normal retirement date. The FRS Plan provides retirement, disability, death benefits, and annual cost-of-living adjustments to eligible participants.

DROP, subject to provisions of Section 121.091, Florida Statutes, permits employees eligible for normal retirement under FRS Plan to defer receipt of monthly benefit payments while continuing employment with an FRS participating employer. An employee may participate in DROP for a period not to exceed 60 months after electing to participate, except that certain instructional personnel may participate for up to 96 months. During the period of DROP participation, deferred monthly benefits are held in the FRS Trust Fund and accrue interest. The net pension liability does not include amounts for DROP participants, as these members are considered retired and are not accruing additional pension benefits.

Benefits Provided – Benefits under the FRS Plan are computed on the basis of age and/or years of service, average final compensation, and service credit. Credit for each year of service is expressed as a percentage of the average final compensation. For members initially enrolled before July 1, 2011, the average final compensation is the average of the five highest fiscal years' earnings; for members initially enrolled on or after July 1, 2011, the average final compensation is the average of the eight highest fiscal years' earnings. The total percentage value of the benefit received is determined by calculating the total value of all service, which is based on the retirement class to which the member belonged when the service credit was earned. Members are eligible for in-line-of-duty or regular disability and survivors' benefits.

NOTE 12 EMPLOYEE RETIREMENT SYSTEMS AND PENSION (CONTINUED)

Florida Retirement System (FRS) (Continued)

FRS Pension Plan (Continued)

The following chart shows the percentage value for each year of service credit earned:

Class, Initial Enrollment, and Retirement Age/Years of Service:	% Value
Regular Class Members Initially Enrolled before July 1, 2011	
Retirement Up to Age 62 or Up to 30 Years of Service	1.60
Retirement Up to Age 63 or Up to 31 Years of Service	1.63
Retirement Up to Age 64 or Up to 32 Years of Service	1.65
Retirement Up to Age 65 or Up to 33 Years of Service	1.68
Regular Class Members Initially Enrolled on or After July 1, 2011	
Retirement Up to Age 65 or Up to 33 Years of Service	1.60
Retirement Up to Age 66 or Up to 34 Years of Service	1.63
Retirement Up to Age 67 or Up to 35 Years of Service	1.65
Retirement Up to Age 68 or Up to 36 Years of Service	1.68
Elected County Officers	3.00
Senior Management Service Class	2.00
Special Risk Regular	
Service from December 1, 1970, through September 30, 1974	2.00
Service on and after October 1, 1974	3.00

As provided in Section 121.101, Florida Statutes, if the member is initially enrolled in the FRS before July 1, 2011, and all service credit was accrued before July 1, 2011, the annual cost-of-living adjustment is 3% per year. If the member is initially enrolled before July 1, 2011, and has service credit on or after July 1, 2011, there is an individually calculated cost-of-living adjustment. The annual cost-of-living adjustment is a proportion of 3% determined by dividing the sum of the pre-July 2011 service credit by the total service credit at retirement multiplied by 3%. FRS Plan members initially enrolled on or after July 1, 2011, will not have a cost-of-living adjustment after retirement.

Contributions – The Florida Legislature establishes contribution rates for participating employers and employees. Effective July 1, 2011, all FRS Plan members (except those in DROP) are required to make 3% employee contributions on a pretax basis. The contribution rates attributable to the City, effective July 1, 2020, were applied to employee salaries as follows: regular employees 8.28%, senior management 25.57%, and DROP participants 15.32%. The City's contributions to the FRS Plan were \$118,618 for the year ended September 30, 2021.

NOTE 12 EMPLOYEE RETIREMENT SYSTEMS AND PENSION (CONTINUED)

Florida Retirement System (FRS) (Continued)

FRS Pension Plan (Continued)

Pension Costs – At September 30, 2021, the City reported a liability of \$227,584 for its proportionate share of the FRS Plan's net pension liability. The net pension liability was measured as of June 30, 2021, and the total pension liability used to calculate the net pension liability was determined by an actuarial valuation as of July 1, 2021. The City's proportionate share of the net pension liability was based on the City's contributions received by FRS during the measurement period for employer payroll paid dates from July 1, 2020, through June 30, 2021, relative to the total employer contributions received from all of FRS's participating employers. At June 30, 2021, the City's proportionate share was 0.003012812%, which was a decrease of 0.000409780% from its proportionate share measured as of June 30, 2020.

For the fiscal year ended September 30, 2021, the City recognized pension expense of \$48,051. In addition, the City reported deferred outflows of resources and deferred inflows of resources related to pensions from the following sources:

Description	Oi	Deferred Outflows of Resources		eferred flows of esources
Differences Between Expected and Actual				
Experience	\$	39,008	\$	-
Changes of Actuarial Assumptions		155,724		-
Net Difference Between Projected and Actual				
Earnings on Pension Plan Investments		-		(793,984)
Changes in Proportion and Differences Between				
City Contributions and Proportionate Share				
of Contributions		153,184		(105,610)
City Contributions Subsequent to the				
Measurement Date		34,712		-
Total	\$	382,628	\$	<u>(899,594)</u>

\$34,712 reported as deferred outflows of resources related to pensions resulting from City contributions to the FRS Plan subsequent to the measurement date will be recognized as a reduction of the net pension liability in the year ended September 30, 2022. Other amounts reported as deferred outflows and inflows of resources related to pensions will be recognized as an increase (decrease) in pension expense as follows:

<u>Year Ending September 30,</u>	Amount		
2022	\$ (75,11)		
2023		(104,373)	
2024		(149,254)	
2025		(208,503)	
2026		(14,436)	
Thereafter		-	

NOTE 12 EMPLOYEE RETIREMENT SYSTEMS AND PENSION (CONTINUED)

Florida Retirement System (FRS) (Continued)

FRS Pension Plan (Continued)

Actuarial Assumptions – The total pension liability in the July 1, 2021 actuarial valuation was determined using the following actuarial assumption, applied to all periods included in the measurement:

Inflation Salary Increases Investment Rate of Return 2.40% Per Year 3.25%, Average, Including Inflation 6.80%

Mortality rates were based on the PUB2010 base table, varies by member category and sex, projected generationally with Scale MP-2018. The actuarial assumptions used in the July 1, 2021, valuation were based on the results of an actuarial experience study for the period July 1, 2013, through June 30, 2018.

The long-term expected rate of return assumption of 6.80% consists of two building block components: 1) an inferred real (in excess of inflation) return of 4.30%, which is consistent with the 4.17% real return from the capital market outlook model developed by the FRS consulting actuary, Milliman; and 2) a long-term average annual inflation assumption of 2.40% as adopted in October 2021 by the FRS Actuarial Assumption Conference. In the opinion of the FRS consulting actuary both components and the overall 6.80% return assumption were determined to be reasonable and appropriate per Actuarial Standards of Practice. The 6.80% reported investment return assumption is the same as the investment return assumption chosen by the 2021 FRS Actuarial Assumption Conference for funding policy purposes.

The target allocation, as outlined in the FRS Plan's investment policy, and best estimates of arithmetic and geometric real rates of return for each major asset class are summarized in the following table:

		Annual	Compound Annual	
	Target	Arithmetic	(Geometric)	Standard
Asset Class	Allocation	Return	Return	Deviation
Cash	1.0 %	2.1 %	2.1 %	1.1 %
Fixed Income	20.0	3.8	3.7	3.3
Global Equity	54.2	8.2	6.7	17.8
Real Estate (Property)	10.3	7.1	6.2	13.8
Private Equity	10.8	11.7	8.5	26.4
Strategic Investments	3.7	5.7	5.4	8.4
Totals	100.0 %			
Assumed Inflation - Mean			2.4 %	1.2 %

NOTE 12 EMPLOYEE RETIREMENT SYSTEMS AND PENSION (CONTINUED)

Florida Retirement System (FRS) (Continued)

FRS Pension Plan (Continued)

Discount Rate – The discount rate used to measure the total pension liability was 6.80% for the FRS Plan, the same rate as the prior year. The projection of cash flows used to determine the discount rate assumed that employee and employer contributions will be made at the rate specified in statute. Based on that assumption, each of the pension plan's fiduciary net position was projected to be available to make all projected future benefit payments of current active and inactive employees. Therefore, the long-term expected rate of return on pension plan investments was applied to all periods of projected benefit payments to determine the total pension liability.

Pension Liability Sensitivity – The following presents the City's proportionate share of the net pension liability for the FRS Plan, calculated using the discount rate disclosed in the preceding paragraph, as well as what the City's proportionate share of the net pension liability would be if it were calculated using a discount rate one percentage point lower or one percentage point higher than the current discount rate:

Description	 6 Decrease scount Rate	Curr	ent Discount Rate	 Increase in count Rate
FRS Plan Discount Rate	 5.80%		6.80%	7.80%
City's Proportionate Share of the FRS Plan Net Pension Liability	\$ 1,017,770	\$	227,584	\$ (432,923)

Pension Plan Fiduciary Net Position – Detailed information about the FRS Plan's fiduciary's net position is available in a separately-issued FRS Pension Plan and Other State-Administered Systems Comprehensive Annual Financial Report. That report may be obtained through the Florida Department of Management Services' website at <u>http://www.dms.myflorida.com</u>.

Health Insurance Subsidy Program (HIS)

<u>HIS Plan</u>

Plan Description – The HIS Plan is a cost-sharing multiple-employer defined benefit pension plan established under Section 112.363, Florida Statutes, and may be amended by the Florida Legislature at any time. The benefit is a monthly payment to assist retirees of State-administered retirement systems in paying their health insurance costs and is administered by the Florida Department of Management Services, Division of Retirement.

Benefits Provided – For the fiscal year ended June 30, 2021, eligible retirees and beneficiaries received a monthly HIS payment of \$5 for each year of creditable service completed at the time of retirement, with a minimum HIS payment of \$30 and a maximum HIS payment of \$150 per month, pursuant to Section 112.363, Florida Statutes. To be eligible to receive a HIS Plan benefit, a retiree under a State-administered retirement system must provide proof of health insurance coverage, which may include Medicare.

NOTE 12 EMPLOYEE RETIREMENT SYSTEMS AND PENSION (CONTINUED)

Health Insurance Subsidy Program (HIS) (Continued)

HIS Plan (Continued)

Contributions – The HIS Plan is funded by required contributions from FRS participating employers as set by the Florida Legislature. Employer contributions are a percentage of gross compensation for all active FRS members. For the fiscal year ended June 30, 2021, the contribution rate was 1.66% of payroll pursuant to section 112.363, Florida Statutes. The City contributed 100% of its statutorily required contributions for the current and preceding three years. HIS Plan contributions are deposited in a separate trust fund from which payments are authorized. HIS Plan benefits are not guaranteed and are subject to annual legislative appropriation. In the event the legislative appropriation or available funds fail to provide full subsidy benefits to all participants, benefits may be reduced or canceled. The City's contributions to the HIS Plan were \$27,685 for the year ended September 30, 2021.

Pension Costs – At September 30, 2021, the City reported a liability of \$582,308 for its proportionate share of the HIS Plan's net pension liability. The net pension liability was measured as of June 30, 2021, and the total pension liability used to calculate the net pension liability was determined by an actuarial valuation as of July 1, 2020 and update procedures were used to determine the liability as of July 1, 2021. The City's proportion of the net pension liability was based on the City's contributions received by HIS during the measurement period for employer payroll paid dates from July 1, 2020, through June 30, 2021, relative to the total employer contributions received from all participating employers. At June 30, 2021, the City's proportion was 0.004747148%, which was an increase of 0.000011272% from its proportion measured as of June 30, 2020.

For the year ended September 30, 2021, the City recognized pension expense of \$97,531 for its proportionate share of HIS's pension expense. In addition, the City reported its proportionate share of HIS's deferred outflows of resources and deferred inflows of resources from the following sources:

	Deferred		D	Deferred
	Ou	itflows of	Ir	flows of
Description	Re	sources	Re	esources
Differences Between Expected and Actual				
Economic Experience	\$	19,486	\$	(244)
Changes in Actuarial Assumptions		45,756		(23,993)
Net Difference Between Projected and Actual				
on HIS Program Investments		607		-
Changes in Proportion and Differences Between				
City Contributions and Proportionate Share				
of Contributions		129,904		-
City Contributions Subsequent to the				
Measurement Date		7,306		-
Total	\$	203,059	\$	(24,237)

NOTE 12 EMPLOYEE RETIREMENT SYSTEMS AND PENSION (CONTINUED)

Health Insurance Subsidy Program (HIS) (Continued)

HIS Plan (Continued)

\$7,306 reported as deferred outflows of resources related to pensions resulting from City contributions to the FRS Plan subsequent to the measurement date will be recognized as a reduction of the net pension liability in the year ending September 30, 2022. Other amounts reported as deferred outflows and inflows of resources related to pensions will be recognized as an increase (decrease) in pension expense as follows:

Year Ending September 30,	A	mount
2022	\$	61,936
2023		33,433
2024		30,337
2025		25,491
2026		17,082
Thereafter		3,237

Actuarial Assumptions – The total pension liability in the July 1, 2020, actuarial valuation was determined using the following actuarial assumptions, applied to all periods included in the measurement:

Inflation	2.40% Per Year
Salary Increases	3.25%, Average, Including Inflation
Municipal Bond Rate	2.16%

Mortality rates were based on the Generational PUB-2010 with Projection Scale MP-2018. The actuarial assumptions used in the July 1, 2020, valuation were based on the results of an actuarial experience study for the period July 1, 2013 through June 30, 2018.

Discount Rate – The discount rate used to measure the total pension liability was 2.16% in the current year and 2.21% in the prior year for the HIS Plan. In general, the discount rate for calculating the total pension liability is equal to the single rate equivalent to discounting at the long-term expected rate of return for benefit payments prior to the projected depletion date. Because the HIS benefit is essentially funded on a pay-as-you-go basis, the depletion date is considered to be immediate, and the single equivalent discount rate is equal to the municipal bond rate selected by the FRS Actuarial Assumption Conference. The Bond Buyer General Obligation 20-Bond Municipal Bond Index was adopted as the applicable municipal bond index.

NOTE 12 EMPLOYEE RETIREMENT SYSTEMS AND PENSION (CONTINUED)

Health Insurance Subsidy Program (HIS) (Continued)

HIS Plan (Continued)

Pension Liability Sensitivity – The following presents the City's proportionate share of the net pension liability for the HIS Plan, calculated using the discount rate disclosed in the preceding paragraph, as well as what the City's proportionate share of the net pension liability would be if it were calculated using a discount rate one percentage point lower or one percentage point higher than the current discount rate:

Description	 Decrease Dunt Rate	-	t Discount Rate	 icrease in ount Rate
HIS Plan Discount Rate	1.16%		2.16%	3.16%
City's Proportionate Share of the HIS Plan Net Pension Liability	\$ 673,206	\$	582,308	\$ 507,840

Pension Plan Fiduciary Net Position – Detailed information about the HIS Plan's fiduciary's net position is available in a separately-issued FRS Pension Plan and Other State-Administered Systems Comprehensive Annual Financial Report. That report may be obtained through the Florida Department of Management Services website at <u>http://www.dms.myflorida.com</u>.

Investment Plan

The Florida State Board of Administration (SBA) administers the defined contribution plan officially titled the FRS Investment Plan (Investment Plan). The Investment Plan is reported in the SBA's annual financial statements and in the State of Florida Comprehensive Annual Financial Report.

As provided in Section 121.4501, Florida Statutes, eligible FRS members may elect to participate in the Investment Plan in lieu of the FRS defined benefit plan. City employees participating in DROP are not eligible to participate in the Investment Plan. Employer and employee contributions, including amounts contributed to individual member's accounts, are defined by law, but the ultimate benefit depends in part on the performance of investment funds. Benefit terms, including contribution requirements, for the Investment Plan are established and may be amended by the Florida Legislature. The Investment Plan is funded with the same employer and employee contribution rates that are based on salary and membership class (Regular Class, Elected Officers, etc.), as the FRS defined benefit plan. Contributions and account balances among various approved investment choices. Costs of administering plan, including the FRS Financial Guidance Program, are funded through an employer contribution of 0.06% of payroll and by forfeited benefits of plan members.

NOTE 12 EMPLOYEE RETIREMENT SYSTEMS AND PENSION (CONTINUED)

Investment Plan (Continued)

For all membership classes, employees are immediately vested in their own contributions and are vested after one year of service for employer contributions and investment earnings. If an accumulated benefit obligation for service credit originally earned under the FRS Pension Plan is transferred to the Investment Plan, the member must have the years of service required for FRS Pension Plan vesting (including the service credit represented by the transferred funds) to be vested for these funds and the earnings on the funds. Nonvested employer contributions are placed in a suspense account for up to five years. If the employee returns to FRS-covered employment within the five-year period, the employee will regain control over their account. If the employee does not return within the five-year period, the employee will forfeit the accumulated account balance. For the investment plan's fiscal year ended June 30, 2021, the information for the amount of forfeitures was unavailable from the SBA; however, management believes that these amounts, if any, would be immaterial to the City.

After termination and applying to receive benefits, the member may rollover vested funds to another qualified plan, structure a periodic payment under the Investment Plan, receive a lump-sum distribution, leave the funds invested for future distribution, or any combination of these options. Disability coverage is provided; the member may either transfer the account balance to the FRS Pension Plan when approved for disability retirement to receive guaranteed lifetime monthly benefits under the FRS Pension Plan, or remain in the Investment Plan and rely upon that account balance for retirement income.

The City's Investment Plan pension expense totaled \$50,029 for the year ended September 30, 2021. Employee contributions to the Investment Plan totaled \$14,749 for the year ended September 30, 2021.

Summary

The aggregate amount of net pension liability, deferred outflows of resources, deferred inflows of resources, and pension expense for the City's pension plans are summarized below. These liabilities are typically liquidated by the individual activity in which the employee's costs are associated.

	Police							
Description	 Officers'		Firefighters'		FRS		HIS	Total
Net Pension Liability	\$ 749,348	\$	608,195	\$	227,584	\$	582,308	\$ 2,167,435
Deferred Outflows of Resources	323,486		572,077		382,628		203,059	1,481,250
Deferred Inflows of Resources	-		414,310		899,594		24,237	1,338,141
Pension Expense	263,596		187,236		48,051		97,531	596,414

NOTE 12 EMPLOYEE RETIREMENT SYSTEMS AND PENSION (CONTINUED)

Defined Contribution Plan

Plan Description and Contribution Requirements – The City provides pension benefits through a defined contribution plan for all full-time employees hired on or after January 1, 1996 who are not covered by either the Police Officer's Retirement System, the Firefighters Retirement System and those employees who elected to not be covered by the Florida Retirement System effective April 1, 2015. This plan is administered by the Florida Municipal Pension Trust Fund. In a defined contribution plan, benefits depend solely on amounts contributed to the plan plus investment earnings. Employees who are at least 18 years of age and have six months of service are eligible to participate in the plan. The resolution adopting the plan requires that the City contribution to the City Manager's plan is equivalent to the FRS method of contribution and vesting for senior management, per the employment agreement. At September 30, 2021, FRS senior management has a contribution rate of 29.01%. The City Council by ordinance maintains the authority to establish new and amend existing benefit provisions of the plan and contribution requirements.

The plan also provides for voluntary employee contributions not to exceed 5% of salary. The City's contribution for each employee (and interest allocated to the employee's account) is fully vested after 10 years of continuous service. City contributions for, and interest forfeited by, employees who leave employment before 10 years of service are used to fund the City's current period contribution requirement.

The City's payroll for the year ended September 30, 2021 for eligible employees participating in the plan was approximately \$251,656. The City's total payroll for all employees was \$2,976,530.

As of September 30, 2021, the City's contributions to the plan were \$41,907 on behalf of the five employees participating during the fiscal year.

NOTE 13 DEFICITS

The CDBG Fund has an unrestricted fund balance deficit of \$57,957 as of September 30, 2021. This deficit is primarily due to the CDBG's grant reimbursements not being received within the period of availability for revenue recognition.

The Airport Fund has an unrestricted net position deficit of \$129,664 as of September 30, 2021. This deficit is primarily due to the Airport's operating expenses exceeding operating revenues.

NOTE 14 LEASES

The City is the lessor of various types of industrial buildings and hangars at the airport over periods ranging from month to month to 10 years. All of the City's leases are classified as operating leases. For the year ended September 30, 2021, the City received rent revenue from operating leases of \$256,168.

The following is a schedule for the next five years of minimum future rent revenues from noncancelable operating leases as of September 30, 2021:

Year Ending September 30,	 Amount
2022	\$ 81,000
2023	81,000
2024	1,000
2025	1,000
2026	1,000
2027-2031	5,000
2032-2036	5,000
2037-2041	1,000

At September 30, 2021, the value of buildings and hangars held for leasing was as follows:

Cost	\$ 3,858,847
Accumulated Depreciation	 (2,871,084)
Net Book Value	\$ 987,763

The City has entered into a lease with a tenant on October 1, 2003 which expires on September 30, 2023, unless extended for another 10-year term. The City's lease provides the tenant the option to renew for two additional terms of 10 years. The City also agreed to allow tenant to offset against rent due by 100% of the general improvements and 65% of the tenant use specific improvements made to the premises during the first 10-year lease term, including costs of engineering and financing. Said improvements, engineering, and financing shall be prorated over the initial 10-year term of the lease, but shall offset not more than \$45,000 of the rent per year. If tenant is unable to recoup its investments, during the initial term, this offset shall continue into successive option terms, if said options are exercised. Any rental reduction for tenant specific improvements will not begin until the second term. At September 30, 2021, \$53,615, 150,540, and \$73,104 of general improvements, tenant specific improvements, and financing costs, respectively, were available for rental offsets in the future. At September 30, 2021, \$204,155 is reported in the Airport fund as unearned revenue in connection with the rental offsets available to use in the future by the tenant.

NOTE 15 CONTINGENCIES

During the ordinary course of its operations, the City is a party to various claims, legal actions, and complaints. The City intends to vigorously defend itself, and in the opinion of the City's management, legal counsel, and special legal counsel these matters are not anticipated to have a material financial impact on the City.

REQUIRED SUPPLEMENTARY INFORMATION

CITY OF AVON PARK, FLORIDA REQUIRED SUPPLEMENTARY INFORMATION SCHEDULE OF CHANGES IN THE CITY'S TOTAL OPEB LIABILITY AND RELATED RATIOS LAST TEN MEASUREMENT PERIODS

	 9/30/2021		9/30/2020	 9/30/2019		9/30/2018
Total OPEB Liability Service Cost Interest Changes of Benefit Terms Difference Between Expected and Actual Experience	\$ 26,719 7,449 -	\$	25,962 10,718 -	\$ 35,007 18,092 -	\$	36,591 15,088 -
Changes of Assumptions Benefit Payments	(1,477) (14,348)		(172,002) (12,876)	(23,299) (22,155)		(24,837) (20,372)
Net Change in Total OPEB Liability Total OPEB Liability - Beginning of Year	 18,343 332,471	_	(148,198) 480,669	 7,645 473,024	_	6,470 466,554
Total OPEB Liability - End of Year	\$ 350,814	\$	332,471	\$ 480,669	\$	473,024
Covered Employee Payroll	\$ 2,285,734	\$	2,285,734	\$ 2,395,122	\$	2,259,549
Total OPEB Liability as a Percentage of the Covered Employee Payroll	15.35 %		14.55 %	20.07 %		20.93 %

Additional years will be added to this schedule annually until 10 years' data is presented.

Notes to Schedule:

The OPEB plan is not administered through a trust, and there are no assets accumulated in trust for payment of benefits.

Changes of assumptions and other inputs reflect the effects of changes in the discount rate each period. The following are the discount rates used in each period:

	Discount
Fiscal Year	Rate
2021	2.29%
2020	2.26%
2019	4.18%
2018	3.64%
2017	3.06%

CITY OF AVON PARK, FLORIDA REQUIRED SUPPLEMENTARY INFORMATION SCHEDULE OF CHANGES IN NET PENSION LIABILITY AND RELATED RATIOS POLICE OFFICERS' RETIREMENT SYSTEM LAST TEN MEASUREMENT PERIODS

Measurement Date	9/3	0/2020	 9/30/2019	 9/30/2018	 9/30/2017	 9/30/2016	 9/30/2015	 9/30/2014
Total Pension Liability Service Cost Interest Change in Excess State Money Share Plan Allocation Difference Between Expected and Actual Experience Change of Assumptions Benefit Payments, Including Refunds of Employee	\$	- 471,760 (49,075) 102,480 160,751 (77,922)	\$ 25,398 475,203 49,075 - (8,139) 386,122	\$ 21,881 478,398 - 28,839 (121,947) 349,415	\$ 43,637 473,710 - 23,267 (107,123)	\$ 43,485 457,532 44,955 (44,955) (156,072) 138,973	\$ 34,314 464,239 - (302,143) -	\$ 37,818 448,862 - - -
Contributions Net Change in Total Pensions Liability		<u>(443,687)</u> 164,307	 <u>(455,925)</u> 471,734	 <u>(352,143)</u> 404,443	 <u>(354,136)</u> 79,355	 (299,468) 184,450	 (279,363) (82,953)	 (302,555) 184,125
Total Pension Liability - Beginning of Year	7	,010,340	 6,538,606	 6,134,163	 6,054,808	 5,870,358	 5,953,311	 5,769,186
TOTAL PENSION LIABILITY - End of Year	\$ 7	.174.647	\$ 7.010.340	\$ 6.538.606	\$ 6.134.163	\$ 6.054.808	\$ 5.870.358	\$ 5.953.311
Plan Fiduciary Net Position Contributions - Employer Contributions - State of Florida Contributions - Employee Net Investment Income Benefit Payments and Refunds Administrative Expenses Net Change in Plan Fiduciary Net Position	\$	75,222 445,999 (443,687) (51,577) 25,957	\$ 67,245 1,441 177,282 (455,925) (63,413) (273,370)	\$ 63,092 4,159 478,081 (352,143) (50,669) 142,520	\$ 58,391 7,358 722,846 (354,136) (54,683) 379,776	\$ 25,000 55,147 9,075 373,165 (299,468) (35,897) 127,022	\$ 88,490 54,943 7,634 (71,456) (279,363) (39,185) (238,937)	\$ 130,000 51,390 8,173 565,325 (302,555) (71,749) 380,584
Plan Fiduciary Net Position - Beginning of Year	6	5,399,342	 6,672,712	 6,530,192	 6,150,416	 6,023,394	 6,262,331	 5,881,747
PLAN FIDUCIARY NET POSITION - End of Year	\$ 6	,425,299	\$ 6,399,342	\$ 6,672,712	\$ 6,530,192	\$ 6,150,416	\$ 6,023,394	\$ 6,262,331
Net Pension (Asset) Liability	\$	749,348	\$ 610,998	\$ (134,106)	\$ (396,029)	\$ (95,608)	\$ (153,036)	\$ (309,020)
Plan Fiduciary Net Position as a Percentage of the Total Pension Liability		89.56%	91.28%	102.05%	106.46%	101.58%	102.61%	105.19%
Covered Payroll		N/A	\$ 29,846	\$ 83,181	\$ 148,690	\$ 181,491	\$ 152,797	\$ 157,429
Net Pension Liability as a Percentage of the Covered Payroll		N/A	2047.17%	-161.22%	-266.35%	-52.68%	-100.16%	-196.29%

Additional years will be added to this schedule annually until 10 years' data is presented.

CITY OF AVON PARK, FLORIDA REQUIRED SUPPLEMENTARY INFORMATION SCHEDULE OF CHANGES IN NET PENSION LIABILITY AND RELATED RATIOS POLICE OFFICERS' RETIREMENT SYSTEM (CONTINUED) LAST TEN MEASUREMENT PERIODS

Notes to Schedule:

Change of benefit terms:

For measurement date September 30, 2016, Ordinance 03-16 was adopted which made the following changes:

- For members hired after April 27, 2014, a benefit accrual rate was lowered from 3.0% to 2.0% of the Average Final Compensation for each year of credited service.
- For members hired after April 27, 2014, the benefit of normal retirement after the completion of 20 years of credited services was changed to the completion of 25 years of credited service, regardless of age.

Changes of assumptions:

For measurement date September 30, 2020, as mandated by Chapter 2015-157, *Laws of Florida,* the assumed rates of mortality were changed to the rates used in the July 1, 2019 actuarial valuation report for special risk employees, with appropriate risk and collar adjustments made based on plan demographics.

For measurement date September 30, 2019, amounts reported as changes of assumptions resulted from lowering the investment rate of return from 7.5% to 7.0% per year compounded annually, net of investment related expenses.

For measurement date September 30, 2018, amounts reported as changes of assumptions resulted from lowering the investment rate of return from 8.00% to 7.5% per year compounded annually, net of investment related expenses.

For measurement date September 30, 2016, as a result of Chapter 2015-157, Laws of Florida, the assumed rates of mortality were changed to the assumptions used by the Florida Retirement System for special risk employees.

The inflation assumption rate was lowered from 3.00% to 2.50%, matching the long-term inflation assumption utilized by the Plan's investment consultant.

CITY OF AVON PARK, FLORIDA REQUIRED SUPPLEMENTARY INFORMATION SCHEDULE OF CHANGES IN NET PENSION LIABILITY AND RELATED RATIOS FIREFIGHTERS' RETIREMENT SYSTEM LAST TEN MEASUREMENT PERIODS

Measurement Date		9/30/2020		9/30/2019		9/30/2018		9/30/2017		9/30/2016		9/30/2015	ę	9/30/2014
Total Pension Liability Service Cost	•	440.005	•	4.40,000	¢	400 440	^	400.040	•	4.40,000	¢	450 405	•	440.050
Interest	\$	143,225 551,494	\$	142,833 546,035	\$	139,148 536,361	\$	108,643 532,439	\$	143,226 497,788	\$	153,105 475,799	\$	146,250 445,552
Change in Excess State Money		-		-		-		(81,652)		5,991		4,481		9,205
Share Plan Allocation		-		-		-		43,839		-		-		-
Change in Benefit Terms		-		12,271		-		-		-		-		-
Difference Between Expected and Actual Experience Change of Assumptions		127,858 (163,864)		(216,212)		191,813		(184,278)		(60,536) 206,276		(104,097)		-
Benefit Payments, Including Refunds of Employee		(103,004)		-		(21,036)		-		200,270		-		-
Contributions		(395,581)		(404,929)		(600,203)		(360,884)		(249,242)		(213,139)		(203,603)
Net Change in Total Pensions Liability		263,132		79,998		246,083		58,107		543,503		316,149		397,404
Total Pension Liability - Beginning of Year		7,407,824		7,327,826		7,081,743		7,023,636		6,480,133		6,163,984		5,766,580
TOTAL PENSION LIABILITY - End of Year	\$	7,670,956	\$	7,407,824	\$	7,327,826	\$	7,081,743	\$	7,023,636	\$	6,480,133	\$	6,163,984
Plan Fiduciary Net Position														
Contributions - Employer	\$	345,025	\$	445,654	\$	330,429	\$	363,321	\$	330,229	\$	412,081	\$	342,083
Contributions - State of Florida		39,085		38,071		39,835		49,927		43,087		41,577		46,301
Contributions - Employee		39,090		32,362		31,510		32,690		29,590		33,093		33,750
Net Investment Income		640,648		215,579		529,834		634,997		327,419		(36,226)		439,120
Benefit Payments and Refunds Administrative Expenses		(395,581) (71,437)		(404,929)		(600,203) (66,011)		(360,882)		(249,242) (57,291)		(213,139) (66,097)		(203,603)
Net Change in Plan Fiduciary Net Position		596,830		<u>(78,852)</u> 247,885		265,394		(54,265) 665,788		423,792		171,289		(53,989) 603,662
Net Change in Flan Flucciary Net Fostion		330,030		247,000		205,554		005,700		423,732		171,203		003,002
Plan Fiduciary Net Position - Beginning of Year		6,465,931		6,218,046		5,952,652		5,286,864		4,863,072		4,691,783		4,088,121
PLAN FIDUCIARY NET POSITION - End of Year	\$	7,062,761	\$	6,465,931	\$	6.218.046	\$	5,952,652	\$	5,286,864	\$	4,863,072	\$	4,691,783
Net Pension (Asset) Liability	\$	608,195	\$	941,893	\$	1,109,780	\$	1,129,091	\$	1,736,772	\$	1,617,061	\$	1,472,201
Plan Fiduciary Net Position as a Percentage of the														
Total Pension Liability		92.07%		87.29%		84.86%		84.06%		75.27%		75.05%		76.12%
Covered Payroll	\$	781,814	\$	647,238	\$	630,200	\$	653,809	\$	591,797	\$	667,541	\$	677,155
	Ŷ	101,014	Ψ	011,200	Ψ	000,200	¥	000,000	Ψ	001,101	Ψ	001,071	Ψ	011,100
Net Pension Liability as a Percentage of the														
Covered Payroll		77.79%		145.52%		176.10%		172.69%		293.47%		242.24%		217.41%

Additional years will be added to this schedule annually until 10 years' data is presented.

CITY OF AVON PARK, FLORIDA REQUIRED SUPPLEMENTARY INFORMATION SCHEDULE OF CHANGES IN NET PENSION LIABILITY AND RELATED RATIOS FIREFIGHTERS' RETIREMENT SYSTEM (CONTINUED) LAST TEN MEASUREMENT PERIODS

Notes to Schedule:

Change of benefit terms:

For measurement date September 30, 2019, the benefit accrual rate has been increased from 2.00% to 3.16% per year for each year of credited service for all members hired after October 31, 2013.

For measurement date September 30, 2019, Chapter 2019-21, Laws of Florida was signed into effect grants certain disability benefits to firefighters participating in an employer-sponsored retirement plan. Effective July 1, 2019, "the retirement plan must consider the firefighter totally and permanently disabled due to the diagnosis of cancer or circumstances that arise out of the treatment of cancer."

Changes of assumptions:

For measurement date September 30, 2020, as mandated by Chapter 2015-157, *Laws of Florida*, the assumed rates of mortality were changed to the rates used in Milliman's July 1, 2019 FRS valuation for special risk employees.

For measurement date September 30, 2018, the amounts reported as changes to assumptions reflected the results October 19, 2018 experience study and included changes to the assumed salary increase rates, withdrawal rates, of the early and normal retirement rates and included a reduction in the assumed investment rate of return from 7.75% to 7.50%.

For measurement date September 30, 2016, as a result of Chapter 2015-157, Laws of Florida, the assumed rates of mortality were changed to the assumptions used by the FRS.

The inflation assumption rate was lowered from 3.00% to 2.50%, matching the long-term inflation assumption utilized by the Plan's investment consultant.

CITY OF AVON PARK, FLORIDA REQUIRED SUPPLEMENTARY INFORMATION SCHEDULE OF CITY CONTRIBUTIONS POLICE OFFICERS' RETIREMENT SYSTEM LAST TEN FISCAL YEARS

		Contributions In Relation to			Contributions
Year	Actuarially	the Actuarially	Contribution		as a Percentage
Ended	Determined	Determined	Excess	Covered	of Covered
September 30,	Contribution	Contribution	(Deficiency)	Payroll	Payroll
2021	\$ 122,172	\$ 185,853	\$ 63,681	N/A	N/A
2020	21,817	21,817	-	N/A	N/A
2019	18,170	18,170	-	29,846	60.88%
2018	34,253	34,253	-	83,181	41.18%
2017	35,124	35,124	-	148,690	23.62%
2016	75,649	80,147	4,498	181,491	44.16%
2015	139,880	143,433	3,553	152,797	93.87%
2014	178,966	181,390	2,424	157,429	115.22%

Additional years will be added to this schedule annually until 10 years data is presented.

Notes to Schedule

Actuarially determined contribution rates are calculated as of October 1, two years prior to the end of the fiscal year in which contributions are reported.

Valuation date - for September 30, 2021 contributions, the valuation date was as of October 1, 2019.

Actuarial Cost Method - the entry age normal actuarial cost method is used.

Asset valuation method - each year, the actuarial value of assets is brought forward utilizing the historical geometric four year average market value, net of fees.

Payroll growth - None.

Salary increases - N/A Closed Plan with no remaining active participants

Cost of living - 1.46% automatic lifetime COLA, beginning one year after the normal retirement.

Investment rate of return - 7.0% per year compounded annually, net of investment related expenses.

Retirement age - N/A Closed Plan with no remaining active participants

Termination rates - N/A Closed Plan with no remaining active participants

Disability rates - N/A Closed Plan with no remaining active participants

Mortality - No active lives: Closed Plan with no remaining active participants. Retiree lives are PubS.H-2010 (set forward one year). Beneficiary lives are PubG.H-2010 except male set back one year. Disabled lives are 80% PubG.H-2010 / 20% PubS.H-2010.

CITY OF AVON PARK, FLORIDA REQUIRED SUPPLEMENTARY INFORMATION SCHEDULE OF CITY CONTRIBUTIONS FIREFIGHTERS' RETIREMENT SYSTEM LAST TEN FISCAL YEARS

Year Ended September 30,	De	ctuarially etermined	In F the De	ntributions Relation to Actuarially etermined entribution	I	ntribution Excess eficiency)		Covered Payroll	Contributions as a Percentage of Covered Payroll
2021	\$	357,940	\$	329,917	\$	(28,023)	\$	898,859	36.70%
2020	Ψ	406.058	Ψ	384,110	Ψ	(21,948)	Ψ	781.814	49.13%
2019		445.653		483.725		38,072		647,238	74.74%
2018		367,525		370,264		2,739		630,200	58.75%
2017		406,640		410,236		3,596		653,809	62.75%
2016		400,417		409,757		9,340		591,797	69.24%
2015		406,922		449,177		42,255		749,322	59.94%
2014		379,179		379,179		-		677,155	56.00%

Additional years will be added to this schedule annually until 10 years data is presented.

Notes to Schedule

Actuarially determined contribution rates are calculated as of October 1, two years prior to the end of the fiscal year in which contributions are reported.

Valuation date - for September 30, 2021 contributions, the valuation date was as of October 1, 2019.

Actuarial Cost Method - the entry age normal actuarial cost method is used.

Asset valuation method - The actuarial value of the Plan assets are brought forward each year using the historical four-year geometric average of market value returns, net of fees.

Payroll growth - 0%

Cost of living - 3% automatic adjustment for five years for all retirees, excluding vested terminated members, beginning the first October 1 following the later of retirement age and 58.

Investment rate of return - 7.0% per year compounded annually, net of investment related expenses.

Retirement age - earlier of age 55 with 10 years of service, or age 52 with 25 years of service. Also, any member who has reached normal retirement is assumed to continue employment for one additional year.

Early retirement - 0% for each year of eligibility

Mortality rates were based on the RP-2000 mortality tables for active, inactive and disabled males or females, as appropriate, with adjustments for mortality improvements based on Scale BB, when applicable.

Retirement Age Table:

	% retiring duri	ng the year			% Becoming
(10 to 25 year	s of service)	(> 25 years	of service)		Disabled
Age	Rate	Age	Rate	Age	During the Year
55-56	50%	25-27	25%	20	0.03%
57+	100%	28	50%	25	0.03%
		29+	100%	30	0.04%
				35	0.05%
% Terminati	ng Service	Salary	Scale	40	0.07%
during th	ne year	Service	Rate	45	0.10%
Service	Rate	0 years	10.00%	50	0.18%
0-14 years	2.50%	1 years	10.00%	55	0.36%
15+ years	0.00%	2 years	7.00%	60	0.90%
•		3-19 years	4.50%		
		20+ years	4.00%		

CITY OF AVON PARK, FLORIDA REQUIRED SUPPLEMENTARY INFORMATION SCHEDULE OF THE CITY'S PROPORTIONATE SHARE OF THE NET PENSION LIABILITY -FLORIDA RETIREMENT SYSTEM PENSION PLAN ¹ LAST TEN MEASUREMENT PERIODS

		2021 2020		2020	2019			2018		2017		2016		2015
City's Proportion of the Net Pension Liability	0.	003422592%	0	.000034226%	C	0.002991289%	(0.002506030%	(0.002295989%	0	0.002149501%	0	.001058703%
City's Proportionate Share of the Net Pension Liability	\$	227,584	\$	1,483,402	\$	1,030,158	\$	754,829	\$	679,138	\$	542,751	\$	136,746
City's Covered Payroll	\$	1,687,920	\$	1,649,220	\$	1,397,628	\$	1,243,830	\$	1,028,400	\$	927,819	\$	360,509
City's Proportionate Share of the Net Pension Liability (Asset) as a Percentage of its Covered Payroll		13.48%		89.95%		92.71%		60.69%		66.04%		58.50%		37.93%
Pension Liability		96.40%		78.85%		82.61%		84.26%		83.89%		84.88%		92.00%

* The amounts presented for each fiscal year were determined as of June 30.

¹ Note: Information is required to be presented for 10 years. However, until a full 10-year trend is compiled, the City will present information for only those years for which information is available.

CITY OF AVON PARK, FLORIDA REQUIRED SUPPLEMENTARY INFORMATION SCHEDULE OF THE CITY'S CONTRIBUTIONS -FLORIDA RETIREMENT SYSTEM PENSION PLAN¹ LAST TEN FISCAL YEARS

	 2021	 2020	 2019	 2018	 2017	 2016	 2015
Contractually Required Contribution Contributions in Relation to the Contractually	\$ 118,618	\$ 103,695	\$ 111,507	\$ 74,795	\$ 61,407	\$ 58,491	\$ 34,552
Required Contribution	(118,618)	 (103,695)	 (111,507)	(74,795)	 (61,407)	 (58,491)	 (34,552)
Contribution Deficiency (Excess)	\$ -	\$ -	\$ -	\$ -	\$ -	\$ -	\$ -
City's Covered Payroll Contributions as a Percentage of Covered Payroll	\$ 1,669,166 7.11%	\$ 1,641,970 6.32%	\$ 1,469,769 7.59%	\$ 1,311,165 5.70%	\$ 1,062,216 5.78%	\$ 1,013,067 5.77%	\$ 518,601 6.66%

* The amounts presented for each fiscal year were determined as of September 30.

¹ Note: Information is required to be presented for 10 years. However, until a full 10-year trend is compiled,

the City will present information for only those years for which information is available.

CITY OF AVON PARK, FLORIDA REQUIRED SUPPLEMENTARY INFORMATION SCHEDULE OF CITY'S PROPORTIONATE SHARE OF THE NET PENSION LIABILITY -HEALTH INSURANCE SUBSIDY PENSION PLAN¹ LAST TEN MEASUREMENT PERIODS

		2021		2020		2019 2018		2017		2016		2015		
City's Proportion of the Net Pension Liability	0.	004747100%	0	.004735876%	(0.004172300%	C	0.003808200%	(0.003207676%	C).003005484%	0	.001178455%
City's Proportionate Share of the Net Pension Liability	\$	582,308	\$	578,243	\$	466,839	\$	403,064	\$	342,980	\$	350,277	\$	120,184
City's Covered Payroll	\$	1,687,920	\$	1,649,220	\$	1,397,628	\$	1,243,830	\$	1,028,400	\$	927,819	\$	360,509
City's Proportionate Share of the Net Pension Liability (Asset) as a Percentage of its Covered Payroll		34.50%		35.06%		33.40%		32.41%		33.35%		37.75%		33.34%
Pension Liability		3.56%		3.00%		2.63%		2.15%		1.64%		0.97%		0.50%

* The amounts presented for each fiscal year were determined as of June 30.

¹ Note: Information is required to be presented for 10 years. However, until a full 10-year trend is compiled, the City will present information for only those years for which information is available.

CITY OF AVON PARK, FLORIDA REQUIRED SUPPLEMENTARY INFORMATION SCHEDULE OF THE CITY'S CONTRIBUTIONS -HEALTH INSURANCE SUBSIDY PENSION PLAN¹ LAST TEN FISCAL YEARS

	 2021	 2020	 2019	 2018	 2017	 2016	 2015
Contractually Required Contribution Contributions in Relation to the Contractually	\$ 27,685	\$ 27,262	\$ 24,402	\$ 21,771	\$ 17,531	\$ 16,820	\$ 7,312
Required Contribution	 (27,685)	 (27,262)	 (24,402)	 (21,771)	(17,531)	 (16,820)	 (7,312)
Contribution Deficiency (Excess)	\$ -	\$ -	\$ -	\$ -	\$ -	\$ -	\$ -
City's Covered Payroll Contributions as a Percentage of Covered Payroll	\$ 1,669,166 1.66%	\$ 1,641,970 1.66%	\$ 1,469,769 1.66%	\$ 1,311,165 1.66%	\$ 1,062,216 1.65%	\$ 1,013,067 1.66%	\$ 518,601 1.41%

* The amounts presented for each fiscal year were determined as of September 30.

¹ Note: Information is required to be presented for 10 years. However, until a full 10-year trend is compiled,

the City will present information for only those years for which information is available.

CITY OF AVON PARK, FLORIDA COMBINING SCHEDULE OF REVENUES, EXPENDITURES, AND CHANGES IN FUND BALANCES – CRA FUNDS YEAR ENDED SEPTEMBER 30, 2021

	Rede Age	mmunity evelopment ncy - Main eet Fund	Rede Ager	mmunity evelopment ncy - South de Fund	Rede Aç	mmunity evelopment gency - port Fund		Total CRA Funds
REVENUES								
Tax Increment Revenues:								
Highlands County	\$	213,693	\$	67,861	\$	20,514	\$	302,068
Total Revenues		213,693		67,861		20,514		302,068
EXPENDITURES Current:								
Economic Environment:								
Professional Services		1,175		1,000		1,000		3,175
Other Expenditures		198		140		140		478
Grants and Subsidies		39,907		-		-		39,907
Total Expenditures		41,280		1,140		1,140		43,560
EXCESS (DEFICIENCY) OF REVENUES OVER (UNDER) EXPENDITURES		172,413		66,721		19,374		258,508
OTHER FINANCING SOURCES								
Transfer - TIF Revenue from the City		24,993		7,936		2,399		35,328
Total Other Financing Sources		24,993		7,936		2,399		35,328
NET CHANGE IN FUND BALANCE		197,406		74,657		21,773		293,836
Fund Balances - Beginning of Year		574,294		139,390		147,321		861,005
FUND BALANCE - END OF YEAR	\$	771,700	\$	214,047	\$	169,094	\$	1,154,841

CITY OF AVON PARK, FLORIDA SCHEDULE OF REVENUES, EXPENDITURES, AND CHANGES IN FUND BALANCE – BUDGET AND ACTUAL CDBG FUND SEPTEMBER 30, 2021

	 Budgetec	l Amo	ounts			iance with al Budget
	 Driginal		Final	Actual	-	Positive legative)
REVENUES Intergovernmental	\$ 50,000	\$	50,000	\$ -	\$	(50,000)
EXPENDITURES Economic Environment	 50,000		50,000	 44,375		5,625
NET CHANGE IN FUND BALANCE (DEFICIT)	-		-	(44,375)		(44,375)
Fund Balances (Deficit) - Beginning of Year	 			 (13,582)		(13,582)
FUND BALANCE (DEFICIT) - END OF YEAR	\$ 	\$		\$ (57,957)	\$	(57,957)

CITY OF AVON PARK, FLORIDA COMBINING STATEMENT OF FIDUCIARY NET POSITION PENSION TRUST FUNDS SEPTEMBER 30, 2021

ASSETS	Police Of Retirem Syste		ent Retirement		Total Pension Trust Funds	
Cash and Cash Equivalents Receivables: Contribution Receivable:	\$	89,591	\$	143,900	\$	233,491
Plan Members		-		3,402		3,402
Accrued Income		5,016		7,969		12,985
Total Receivables		5,016		11,371		16,387
Prepaid Benefit Payments		39,715		33,579		73,294
Investments, at Fair Market Value:						
Multi-Sector Fixed Income Mutual Funds		-		364,306		364,306
Fixed Income Mutual Funds		2,280,120		-		2,280,120
U.S. Government and Agencies		-		1,147,198		1,147,198
Corporate and Foreign Bonds		-		397,704		397,704
Equity Securities and Mutual Funds		4,292,054		5,816,112		10,108,166
Real Estate Investment Fund		545,016		549,508		1,094,524
Total Investments		7,117,190		8,274,828		15,392,018
Total Assets		7,251,512		8,463,678		15,715,190
LIABILITIES						
Accounts Payable		15,395		8,539		23,934
Total Liabilities		15,395		8,539		23,934
Net Position Restricted for Pensions	\$	7,236,117	\$	8,455,139	\$	15,691,256

CITY OF AVON PARK, FLORIDA COMBINING STATEMENT OF CHANGES IN FIDUCIARY NET POSITION PENSION TRUST FUNDS SEPTEMBER 30, 2021

	Police Officers' Retirement System		Firefighters' Retirement System		Total Pension Trust Funds	
ADDITIONS						
Contributions:						
City	\$	111,697	\$	288,069	\$	399,766
Plan Members		74,156		44,943		119,099
State of Florida		-		41,848		41,848
Total Contributions		185,853		374,860		560,713
Investment Income		1,283,990		1,529,104		2,813,094
Less Investment Expenses:						
Investment Management Fees		10,937		10,350		21,287
Custodial Fees		3,769		3,591		7,360
Performance Evaluation Fees		17,000		21,250		38,250
Total Investment Expenses		31,706		35,191		66,897
Net Investment Income		1,252,284		1,493,913		2,746,197
Total Additions		1,438,137		1,868,773		3,306,910
DEDUCTIONS						
Administrative Expenses		56,048		74,778		130,826
Payments to Retirees and Participants		571,271		401,617		972,888
Total Deductions		627,319		476,395		1,103,714
NET INCREASE IN NET POSITION		810,818		1,392,378		2,203,196
Net Position Restricted for Pensions - Beginning of Year		6,425,299		7,062,761		13,488,060
NET POSITION RESTRICTED FOR PENSION - END OF YEAR	\$	7,236,117	\$	8,455,139	\$	15,691,256



CliftonLarsonAllen LLP CLAconnect.com

INDEPENDENT AUDITORS' REPORT ON INTERNAL CONTROL OVER FINANCIAL REPORTING AND ON COMPLIANCE AND OTHER MATTERS BASED ON AN AUDIT OF FINANCIAL STATEMENTS PERFORMED IN ACCORDANCE WITH GOVERNMENT AUDITING STANDARDS

Honorable Mayor and Members of the City Council City of Avon Park, Florida

We have audited, in accordance with the auditing standards generally accepted in the United States of America and the standards applicable to financial audits contained in *Government Auditing Standards* issued by the Comptroller General of the United States, the financial statements of the governmental activities, the business-type activities, each major fund, and the aggregate remaining fund information of the City of Avon Park, Florida (the City), as of and for the year ended September 30, 2021, and the related notes to the financial statements, which collectively comprise the City's basic financial statements, and have issued our report thereon dated September 7, 2022. Our report includes a reference to other auditors who audited the financial statements. The financial statements of the Police Officers' pension trust fund were not audited in accordance with *Government Auditing Standards*, and accordingly, this report does not include reporting on internal control over financial reporting or compliance and other matters associated with the Police Officers' pension trust fund or that are reported on separately by those auditors who audited the financial statements of the pension trust fund or that are reported on separately by those auditors who audited the financial statements of the pension trust fund or that are reported on separately by those auditors who audited the financial statements of the pension trust fund or that are reported on separately by those auditors who audited the financial statements of the pension trust fund or that are reported on separately by those auditors who audited the financial statements of the pension trust funds.

Internal Control Over Financial Reporting

In planning and performing our audit of the financial statements, we considered the City's internal control over financial reporting (internal control) as a basis for designing audit procedures that are appropriate in the circumstances for the purpose of expressing our opinions on the financial statements, but not for the purpose of expressing an opinion on the effectiveness of the City's internal control. Accordingly, we do not express an opinion on the effectiveness of the City's internal control.

A *deficiency* in internal control exists when the design or operation of a control does not allow management or employees, in the normal course of performing their assigned functions, to prevent, or detect and correct, misstatements on a timely basis. A *material weakness* is a deficiency, or a combination of deficiencies, in internal control, such that there is a reasonable possibility that a material misstatement of the City's financial statements will not be prevented, or detected and corrected on a timely basis. A *significant deficiency* is a deficiency, or a combination of deficiencies, in internal control weakness, yet important enough to merit attention by those charged with governance.

Our consideration of internal control was for the limited purpose described in the first paragraph of this section and was not designed to identify all deficiencies in internal control that might be material weaknesses or significant deficiencies and therefore, material weaknesses or significant deficiencies may exist that have not been identified. We did identify deficiencies in internal control, described in the accompanying schedule of findings and responses as items 2021-001 and 2021-002, that we considered to be material weaknesses.

Compliance and Other Matters

As part of obtaining reasonable assurance about whether the City's financial statements are free from material misstatement, we performed tests of its compliance with certain provisions of laws, regulations, contracts, and grant agreements, noncompliance with which could have a direct and material effect on the financial statements. However, providing an opinion on compliance with those provisions was not an objective of our audit, and accordingly, we do not express such an opinion. The results of our tests disclosed no instances of noncompliance or other matters that are required to be reported under *Government Auditing Standards*.

City of Avon Park, Florida's Response to Findings

The City's response to the finding identified in our audit is described in the accompanying schedule of findings and questioned costs. The City's response was not subjected to the auditing procedures applied in the audit of the financial statements and, accordingly, we express no opinion on it.

Purpose of this Report

The purpose of this report is solely to describe the scope of our testing of internal control and compliance and the results of that testing, and not to provide an opinion on the effectiveness of the entity's internal control or on compliance. This report is an integral part of an audit performed in accordance with *Government Auditing Standards* in considering the City's internal control and compliance. Accordingly, this communication is not suitable for any other purpose.

Clifton Larson Allen LLP

CliftonLarsonAllen LLP

Sebring, Florida September 7, 2022



MANAGEMENT LETTER

Honorable Mayor and Members of the City Council City of Avon Park, Florida

Report on the Financial Statements

We have audited the financial statements of the City of Avon Park, Florida (the City), as of and for the fiscal year ended September 30, 2021, and have issued our report thereon dated September 7, 2022.

Auditors' Responsibility

We conducted our audit in accordance with auditing standards generally accepted in the United States of America; the standards applicable to financial audits contained in *Government Auditing Standards,* issued by the Comptroller General of the United States, and Chapter 10.550, Rules of the Auditor General.

Other Reporting Requirements

We have issued our Independent Auditors' Report on Internal Control Over Financial Reporting and on Compliance and Other Matters Based on an Audit of Financial Statements Performed in Accordance with *Government Auditing Standards*, and Independent Accountants' Report on an examination conducted in accordance with AICPA Professional Standards, AT-C Section 315, regarding compliance requirements in accordance with Chapter 10.550, Rules of the Auditor General. Disclosures in those reports and schedule, which are dated September 7, 2022, should be considered in conjunction with this management letter.

Prior Audit Findings

Section 10.554(1)(i)1., Rules of the Auditor General, requires that we determine whether or not corrective actions have been taken to address findings and recommendations made in the preceding financial audit report. Corrective actions have been taken to address findings and recommendations made in the preceding financial audit report, except as identified in the schedule of findings and responses section below.

Official Title and Legal Authority

Section 10.554(1)(i)4., Rules of the Auditor General, requires that the name or official title and legal authority for the primary government and each component unit of the reporting entity be disclosed in this management letter, unless disclosed in the notes to the financial statements. See Note 1 to the financial statements.

Financial Condition and Management

Sections 10.554(1)(i)5.a. and 10.556(7), Rules of the Auditor General, require us to apply appropriate procedures and communicate the results of our determination as to whether or not the City has met one or more of the conditions described in Section 218.503(1), Florida Statutes, and to identify the specific condition(s) met. In connection with our audit, we determined that the City did not meet any of the conditions described in Section 218.503(1), Florida Statutes.

Pursuant to Section 10.554(1)(i)5.b. and 10.556(8), Rules of the Auditor General, we applied financial condition assessment procedures for the City. It is management's responsibility to monitor the City's financial condition, and our financial condition assessment was based in part on representations made by management and the review of financial information provided by the same.

Section 10.554(1)(i)2., Rules of the Auditor General, requires that we communicate any recommendations to improve financial management. See item 2021-003 in the accompanying schedule of findings and responses.

Special District Component Units

Section 10.554(1)(i)5.c, Rules of the Auditor General, requires, if appropriate, that we communicate the failure of a special district that is a component unit of a county, municipality, or special district, to provide the financial information necessary for proper reporting of the component unit within the audited financial statements of the county, municipality, or special district in accordance with Section 218.39(3)(b), Florida Statutes. In connection with our audit, we did not note any special district component units that failed to provide the necessary information for proper reporting in accordance with Section 218.39(3)(b), Florida Statutes. As required by Section 218.39(3)(c), Florida Statutes, and Section 10.554(1)(i)6, Rules of the Auditor General, the Community Redevelopment Agency of the City of Avon Park reported their required information in their audit report.

Additional Matters

Section 10.554(1)(i)3., Rules of the Auditor General, requires us to communicate noncompliance with provisions of contracts or grant agreements, or abuse, that have occurred, or are likely to have occurred, that have an effect on the financial statements that is less than material but which warrants the attention of those charged with governance. In connection with our audit, we did not note any such findings.

Purpose of this Letter

Our management letter is intended solely for the information and use of the Legislative Auditing Committee, members of the Florida Senate and the Florida House of Representatives, the Florida Auditor General, Federal and other granting agencies, City Council, and applicable management, and is not intended to be and should not be used by anyone other than these specified parties.

Clifton Larson Allen LLP

CliftonLarsonAllen LLP

Sebring, Florida September 7, 2022

CITY OF AVON PARK, FLORIDA SCHEDULE OF FINDINGS AND RESPONSES YEAR ENDED SEPTEMBER 30, 2021

STATUS OF PRIOR YEAR FINDINGS

	Cur	rent Year St	atus	Current	2019-2020	2018-2019
Prior Year Findings		Partially	Not	Year	Year	Year
	Cleared	Cleared	Cleared	Finding #	Finding #	Finding #
Timeliness of Financial Statement Reporting			Х	2021-001	2020-001	2019-002

CURRENT YEAR FINDINGS AND RECOMMENDATIONS

2021–001 – Timeliness of Financial Statement Reporting

Type of Finding:

• Material Weakness in Internal Control over Financial Reporting

Condition: Delays preparing a complete trial balance and supporting schedules resulted in delays in preparing the City's annual financial statements.

Criteria or specific requirement: City management is responsible for establishing and maintaining internal controls over the financial statement close and reporting processes.

Effect: The City has not complied with Sections 218.32 and 218.39, Florida Statutes, which require that Florida local governments complete an annual audit and submit a financial report no later than nine months after the end of the fiscal year.

Cause: The City experienced extensive turnover in management positions, which caused delays in completing the documents necessary to prepare the financial statements and complete the audit.

Repeat Finding: The finding is a repeat of a finding in the two immediately prior years. Prior year finding numbers were 2020-001 and 2019-002.

Recommendation: The City should ensure that sufficient internal and external resources are in place to complete the year end closing process and preparation for the audit.

Views of responsible officials and planned corrective actions: This finding is a repeat finding from 2020, meaning the auditors assert that corrective actions have not been taken to address the recommendations made in the preceding year's auditor reports. We do not feel this is accurate. The 2020 recommendation is recreated below:

The City should ensure that sufficient internal and external resources are in place to complete the year end closing process and preparation for the audit.

CITY OF AVON PARK, FLORIDA SCHEDULE OF FINDINGS AND RESPONSES YEAR ENDED SEPTEMBER 30, 2021

CURRENT YEAR FINDINGS AND RECOMMENDATIONS (CONTINUED)

2021–001 – Timeliness of Financial Statement Reporting (continued)

Since the 2020 recommendation was made, the City has hired a skilled, knowledgeable, and experienced finance director to oversee the financial reporting process of the City and has hired an external financial reporting consultant who is an expert in governmental accounting and auditing to assist the City with the year-end closing process and to help prepare for the audit. The City finance director and other City staff worked with the consulting financial reporting officer to complete the year-end closing, draft financial statement preparation and completion of supporting audit documentation and the transmittal of this data to the auditors on May 13, 2022. The audit was completed over 100 days later and resulted in few audit adjustments which is evidence the data provided was generally reasonable and fairly presented. We feel the City has fully addressed the auditor's prior year recommendation in this area.

We acknowledge that the audit was not completed within the prescribed 9-month timeframe as required by Section 218.39, Florida Statutes but feel the auditors share in responsibility for this noncompliance.

We plan on having the September 30, 2022 fiscal year closed and supporting documentation prepared and submitted to the auditors by March 31, 2023 and the auditors have assured us that, barring unforeseen events and timely completion of the pension plan audits, they can complete the audit by the prescribed deadline of June 30, 2023.

CITY OF AVON PARK, FLORIDA SCHEDULE OF FINDINGS AND RESPONSES (CONTINUED) YEAR ENDED SEPTEMBER 30, 2021

CURRENT YEAR FINDINGS AND RECOMMENDATIONS (CONTINUED)

2021–002 – Timeliness of Reconciliations

Type of Finding:

Material Weakness in Internal Control over Financial Reporting

Condition: Reconciliations of account balances and information used to derive financial statement balances, including bank reconciliations, should be prepared and reviewed in a timely manner.

Criteria or specific requirement: City management is responsible for establishing and maintaining internal control over account balances. Timely preparation and review of account reconciliations is key to maintaining adequate internal control over account and financial statement balances.

Effect: Not preparing and reviewing the reconciliations on a timely basis could result in undetected errors, including misstatements of cash or other general ledger accounts.

Cause: The City experienced turnover in management positions, which caused delays in preparing and reviewing bank reconciliations.

Repeat Finding: This finding was not reported in the prior year.

Recommendation: The City should ensure that sufficient internal and external resources are in place to prepare and review monthly account reconciliations.

Views of responsible officials and planned corrective actions: We acknowledge the importance of timely preparation and review of account reconciliations, which is why the Finance Director has created a formal bank reconciliation template which had not been completed in the past. These bank reconciliations will be reviewed by City Staff or the financial reporting consultant once completed.

CITY OF AVON PARK, FLORIDA SCHEDULE OF FINDINGS AND RESPONSES (CONTINUED) YEAR ENDED SEPTEMBER 30, 2021

CURRENT YEAR FINDINGS AND RECOMMENDATIONS (CONTINUED)

2021-003 - Budget

Type of Finding:

- State Compliance
- Internal Control over Compliance

Condition: For the year ended September 30, 2021, the General Fund's community center department exceeded its final budget.

Criteria or specific requirement: Section 166.241, Florida Statutes, sets forth the requirements for the City's budget. The City's budget policy states that the legal level of budgetary control is at the department level.

Effect: The General Fund community center department reported expenditures in excess of the department's final budget.

Cause: Expenditures exceeded budget due to not adjusting the budget to account for additional operating costs that were incurred during the year.

Repeat Finding: This finding was not reported in the prior year.

Recommendation: Budgets should be monitored at the department level, and budget amendments should be requested before expenditures are incurred in excess of the department's budget.

Views of responsible officials and planned corrective actions: We acknowledge the second smallest department in the general fund (0.5% of total general fund budgeted expenditures) expended \$458 more than the amount budgeted and agree with the auditors that this is not material, but to maintain compliance with the municipal budgeting requirements of Section 166.241, Florida Statutes, we plan on monitoring expenditures at the department level and if actual expenditures are projected to exceed the budgeted appropriations, a budget amendment will be prepared for Council action.



INDEPENDENT ACCOUNTANTS' REPORT

Honorable Mayor and Members of the City Council City of Avon Park, Florida

We have examined the City of Avon Park, Florida's (City) compliance with Section 218.415, Florida Statutes, regarding the investment of public funds during the year ended September 30, 2021. Management of the City is responsible for the City's compliance with the specified requirements. Our responsibility is to express an opinion on the City's compliance with the specified requirements based on our examination.

Our examination was conducted in accordance with attestation standards established by the American Institute of Certified Public Accountants. Those standards require that we plan and perform the examination to obtain reasonable assurance about whether the City complied, in all material respects, with the specified requirements referenced above. An examination involves performing procedures to obtain evidence about whether the City complied with the specified requirements. The nature, timing, and extent of the procedures selected depend on our judgment, including an assessment of the risks of material noncompliance, whether due to fraud or error. We believe that the evidence we obtained is sufficient and appropriate to provide a reasonable basis for our opinion.

We are required to be independent and to meet our ethical responsibilities in accordance with relevant ethical requirements relating to the engagement.

Our examination does not provide a legal determination on the City's compliance with specified requirements.

In our opinion, the City complied, in all material respects, with Section 218.415, Florida Statutes, regarding the investment of public funds during the year ended September 30, 2021.

This report is intended solely for the information and use of the City and the Auditor General, State of Florida, and is not intended to be, and should not be, used by anyone other than these specified parties.

Clifton Larson Allen LLP

CliftonLarsonAllen LLP

Sebring, Florida September 7, 2022 CLA (CliftonLarsonAllen LLP) is an independent network member of CLA Global. See <u>CLAglobal.com/disclaimer</u>.