REPORT NO. 2011-167 MARCH 2011

STATE OF FLORIDA

COMPLIANCE AND INTERNAL CONTROLS OVER FINANCIAL REPORTING AND FEDERAL AWARDS

In Accordance With OMB Circular A-133

For the Fiscal Year Ended June 30, 2010





The Auditor General conducts audits of governmental entities to provide the Legislature, Florida's citizens, public entity management, and other stakeholders unbiased, timely, and relevant information for use in promoting government accountability and stewardship and improving government operations.

Inquiries regarding financial statement-related findings should be addressed directly to Kathryn Walker, CPA, Audit Manager, by e-mail at <u>kathrynwalker@aud.state.fl.us</u> or by telephone at (850) 487-9085. Inquiries regarding Federal awards findings for State universities or colleges should be addressed directly to James R. Stultz, CPA, Audit Manager, by e-mail at <u>jimstultz@aud.state.fl.us</u>, or by telephone at (850) 922-2263. Please address all other inquiries regarding this report to Lisa A. Norman, CPA, Audit Manager, by e-mail at <u>lisanorman@aud.state.fl.us</u> or by telephone at (850) 487-9143.

This report and other audit reports prepared by the Auditor General can be obtained on our Web site at <u>www.myflorida.com/audgen</u>; by telephone at (850) 487-9175; or by mail at G74 Claude Pepper Building, 111 West Madison Street, Tallahassee, Florida 32399-1450.

PAGE

STATE OF FLORIDA COMPLIANCE AND INTERNAL CONTROLS OVER FINANCIAL REPORTING AND FEDERAL AWARDS

TABLE OF CONTENTS

	NO.
EXECUTIVE SUMMARY	i
INDEPENDENT AUDITOR'S REPORT ON INTERNAL CONTROL OVER FINANCIAL	
REPORTING AND ON COMPLIANCE AND OTHER MATTERS BASED ON AN AUDIT	
OF FINANCIAL STATEMENTS PERFORMED IN ACCORDANCE WITH GOVERNMENT	
AUDITING STANDARDS	1
INDEPENDENT AUDITOR'S REPORT ON COMPLIANCE WITH REQUIREMENTS	
THAT COULD HAVE A DIRECT AND MATERIAL EFFECT ON EACH MAJOR	
PROGRAM AND ON INTERNAL CONTROL OVER COMPLIANCE IN ACCORDANCE	
WITH OMB CIRCULAR A-133	3
INDEPENDENT AUDITOR'S REPORT ON SUPPLEMENTARY INFORMATION	7
SCHEDULE OF FINDINGS AND QUESTIONED COSTS	
SUMMARY OF AUDIT RESULTS	9
LISTING OF MAJOR PROGRAMS	10
FINANCIAL STATEMENTS FINDINGS	11
FEDERAL FINDINGS AND QUESTIONED COSTS	31
SCHEDULE OF EXPENDITURES OF FEDERAL AWARDS	247
EXHIBIT AND INDEXES	
OTHER REPORTS	421
INDEX OF FINDINGS BY STATE AGENCY	423
INDEX OF FEDERAL FINDINGS BY STATE UNIVERSITIES, COLLEGES, AND COMMUNITY	
Colleges	425
INDEX OF FEDERAL FINDINGS BY FEDERAL AGENCY AND COMPLIANCE REQUIREMENT	427

EXECUTIVE SUMMARY

SUMMARY OF INDEPENDENT AUDITOR'S REPORT ON FINANCIAL STATEMENTS

The State of Florida's basic financial statements, as of and for the fiscal year ended June 30, 2010, were fairly presented in all material respects, in accordance with accounting principles generally accepted in the United States. Our report is included in the Florida Comprehensive Annual Financial Report for fiscal year ended June 30, 2010, issued by the Chief Financial Officer.

SUMMARY OF INDEPENDENT AUDITOR'S REPORT ON INTERNAL CONTROL OVER FINANCIAL REPORTING AND ON COMPLIANCE AND OTHER MATTERS BASED ON AN AUDIT OF THE FINANCIAL STATEMENTS PERFORMED IN ACCORDANCE WITH GOVERNMENT AUDITING STANDARDS

Internal Control Over Financial Reporting

We noted the following matters involving the internal control over financial reporting and its operation to be significant deficiencies:

- The Agency for Health Care Administration did not record a receivable and deferred revenue to represent its claim on Federal financial resources related to incurred but not reported (IBNR) Medicaid claims liabilities. (Finding No. FS 10-001)
- For receivable and related financial statement accounts, we found that the Agency for Health Care Administration did not properly accrue revenues in accordance with generally accepted accounting principles. (Finding No. FS 10-002)
- The Department of Financial Services made an error in estimating the portion of escheat collections received that is expected to be reclaimed and paid. This error lead to overstated assets and deductions in the Unclaimed Property Trust Fund and understated liabilities and revenues in the Public Education fund. (Finding No. FS 10-003)
- For accounts payable and related accounts, the Agency for Health Care Administration did not follow established fiscal year-end procedures to accrue expenditure amounts in accordance with generally accepted accounting principles. (Finding No. FS 10-004)
- For accounts payable and accrued liability accounts, the Agency for Workforce Innovation did not correctly record amounts due related to benefit payments. Additionally, the Agency for Workforce Innovation did not properly record a receivable to represent its claim on Federal financial resources for the payment of the Federally-funded portion of unemployment benefit payments. (Finding No. FS 10-005)
- The Department of Financial Services, Statewide Financial Reporting Section did not record all financial statement transactions for the State Treasury External Investment Trust Fund. (Finding No. FS 10-006)

We consider the significant deficiencies described above relating to finding Nos. FS 10-001 through FS 10-006 to be material weaknesses.

We noted additional matters that were reported to management but that we did not consider to be significant deficiencies or material weaknesses.

- For accounts payable and accrued liabilities, the Department of Environmental Protection did not accrue expenditures in accordance with generally accepted accounting principles. (Finding No. FS 10-007)
- The Departments of Management Services and Corrections did not properly record the assets and liabilities resulting from the issuance of certificates of participation. Although responsible for the resulting debt, the Department of Management Services did not record any entries in its records related to the issuance of the certificates of participation. (Finding No. FS 10-008)

- The Department of Financial Services did not have sufficient procedures or did not completely follow established procedures to ensure that adjustments made to the financial statements had the intended results and that a reserve account was properly established. (Finding No. FS 10-009)
- The Department of Financial Services did not adequately review the data presented on the Schedule of Expenditures of Federal Awards (SEFA) and Notes to the SEFA to ensure accuracy and completeness. (Finding No. FS 10-010)
- The Department of Children and Family Services did not follow written procedures related to the steps required to complete the Schedule of Expenditures of Federal Awards. (Finding No. FS 10-011)

Compliance

The results of our audit of the State's basic financial statements disclosed no instances of noncompliance that are required to be reported by *Government Auditing Standards*.

SUMMARY OF INDEPENDENT AUDITOR'S REPORT ON COMPLIANCE WITH REQUIREMENTS APPLICABLE TO EACH MAJOR PROGRAM AND ON INTERNAL CONTROL OVER COMPLIANCE IN ACCORDANCE WITH OMB CIRCULAR A-133

State agencies, universities, colleges, and community colleges administered approximately 650 Federal awards programs or program clusters during the 2009-10 fiscal year. Expenditures for the 38 major programs totaled \$39.4 billion, or approximately 98 percent of the total expenditures of \$40.4 billion, as reported on the supplementary Schedule of Expenditures of Federal Awards.

Compliance requirements for major programs are identified pursuant to the OMB *Circular A-133 Compliance Supplement*. Types of compliance requirements include: Activities Allowed or Unallowed; Allowable Costs/Cost Principles; Cash Management; Davis-Bacon Act; Eligibility; Equipment and Real Property Management; Matching, Level of Effort, Earmarking; Period of Availability of Federal Awards; Procurement and Suspension and Debarment; Program Income; Real Property Acquisition/Relocation Assistance; Reporting; Subrecipient Monitoring; and Special Tests and Provisions.

Compliance

The State of Florida complied, in all material respects, with the compliance requirements applicable to each of its major Federal awards programs, except as described in the following instances, which resulted in opinion qualifications:

- The Department of Environmental Protection did not provide for and submit an annual audit required by grant agreements for the Capitalization Grants for Drinking Water State Revolving Funds. (Finding No. FA 10-015)
- The Department of Education did not meet maintenance of effort requirements for the Special Education Cluster or the State Fiscal Stabilization Fund - Education State Grants, Recovery Act. (Finding Nos. FA 10-026 and FA 10-034)
- The Department of Education was continuing to negotiate an agreement on its time distribution system and, as a result, the Department did not maintain appropriate records to support salaries and benefits charged to the Vocational Rehabilitation Cluster. (Finding No. FA 10-029)
- The Department of Children and Family Services did not timely impose child support sanctions on clients who were receiving benefits under the TANF (Temporary Assistance for Needy Families) Cluster. (Finding No. FA 10-042)
- The Department of Revenue did not timely establish support obligations or commence proceedings to establish support obligations and, if necessary, paternity. Additionally, for interstate cases, the Department of Revenue did not provide required child support services within specified time frames. (Finding Nos. FA 10-044 and FA 10-045)

- The Department of Children and Family Services did not document, in a significant number of instances, the eligibility of clients to receive benefits under the Medicaid Cluster. Additionally, data exchange processes were not timely performed. (Finding No. FA 10-064)
- Agency for Health Care Administration procedures did not reasonably ensure that current provider agreements were in effect for Medicaid providers receiving payments. (Finding No. FA 10-067)
- The Department of Children and Family Services did not meet maintenance of effort requirements for the Block Grants for Community Mental Health Services and the Block Grants for the Prevention and Treatment of Substance Abuse Programs. (Finding Nos. FA 10-071 and FA 10-072)
- The Division of Emergency Management's final inspections and project closeout procedures did not provide an adequate and timely accounting of eligible costs for completed large projects. Additionally, Division of Emergency Management records were inaccurate and incomplete. (Finding No. FA 10-079)

The results of our audit also disclosed other instances of noncompliance pertaining to programs administered by various State agencies, universities, colleges, and community colleges as described in the SCHEDULE OF FINDINGS AND QUESTIONED COSTS. Some of the instances of noncompliance resulted in questioned costs subject to disallowance by the grantor agency.

Internal Control Over Compliance

We noted numerous matters at various State agencies, universities, colleges, and community colleges involving internal control over compliance and its operation that we considered to be significant deficiencies. Significant deficiencies are described in the SCHEDULE OF FINDINGS AND QUESTIONED COSTS and pertained to several compliance requirements. The following significant deficiencies were considered material weaknesses:

- The Department of Health did not always maintain records to support salaries and benefits charged to the Public Health Emergency Preparedness Program. Additionally, various methodologies used by county health departments to allocate salaries resulted in overcharges to the Program. (Finding No. FA 10-039)
- The instances described in the previous paragraphs on compliance for Vocational Rehabilitation Cluster (Finding No. FA 10-029); Child Support Enforcement (Finding Nos. FA 10-044 and FA 10-045); Medicaid Cluster (Finding Nos. 10-064 and FA 10-067); Block Grants for Community Mental Health Services (Finding No. FA 10-071); Block Grants for the Prevention and Treatment of Substance Abuse (Finding No. FA 10-072); and Disaster Grants - Public Assistance (Presidentially Declared Disasters) (Finding No. FA 10-079) also involved material weaknesses in internal control.

SUMMARY OF INDEPENDENT AUDITOR'S REPORT ON SUPPLEMENTARY INFORMATION

The State's supplementary Schedule of Expenditures of Federal Awards (SEFA) is presented for purposes of additional analysis as required by OMB Circular A-133 and is not a required part of the State's basic financial statements. The State's SEFA does not include the State's blended component units, Workforce Florida, Inc., and Scripps Florida Funding Corporation; discretely presented component units of the State's universities, colleges, and community colleges; or discretely presented component units other than the State's universities, colleges, and community colleges. Information on the SEFA is fairly stated, in all material respects, in relation to the basic financial statements taken as a whole.

AMERICAN RECOVERY AND REINVESTMENT ACT OF 2009 (ARRA)

During the 2009-10 fiscal year, the State of Florida received and expended over \$8.2 billion in Federal funding provided pursuant to the ARRA. The United States Congress mandated additional reporting and transparency requirements to be met by recipients of ARRA funds, and the Federal Single Audit has been identified as one of the tools that will be used to measure the degree of stewardship and accountability provided by the states for moneys provided under ARRA. Expenditures of ARRA funds are separately identified on the supplementary Schedule of Expenditures of Federal Awards. Programs that included

ARRA funds, and for which findings are disclosed in the SCHEDULE OF FINDINGS AND QUESTIONED COSTS, are distinctively identified in the INDEX OF FINDINGS BY FEDERAL AGENCY AND COMPLIANCE REQUIREMENT.

Scope

As a condition of receiving Federal funds, the U.S. Office of Management and Budget (OMB) requires, as described in OMB Circular A-133, an audit of the State's financial statements and major Federal awards programs. Pursuant to Section 11.45, Florida Statutes, we conducted an audit of the basic financial statements of the State of Florida as of and for the fiscal year ended June 30, 2010. We also subjected supplementary information contained in the State's Comprehensive Annual Financial Report and the State's Schedule of Expenditures of Federal Awards to auditing procedures applied in our audit of the basic financial statements. Additionally, we audited the State's compliance with governing requirements for the Federal awards programs or program clusters that we identified as major programs for the fiscal year ended June 30, 2010.

OBJECTIVES

The objectives of our audit were:

- The expression of opinions concerning whether the State's basic financial statements were presented fairly, in all material respects, in accordance with accounting principles generally accepted in the United States.
- The expression of an opinion concerning whether the State's Schedule of Expenditures of Federal Awards is presented fairly, in all material respects, in relation to the State's basic financial statements taken as a whole.
- > To obtain an understanding of the internal control over compliance for each major Federal program, assess the control risk, and perform tests of controls, unless the controls were deemed to be ineffective.
- The expression of opinions concerning whether the State complied, in all material respects, with laws, regulations, and the provisions of contracts or grant agreements that may have a direct and material effect applicable to each of the major Federal programs.

METHODOLOGY

We conducted our audit in accordance with auditing standards generally accepted in the United States of America, applicable standards contained in *Government Auditing Standards* issued by the Comptroller General of the United States, and OMB Circular A-133.



DAVID W. MARTIN, CPA AUDITOR GENERAL

AUDITOR GENERAL STATE OF FLORIDA

G74 Claude Pepper Building 111 West Madison Street Tallahassee, Florida 32399-1450



PHONE: 850-488-5534 FAX: 850-488-6975

The President of the Senate, the Speaker of the House of Representatives, and the Legislative Auditing Committee

INDEPENDENT AUDITOR'S REPORT ON INTERNAL CONTROL OVER FINANCIAL REPORTING AND ON COMPLIANCE AND OTHER MATTERS BASED ON AN AUDIT OF FINANCIAL STATEMENTS PERFORMED IN ACCORDANCE WITH GOVERNMENT AUDITING STANDARDS

We have audited the financial statements of the governmental activities, the business-type activities, the aggregate discretely presented component units, each major fund, and the aggregate remaining fund information of the State of Florida as of and for the fiscal year ended June 30, 2010, which collectively comprise the State of Florida's basic financial statements and have issued our report thereon dated February 28, 2011. Our report includes a reference to other auditors, the State's reporting of certain bond issues previously reported by universities, the reporting of an additional external investment pool, and disclosure of issues with respect to the measurement of the Retiree Health Insurance Subsidy Program's actuarial accrued liability and unfunded actuarial accrued liability. We conducted our audit in accordance with auditing standards generally accepted in the United States of America and the standards applicable to financial audits contained in Government Auditing Standards, issued by the Comptroller General of the United States. Other auditors audited the financial statements of the Prepaid College Program, Florida Turnpike Fund, Hurricane Catastrophe Fund, College Savings Plan, and the trust funds maintained by the State Board of Administration to account for the investments of the Florida Retirement System and the Public Employee Optional Retirement Program, certain discretely presented component units, and the Legislature, as described in our report on the State of Florida's financial statements. This report does not include the results of the other auditors' testing of internal control over financial reporting or compliance and other matters that are reported on separately by those auditors.

Internal Control Over Financial Reporting

In planning and performing our audit, we considered the State of Florida's internal control over financial reporting as a basis for designing our auditing procedures for the purpose of expressing our opinions on the financial statements, but not for the purpose of expressing an opinion on the effectiveness of the State of Florida's internal control over financial reporting. Accordingly, we do not express an opinion on the effectiveness of the State of Florida's internal control over financial reporting.

Our consideration of internal control over financial reporting was for the limited purpose described in the preceding paragraph and was not designed to identify all deficiencies in internal control over financial reporting that might be

significant deficiencies or material weaknesses and therefore, there can be no assurance that all deficiencies, significant deficiencies, or material weaknesses have been identified. However, as discussed in the **FINANCIAL STATEMENT FINDINGS** section of the accompanying **SCHEDULE OF FINDINGS AND QUESTIONED COSTS**, we identified certain deficiencies in internal control over financial reporting that we consider to be material weaknesses.

A deficiency in internal control exists when the design or operation of a control does not allow management or employees, in the normal course of performing their assigned functions, to prevent or detect misstatements on a timely basis. A material weakness is a deficiency, or combination of deficiencies, in internal control such that there is a reasonable possibility that a material misstatement of the entity's financial statements will not be prevented, or detected and corrected on a timely basis. We consider the deficiencies described in finding Nos. FS 10-001 through FS 10-006 in the **FINANCIAL STATEMENT FINDINGS** section of the accompanying **SCHEDULE OF FINDINGS AND QUESTIONED COSTS** to be material weaknesses.

Compliance and Other Matters

As part of obtaining reasonable assurance about whether the State of Florida's financial statements are free of material misstatement, we performed tests of its compliance with certain provisions of laws, administrative rules, regulations, contracts, and grant agreements, noncompliance with which could have a direct and material effect on the determination of financial statement amounts. However, providing an opinion on compliance with those provisions was not an objective of our audit, and accordingly, we do not express such an opinion. The results of our tests disclosed no instances of noncompliance or other matters that are required to be reported under *Government Auditing Standards*.

We also noted five additional matters involving the State's internal control over financial reporting that we reported to management as finding Nos. FS 10-007 through FS 10-011 in the **FINANCIAL STATEMENT FINDINGS** section of the accompanying **SCHEDULE OF FINDINGS AND QUESTIONED COSTS**.

State agency responses to each of the findings identified in our audit are included in the **SCHEDULE OF FINDINGS AND QUESTIONED COSTS.** We did not audit these responses and, accordingly, we express no opinion on them.

Pursuant to Section 11.45(4), Florida Statutes, this report is a public record and its distribution is not limited. Auditing standards generally accepted in the United States of America require us to indicate that this report is intended solely for the information and use of the Legislative Auditing Committee, members of the Florida Senate and the Florida House of Representatives, Federal and other granting agencies, the Executive Office of the Governor, and applicable management and is not intended to be used and should not be used by anyone other than these specified parties.

Respectfully submitted,

W. Martin

David W. Martin, CPA February 28, 2011



DAVID W. MARTIN, CPA AUDITOR GENERAL

AUDITOR GENERAL STATE OF FLORIDA

G74 Claude Pepper Building 111 West Madison Street Tallahassee, Florida 32399-1450



PHONE: 850-488-5534 FAX: 850-488-6975

The President of the Senate, the Speaker of the House of Representatives, and the Legislative Auditing Committee

INDEPENDENT AUDITOR'S REPORT ON COMPLIANCE WITH REQUIREMENTS THAT COULD HAVE A DIRECT AND MATERIAL EFFECT ON EACH MAJOR PROGRAM AND ON INTERNAL CONTROL OVER COMPLIANCE IN ACCORDANCE WITH OMB CIRCULAR A-133

Compliance

We have audited the State of Florida's compliance with the types of compliance requirements described in the United States Office of Management and Budget (OMB) *Circular A-133 Compliance Supplement* that could have a direct and material effect on each of the State of Florida's major Federal programs for the fiscal year ended June 30, 2010. The State of Florida's major Federal programs are identified in the **SUMMARY OF AUDITOR'S RESULTS** section of the accompanying **SCHEDULE OF FINDINGS AND QUESTIONED COSTS**. Compliance with the requirements of laws, regulations, contracts, and grants applicable to each of its major Federal programs is the responsibility of the State of Florida's management. Our responsibility is to express an opinion on the State of Florida's compliance based on our audit.

The State of Florida's basic financial statements include the operations of component units that received Federal awards during the fiscal year ended June 30, 2010, that are not included in the State's supplementary Schedule of Expenditures of Federal Awards. Our audit of Federal awards, as described below, did not include the operations of the blended component units, Workforce Florida, Inc., and Scripps Florida Funding Corporation, or discretely presented component units of the State agencies, universities, and community colleges. As applicable, Federal awards administered by these component units are the subjects of audits completed by other auditors. Our audit, as described below, also did not include the operations of the Legislature.

We conducted our audit of compliance in accordance with auditing standards generally accepted in the United States of America; the standards applicable to financial audits contained in *Government Auditing Standards*, issued by the Comptroller General of the United States; and OMB Circular A-133. Those standards and OMB Circular A-133 require that we plan and perform the audit to obtain reasonable assurance about whether noncompliance with the types of compliance requirements referred to above that could have a direct and material effect on a major Federal program occurred. An audit includes examining, on a test basis, evidence about the State of Florida's compliance with those requirements and performing such other procedures as we considered necessary in the circumstances. We believe that our audit provides a reasonable basis for our opinion. Our audit does not provide a legal determination of the State of Florida's compliance with those requirements.

As described in the accompanying **SCHEDULE OF FINDINGS AND QUESTIONED COSTS**, the State of Florida did not comply with the requirements listed below for the Federal programs listed below. Compliance with such requirements is necessary, in our opinion, for the State of Florida to comply with the requirements applicable to the respective Program.

Finding No. FA 10-	Major Program	Types of Compliance Requirements Not Complied With
015	Capitalization Grants for Drinking Water State Revolving Funds (CFDA No. 66.468)	Reporting
026	Special Education Cluster (CFDA Nos. 84.027, 84.173, 84.391, and 84.392)	Matching, Level of Effort, Earmarking
029	Vocational Rehabilitation Cluster (CFDA Nos. 84.126 and 84.390)	Allowable Costs/Cost Principles
034	State Fiscal Stabilization Fund (SFSF) – Education State Grants, Recovery Act (CFDA No. 84.394)	Matching, Level of Effort, Earmarking
042	TANF (Temporary Assistance for Needy Families) Cluster (CFDA Nos. 93.558, 93.714, and 93.716)	Special Tests and Provisions - Child Support Non-Cooperation
044	Child Support Enforcement (CFDA No. 93.563)	Special Tests and Provisions – Establishment of Paternity and Support Obligations
045	Child Support Enforcement (CFDA No. 93.563)	Special Tests and Provisions – Provision of Child Support Services for Interstate Cases
064	Medicaid Cluster (CFDA Nos. 93.775, 96.776, 93.777, and 93.778)	Eligibility
067	Medicaid Cluster (CFDA Nos. 93.775, 96.776, 93.777, and 93.778)	Special Tests and Provisions – Provider Eligibility
071	Block Grants for Community Mental Health Services (CFDA No. 93.958)	Matching, Level of Effort, Earmarking
072	Block Grants for Prevention and Treatment of Substance Abuse (CFDA No. 93.959)	Matching, Level of Effort, Earmarking
079	Disaster Grants – Public Assistance (Presidentially Declared Disasters) (CFDA No. 97.036)	Special Tests and Provisions – Project Accounting

In our opinion, except for the noncompliance described in the preceding paragraph, the State of Florida complied, in all material respects, with the compliance requirements referred to above that could have a direct and material effect on each of its major Federal programs for the fiscal year ended June 30, 2010. The results of our auditing procedures also disclosed other instances of noncompliance with those requirements, which are required to be reported in accordance with OMB Circular A-133 and which are described in the accompanying **SCHEDULE OF FINDINGS AND QUESTIONED COSTS** as finding Nos. FA 10-:

002	006 through 008	010 and 011	013
017 through 020	023	025	028
033	039 through 041	047 through 049	052
054 and 055	058	060 through 062	065 and 066
069 and 070	078	080 through 083	085 through 088
091 through 112			

Internal Control Over Compliance

Management of the State of Florida is responsible for establishing and maintaining effective internal control over compliance with the requirements of laws, regulations, contracts, and grants applicable to Federal programs. In planning and performing our audit, we considered the State of Florida's internal control over compliance with the requirements that could have a direct and material effect on a major Federal program to determine auditing procedures for the purpose of expressing our opinion on compliance and to test and report on internal control over compliance in accordance with OMB Circular A-133, but not for the purpose of expressing an opinion on the effectiveness of internal control over compliance. Accordingly, we do not express an opinion on the effectiveness of the State of Florida's internal control over compliance.

Our consideration of internal control over compliance was for the limited purpose described in the preceding paragraph and was not designed to identify all deficiencies in internal control over compliance that might be significant deficiencies, or material weaknesses, and therefore, there can be no assurance that all deficiencies, significant deficiencies, or material weaknesses have been identified. However, as discussed below, we identified certain deficiencies in internal control over compliance that we consider to be material weaknesses and other deficiencies that we consider to be significant deficiencies.

A *deficiency in internal control over compliance* exists when the design or operation of a control over compliance does not allow management or employees, in the normal course of performing their assigned functions, to prevent, or detect and correct, noncompliance with a type of compliance requirement of a Federal program on a timely basis. A *material weakness in internal control over compliance* is a deficiency, or combination of deficiencies, in internal control over compliance requirement of a Federal program with a type of compliance requirement of a Federal program with a type of compliance requirement of a Federal program. We compliance with a type of compliance possibility that material noncompliance with a type of compliance requirement of a Federal program will not be prevented, or detected and corrected, on a timely basis. We consider the deficiencies in internal control over compliance described in the following finding Nos. of the accompanying **SCHEDULE OF FINDINGS AND QUESTIONED COSTS** to be material weaknesses.

Finding No. FA 10-	Major Program	Compliance Requirement
029	Rehabilitation Services – Vocational Rehabilitation Grants to States (CFDA Nos. 84.126 and 84.390)	Allowable Costs/Cost Principles
039	Public Health Emergency Preparedness (CFDA No. 93.069)	Activities Allowed or Unallowed and Allowable Costs/Cost Principles
044	Child Support Enforcement (CFDA No. 93.563)	Special Tests and Provisions – Establishment of Paternity and Support Obligations
045	Child Support Enforcement (CFDA No. 93.563)	Special Tests and Provisions – Provision of Child Support Services for Interstate Cases
064	Medicaid Cluster (CFDA Nos. 93.775, 96.776, 93.777, and 93.778)	Eligibility
067	Medicaid Cluster (CFDA Nos. 93.775, 96.776, 93.777, and 93.778)	Special Tests and Provisions – Provider Eligibility
071	Block Grants for Community Mental Health Services (CFDA No. 93.958)	Matching, Level of Effort, Earmarking
072	Block Grants for Prevention and Treatment of Substance Abuse (CFDA No. 93.959)	Matching, Level of Effort, Earmarking
079	Disaster Grants – Public Assistance (Presidentially Declared Disasters) (CFDA No. 97.036)	Special Tests and Provisions – Project Accounting

A *significant deficiency in internal control over compliance* is a deficiency, or combination of deficiencies, in internal control over compliance with a type of compliance requirement of a Federal program that is less severe than a material weakness in internal control over compliance, yet important enough to merit attention by those charged with governance. We consider the deficiencies in internal control over compliance described in the following finding Nos. of the accompanying **SCHEDULE OF FINDINGS AND QUESTIONED COSTS** to be significant deficiencies:

003 through 010	012 through 014	017 through 019	022
024 and 025	027	030 and 031	033
035 through 038	040	043	046
048 through 050	053 through 056	058 and 059	062 and 063
068 through 070	074	076	078
080	082 through 088	091	094
098 and 099	102 and 103	106 through 112	

The State agencies', universities', colleges', and community colleges' responses to the findings identified in our audit are described in the accompanying **SCHEDULE OF FINDINGS AND QUESTIONED COSTS**. We did not audit these responses and, accordingly, we express no opinion on the responses.

Pursuant to Section 11.45(4), Florida Statutes, this report is a public record and its distribution is not limited. Auditing standards generally accepted in the United States of America require us to indicate that this report is intended for the information and use of the Legislative Auditing Committee, members of the Florida Senate and the Florida House of Representatives, the Executive Office of the Governor, applicable management, Workforce Florida, Inc., and Federal awarding agencies and pass-through entities, and is not intended to be and should not be used by anyone other than these specified parties.

Respectfully submitted,

1) MA

David W. Martin, CPA March 11, 2011



DAVID W. MARTIN, CPA AUDITOR GENERAL

AUDITOR GENERAL STATE OF FLORIDA

G74 Claude Pepper Building 111 West Madison Street Tallahassee, Florida 32399-1450



PHONE: 850-488-5534 FAX: 850-488-6975

The President of the Senate, the Speaker of the House of Representatives, and the Legislative Auditing Committee

INDEPENDENT AUDITOR'S REPORT ON SUPPLEMENTARY INFORMATION

Schedule of Expenditures of Federal Awards

We have audited the financial statements of the governmental activities, the business-type activities, the aggregate discretely presented component units, each major fund, and the aggregate remaining fund information of the State of Florida as of and for the year ended June 30, 2010, and have issued our Independent Auditor's Report thereon dated February 28, 2011. Our report includes a reference to other auditors, the State's reporting of certain bond issues previously reported by universities, the reporting of an additional external investment pool, and disclosure of issues with respect to the measurement of the Retiree Health Insurance Subsidy Program's actuarial accrued liability and unfunded actuarial accrued liability. Our audit was performed for the purpose of forming opinions on the financial statements that collectively comprise the State of Florida's basic financial statements.

The accompanying **SCHEDULE OF EXPENDITURES OF FEDERAL AWARDS** is the responsibility of management and was derived from, and relates directly to, the underlying accounting and other records used to prepare the financial statements. The **SCHEDULE OF EXPENDITURES OF FEDERAL AWARDS** is presented for purposes of additional analysis as required by OMB Circular A-133 and is not a required part of the basic financial statements. Such information has been subjected to the auditing procedures applied in the audit of the basic financial statements and certain additional procedures, including comparing and reconciling such information directly to the underlying accounting and other records used to prepare the financial statements or to the financial statements themselves, and other additional procedures in accordance with auditing standards generally accepted in the United States of America. The **SCHEDULE OF EXPENDITURES OF FEDERAL AWARDS**, in our opinion, is fairly stated, in all material respects, in relation to the basic financial statements taken as a whole.

Respectfully submitted,

4) Martin

David W. Martin, CPA February 28, 2011

THIS PAGE INTENTIONALLY LEFT BLANK.

SCHEDULE OF FINDINGS AND QUESTIONED COSTS

SUMMARY OF AUDIT RESULTS

Financial Statements

Type of auditor's report issued: Unqualified on all opinion units	
Internal control over financial reporting:	
Material weakness identified?	Yes
Significant deficiencies identified that are not considered to be material weaknesses?	Yes
Noncompliance material to financial statements noted?	No
Federal Awards	
Internal control over major programs:	
Material weaknesses identified?	Yes
Significant deficiencies identified that are not considered	
to be material weaknesses?	Yes
 Type of report the auditor issued on compliance for major programs: Unqualified for all major programs, except for the following programs which were qualified: Capitalization Grants for Drinking Water State Revolving Funds (66.468) Special Education Cluster (84.027, 84.173, 84.391, and 84.392) Rehabilitation Services – Vocational Rehabilitation Grants to States (84.126 and 84.390) State Fiscal Stabilization Fund (SFSF) – Education State Grants, Recovery Act (84.394) TANF (Temporary Assistance for Needy Families) Cluster (93.558, 93.714, and 93.716) Child Support Enforcement (93.563) Medicaid Cluster (93.775, 93.776, 93.777, and 93.778) Block Grants for Prevention and Treatment of Substance Abuse (93.959) Disaster Grants – Public Assistance (Presidentially Declared Disasters) (97.036) 	
Any audit findings disclosed that are required to be reported in accordance with Section .510(a) of OMB Circular A-133?	Yes
Dollar threshold used to distinguish between Type A and Type B programs:	\$60,662,918
Auditee qualified as low-risk auditee?	No

LISTING OF MAJOR PROGRAMS FISCAL YEAR ENDED JUNE 30, 2010

Name of Federal Program or Cluster (1)	CFDA Number(s)	Total Expenditures
SNAP Cluster (3)	10.551 & 10.561	\$ 4,241,379,471
Child Nutrition Cluster	10.553, 10.555, 10.556, & 10.559	806,532,037
Special Supplemental Nutrition Program for Women, Infants, and Children	10.557	352,669,480
Child and Adult Care Food Program	10.558	153,387,835
CDBG - State Administered Small Cities Program Cluster (3) Recovery Act - Edward Byrne Memorial Justice Assistance Grant (JAG)	14.228, 14.255	53,629,007
Program/Grants to States and Territories (3)	16.803	28,163,548
Employment Service Cluster (3)	17.207, 17.801, & 17.804	60,665,561
Unemployment Insurance (3)	17.225, 17.245, & 97.034	7,800,486,729
WIA (Workforce Investment Act) Cluster (3)	17.258, 17.259, & 17.260	209,883,962
Highway Planning and Construction Cluster (3)	20.205, 20.219	1,745,243,876
Capitalization Grants for Clean Water State Revolving Funds (3)	66.458	78,047,383
Capitalization Grants for Drinking Water State Revolving Funds (3)	66.468	57,194,072
Weatherization Assistance for Low-Income Persons (3)	81.042	27,152,703
Title I, Part A Cluster (3)	84.010 & 84.389	818,817,398
Special Education Cluster (3)	84.027, 84.173, 84.391, & 84.392	897,233,396
Federal Family Education Loans - Guarantee Agency	84.032	707,749,653 (2)
Career and Technical Education - Basic Grants to States	84.048	63,337,691
Vocational Rehabilitation Cluster (3)	84.126 & 84.390	128,770,032
Improving Teacher Quality State Grants	84.367	129,010,941
State Fiscal Stabilization Fund Cluster (3)	84.394 & 84.397	1,371,756,821
Public Health Emergency Preparedness	93.069	131,341,401
Immunization Cluster (3)	93.268 & 93.712	207,612,449
TANF Cluster (3)	93.558 & 93.714	480,371,074
Child Support Enforcement (3)	93.563	235,795,464
Refugee and Entrant Assistance - State Administered Programs	93.566	87,238,471
Low-Income Home Energy Assistance	93.568	86,586,303
CCDF (Child Care Development Fund) Cluster (3)	93.575, 93.596, & 93.713	429,563,197
Foster Care - Title IV-E (3)	93.658	199,318,076
Adoption Assistance (3)	93.659	83,160,857
Children's Health Insurance Program	93.767	331,096,184
Medicaid Cluster (3)	93.775, 93.777, & 93.778	12,252,702,942
HIV Care Formula Grants	93.917	142,857,731
Block Grants for Prevention and Treatment of Substance Abuse	93.959	98,953,359
Disability Insurance/SSI Cluster	96.001	121,921,551
Homeland Security Cluster	97.004 & 97.067	61,431,251
Disaster Grants - Public Assistance (Presidentially Declared Disasters)	97.036	303,331,622
Hazard Mitigation Grant	97.039	70,492,548
Student Financial Assistance Cluster (including CFDA No. 84.032 Lenders) (3)		3,760,429,432
Research and Development Cluster (3)	(1)	678,081,149

Total

<u>\$ 39,493,396,657</u>

Notes: (1) The Schedule of Expenditures of Federal Awards identifies the programs included within the respective clusters.

(2) The amount shown includes the value of loans guaranteed during the 2009-10 fiscal year totaling \$504,218,734. See the Schedule of Expenditures of Federal Awards, Note 2, for a description of the determination of the value of loans guaranteed.
 (3) These programs include ARRA funds expended during the 2009-10 fiscal year.

FINANCIAL STATEMENTS FINDINGS

Our audit of the State of Florida's basic financial statements for the fiscal year ended June 30, 2010, disclosed certain matters that we communicated in the **INDEPENDENT AUDITOR'S REPORT ON INTERNAL CONTROL OVER FINANCIAL REPORTING AND ON COMPLIANCE AND OTHER MATTERS BASED ON AN AUDIT OF BASIC FINANCIAL STATEMENTS PERFORMED IN ACCORDANCE WITH GOVERNMENT AUDITING STANDARDS**. These findings are categorized in accordance with auditing standards generally accepted in the United States of America and the standards applicable to financial audits contained in *Government Auditing Standards* issued by the Comptroller General of the United States. Those standards require that findings be categorized in a manner that discloses their significance. The categorizations established and defined by the standards are as follows:

A *deficiency in internal control* exists when the design or operation of a control does not allow management or employees, in the normal course of performing their assigned functions, to prevent or detect misstatements on a timely basis. A *material weakness* is a deficiency, or a combination of deficiencies, in internal control such that there is a reasonable possibility that a material misstatement of the financial statements will not be prevented, or detected and corrected on a timely basis.

A *significant deficiency* is a deficiency or a combination of deficiencies in internal control that is less severe than a material weakness, yet important enough to merit attention by those charged with governance.

Our audit also disclosed *additional matters*, which are issues that, in the auditor's opinion, should be reported, but which do not clearly fit in any of the above-noted designations.

NET RECEIVABLES

Finding Number Opinion Unit Financial Statements Account Title(s) SW Fund Number	FS 10-001 Governmental Fund: Health and Family Services Net Receivables and Deferred Revenues 202400
State Agency OLO-GF-SF-FID GL Code(s) Adjustment Amount Prior Year Finding	Florida Agency for Health Care Administration (FAHCA) 680000-20-2-474001 164, 389 \$320,112,216 Report No. 2010-165, Finding No. FS 09-001
Finding	As previously reported, the FAHCA, Bureau of Finance and Accounting (Bureau), did not record a receivable and deferred revenue to represent its claim on Federal financial resources related to the incurred but not reported (IBNR) Medicaid claims liabilities.
Criteria	Unmatured long-term indebtedness, including IBNR Medicaid claims liabilities, should be reported as long-term liabilities in the government-wide financial statements, and a receivable and deferred revenue should be recorded in the governmental fund financial statements to represent the State's claim on Federal resources that will be used to finance the Federal portion of expenses related to the IBNR amounts.
Condition	The Bureau recorded the long-term liability for IBNR Medicaid claims for the fiscal year ending June 30, 2010; however, the Bureau had not recorded the receivable and deferred revenue equal to the amounts due from Federal resources.
Cause	Although the Bureau had fiscal year close-out procedures to record the receivable and deferred revenue representing the Federal resources due related to the IBNR amounts, the Bureau inadvertently omitted the entry.
Effect	Prior to audit adjustments, net receivables and deferred revenues in the governmental fund financial statements were understated by approximately \$320 million.
Recommendation	We again recommend that the Bureau follow established procedures to record net receivables and deferred revenue in recognition of the State's claim on Federal resources related to the IBNR Medicaid claims.
State Agency Response and Corrective Action Plan	We concur with the recommendation. Management will more closely review the checklist for completion. Additionally, a review meeting is being added to the procedures to review and discuss each item on the checklist.
Estimated Corrective Action Date	07/01/2011
Agency Contact and Telephone Number	Paula Shirley (850) 412-3820

NET RECEIVABLES

Finding Number Opinion Unit Financial Statements Account Title(s) SW Fund Number State Agency OLO-GF-SF-FID GL Code(s) Adjustment Amount	FS 10-002 Governmental Fund; Health and Family Services Fund Receivables, net; Grants and donations revenue, Due from Federal government, and Human services expenditures 202400 Florida Agency for Health Care Administration (FAHCA) 680000-20-2-339094 151, 159, 164, 614, 711 \$80,225,234, \$3,264,453, \$76,960,780, \$52,056,272
Finding	FAHCA did not record all drug rebate receivables at fiscal year end.
Criteria	Generally accepted accounting principles require that all receivables, representing amounts uncollected at year-end, for which the agency has a legal claim, be reported in the financial statements.
Condition	The FAHCA Bureau of Finance and Accounting (Bureau) had established procedures to record receivables related to drug rebates based on a vendor report, which included calculations based on information received from the U.S. Department of Health and Human Services (USDHHS). Procedures required that the drug rebate receivables be initially recorded as refund revenues, and during the financial statement preparation process, the revenues were to be reclassified as a reduction in Medicaid expenditures, with a corresponding reduction in Federal receivables and revenue.
	Recently-enacted Federal health care legislation resulted in the establishment of new rebate terms; however, the USDHHS was not able to provide states with the updated rebate rates as of fiscal year-end, and instead provided rates which were set at zero. Accordingly, the report provided to the Bureau by the vendor was calculated using rates of zero for the period of time affected by the rate changes. The Bureau recorded the amount reported on the erroneous vendor report without performing additional analytical procedures to determine whether the amount appeared reasonable.
Cause	The Bureau's procedures were to record rebates receivable based on the vendor's report, but did not include analytical procedures to independently determine whether the amount recorded was reasonable based on historical rebate amounts.
Effect	Before audit adjustment, Receivables were understated by \$80,225,234, the Allowance for uncollectable accounts was understated by \$3,264,453, Human services expenditures were overstated by \$76,960,780, and Due from Federal government and Grants and donations revenue were understated by the Federal share of \$52,056,272.
Recommendation	We recommend the Bureau enhance procedures to include the use of analytical procedures to investigate significant fluctuations in the amount of rebate receivables reported by the vendor at year-end.
State Agency Response and Corrective Action Plan	We concur with the recommendation. Staff will apply the use of analytics in the review process and management will meet with staff to discuss the analytical procedures that were used.
Estimated Corrective Action Date	07/01/2011
Agency Contact and Telephone Number	Paula Shirley (850) 412-3820

ADVANCES TO AND FROM OTHER FUNDS

Finding Number Opinion Units Financial Statements Account Title(s)	FS 10-003 Other Aggregate Fund: Private Purpose Fund, Public Education Advances to/from other funds; Fines, forfeits, settlements, and judgments; Payments to unclaimed property claimants; and Distributions to State School Fund
SW Fund Number State Agency OLO-GF-SF-FID GL Code(s) Adjustment Amount	719999, 200200 Florida Department of Financial Services (FDFS) Various 25100, 45100, 61600, 78920, 78921 \$196,564,323, \$127,848,187, \$68,716,136
Finding	FDFS' Advance to other funds account within the Unclaimed Property Trust Fund (Fund) was significantly understated by \$196,564,323 due to an inadvertent error in calculating an estimate of the amount yet-to-be reclaimed by and paid to unclaimed property claimants (future claim payments). Correspondingly, Department of Education's (FDOE) Advance from other funds account was understated by the same amount.
Criteria	Generally accepted accounting principles require that a portion of the escheat collections received be set aside to represent the best estimate of amounts ultimately expected to be reclaimed and paid.
Condition	The FDFS Bureau of Unclaimed Property had established a methodology to estimate the amount of escheat collections that would be reclaimed and paid. The methodology was documented in a worksheet which included amounts collected, claims paid, and an estimate of the amounts that would be reclaimed. FDFS communicated to FDOE the necessary adjustment information to allow FDOE to record the appropriate entries.
Cause	Our audit disclosed a worksheet formula error that resulted in misstatements.
Effect	Prior to audit adjustment, the FDFS Advance to other funds account was understated by \$196,564,323, the Payments to unclaimed property claimants account was overstated by \$127,848,187, and the Distributions to state school fund account was overstated by \$68,716,136. Also, the FDOE State School Fund's Advance from other funds account was understated by \$196,564,323, and the Fines, forfeits, settlements, and judgments account was overstated by the same amount.
Recommendation	We recommend that the Bureau enhance its procedures over estimating future claim payments to unclaimed property claimants to ensure that the amounts are fairly reported.
State Agency Response and Corrective Action Plan	Concur. The procedures for the Bureau of Unclaimed Property and the Bureau of Financial and Support Services will be enhanced to ensure that amounts for estimating future claim payments are fairly reported.
Estimated Corrective Action Date	June 30, 2011
Agency Contact and Telephone Number	Teresa Weeks Bureau of Unclaimed Property (850) 413-5623
	Asheema Vemuri Bureau of Financial and Support Services (850) 413-3890

ACCOUNTS PAYABLE AND ACCRUED LIABILITIES

Finding Number Opinion Unit Financial Statements Account Title(s) SW Fund Number State Agency OLO-GF-SF-FID GL Code(s) Adjustment Amount	FS 10-004 Governmental Funds: General Fund and Health and Family Services Fund Accounts payable and accrued liabilities, Expenditures, Due from Federal government, and Grants and donations 100000 and 202400 Florida Agency for Health Care Administration (FAHCA) 680000-10-1-000298, 680000-20-2-339094, and 680000-20-2-474001 164, 311, 614, 711 \$261,305,607, \$73,876,636, \$129,087,314
Finding	The FAHCA Bureau of Finance and Accounting (Bureau) did not follow established fiscal year-end procedures to record adjustments to accounts payable and expenditure balances which caused material overstatements in the General Fund and the Health and Family Services Fund. Additionally, the Due from Federal government and Grants and donations accounts were also overstated by the amount related to Federal programs of \$129,087,314.
Criteria	Generally accepted accounting principles require the reporting of accounts payable and expenditures at fiscal year-end for goods and services received, but for which payment has not been made. In addition, a corresponding receivable (Due from Federal government) and revenue (Grants and donations) should be recorded for the portion of the accrued expenditures that will be funded through Federal resources.
Condition	The majority of the accounts payable recorded by FAHCA relate to Medicaid claims for services provided by June 30, but that have not yet been submitted by providers. Since the exact amount of claims that will be submitted by providers is not known at fiscal year-end, the Bureau must use an estimate. For these Medicaid claims, the Bureau established fiscal year-end procedures to record the remaining balance of appropriated funds initially as accrued accounts payables and expenditures. Subsequently, procedures required that, after considering disbursements made during the 90 days after fiscal year-end, an additional adjustment be made to both accounts to reflect the actual expenditures, with a corresponding adjustment to Due from Federal government and Grants and donations related to the Federal share of expenditures.
Cause	We noted that for the fiscal year ending June 30, 2010, the Bureau did not follow established fiscal year-end procedures to record adjustments to accounts payable and expenditure balances to reflect actual expenditures made or adjustments to the receivable and revenue amounts related to the Federal share of actual expenditures.
Effect	Prior to audit adjustment, accounts payable and accrued liabilities and expenditure accounts for the General Fund and the Health and Family Services Fund were overstated by \$261,305,607 and \$202,963,950, respectively. Due from Federal government and Grants and donations accounts were also overstated by the amount related to Federal programs of \$129,087,314. Additionally, FAHCA overstated expenditures for the Medical Assistance Program (CFDA No. 93.778) and the Children's Health Insurance Program (CFDA No. 93.767) by \$138,516,413 and \$6,448,781, respectively, on the Schedule of Expenditures of Federal Awards.
Recommendation	We recommend that the Bureau revise its procedures for recording Medicaid accounts payable and the related accounts (expenditures, Federal receivables, and Federal revenue) at year-end. The estimating methodology chosen by the Bureau should allow for a materially accurate amount to be recorded at year-end.

	For example, the estimate could be based on historical amounts adjusted for factors such as changes in Medicaid enrollment.
State Agency Response and Corrective Action Plan	Due to the need to carry forward the budget for Medicaid payments for services provided on or before June 30 th and the uncertainty of the totals amount of claims that may be filed, the unexpended budget is established as a payable. The payables and related Federal receivables are adjusted after the final certified forward payment. This final step was overlooked for the FY 09-10 financial statements, but the task has been added to the checklist. We will investigate the feasibility of another methodology for estimating the payables.
Estimated Corrective Action Date	07/01/2011
Agency Contact and Telephone Number	Paula Shirley (850) 412-3820

ACCOUNTS PAYABLE, DUE FROM FEDERAL GOVERNMENT AND REVENUES

Finding Number Opinion Unit Financial Statements Account Title(s) SW Fund Number State Agency OLO-GF-SF-FID GL Code(s) Adjustment Amount	FS 10-005 Proprietary Fund: Unemployment Compensation Accounts payable and accrued liabilities and Benefit payments; Due from Federal government; and Grants and donations revenues 507501 Florida Agency for Workforce Innovation (FAWI) 750000-50-2-765002 311, 779, 164, 683 \$114,762,237
Finding	FAWI's accounts payable and accrued liabilities account was misstated due to deficiencies in the procedures used to estimate and record the accrued balances related to extended unemployment compensation benefit payments that are funded through the receipt of Federal grants.
Criteria	In accordance with accounting principles generally accepted in the United States (GAAP), proprietary fund financial statements are presented using a full accrual basis of accounting. GAAP requires accounts payable to be recognized and reported when expenses have been incurred, but not yet paid. When applicable, a corresponding receivable and revenue amount should be recorded for any portion of the accrued expenses that is to be funded through future receipts of Federal grants.
Condition	A portion of FAWI accounts (benefits) payable for financial statement purposes included extended unemployment compensation payment amounts funded through Federal resources. Our audit disclosed that FAWI's methodology, used to estimate these payable amounts, did not consider all necessary factors contributing to the expense incurred and the amounts payable as of June 30, 2010. As a result, before audit adjustment, various accounts on the financial statements were materially understated. FAWI's methodology included multiplying an average number of unemployment claims per week by the average-weekly benefit amount in June 2010. However, FAWI's methodology did not take into account the Federal Unemployment Compensation Extension Act enacted July 22, 2010, retroactively extended the benefits from the period of June 6, 2010, through December 31, 2010. Before the Act, the allowable period of time to qualify was set to expire on June 5, 2010. The newly enacted extension caused a significant increase in the receipt of claims, many of which retroactively applied to June 2010. Absent consideration of these claims and the impact on the June time period, FAWI's methodology understated the expenses incurred and the accounts payable for these unemployment compensation benefits, as well as the related receivable and revenue amounts.
Cause	FAWI's fiscal year-end closing procedures related to accounts payable and accrued liabilities and receivables did not include guidance on how to estimate accrual amounts for incurred but unpaid extended unemployment compensation benefit payment amounts at year end that were to be funded with Federal resources.
Effect	Prior to audit adjustments, the amounts reported for accounts payable and accrued liabilities and benefit payments expense were understated by \$114,762,237 (CFDA No. 17.225). The Due from Federal government account and the corresponding Grants and donations revenue account were also understated by the same amount.

Recommendation	We recommend that for the extended benefit payments funded by certain Federal grants, FAWI enhance its fiscal year-end closing procedures to include adequate guidance to estimate and record the expenses incurred, accounts payable and accrued liabilities and the corresponding amounts due from the Federal government.
State Agency Response and Corrective Action Plan	FAWI is revising fiscal year-end closing procedures to include adequate guidance to estimate and record the expenses incurred, accounts payable and accrued liabilities and the corresponding amounts due from the Federal government. In addition, the Year-End Activity Calendar will be updated to reflect new procedural steps where applicable.
	Enhanced procedures include the following:
	• Planned mid-June contact with key UC program staff to anticipate and identify any legislative action or program changes that could have a significant effect on the amount of benefits liabilities as of fiscal year-end June 30. This information will be considered in calculating the year-end accrual and entries will be reviewed with the FAWI Controller for adequacy.
	• Compensable Weeks reports to be run monthly through October (for September data). The year-end accrual will be estimated by incorporating current payment trends along with the July report data, since it is the only report available prior to the Agency's closing date. August and September reports will be reviewed for activity pertaining to fiscal year-end June 30, and accruals can be adjusted accordingly.
Estimated Corrective Action Date	February 28, 2011
Agency Contact and Telephone Number	Wayne Summerlin (850) 245-7348

18

STATE TREASURY EXTERNAL INVESTMENT TRUST FUND

Finding Number	FS 10-006
Opinion Unit Financial Statements Account Title SW Fund Number	Other Aggregate Funds: Investment Trust Funds Adjustments to increase (decrease) beginning net assets; Deposits; Interest income; Withdrawals; Administrative expense 769999
State Agency	Florida Department of Financial Services (FDFS)
OLO-GF-SF-FID	430000-76-7-768844
GL Code(s)	53200, 66603, 68600, 76600, 77293
Adjustment Amount	Various
Finding	All financial statement transactions associated with the State Treasurer's activity of a separate external investment pool were not reported in the related Combining Statement of Changes in Fiduciary Net Assets.
Criteria	GASB Codification Section I50.117 states governmental entities that sponsor one or more external investment pools should report the external portion of each pool as a separate investment trust fund (a fiduciary fund) using the accrual basis of accounting. The external portion of an investment pool is the portion that belongs to legally separate entities that are not part of the sponsoring government's financial reporting entity.
Condition	In accordance with statutory authority, the Division of Treasury (Division) invested cash received from legally separate entities which were not part of the State's financial reporting entity. Prior to fiscal year 2009-10, these investments were reported with other investments of the State's financial reporting entity due to the small amounts administered. During the fiscal year, the Division received amounts from legally separate entities which at fiscal year-end, exceeded eight percent of total Treasury holdings. This material increase in the percentage of holdings from legally separate entities required that the related balances and transactions be reported separately as an external investment trust fund. In recognition of this requirement, the Division provided the CFO Statewide Financial Reporting Section (SFRS) financial information necessary to report the balances and transactions in a separate external investment trust fund. Upon receiving the financial information from the Division, the SFRS created a separate external investment trust fund to record and report the balances. However, all related transactions and balances were not identified and recorded.
Cause	When preparing the adjustments necessary to report the external investment pool balances and transactions, SFRS did not identify all transactional activity related to the external investment pool's fiscal year activity. As a result, the Combining Statement of Changes in Fiduciary Net Assets did not, prior to audit adjustment, reflect the appropriate account balances.
Effect	Prior to audit adjustment, the following account balances were overstated: Adjustment to increase (decrease) beginning net assets \$957,307,549; and the following account balances were understated: Deposits \$2,485,635,522; Interest income \$27,800,191; Withdrawals \$1,554,761,156; and Administrative expense \$1,367,007.
Recommendation	We recommend that SFRS enhance its fiscal year-end reporting procedures to ensure that all financial transactions related to external investment pool activities are accurately and completely reported in the State's financial statements.
State Agency Response and Corrective Action Plan	Concur. SFRS procedures will be enhanced to ensure that financial transactions related to external investment pool activities are accurately and completely reported in the State's financial statements.

Estimated Corrective Action Date

June 30, 2011

Agency Contact and Telephone Number Paul Reynolds, Financial Administrator Bureau of Accounting (850) 413-5687

ADDITIONAL MATTERS

ACCOUNTS PAYABLE AND EXPENDITURES

Finding Number Opinion Unit Financial Statements Account Title(s)	FS 10-007 Governmental Fund: Environment, Recreation, and Conservation Fund Accounts payable and accrued liabilities, Expenditures
SW Fund Number State Agency OLO-GF-SF-FID GL Code(s) Adjustment Amount	202600 Florida Department of Environmental Protection (FDEP) 370000-20-2-339074, 370000-20-2-506002 311, 711 \$ 2,841,314
Finding	FDEP's accounts payable and accrued liabilities were misstated due to deficiencies in the procedures employed to identify and record payables as of fiscal year-end.
Criteria	Accounting principles generally accepted in the United States require the reporting of accounts payable and related expenditures at fiscal year-end for goods and services received, but for which payment has not been made.
Condition	Our audit disclosed two instances in which FDEP did not record payables for goods and services received as of fiscal year-end. Specifically, the FDEP contracted for and received services from an engineering firm for installation and inspection of booms as a consequence of the Deep Water Horizon Oil Spill. An invoice was received for services provided from June 3 through July 20, 2010, but FDEP did not record the portion of the payable and the expenditure for services received as of June 30. The portion that pertained to the 2009-10 fiscal year was \$1,831,125. In another instance, the FDEP received water management services from a contractor for the month of June 2010 relating to the Mulberry Phosphogypsum Stack System, but failed to record the payable and expenditure of \$1,010,189.
Cause	FDEP procedures for determining accounts payable included a review of all transactions over a million dollars that were paid after June 30. This review was performed; however, the procedures did not detect and result in the recording of all payables in excess of a million dollars that were incurred but not paid as of fiscal year-end.
Effect	Prior to audit adjustment, the amounts reported for accounts payable and accrued liabilities and expenditures were understated by \$2,841,314 in the Environment, Recreation, and Conservation Fund. This amount represented 5.5 percent of the amount reported as accounts payable and accrued liabilities before adjustment.
Recommendation	We recommend that FDEP enhance its procedures to detect and record all payables and related expenditures in excess of a million dollars that were incurred but not paid as of fiscal year-end.
State Agency Response and Corrective Action Plan	We concur with this recommendation. Disbursements to Water Management Districts (WMD's) over \$1 million that were paid after June 30, 2010, were reviewed and payables were recorded for fiscal year 2009-2010. However, disbursements to entities other than WMD's were inadvertently overlooked. The Bureau of Finance and Accounting's written fiscal year end procedures for identifying payables as of June 30 have been enhanced to specify review of all disbursements over \$1 million made July through October, including but not limited to, disbursements to WMD's. This review has also been clarified in the Bureau's fiscal year end task checklist.

Estimated Corrective Action Date

Agency Contact and Telephone Number Bureau of Finance and Accounting written procedures and fiscal year end task checklist were updated in February 2011 and enhanced procedures will be implemented during fiscal year 2010-2011 year end closing.

Lynda Watson, Chief of Finance and Accounting (850) 245-2420

ADDITIONAL MATTERS

CERTIFICATES OF PARTICIPATION

Finding Number	FS 10-008
Opinion Unit	Other Aggregate Funds: Nonmajor Governmental Fund, Internal Service Fund
Financial Statements	Long-term liabilities - Due within one year, Long-term liabilities - Due in more
Account Title(s)	than one year, Certificates of participation payable, and other related accounts
SW Fund Number	900000, 800000, 201800, 607201
State Agency	Florida Department of Management Services (FDMS)
0	Florida Department of Corrections (FDOC)
OLO-GF-SF-FID	7200000-60-2-495001, 700000-30-2-339063, 700000-80-9-000001, 700000-90-9-90009
GL Code(s)	387, 487, 372, 462, and other related accounts
Adjustment Amount	\$11,620,000, \$325,365,000, and other various amounts
Finding	Amounts related to the issuance of FDMS, Florida Correctional Finance Corporation, Certificates of Participation, Series 2009B and 2009C (COPs), were incorrectly recorded.
Criteria	Assets and liabilities resulting from the issuance of certificates of participation (debt) should be recorded in the fund and by the agency responsible for paying the debt. According to the bond documents, the debt should have been reported by FDMS in the Internal Service Fund, as FDMS is identified as the agency responsible for servicing the debt.
Condition	Our audit disclosed that various accounting entries for the issuance of the COPs were recorded by FDOC within the Nonmajor Governmental Funds and in the Governmental Activities financial statements. FDMS did not record any entries in its records related to the issuance of the COPs.
Cause	FDMS and FDOC communicated with each other and made efforts to determine how to record the COPs; however, contrary to the requirements contained in the bond documents, FDMS and FDOC determined that the COPs were debt of FDOC. The bond documents provide that FDMS is the lessee pursuant to the master lease agreement. Furthermore, the documents state FDMS will provide for the acquisition, construction, financing, and operation of the projects with the FDOC as sublessee.
Effect	Prior to audit inquiry, the Certificates of participation payable and various other related accounts in the Internal Service Fund were understated. Correspondingly, related accounts in the Nonmajor Governmental Fund were overstated. Additionally, in the notes to the financial statements, specifically Note 10 – Changes in Long-Term Liabilities, the COPs were reported as installment purchases/capital leases rather than certificates of participation payable.
Recommendation	We recommend that in future debt issuances of this nature, FDMS and FDOC record the appropriate accounting entries in accordance with the applicable bond documents.
	Florida Department of Management Services
State Agency Response and Corrective Action Plan	We concur with the Auditor General's recommendation. FDMS will continue to work with FDOC to ensure accounting entries are recorded according to the applicable bond documents.
Estimated Corrective Action Date	June 30, 2011
Agency Contact and	Mitchell E. Clark
Telephone Number	(850) 487-9888

Florida Department of Corrections

State Agency Response and We concur with the finding, the appropriate accounting entries have been processed.

Estimated Corrective Action Date

Corrective Action Plan

Lemuel Toro (850) 410-3602

November 23, 2010

Agency Contact and **Telephone Number**

ADDITIONAL MATTERS

SFRS COMPILATION PROCEDURES

Finding Number Opinion Unit(s) Financial Statements Account Title(s) SW Fund Number State Agency OLO-GF-SF-FID	FS 10-009 General Fund, Health and Family Services Fund, Other Aggregate Fund: Nonmajor Governmental Fund, and Internal Service Fund Due from and to state funds within department, Transfers in and out within department, Net assets: invested in capital assets, net of related debt, Other reserves, and Unrestricted net assets 100000, 202400, 209999, 609999 Florida Department of Financial Services (FDFS) Various
GL Code(s) Adjustment Amount	\$61,774,110, \$373,474,405, \$626,723,830
Finding	Compilation procedures performed by the CFO Statewide Financial Reporting Section (SFRS) did not ensure, in all instances, that interfund transfers were properly adjusted, that all agency adjustments were identified prior to entering SFRS adjustments, and that fund balance reserves were properly reflected.
Criteria	SFRS procedures require that adjustments be made where needed to eliminate duplicate reporting. This would include adjusting the accounts representing transfers in and out, due from's, and due to's among the various agencies such that any duplicate reporting is eliminated. In addition, SFRS procedures require that all agency adjustments are to be identified and considered prior to making SFRS adjustments in order to avoid duplicate posting of adjustments.
	Generally accepted accounting principles require reporting, as reserved, the portion of fund balance that is legally segregated for a specific use or not available for expenditure because the underlying asset is not a financial resource available for current appropriation or expenditure. In addition, SFRS procedures establish fund balance reserves for any underlying assets not available for expenditure or appropriation, and also require fund balance reserves for deferred charges or any other required reserve to be reported as Other reserves.
Condition	We noted instances in which amounts were recorded in error and in which SFRS compilation procedures were not updated to correctly report the reserved fund balances. The errors and omissions described below were corrected through SFRS posting of audit adjustments.
	SFRS erroneously recorded adjustments totaling \$61,774,110 to accounts related to the Health and Family Services Fund. The adjustments should have been recorded in accounts related to Nonmajor Governmental Fund accounts.
	SFRS made adjusting entries to two internal service fund net asset accounts to correct the balance in the Invested in capital assets, net of related debt account. However, adjusting entries were submitted by the Florida Department of Management Services (FDMS) to correctly reflect the balance in the account. The SFRS posted both entries which overstated the Invested in capital assets, net of related debt account and understated the Unrestricted net asset account.
	The Lawton Chiles Endowment Fund (LCEF) was established to provide a perpetual source of enhanced funding for, among other things, State children's health programs, and biomedical research activities related to tobacco use. During the fiscal year ended June 30, 2009, a permanent fund designation was removed and the LCEF's accounts were moved to the General Fund, with its net resources recorded as a reserve. We noted that the balance of \$626,723,830 in the LCEF as of June 30, 2010, was initially

Cause

recorded as Unreserved fund balance in the General Fund, although the net resources remain reserved for specific purposes.

SFRS procedures were not sufficient or completely followed in some instances.

- Agency staff submitted two adjusting entries to move amounts between budget entities within the Nonmajor Governmental Fund. SFRS review procedures failed to recognize that the two entries were related to budget entries within the same fund type, and created offsetting entries to the Health and Family Services Fund instead of rejecting the adjustments.
- Contrary to procedures, the SFRS posted an adjustment causing an overstatement without considering all agency adjustments previously submitted.
- Subsequent to the change in the reporting of the LCEF, SFRS procedures were not updated to ensure LCEF net resources are reported as Other reserves.
- **Effect** Prior to audit adjustment, due from and to state funds within department and transfers in and out within department were overstated in both the Health and Family Services and the Nonmajor Governmental Funds by \$61,774,110. Additionally, the Invested in capital assets, net of related debt account was overstated and the Unrestricted net asset account within the Internal Service Fund was understated by \$373,474,405.

Also, prior to audit adjustment, the General Fund's Unreserved fund balance was overstated and the General Fund's Other reserves account was understated by \$626,723,830.

- **Recommendation** We recommend that SFRS enhance its compilation procedures to ensure that due from and to state funds and transfers in and out within departments are appropriately identified and adjusted, and that all agency adjustments are identified and considered prior to posting SFRS adjustments. Additionally, we recommend that SFRS enhance its compilation procedures to ensure that the LCEF's net resources are reported in the financial statements as Other reserves.
- State Agency Response and Corrective Action Plan Concur. SFRS procedures will be enhanced to ensure that due from and to state funds and transfers in and out within departments are appropriately identified and adjusted, and that agency adjustments are identified and considered prior to posting SFRS adjustments. Additionally, SFRS procedures will be enhanced to ensure that the LCEF's net resources are properly reported in the financial statements.

Estimated Corrective June 30, 2011 Action Date

Agency Contact and
Telephone NumberPaul Reynolds, Financial Administrator
Bureau of Accounting
(850) 413-5687

ADDITIONAL MATTERS

SCHEDULE OF EXPENDITURES OF FEDERAL AWARDS

Finding Number State Agency	FS 10-010 Florida Department of Financial Services (FDFS)
Finding	FDFS did not adequately review the data presented on the Schedule of Expenditures of Federal Awards (SEFA) and in the Notes to the SEFA to ensure accuracy and completeness.
Criteria	OMB Circular A-133 §310(b), requires the auditee to prepare a SEFA for the period covered by the auditee's financial statements. The SEFA shall provide total Federal awards expended for each individual Federal program, include notes that describe the significant accounting policies used in preparing the schedule, and identify the total amount provided to subrecipients from each Federal program.
	OMB Circular A-133 Compliance Supplement, Part 4 – Agency Program Requirements, provides that the States should include a statement as a note to the SEFA disclosing the portion of the Supplemental Nutrition Assistance Program Cluster (SNAP) received from ARRA and regularly appropriated funds.
	OMB Circular A-133 Compliance Supplement, Part 5 – Clusters of Programs, provides that ARRA funds for the Federal Work-Study Program (CFDA 84.033) are being accounted for within the Federal government, but disbursements to auditees have been made without a separate identification of the ARRA portions. Consequently, it is not possible for auditees to separately report in their SEFAs ARRA expenditures based on accounting records for the Program.
Condition	FDFS compiled the State's SEFA from information provided by State agencies, universities, and colleges. Federal award expenditures reported on the 2009-10 fiscal year SEFA totaled approximately \$36 billion. As part of its compilation procedures, FDFS performed analytics, data validations, and reviews to help ensure the accuracy and completeness of the data provided by the State agencies, universities, and colleges. However, FDFS' procedures were not sufficient to detect material errors and omissions in the amounts provided. Specifically:
	FDFS omitted from the SEFA expenditures totaling approximately \$6.8 million reported by one State agency and one university.
	For some programs, comparisons of current to prior year amounts were not made. Had they been made the following errors would have been subject to detection:
	• The Florida Department of Children and Family Services (FDCFS) understated amounts reported as Subgranted to State of Florida Entities by \$443,653,604. As part of its review process, FDFS did not compare the amount reported on the 2008-09 fiscal year SEFA as Subgranted to State of Florida Entities to the amount reported by FDCFS for the 2009-10 fiscal year.
	• The Florida Department of Education (FDOE) did not record the value of new net loan guarantees as part of the total expenditures for the Federal Family Education Loans (FFEL) Program (CFDA No. 84.032). As a result, expenditures for the Program were understated by \$504,218,734.
	FDCFS did not include a note disclosure, required by the 2010 OMB Circular A-133 Compliance Supplement, related to reporting the percentage of the SNAP Cluster benefits paid by regularly appropriated funds and the percentage of incremental funds paid by ARRA.

	Contrary to the provisions of OMB Circular A-133, ARRA funds for the Federal Work-Study Program were separately identified on the SEFA.
	Subsequent to our audit inquiry, adjustments were made to correct the errors noted above on the State's SEFA.
Cause	Established procedures with regard to preparation of the SEFA and the Notes to the SEFA were not always followed. In addition, FDFS staff indicated they were not aware of the ARRA reporting issue for the Federal Work-Study Program. Staff turnover also contributed to the errors.
Effect	Absent effective procedures for compiling and reviewing the SEFA and the Notes to the SEFA, inaccurate and incomplete information may be reported.
Recommendation	We recommend that FDFS follow its established review procedures to ensure that amounts reported on the SEFA and the Notes to the SEFA are accurate, complete, and in accordance with OMB Circular A-133 and the Compliance Supplement.
State Agency Response and Corrective Action Plan	Concur. Procedures will be followed to ensure that amounts reported on the SEFA and the Notes to the SEFA are accurate, complete, and in accordance with OMB Circular A-133 Compliance Supplement.
Estimated Corrective Action Date	Fiscal year ending June 30, 2011
Agency Contact and Telephone Number	Mike Rutherford, Financial Administrator Bureau of Accounting (850) 413-5594

ADDITIONAL MATTERS

SCHEDULE OF EXPENDITURES OF FEDERAL AWARDS

Finding Number State Agency	FS 10-011 Florida Department of Children and Family Services (FDCFS)
Finding	FDCFS procedures for preparing the Schedule of Expenditures of Federal Awards (SEFA) data form were not sufficient to ensure amounts reported were accurate.
Criteria	OMB A-133§310(b), Schedule of Expenditures of Federal Awards – A SEFA is to be prepared for the same period of time covered by the financial statements.
	To reasonably ensure the accuracy and completeness of the State's SEFA, the Florida Department of Financial Services (FDFS) prepared SEFA Instructions, which required State agencies to prepare a SEFA data form and certify its accuracy. Included were specific instructions for each column of the data form. FDFS accumulated the information reported on the agencies' SEFA data forms to prepare the State's SEFA.
	The column "Subgranted to State of Florida Entities" was to include the amounts provided (subgranted) to other State of Florida Entities. State of Florida Entities included State Agencies, State Universities, State Colleges, and State Community Colleges.
Condition	FDCFS initially reported on its SEFA data form Total Expenditures of \$5,741,503,735, with Subgrants to State of Florida Entities totaling \$39,416,056. However, FDCFS understated amounts Subgranted to State of Florida Entities by \$446,221,730. This error caused expenditures reported on the State's SEFA to be overstated by the same amount, before adjustment. The errors pertained to the following programs:
	 93.558 – Temporary Assistance for Needy Families (TANF) 93.714 – American Recovery and Reinvestment Act (ARRA) Emergency Contingency Fund for TANF State Programs 93.566 – Refugee and Entrant Assistance – State Administered Programs 93.658 – Foster Care Title IV-E 93.575 – Child Care and Development Block Grant 93.667 – Social Services Block Grant
	Our review of the amounts reported by FDCFS also disclosed that FDCFS included payments to a vendor totaling approximately \$11.2 million in the total expenditures Subgranted to Non-State Entities. Of the \$11.2 million, approximately \$10.7 million was reported under the SNAP (Supplemental Nutrition Assistance Program) Cluster and \$450,000 under the TANF Cluster.
	In response to audit inquiries, FDCFS prepared and submitted to FDFS a revised SEFA data form.
	In addition, FDCFS did not include a note disclosure required by the 2010 OMB A-133 Compliance Supplement, related to reporting the percentage of SNAP benefits paid by ARRA and regularly appropriated funds.
Cause	FDCFS personnel did not follow written procedures related to the steps required to complete the SEFA. In addition, while FDCFS personnel indicated that the information reported on the SEFA data file and the related documentation was reviewed, the reviews were not sufficient to detect the errors that occurred in the SEFA preparation process.
Effect	Absent effective procedures for identifying and classifying expenditures, inaccurate or incomplete information may be reported on the SEFA.

Recommendation	We recommend that FDCFS enhance its supervisory review procedures to ensure that amounts reported are accurately classified, complete, and in accordance with FDFS instructions. Additionally, FDCFS should ensure that any notes required by the OMB A-133 Compliance Supplement are properly included in the information submitted to FDFS.
State Agency Response and Corrective Action Plan	The Department concurs. The SEFA procedures, including the supervisory review procedures, will be enhanced to provide reasonable assurance that the amounts reported are accurately classified, complete, and in accordance with FDFS instructions. Also, the enhanced procedures will include a review of the OMB A-133 Compliance Supplement to identify required disclosures.
Estimated Corrective Action Date	May 31, 2011
Agency Contact and Telephone Number	Kimberly McMurray (850) 921-8181

FEDERAL FINDINGS AND QUESTIONED COSTS

Our audit findings with regard to compliance and internal controls over compliance with the requirements of major Federal awards programs are disclosed on the following pages. Where applicable and determinable, we have disclosed actual questioned costs where known or likely questioned costs exceeded \$10,000. To identify the nature and significance of each finding, we have identified each finding with one or more of the following designations:

- Opinion Qualification. A finding presenting a condition that affects the auditor's ability to give an unqualified opinion on compliance. This would include findings of (a) noncompliance with provisions of laws, regulations, contracts, or grants, the effects of which are material to the respective major Federal award program; or (b) inadequate records that resulted in restrictions being placed on the scope of the audit.
- Material Noncompliance. A finding presenting noncompliance with provisions of laws, regulations, contracts, or grants caused by error or fraud, the effects of which are material in relation to a major Federal program taken as a whole.
- ➤ Noncompliance. A finding presenting noncompliance with provisions of laws, regulations, contracts, or grants caused by error or fraud, the effects of which are material in relation to a type of compliance requirement or applicable audit objective identified in the OMB Circular A-133 Compliance Supplement.
- Material Weakness. A material weakness in internal control over compliance is a deficiency, or combination of deficiencies, in internal control over compliance, such that there is reasonable possibility that material noncompliance with a type of compliance requirement of a Federal program will not be prevented, or detected and corrected, on a timely basis. A material weakness is considered in relation to a type of compliance requirement or applicable audit objective identified in the OMB Circular A-133 Compliance Supplement.
- Significant Deficiency. A significant deficiency in internal control over compliance is a deficiency, or combination of deficiencies, in internal control over compliance with a type of compliance requirement of a Federal program that is less severe than a material weakness in internal control over compliance, yet important enough to merit attention by those charged with governance. A *deficiency in internal control over compliance* exists when the design or operation of a control over compliance does not allow management or employees, in the normal course of performing their assigned functions, to prevent, or detect and correct, noncompliance with a type of compliance requirement of a Federal program on a timely basis. A significant deficiency is considered in relation to a type of compliance requirement or applicable audit objective identified in the OMB Circular A-133 Compliance Supplement.
- Questioned Costs. Costs that are questioned by the auditor because of an audit finding that reported: (a) a violation or possible violation of a provision of a law, regulation, contract, grant, cooperative agreement, or other agreement or document governing the use of Federal funds, including funds used to match Federal funds; (b) costs, at the time of the audit, which were not supported by adequate documentation; or, (c) costs incurred that appeared unreasonable and did not reflect the actions a prudent person would take in the circumstances.
- > Other. Matters that, in the auditor's opinion, should be reported but do not clearly fit in any of the above-noted designations.

As part of the audit process, our findings were provided to the applicable agencies for management's response. The responses were prepared by agency management and are included with the audit findings. The agency responses include the agency's corrective action plan, a point of contact responsible for ensuring appropriate corrective action, and an estimated corrective action date.

We have presented our findings, generally, by Federal grantor agency and in the order of the Catalog of Federal Domestic Assistance Number (CFDA No.) assigned to each applicable Federal award program. Findings that pertain to multiple programs are generally presented as the first finding within the Federal grantor agency section. In some instances, a finding may pertain to programs provided by more than one Federal grantor agency. In such instances, the finding is presented within the section for the Federal grantor agency that provided the most funding for the applicable State agency. Findings for the Student Financial Assistance Cluster and the Research and Development Programs Cluster are presented within separately marked sections of the report. An INDEX OF FEDERAL FINDINGS BY FEDERAL AGENCY AND COMPLIANCE REQUIREMENT is included to assist Federal grantor agencies in identifying applicable findings.

U.S. DEPARTMENT OF AGRICULTURE

Finding Number CFDA Number Program Title Compliance Requirement State Agency Federal Grant/Contract Number and Grant Year Finding Type	FA 10-00110.551 and 10.561SNAP (Supplemental Nutrition Assistance Program) ClusterActivities Allowed or Unallowed and Allowable Costs/Cost PrinciplesFlorida Department of Children and Family Services (FDCFS)5FL400402Questioned Costs – \$225,875.91 (Federal Share \$112,937.95)
Finding	FDCFS did not always maintain appropriate documentation to support salary and benefits charged to SNAP.
Criteria	OMB Circular A-87, Attachment A, Section C, Basic Guidelines
	OMB Circular A-87, Attachment B, Section 8.h., Support of Salaries and Wages
Condition	During the 2009-10 fiscal year, SNAP expenditures totaled approximately \$4.24 billion. FDCFS had six employees who worked solely on SNAP during the year. Our test of salary payments to these six FDCFS employees disclosed five instances where periodic certifications were not available indicating that the employee had worked solely on SNAP. The salary and benefit costs attributable to the five employees totaled \$225,875.91.
Cause	FDCFS did not identify the employees who were assigned to the SUNCAP (Florida's Combined Application Project) processing unit within the ACCESS (Automated Community Connection to Economic Self-Sufficiency) Program Office as employees who were required to sign periodic certifications.
Effect	SNAP was charged costs that were not substantiated by appropriate records.
Recommendation	We recommend that FDCFS ensure that certifications are obtained from all employees working solely on SNAP.
State Agency Response and Corrective Action Plan	The Department subsequently received all five certifications indicating that these specific employees worked solely on SNAP during the 09-10 fiscal year. The Department will implement additional procedures to ensure that certifications are obtained from the appropriate employees.
Estimated Corrective Action Date	May 31, 2011
Agency Contact and Telephone Number	Kimberly McMurray (850) 921-8181

U.S. DEPARTMENT OF AGRICULTURE

Finding Number CFDA Number Program Title Compliance Requirement State Agency Federal Grant/Contract Number and Grant Year Finding Type	FA 10-002 10.551 and 10.561 SNAP (Supplemental Nutrition Assistance Program) Cluster Special Tests and Provisions – ADP System for SNAP Florida Department of Children and Family Services (FDCFS) 5FL400402 Noncompliance Questioned Costs – \$3,427
Finding	SNAP benefits were not always timely adjusted for changes in a client's child support income. In addition, amounts provided to clients were not timely discontinued.
Criteria	7 CFR 272.10 – ADP/CIS Model Plan; 7 CFR 273.10 – Determining household eligibility and benefit levels; 7 CFR 273.15 – Fair Hearings; Program Policy Manual 1810.0700 Support (FS)
Condition	During the 2009-10 fiscal year, FDCFS made SNAP benefit payments totaling approximately \$4.1 billion. We examined FDCFS records of eligibility for 41 clients (cases). Our examination disclosed one instance in which the benefit payment amount was incorrect. A client's SNAP benefit payment of \$526 per month was determined during the May 2010 recertification based on a caseworker's calculation of child support income. An error in the calculation resulted in an overpayment of \$86 per month for a total overpayment of \$172 during the 2009-10 fiscal year.
	In addition, as part of our analysis of all SNAP cases, we identified three instances where FDCFS did not timely terminate the client's SNAP benefit payments. In all three instances, the clients were involved in hearings related to their SNAP benefits. Upon resolution of the hearings, caseworkers did not enter the resolution date in FDCFS' Florida On-line Recipient Integrated Data Access (FLORIDA) System and, as a result, the clients continued to receive benefits. During the 2009-10 fiscal year, the clients received a total of \$3,255 in SNAP benefits.
Cause	Adjustments to benefit payments for changes in child support income and the need for a resolution date in the FLORIDA System to terminate benefits requires caseworker action. An increase in caseload may have affected the employees' ability to properly perform these manual procedures.
Effect	SNAP payments were made for incorrect amounts and were not timely terminated resulting in overpayments to the clients.
Recommendation	We recommend that FDCFS take the necessary steps to ensure benefit payments are accurately determined and that caseworkers timely enter information into the FLORIDA System.
State Agency Response and Corrective Action Plan	1. The Department ensures the accuracy of benefit payments by monitoring SNAP through its quality control and quality assurance efforts at the state and local levels. Budgeting of income and calculation of the benefit amount are a primary focus of these reviews.
	In the one instance where the Department incorrectly budgeted the child support income, a request will be made for a Benefit Recovery review of this case.
	2a. Technical Assistance will be provided to the SUNCAP unit to ensure staff understand how and the importance of timely updating the FLORIDA case following a decision on a Hearing request.

2b. A request will be made for a Benefit Recovery review of the three SUNCAP cases.

Estimated Corrective
Action Date

Agency Contact and Telephone Number

- 1.& 2b. May 31, 2011
 2a. April 1, 2011
 1. & 2b. Cindy Mickler
- 1. & 2b. Cindy Mickler (850) 488-5342
- 2a. Suzanne Poirier (850) 921-2383

U.S. DEPARTMENT OF AGRICULTURE

Finding Number CFDA Number Program Title Compliance Requirement State Agency Federal Grant/Contract Number and Grant Year	FA 10-003 10.553, 10.555, 10.556, 10.559 Child Nutrition Cluster Activities Allowed or Unallowed, Allowable Costs/Cost Principles, Eligibility, and Reporting Florida Department of Education (FDOE) Various
Finding Type Prior Year Finding	Significant Deficiency Report No. 2010-165, Finding No. FA 09-001
Finding	FDOE management had not implemented certain access security controls for the Child Nutrition Program (CNP) System.
Criteria	Information Technology Best Practices
	Access Controls: Management should implement and document procedures that provide access control based on an individual's demonstrated need to view, add, or delete data. Access controls should include the use of individual user identifications (IDs) and passwords to allow for attributing user activities to the responsible user. Additionally, the risk of inappropriate or unnecessary access privileges can be reduced through the employment of such controls as documenting authorizations for system access, periodically reviewing the appropriateness of access privileges, and promptly removing the access privileges of former employees.
Condition	FDOE used the CNP System, a Web-based application and claims processing system in its administration of USDA Child Nutrition programs. The CNP System contains comprehensive maintenance utilities allowing online submission and approval of documents and claims via the Internet by FDOE personnel and sponsor users. Key features are: (1) through a single interface, information regarding sponsors, applications, claims, reports, and advances can be managed; (2) a single database contains core information that can be utilized across the Child Nutrition programs; (3) partially completed documentation can be saved online, allowing the user to complete the process at a later time; and (4) user access to the programs is administered by FDOE personnel and assigned by security groupings via login ID and password. The CNP System was used in the processing of approximately \$733 million in claims paid to sponsors during the 2009-10 fiscal year.
	Our audit disclosed that certain aspects of FDOE access security controls did not sufficiently reduce the risk of inappropriate or unnecessary access. We are not disclosing specific details of access security control deficiencies in this report to avoid the possibility of compromising FDOE security. However, we have notified appropriate FDOE personnel of these issues.
Cause	FDOE did not establish adequate access security controls for the CNP System.
Effect	Absent appropriate access security controls, the integrity of the data contained within the CNP System is subject to increased risk of compromise.
Recommendation	FDOE should establish adequate access security controls for the CNP System.
State Agency Response and Corrective Action Plan	Controls were either developed or revised to ensure appropriate documentation of system modifications. All system modification files and related information are stored in one location on the network drive, which is backed up at regular intervals by the FDOE Data Center. Access to the CNP System is now supported solely by user authorization forms. The user authorization form has been updated for 2011 and provides an electronically editable format. E-mail reminders and detailed instructions to food service directors to review staff

access to the CNP System and advise of any changes will be sent quarterly. FDOE has also revised existing policies and procedures governing system modifications.

The FDOE is currently engaged in the procurement process in search of a provider to manage the CNP system. Upon completion of this process, the selected provider's priorities will include further enhancement of existing access security controls.

Estimated Corrective June 2011 and upon completion of procurement process. Action Date

Agency Contact and Telephone Number

Martha K. Asbury (850) 245-0420

U.S. DEPARTMENT OF AGRICULTURE

Finding Number CFDA Number Program Title Compliance Requirement State Agency Federal Grant/Contract Number and Grant Year Finding Type	FA 10-004 10.558 Child and Adult Care Food Program (CACFP) Allowable Costs/Cost Principles, Eligibility Florida Department of Health (FDOH) Various Significant Deficiency
Finding	FDOH had not employed effective access security controls in the operation of the Management Information and Payment System (MIPS).
Criteria	Department of Health Information Security Policies and the Southwood Shared Resource Center (SSRC) Information Technology Security Policy Handbook, dated June 2010.
Condition	FDOH utilized MIPS to maintain the organizational and eligibility information of approved vendors and administer CACFP claim processing. MIPS is a Web-based system that facilitates the compilation of client information, provides a history of claims, allows the filing of monthly claims by vendors, and produces management reports. Approximately 1,650 vendors and 54 FDOH employees had access to MIPS. Our review disclosed that the access security controls in place did not sufficiently reduce the risk of inappropriate or unnecessary access. We are not disclosing specific details of access security control deficiencies in this report to avoid the possibility of compromising FDOH security. However, we have notified appropriate FDOH personnel of these issues.
Cause	CACFP had not established certain access security controls for MIPS.
Effect	Without adequate access security controls, the confidentiality, integrity, and availability of MIPS data and information technology resources may be at increased risk of compromise.
Recommendation	We recommend FDOH implement appropriate access security controls for MIPS.
State Agency Response and Corrective Action Plan	We concur. We have had the system's programmer make changes that meet access security control requirements for MIPS.
Estimated Corrective Action Date	Completed. Implemented appropriate access security controls on 01/11/11.
Agency Contact and Telephone Number	Annette Phelps (850) 245-4102

U.S. DEPARTMENT OF HOUSING AND URBAN DEVELOPMENT

Finding Number CFDA Number Program Title Compliance Requirement State Agency	FA 10-005 14.228, 14.255 Community Development Block Grants (CDBG) – State Administered Small Cities Program Cluster Allowable Costs/Cost Principles and Subrecipient Monitoring Florida Department of Community Affairs (FDCA)
Federal Grant/Contract Number and Grant Year	Various
Finding Type Prior Year Finding	Significant Deficiency Report No. 2010-165, Finding No. FA 09-007
Finding	FDCA management had not established appropriate internal controls regarding user access for the Grants Records Information Tracking System (GRITS).
Criteria	24 CFR 570.490, Recordkeeping requirements
	Information Technology Best Practices
	Access Controls: Management should implement and document procedures that provide access control based on an individual's demonstrated need to view, add, or delete data. Access controls should include the use of individual user identification (user IDs) and passwords to allow for attributing user activities to the responsible user. Additionally, the risk of inappropriate or unnecessary access privileges can be reduced through the employment of such controls as ensuring users participate in information security awareness training, documenting authorizations for system access, periodically reviewing the appropriateness of access privileges, and promptly removing the access privileges of former employees.
Condition	FDCA used GRITS to track CDBG grants and related activities, including subgrantee payments and monitoring efforts. CDBG expenditures totaled approximately \$51.8 million to 133 subgrantees during the period July 1, 2009, through June 30, 2010.
	Our review disclosed that, as similarly noted in the prior audit, security controls related to user access privileges needed improvement. Specific details of the issues are not disclosed in the report to avoid the possibility of compromising FDCA security. Appropriate FDCA personnel have been notified of the issues.
Cause	FDCA staff indicated that GRITS was being replaced by a new grants management system. As a result, no enhancements were made to GRITS and none were planned.
Effect	Absent appropriate security controls, the integrity of the data contained within GRITS could be compromised.
Recommendation	Until GRITS is replaced or no longer used to support critical grant activities, FDCA should ensure that GRITS security controls are enhanced to ensure access privileges are appropriately controlled.
State Agency Response and Corrective Action Plan	FDCA has contracted with an IT firm to improve GRITS to a web-based system and to update the centralized tracking system used by staff. This update includes security controls. Grant managers will only be able to enter and change information related to the contracts and the activities that they manage. Only a limited number of staff will have complete access to the system.
Estimated Corrective Action Date	6/30/11
Agency Contact and Telephone Number	Jackie Dupree, Community Program Manager (850) 922-1879

THIS PAGE INTENTIONALLY LEFT BLANK.

U.S. DEPARTMENT OF JUSTICE		
Finding Number CFDA Number Program Title	FA 10-006 (Interim Finding Nos. FDLE-1 and FOSCA-1) 16.803 Recovery Act – Edward Byrne Memorial Justice Assistance Grant (JAG) Program/Grants to States and Territories	
Compliance Requirement State Agency	Allowable Costs/Cost Principles Florida Department of Law Enforcement (FDLE) Florida Office of State Courts Administrator (FOSCA)	
Federal Grant/Contract Number and Grant Year	2009-SU-B9-0021	
Finding Type	Noncompliance and Significant Deficiency	
Finding	FOSCA submitted an agreement to FDLE which proposed the payment of indirect costs in excess of the amount allowed pursuant to Federal regulations. FDLE's review of the agreement did not detect the provisions allowing the excess indirect costs.	
Criteria	U.S. Department of Justice (USDOJ), Office of Justice Programs, 2009 Financial Guide, Part III, Chapter 17: <i>Indirect Costs</i> – The base to which the approved indirect cost rate is allowed to be applied includes only direct costs incurred by the organization with the exception of distorting items such as equipment, capital expenditures, pass-through funds, and each major subcontract or subgrant over \$25,000.	
Condition	During the 2009-10 fiscal year, FDLE entered into an agreement, totaling \$18,633,223, including indirect costs totaling \$819,000, with FOSCA to expand post-adjudicatory drug courts to reduce future prison admissions. The agreement contained a provision allowing FOSCA to apply its approved indirect cost rate to total FOSCA direct costs and, contrary to USDOJ guidance, to costs incurred by other governmental entities. FDLE approved the award with indirect costs totaling \$713,000 related to the application of FOSCA's indirect cost rate to approximately \$15.5 million of proposed costs to be incurred by other governmental entities.	
	In June 2010, FOSCA submitted its first reimbursement request which included \$2,203.47 in indirect costs based on costs incurred by other governmental entities. FDLE initially approved the reimbursement request for payment; however, subsequent to audit inquiry, FDLE disallowed FOSCA's reimbursement request which included the unallowable indirect costs.	
Cause	FOSCA management indicated that this grant was new to the agency and they were not familiar with all the grant requirements.	
	FDLE's agreement review procedures did not include a review of the base against which indirect costs would be charged to verify compliance with Federal regulations. Although FDLE reviewed the invoice to ensure it was in accordance with the approved agreement, FDLE did not ensure indirect costs billed by FOSCA complied with Federal regulations, prior to approving FOSCA's reimbursement request.	
Effect	FOSCA billed the Program for indirect costs not allowed pursuant to Federal regulations. Any FDLE payment of such unauthorized costs is subject to disallowance by USDOJ.	
Recommendation	In August 2010, FOSCA revised its reimbursement request to include indirect cost charges calculated only on qualifying expenditures incurred by FOSCA. FOSCA should ensure that charges for indirect costs comply with Federal regulations. Additionally, FDLE should enhance its review procedures, for both agreements and requests for reimbursement, to ensure that indirect costs authorized and paid comply with the limitations set forth in Federal regulations. FOSCA and FDLE should also modify the terms of the existing agreement to	

comply with applicable Federal regulations.

Florida Department of Law Enforcement

- **State Agency Response and Corrective Action Plan** FDLE has revised the Application Review Checklist and the Grant Adjustment Review Checklist to include a review of the base against which indirect costs would be charged to verify compliance with Federal regulations. The reimbursement request procedures have been amended to ensure that indirect costs authorized and paid comply with the limitations set forth in Federal regulations. In addition, the existing agreement with FOSCA has been amended to comply with applicable Federal regulations.
- **Estimated Corrective** Action Date The Application Review Checklist and the Grant Adjustment Review Checklist were revised on October 26, 2010 to include a review of the base against which indirect cost would be charged. The existing agreement with FOSCA was modified on September 27, 2010 to comply with applicable Federal regulations.

Agency Contact and
Telephone NumberClayton H. Wilder, Office of Criminal Justice Grants Administrator
(850) 617-1250

Florida Office of State Courts Administrator

State Agency Response and The FOSCA responded to findings of the Auditor General's Office immediately **Corrective Action Plan** following the meeting in June where the issue of indirect cost was discussed. 1) The FOSCA requested the indirect costs be removed on an expenditure report to FDLE that was submitted but pending payment. Consequently FOSCA was never paid any indirect costs associated with pass-through funds as had been approved by FDLE on the original program budget. 2) The Drug Court Expansion Program budget was adjusted to reflect a new indirect cost that follows the Federal regulations. The original indirect cost amount of \$819,000 was adjusted to \$82,230 and is based on only personnel charges and other non pass-through funds in accordance with the Federal regulations. 3) The FOSCA examined each County Grant-in-Aid agreement and each county's indirect cost plan. As a result, it was determined that four counties had been paid for indirect costs not allowed by Federal regulations. These counties were contacted and discussions began on how these funds would be reimbursed. To date, three of the four counties have returned the indirect funds, totaling \$813.90. Orange County still has an outstanding overpayment totaling \$1,365.83, but is expected to provide reimbursement soon. Currently, all eight counties participating in this project have adjusted their budgets to either take no indirect costs or to reflect indirect costs consistent with the Federal regulations. **Estimated Corrective** Immediately Action Date

Agency Contact and Telephone Number Jennifer Grandal (850) 922-5101

U.S. DEPARTMENT OF JUSTICE		
Finding Number CFDA Number Program Title	FA 10-007 (Interim Finding No. FDLE-2) 16.803 Recovery Act – Edward Byrne Memorial Justice Assistance Grant (JAG) Program/Grants to States and Territories	
Compliance Requirement State Agency	Reporting Florida Department of Law Enforcement (FDLE)	
Federal Grant/Contract Number and Grant Year	2009-SU-B9-0021	
Finding Type	Noncompliance and Significant Deficiency	
Finding	Contrary to U.S. Department of Justice guidance, FDLE reported unexpended cash advanced to other entities as expenditures on the quarterly Federal Financial Reports (SF-425). FDLE procedures were not adequate to ensure expenditures reported for the Program were in accordance with the selected basis of reporting.	
Criteria	U.S. Department of Justice, Office of Justice Programs Training and Technical Assistance GMS User Guide – GMS Financial Status Reports Module (SF-425) for Recipients - Financial Report (SF-425) <i>Key Terms – Accrual Basis; Cash Basis; and Expenditure</i>	
Condition	U.S. Department of Justice guidance provides that each recipient shall choose its type of accounting basis (accrual or cash) and that once the choice is made on the first SF-425 Federal Financial Report, the type selected is locked for subsequent reports. FDLE selected the accrual basis of accounting in which cash advances to other entities are to be reported once the advance is expended by the entity. Our review of FDLE's Federal Financial Reports for two quarters disclosed that the actual expenditures reported improperly included cash advances to other entities that had not been expended. FDLE reported Federal expenditures totaling approximately \$3 million and \$9.5 million on the Federal Financial Reports for the quarters ended December 31, 2009, and March 31, 2010, respectively. The amounts reported were overstated by approximately \$1.3 million and \$1.1 million, for the quarters selected for testing, or 77 percent and 13 percent of total Federal expenditures reported, respectively.	
Cause	FDLE staff based the expenditure data for the report on the amounts in the State's accounting system, which did not include accruals at the time the report was prepared. FDLE staff indicated that they wanted the reports to trace directly to the accounting system.	
Effect	Failure to provide accurate information limits the Federal Government's ability to properly administer the program.	
Recommendation	FDLE should revise its procedures to ensure expenditures are reported on the quarterly Federal Financial Reports in accordance with Federal Regulations and the selected basis of reporting.	
State Agency Response and Corrective Action Plan	FDLE's accounting records for expenditures are maintained on a cash basis except that accruals are recorded at year-end for statewide financial statement purposes. The expenditure accruals are not included in the SF-425 Report and the cash basis should have been selected. In September 2010, the U. S. Department of Justice approved our request to change our reporting basis from the accrual to the cash basis. All SF-425 reports for the quarter ended September 30, 2010, and future reports will be reported on the cash basis. On the cash basis, cash disbursements including cash advances are reported in the SF-425 Report.	

Estimated Corrective Action Date

Agency Contact and Telephone Number October 30, 2010

Teddy F. Payne, Finance and Accounting Administrator (850) 410-7165

U.S. DEPARTMENT OF JUSTICE		
Finding Number CFDA Number Program Title Compliance Requirement State Agency Federal Grant/Contract Number and Grant Year Finding Type	FA 10-008 (Interim Finding No. FDLE-3) 16.803 Recovery Act – Edward Byrne Memorial Justice Assistance Grant (JAG) Program/Grants to States and Territories Reporting Florida Department of Law Enforcement (FDLE) 2009-SU-B9-0021 Noncompliance and Significant Deficiency	
Finding	Contrary to American Recovery and Reinvestment Act (ARRA) reporting provisions, FDLE misstated the Total Amount of ARRA Expenditures on the quarterly Report on the Use of Funds (Section 1512 Report). In addition, FDLE reported the amount of disbursements made to subrecipients as the Total Amount of ARRA Funds Received/Invoiced on the Section 1512 Report. Further, FDLE procedures were not adequate to ensure expenditures and funds reported as received/invoiced for the Program were in accordance with applicable reporting requirements and reconciled to expenditures and funds received, as recorded in the State's accounting system.	
Criteria	 American Recovery and Reinvestment Act, Subtitle A, Section 1512 – Reports on Use of Funds U.S. Department of Justice, Office of Justice Programs 2009 Financial Guide for Recipients – Chapter 20: The American Recovery and Reinvestment Act of 2009 <i>Provisions of Section 1512(c)</i> 	
Condition	ARRA requires that FDLE submit for the JAG Program a quarterly report (Section 1512 Report). The Section 1512 report must contain the total amount of recovery funds received from the United States Department of Justice (USDOJ), the amount of recovery funds received that were expended or obligated to projects or activities, and a list of all projects or activities funded. Our review of the Section 1512 Report for the quarter ended March 31, 2010, disclosed that FDLE reported ARRA expenditures of \$9,219,717.95; however, supporting documentation indicated that ARRA expenditures actually totaled \$8,107,305.38, resulting in an overstatement totaling \$1,112,412.57, or approximately 14 percent. Our review of the Report also disclosed that FDLE used the same total when reporting the amount of ARRA funds received/invoiced, rather than using revenue data to determine the amounts received. Since the disbursement amount reported by FDLE as expenditures included all amounts received, including advances, the amount reported as received/invoiced was correct on the March 31, 2010, Section 1512 Report. However, FDLE's practice of using the amount reported as expenditures to report funds received/invoiced may lead to inaccuracies in the amount reported as received/invoiced on subsequent Section 1512 reports.	
	The deficiency noted in the finding regarding the quarterly Federal Financial Reports (SF-425) also contributed to the reporting errors described above for ARRA expenditures.	
Cause	FDLE staff based the expenditure data for the report on the Total Subaward Funds Disbursed amounts in the Department's Subgrant Information Management On-line (SIMON) System which, due to an error in the data extract, included amounts advanced to subrecipients but not expended. In addition, FDLE staff considered the subaward amounts in SIMON to be the amount received for the Program. FDLE staff did not reconcile amounts reported in SIMON to the State's accounting system.	

Effect	Failure to provide accurate information limits the Federal Government's ability to evaluate the Program. In addition, Section 1512 Report information is provided to the public as part of the transparency and oversight requirements of ARRA and, as such, is to provide additional accountability for the expenditure of public funds.
Recommendation	FDLE should revise its procedures to ensure that the quarterly Section 1512 Reports include only expenditures incurred and that the amount reported as received/invoiced is determined using applicable revenue accounts. In addition, FDLE should ensure the amounts reported in the Section 1512 Reports reconcile to the amounts recorded in the State's accounting system.
State Agency Response and Corrective Action Plan	Various federal guidelines provide that the Section 1512 Report may be prepared on either the cash or accrual basis. The March 2010 Report was prepared on the cash basis and included cash advances as permitted by the federal guidelines. Since the quarterly Federal Financial Report (SF-425) was approved in September 2010 by the U. S. Department of Justice to be prepared on the cash basis and to provide consistency in reporting, based on the accounting records, the subsequent Section 1512 Reports will also be prepared on the cash basis. Appropriate reconciliations will be made to the accounting records.
Estimated Corrective Action Date	January 2011
Agency Contact and Telephone Number	Clayton H. Wilder, Office of Criminal Justice Grants Administrator (850) 617-1250

Finding Number CFDA Number Program Title Compliance Requirement State Agency Federal Grant/Contract Number and Grant Year Finding Type	FA 10-009 (Interim Finding No. FAWI-1) 17.225 Unemployment Insurance Cash Management Florida Agency for Workforce Innovation (FAWI) Various Significant Deficiency
Finding	FAWI did not have procedures in place to ensure that amounts were accurately reported in the Cash Management Improvement Act (CMIA) Annual Report to the Florida Department of Financial Services (FDFS).
Criteria	The Cash Management Improvement Act of 1990; 31 CFR Part 205 §26, Preparing Annual Reports, and §27, Calculation of interest costs
Condition	FAWI is required to annually report to FDFS drawdown data related to the receipt of Federal funds for direct program costs, direct administrative costs, payroll costs, and indirect costs. This information is utilized in calculating the State's CMIA interest liability.
	We reviewed the annual report submitted by FAWI on November 6, 2009, for the 2008-09 fiscal year, and noted overstatements totaling \$3,003,303.31, the majority representing a \$3 million overstatement in direct program costs (benefit payments). Subsequent to our audit inquiry, FAWI submitted a revised report to FDFS correcting the \$3 million overstatement, and FDFS determined that the State's interest liability was overstated by approximately \$148.
Cause	FAWI staff manually entered data into a worksheet that was utilized to compile the CMIA Annual Report. Procedures that clearly explained the method of data collection and how to compile the report had not been established. In addition, no independent review was performed on the report prior to submission to FDFS.
Effect	Although the amount of the errors detected were not material to the Program, in the absence of adequate procedures to ensure the accuracy of data reported to FDFS, significant errors may occur in the State's interest liability calculation.
Recommendation	According to FDFS personnel, the overstatement will be reported as a prior year adjustment on the CMIA Annual Report for the 2009-10 fiscal year. FAWI should establish written procedures that clearly document the process of data collection and report preparation. The procedures should also provide for an independent review prior to report submission.
State Agency Response and Corrective Action Plan	FAWI will establish written procedures to enhance the steps outlined in the CMIA agreement guidance. FAWI staff will work with the FDFS CMIA Coordinator staff, in conjunction with the annual CMIA Agreement review, to update procedures for any identified needs and incorporate additional guidance provided. FAWI's procedures will clearly document the process of data collection and report preparation and will define a step to detect errors resulting from manual data entry, as occurred in this case. The procedures will also require independent review prior to submission to FDFS.
Estimated Corrective Action Date	March 31, 2011
Agency Contact and Telephone Number	Wayne Summerlin (850) 245-7348

Finding Number CFDA Number Program Title Compliance Requirement State Agency Federal Grant/Contract Number and Grant Year Finding Type	FA 10-010 (Interim Finding No. FAWI-2) 17.225 Unemployment Insurance (UI) Program Reporting Florida Agency for Workforce Innovation (FAWI) N/A Noncompliance and Significant Deficiency
rinding type	Noncompliance and Significant Denciency
Finding	FAWI did not accurately report data on the ETA 2112 - UI Financial Transaction Summary Report. In addition, FAWI did not perform a sufficient supervisory review to detect material errors.
Criteria	UI Reports Handbook No. 401, ETA 2112 UI Financial Transaction Summary
Condition	As the State agency responsible for administering the UI Program, FAWI is required to submit the ETA 2112 report to USDOL on a monthly basis. The ETA 2112 is a summary of data transactions in a state's unemployment fund. Transaction summaries reported include State unemployment insurance tax collections, regular benefits paid, Federal and State share of extended benefits paid, Federal temporary program benefits paid, and other transactions affecting the unemployment trust fund. USDOL utilizes the reported data along with other data reported on other statistical reports to study trends in financial aspects of the UI Program and as a basis for solvency studies.
	The report completed for the month ended September 30, 2009, included erroneous totals that were not detected by FAWI personnel prior to the submission of the report to USDOL. The following errors were disclosed by our audit.
	Line 13, column E – U.S. Treasury Interest Credits, FAWI reported \$618,768.16; however, the amount shown by supporting documentation totaled \$2,361,430.11, a difference of \$1,742,661.95.
	Line 17, column E – From Other States - Interstate Benefits, FAWI reported \$617,800.34; but provided documentation indicating the amount should have been \$550,078.57, a difference of \$67,721.77.
	Line 33, column F, Net Reimbursable Benefit Payments (Local Government and Other Political Subdivisions and Indian Tribes), FAWI reported \$6,691,510.43; however, a review of the financial records showed a total of \$9,691,510.43, a difference of \$3,000,000.
	Line 43, column E, To Other States – Interstate Benefits, FAWI reported \$3,254,271.37; but provided support for \$3,789,579.33, for a difference of \$535,307.96.
	While FAWI's procedures for the review of the ETA 2112 report required the preparer to submit the report and supporting documentation to supervisory staff for review, these procedures were not adequate to detect the errors described above. For example, some of the errors noted above were caused by FAWI staff using data for a State other than Florida. Although the other State was identified numerous times in the supporting documentation, this error was not detected by the supervisory review of the report.
Cause	According to FAWI management, increased workloads caused by the State's high unemployment rate and the additional responsibilities involved in administering American Recovery and Reinvestment Act funds, led to a more minimal review of the ETA 2112.
Effect	Material errors could occur and not be timely detected.

Recommendation	We recommend that FAWI follow its established procedures regarding the supervisory review of the ETA 2112 report to ensure unemployment insurance data is properly reported.
State Agency Response and Corrective Action Plan	The 2112 checklist was updated to detect the type of oversight that occurred here, and will continue to be reviewed and updated as needed. In addition, FAWI will continue to follow established procedures regarding the supervisory review of the ETA 2112 report in order to minimize the likelihood of errors and ensure unemployment insurance data is properly reported.
Estimated Corrective Action Date	Corrections of the ETA 2112 reporting errors were reflected on the March 2010 report. The updated checklist was in place by November 30, 2010.
Agency Contact and Telephone Number	Wayne Summerlin (850) 245-7348

Finding Number CFDA Number Program Title Compliance Requirement State Agency Federal Grant/Contract Number and Grant Year	FA 10-011 17.258, 17.259, 17.260 Workforce Investment Act (WIA) Cluster Reporting Florida Agency for Workforce Innovation (FAWI)
	AA186330955A12 – PY 2009, AA171150855A12 – PY 2008, AA160220755A12 – PY 2007, AA154730655 – PY 2006
Finding Type	Noncompliance
Finding	FAWI did not accurately report amounts listed on the Employment and Training Administration (ETA) 9130 reports.
Criteria	TEGL No. 16-99 (USDOL Training and Employment Guidance Letter), Change 1, WIA Financial Reporting; U.S. DOL ETA Financial Report Instructions (Basic Instructions for ETA – 9130, date July 8, 2008); 20 CFR 660.300, What definitions apply to the regulations for workforce investment systems under title I of WIA?; and 20 CFR 667.150(d), What reallocation procedures does the Secretary use?
Condition	States are required to submit quarterly ETA 9130 financial reports using USDOL instructions and clarifications as guidance. The reports are due no later than 45 calendar days after the end of the reporting quarter. For the period July 1, 2009, through March 31, 2010, FAWI prepared and submitted 181 ETA reports relevant to the State's Statewide Adult, Workforce Statewide Youth, Statewide Dislocated Worker, Local Adult, Local Youth, and Local Dislocated Worker Workforce Investment Grant Programs.
	Pertaining to the local area funding, TEGL No. 16-99 specified that Federal unliquidated obligations consist of obligations incurred against the local area funds for which an outlay (accrued expenditure) has not yet been recorded in the local entities' official accounting records. The amount should include the unexpended portion of awards to subgrantees and contractors. On the final Financial Status Report, this amount should be zero. Additionally, these instructions provide that amounts reported on the local ETA 9130 reports as Total Federal Obligations, which include the Federal unliquidated obligations, are required to include the aggregate of legal commitments made by all local grant recipients to pay for future activities. The legal commitments made by the local grant recipients are considered an obligation at the local level at the time of legal execution of applicable agreement(s). Also, the amount reported should not reflect the State's obligation of funds to the local areas.
	Contrary to USDOL instructions, FAWI did not have a procedure in place that collected and maintained the amounts of legal commitments made by the local grant recipients, therefore, the total obligations incurred at the local level were not reported as required. Instead, FAWI recorded the State's obligation of funds to the local grant recipients on the ETA 9130 reports.
Cause	FAWI staff was not familiar with the requirements outlined in the USDOL instructions.
Effect	FAWI management indicated that training for the appropriate staff had been provided, a process for capturing the new information had been developed, and changes in its methodology for reporting the obligations had been implemented effective with the June 30, 2010, quarter. For perspective, however, regarding the previous reports, for the quarter ending June 30, 2010, FAWI's new methodology for computing unliquidated obligations at the local level totaled \$36,059,928; whereas, under the previous methodology which reported the State's obligations, unliquidated obligations would have totaled \$104,806,590, a

	difference of \$68,746,662.
Recommendation	FAWI supervisory reviews of the reports should be used to ensure that future ETA 9130 reports are prepared in accordance with USDOL instructions.
State Agency Response and Corrective Action Plan	FAWI concurs with the finding. This finding was initially identified by the U.S. Government Accountability Office-American Recovery and Reinvestment Act (GAO-ARRA) review in March 2010. The issue was resolved after programming changes were made effective May 2010, in OSMIS (One Stop Management Information System) to permit the reporting of grant obligations. In addition, training was provided to the workforce boards on grant obligation reporting requirements.
Estimated Corrective Action Date	Completed; correctly reported beginning with the June 2010 Federal reporting cycle.
Agency Contact and Telephone Number	Wayne Summerlin (850) 245-7348

	C.S. DELARTMENT OF LADOR
Finding Number CFDA Number	FA 10-012 (Interim Finding No. FAWI-3) 17.207, 17.801, 17.804 17.258, 17.259, 17.260
Program Title	Employment Service (ES) Cluster Workforce Investment Act (WIA) Cluster
Compliance Requirement State Agency Federal Grant/Contract	Reporting Florida Agency for Workforce Innovation (FAWI)
Number and Grant Year	Various
Finding Type	Significant Deficiency
Finding	FAWI did not ensure that adequate information technology security controls had been established for the Employ Florida Marketplace System (EFM).
Criteria	29 USC 49i, Record keeping and accountability; 29 USC 2871(f), Fiscal and management accountability information systems; and National Institute of Standards and Technology, U.S. Department of Commerce, Special Publication 800-53, Revision 3
Condition	FAWI is responsible for administering the Federal workforce programs, and Section 445.004(2), Florida Statutes, designates Workforce Florida, Inc. (WFI), as the principal workforce policy organization for the State. As a collaborative effort between FAWI and WFI to provide employment services to the general public, WFI entered into a contract with a third-party vendor for the acquisition of a Web-based job listing services system, Employ Florida Marketplace (EFM). EFM maintains data, such as those related to labor exchange services provided to customers, and is used to create the performance reports submitted to the United States Department of Labor (USDOL) for the ES Cluster and WIA Cluster. USDOL uses the WIA Cluster performance reports to disseminate state-by-state comparisons of the information and to determine states' eligibility for incentive grants or to impose sanctions based on performance failures.
	Information technology (IT) security controls are the safeguards used to protect the confidentiality, integrity, and availability of the information system, including the data that is stored therein. Implementing adequate security controls is an integral step in the management of risk. Our audit disclosed that FAWI had not established adequate information technology security controls to ensure the confidentiality, integrity, and availability of the information in EFM. We noted the following:
	An excessive number (twenty) of individuals (i.e., 13 FAWI, 5 vendor and 2 WFI employees) were granted State administrator access to EFM. Such access allows these individuals to create and administer staff accounts.
	FAWI has established a process for requesting and granting access to IT systems through the use of standardized security agreement forms. Access to EFM is granted based on a completed and authorized security agreement form. FAWI's security agreement forms do not provide adequate information relative to the requested and granted level of access privileges to EFM.
Cause	There is a lack of oversight by FAWI's management related to those individuals who had been granted access to EFM. In addition, a listing of the available access privileges had not been depicted on the security agreement form for utilization by FAWI management.
Effect	Excessive numbers of employees with State administrator access and inadequate security agreement forms increase the risk of unauthorized access to EFM and the risk that the confidentiality, integrity, and availability of the data in EFM may be compromised.

Recommendation	We recommend FAWI limit the number of individuals granted State administrator access. We also recommend FAWI update the access authorization form to better reflect the access requested and granted.
State Agency Response and Corrective Action Plan	FAWI recently removed the ability to create new EFM accounts from all "State Administrators" except those with "Master Administrator" privileges. This brings the number of Administrators capable of creating new accounts to 9 [4 - FAWI, 2 - Workforce Florida Inc (WFI), 3 - Geographic Solutions (GeoSol)]. Additionally, all State Administrator accounts are currently under review to ensure that only those privileges necessary to perform the specified job function are assigned to the Administrator. To enhance its security posture, FAWI has updated its current Security Agreement Form and created a new form specific to the Employ Florida Marketplace Administration Site.
	The new "EFM Administration Site Security Form" allows each requestor's supervisor the ability to choose precisely the privileges needed. Each State Administrator was required to resubmit a request using the new form by 12:00 p.m. on December 3, 2010, or the account was to be suspended until the form was received. All State Administrator accounts were updated by close of business on December 3, 2010, to accurately reflect the new requests. All future requests for access to the EFM Administration Site will utilize this form. Additionally, all State Administrator accounts will be audited semi-annually hereafter, to ensure accounts properly reflect the Administrator's need. The next review is scheduled to begin in June 2011.
Estimated Corrective Action Date	December 3, 2010
Agency Contact and Telephone Number	Kevin Neal (850) 245-7145

THIS PAGE INTENTIONALLY LEFT BLANK.

U.S. DEPARTMENT OF TRANSPORTATION

Finding Number CFDA Number Program Title Compliance Requirement State Agency Federal Grant/Contract Number and Grant Year Finding Type Prior Year Finding	FA 10-013 20.205 Highway Planning and Construction Subrecipient Monitoring Florida Department of Transportation (FDOT) N/A Noncompliance and Significant Deficiency Report No. 2010-165, Finding No. FA 09-015
Finding	FDOT program managers did not always follow established procedures for receiving and reviewing subrecipient audit reports or maintaining project information in the Florida Single Audit Automated (FSAA) System.
Criteria	OMB Circular A-133 §400(d) <i>Pass-through entity responsibilities</i> ; and FDOT Procedure Topic No. 450-010-001-h, <i>Federal and Florida Single Audit</i> <i>Procedures</i>
Condition	FDOT's Office of Inspector General (OIG) established Federal and Florida Single Audit Procedures to help ensure compliance with Federal requirements regarding the receipt and review of OMB Circular A-133 audit reports. These procedures required FDOT program or project managers to document the receipt and review of subrecipient audit reports by completing a checklist in the FSAA System. The OIG provides listings of the projects for which checklists should be completed to the District Single Audit liaisons twice each year. The District liaisons work directly with the program or project managers to complete the appropriate checklists. Additionally, the OIG reviews the completed checklists for accuracy.
	As similarly noted in the prior audit, our tests of 21 subrecipient projects for which 21 audit reports were due to FDOT by no later than June 30, 2009, and for which program managers were to complete a checklist during the 2009-10 fiscal year, disclosed 11 instances of noncompliance with FDOT procedures as described below:
	Seven projects (2 located in FDOT District 4 and 5 located in FDOT District 7) for which checklists had not been entered into the system as of June 30, 2010. The audit reports were received by FDOT between March 20, 2009, and June 10, 2009.
	Two projects (1 located in FDOT District 1 and 1 located in FDOT District 3) for which checklists had not been timely entered into the System. The checklists were completed 37 and 72 days late.
	Two projects (located in FDOT District 4) for which the financial information on the checklist did not agree with that of the subrecipient audit report. For one project, \$2,149,879 was reported under CFDA No. 20.205 on the subrecipient audit report while the same amount was reported as State financial assistance on the checklist. For the other project, the expenditures for CFDA No. 20.205 were understated by \$880,279 on the checklist compared to the audit report. These errors were not detected during the OIG's review of the checklists.
	Additionally, our review of 21 subrecipient projects for which 20 audit reports were due to FDOT by no later than June 30, 2010, disclosed that FDOT did not timely receive or properly follow up to timely receive 4 audit reports for 5 projects (3 located in FDOT District 4, and 2 located in FDOT District 6) from the subrecipient. FDOT did not follow up on the 4 audit reports that were received 13 to 96 days late.

MARCH 2011	KEFORT NO. 2011-107
Cause	FDOT's procedures did not address the duties and responsibilities of the District Single Audit liaisons. Additionally, for instances where checklists had not been completed, the OIG did not follow up with the District Single Audit liaisons or supervisory staff to obtain the checklists. OIG reviews were not sufficient to detect errors in the preparation of the checklists.
Effect	The failure to follow procedures limited the accountability provided for Federal financial assistance awarded to subrecipients.
Recommendation	We recommend that FDOT revise its procedures to clearly outline the duties and responsibilities of the District Single Audit liaisons. Additionally, the OIG should perform timely follow-up procedures when checklists are not completed and strengthen its review to ensure that errors, if any, are appropriately detected and corrected.
State Agency Response and Corrective Action Plan	We concur with the findings as reported from the fieldwork of the Federal Awards Audit. FDOT program managers did not always follow established procedures for receiving and reviewing subrecipient audit reports or maintaining project information in the Florida Single Audit Automated (FSAA) System. The OIG has addressed this issue over the past year by conducting five compliance reviews, seven training classes and providing necessary guidance to the districts on an ongoing basis through routine e-mail correspondence and quarterly OIG newsletters. Compliance reviews conducted in the current fiscal year have identified issues regarding checklists not completed, timely receipt and review of financial reporting packages, a lack of reconciliation of FLAIR payments to the expenditures in the audit report and other areas where lack of oversight was noted. District management has been responsive to the compliance reviews and are in the process of implementing corrective actions.
	The two checklists identified in District Four are not completed due to discrepancies in the recipients audit report and entries missing or misstated on the Schedule of Expenditures. District staff has actively researched this issue. The OIG has conducted one training class this year at the request of District Seven. The OIG will continue to conduct compliance reviews and training classes throughout FYE 2011 to ensure compliance with state and federal regulation and ensure districts and project/program managers are aware of all single audit requirements. The OIG will also strengthen its current audit steps to ensure errors between checklists and audit reports are detected and corrected by district personnel.
	The department's Single Audit Procedure goes through a complete review and update every two years. The current procedure was approved by the Secretary in August 2009 and is scheduled for a review and update this summer. The procedure will be updated to include specific responsibilities of the district single audit liaisons. Currently, the role of the single audit liaisons is as representatives between the OIG and the district project/program managers. They assist with communications and distribution of materials to the districts.

Estimated Corrective Action Date	June 30, 2011
Agency Contact and	John Boone

Telephone Number

John Boone (850) 410-5828

U.S. DEPARTMENT OF TRANSPORTATION

Finding Number CFDA Number Program Title Compliance Requirement State Agency Finding Type	FA 10-014 20.205 Highway Planning and Construction Subrecipient Monitoring Florida Department of Transportation (FDOT) Significant Deficiency
Finding	FDOT did not have sufficient procedures in place to ensure the performance of during-the-award monitoring of subrecipients.
Criteria	OMB Circular A-133 §400(d) Pass-through entity responsibilities
	OMB <i>Circular A-133 Compliance Supplement</i> – A pass-through entity is responsible for during-the-award monitoring which includes reporting, site visits, regular contact, or other means to provide reasonable assurance that the subrecipient administers Federal awards in compliance with laws, regulations, and the provisions of contracts or grant agreements and that performance goals are achieved.
	FDOT Procedure Topic No. 525-010-300-d, Local Agency Program Manual
Condition	During the 2009-10 fiscal year, FDOT provided approximately \$147 million to subrecipients, of which \$87.7 million was provided to Local Agency Program (LAP) subrecipients. Our review of FDOT's LAP Manual disclosed that the Manual did not clearly address procedures for monitoring subrecipients. Specifically, the Manual did not require that during-the-award monitoring be performed or address how FDOT personnel were to perform and document during-the-award monitoring of subrecipients.
	In response to our inquiries regarding the procedures performed to monitor subrecipients, FDOT personnel indicated that during the construction of LAP projects, the subrecipient can monitor or hire a consultant engineer inspection firm (CEI) to monitor the project. FDOT provided further that regardless of whether the subrecipient hired a CEI or not, FDOT maintained oversight responsibility and monitored the subrecipients through certifications, project reviews, and project inspections (site visits).
	FDOT provided a list of 282 subrecipient projects subject to monitoring during the period July 1, 2009, through June 30, 2010. We requested the monitoring documentation for 25 LAP projects subject to monitoring. For 12 of the 25 LAP projects, FDOT was unable to provide documentation evidencing FDOT's performance of during-the-award monitoring.
Cause	FDOT management indicated that the final inspection met during-the-award monitoring requirements.
Effect	Without adequate procedures in place to monitor subrecipients, FDOT cannot ensure that subrecipients are being properly monitored for compliance with Federal requirements or achievement of performance goals.
Recommendation	We recommend FDOT appropriately monitor subrecipients during the award period. Additionally, we recommend that FDOT enhance its procedures to clearly provide for during-the-award monitoring. FDOT should ensure that procedures address the selection of subrecipients to be monitored, the frequency at which monitoring should be performed, the criteria used during the monitoring, and the documentation to be maintained.

State Agency Response and Corrective Action Plan	We concur with the recommendation and will develop procedures to address the selection of subrecipients to be monitored, the frequency at which monitoring should be performed, the criteria used during the monitoring, and the documentation to be maintained. Preliminary discussion with the State Construction Office Director and Production Support Office Manager has taken place to determine appropriate actions to be taken.
Estimated Corrective Action Date	February 2012
Agency Contact and Telephone Number	Roosevelt Petithomme (850) 414-4383

U.S. ENVIRONMENTAL PROTECTION AGENCY

Finding Number CFDA Number Program Title Compliance Requirement State Agency Federal Grant/Contract Number and Grant Year Finding Type	FA 10-015 66.468 Capitalization Grants for Drinking Water State Revolving Funds (DWSRF) Reporting Florida Department of Environmental Protection (FDEP) FS-98452204 (1/1/2004 - 12/31/2009), FS-98452205 (1/1/2005 – 12/31/2010), FS-98452206 (6/1/2006 – 12/31/2011), FS-98452207 (7/2/2007 – 12/31/2012), FS-98452208 (7/22/2008 – 12/31/2013) Opinion Qualification and Material Noncompliance
Finding	FDEP did not provide for and submit an annual audit required by the grant agreements.
Criteria	40 CFR 35.3165(d) – <i>Annual audit</i>
Condition	Federal regulations provide that at least once a year, the FDEP Office of the Inspector General, will conduct, or require to have independently conducted, a financial and compliance audit of the State Revolving Fund (SRF) and the operations of the SRF. The audit report is required to include an opinion on the financial statements, a report on internal controls, and a report on compliance of the SRF. During the 2008-09 fiscal year, DWSRF expenditures totaled \$31,657,435. The annual audit for the period July 1, 2008, through June 30, 2009, was due to USEPA by June 30, 2010. As of August 6, 2010, FDEP had not provided the required annual audit. According to FDEP staff, a two-year audit will be conducted covering the 2008-09 and 2009-10 fiscal years.
Cause	The annual audit was not performed because the audit work in the Inspector General's Office increased significantly due to the Office's oversight responsibilities related to the American Recovery and Reinvestment Act funding. Additionally, the Inspector General's Office did not consider this to be a high risk area as historically, audits and other reviews of the Program resulted in few, if any, audit findings.
Effect	Failure to provide the required annual audits may limit the ability of USEPA to properly account for Federal funds and administer the DWSRF Program.
Recommendation	FDEP should timely conduct and submit the required annual audit to USEPA.
State Agency Response and Corrective Action Plan	The Office of Inspector General concurs with the recommendation. The audit covering the fiscal years 2008-09 and 09-10 is expected to be completed by November 15th. The audit for 2010-11 will be assigned December 1 st and should be completed by January 31, 2011. The OIG will ensure auditors are cross trained so that adequate resources can be made available to perform the audit. The OIG will also consult with the USEPA and the Auditor General on ways to reduce duplication of effort resulting from the OMB Circular A-133 Audit and the audit required by 40 CFR.
Estimated Corrective Action Date	November 15, 2010
Agency Contact and Telephone Number	Joseph Aita (850) 245-3170

THIS PAGE INTENTIONALLY LEFT BLANK.

U.S. DEPARTMENT OF ENERGY

Finding Number CFDA Number Program Title Compliance Requirement State Agency Federal Grant/Contract Number and Grant Year Finding Type	FA 10-016 81.042 Weatherization Assistance for Low-Income Persons (WAP) Activities Allowed or Unallowed Florida Department of Community Affairs (FDCA) DE-EE0000209 Questioned Costs – \$5,067
Finding	FDCA did not obtain USDOE approval for the purchase of two used vehicles costing less than \$5,000 each.
Criteria	10 CFR 440.18(d)(6), <i>Allowable expenditures</i> include the cost of purchasing vehicles, except that any purchase of vehicles must be referred to USDOE for prior approval in every instance.
Condition	During the 2009-10 fiscal year, FDCA made payments totaling approximately \$33.3 million to 28 subgrantees. Our review of 12 payments to subgrantees totaling \$2,168,733 included four instances in which vehicles were purchased by subgrantees. For two of the four instances totaling \$5,067, USDOE approval was not obtained. Based on records provided by FDCA, these were the only two used vehicles purchased during the audit period.
Cause	FDCA misinterpreted USDOE Weatherization Program Notice 09-1B, effective March 12, 2009, which indicated that approval was required for the purchase of vehicles and equipment greater than \$5,000 in accordance with 10 CFR 440.18(d)(6).
Effect	Absent the required USDOE approval these vehicle costs were not adequately documented as allowable costs.
Recommendation	We recommend that FDCA obtain USDOE approval prior to purchasing vehicles regardless of cost.
State Agency Response and Corrective Action Plan	FDCA concurs with this finding and will comply with 10 CFR 440.18(d)(6) for all vehicle purchases.
Estimated Corrective Action Date	12/01/10
Agency Contact and Telephone Number	Paula L. Lemmo, Community Program Manager (850) 922-1844

U.S. DEPARTMENT OF ENERGY Finding Number FA 10-017 (Interim Finding No. FDCA-1) **CFDA Number** 81.042 **Program Title** Weatherization Assistance for Low-Income Persons (WAP) **Compliance Requirement** Activities Allowed or Unallowed and Allowable Costs/Cost Principles State Agency Florida Department of Community Affairs (FDCA) **Federal Grant/Contract** DE-FG26-07NT43105, DE-EE0000209 **Number and Grant Year** Finding Type Noncompliance and Significant Deficiency Questioned Costs - \$7,317,024.73 Finding FDCA had not established procedures to monitor whether certain types of costs incurred by subgrantees were supported by subgrantees' records, such as vendor invoices, time and attendance records, and allocation methods used by the subgrantees. Criteria OMB Circular A-87, Attachment A, Section C. 1.j., Basic Guidelines - To be allowable under Federal Awards, costs must be adequately documented Federal guidelines do not specifically define allowable administrative costs, but do indicate that USDOE expects to see consistency in how the grantee defines these costs and how they will be charged to either administration or to program operations. Condition During the 2009-10 fiscal year, FDCA made payments totaling approximately \$33.3 million to 28 subgrantees. These payments were made to subgrantees under Capacity, Regular, and Production contracts. Capacity contracts were for a period of up to six and one-half months and directed towards subgrantee capacity building for meeting increased production goals. Regular and Production contracts provide for the weatherization of homes. Federal guidelines provide that subgrantees may charge legitimate program support costs, such as salaries, space, utilities, and telephones to program operations instead of administrative costs. FDCA refers to these costs as "fee for service" costs. Additionally, Federal guidelines permit a separate budget category for OMB Circular A-133 audits. FDCA had established procedures to compare other costs, such as materials, labor, and health and safety costs, incurred by subgrantees to supporting records at either the time that payment requests were processed or when on-site monitoring was performed. However, those procedures did not require the verification of fee for service or A-133 audit costs to supporting records. Rather than requiring subgrantees to support fee for service costs, FDCA's automated request for payment form used a flat 30 percent rate to calculate the fee for service costs. In addition to the fee for service costs, FDCA procedures also provided for audit costs and subgrantee administrative costs of 5 or 10 percent depending on the award, which was calculated based on the total for material, labor, health and safety, and fee for service costs. FDCA did not obtain documentation to support the validity of audit costs or administrative costs charged to WAP. For the fiscal year ended June 30, 2010, FDCA records indicated that expenditures for fee for service, administration, and audit costs totaled \$5,628,480.63, \$1,629,094.10, and \$59,450.00, respectively. Cause FDCA indicated that at one time, supporting documentation was required, but subsequently FDCA determined that 30 percent approximated the costs being charged. However, the calculations and supporting data for determining the fee for service rate of 30 percent no longer exist as the calculations were performed in 1998.

62

Effect	Absent a monitoring procedure to periodically verify costs charged by subgrantees to supporting records, FDCA lacks assurance that amounts paid to subgrantees do not exceed actual costs incurred by the subgrantees and that all costs are allowable.
Recommendation	We recommend that FDCA require subgrantees to maintain documentation of all costs and that such documentation be periodically reviewed.
State Agency Response and Corrective Action Plan	FDCA will implement procedures to require the subgrantees to document cost and periodically review the documentation.
Estimated Corrective Action Date	12/31/2011
Agency Contact and Telephone Number	Paula L. Lemmo, Community Program Manager (850) 922-1844

U.S. DEPARTMENT OF ENERGY

Finding Number CFDA Number Program Title Compliance Requirement State Agency Federal Grant/Contract Number and Grant Year Finding Type	FA 10-018 (Interim Finding No. FDCA-2) 81.042 Weatherization Assistance for Low-Income Persons (WAP) Allowable Costs/Cost Principles Florida Department of Community Affairs (FDCA) DE-EE0000209
	Noncompliance and Significant Deficiency Questioned Costs – \$468,000
Finding	FDCA did not document that cost price analyses were performed when procuring services noncompetitively.
Criteria	10 CFR 600.236(b)(1) – <i>Procurement standards</i> – Grantees and subgrantees will use their own procurement procedures which reflect applicable State and local laws and regulations, provided that the procurements conform to applicable Federal law and the standards identified in this section.
	10 CFR 600.236(b)(9) – Grantees and subgrantees will maintain records sufficient to detail the significant history of a procurement. These records will include, but are not necessarily limited to the following: rationale for the method of procurement, selection of contract type, contractor selection or rejection, and the basis for the contract price.
	10 CFR 600.236(d)(4) – Procurement by noncompetitive proposals may be used only when the award of a contract is infeasible under other procurement methods and under certain circumstances. Cost analysis, i.e., verifying the proposed cost data, the projections of the data, and the evaluation of the specific elements of costs and profits, is required.
	10 CFR 600.236(f)(1) – Grantees and subgrantees must perform a cost or price analysis in connection with every procurement action including contract modifications. A cost analysis will be necessary when adequate price competition is lacking, and for sole source procurements.
	OMB Circular A-87, Attachment A, Section C.1.a. – Costs must be necessary and reasonable for proper and efficient performance and administration of Federal awards; C.2 – In determining reasonableness of a given cost, consideration shall be given to the restraints imposed by such factors as: sound business practices; arms length bargaining; Federal, State and other laws and regulations; and market prices for comparable goods or services; and <i>G.</i> <i>Interagency Services</i> – A standard indirect cost allowance equal to ten percent of the direct salary and wage cost of providing the interagency service (excluding overtime, shift premiums, and fringe benefits) may be used in lieu of determining the actual indirect costs of the service.
	Section 287.001, Florida Statutes, <i>Legislative intent</i> – The Legislature recognizes that fair and open competition is a basic tenet of public procurement. It is essential to the effective and ethical procurement of commodities and contractual services that detailed justification of agency decisions in the procurement of commodities and contractual services be maintained.
	Chief Financial Officer's Memorandum No. 04 (2005-06) - Non-competitive procurements must be supported by a detailed price and cost analysis. Costs must be reasonable, necessary, and allowable in accordance with State and Federal laws, rules, and regulations. Agencies must maintain documentation to evidence the agency's review.

Condition	Utilizing the exemption included in Section 287.057(5)(f)13, Florida Statutes, which indicates that services or commodities provided by governmental agencies are not subject to competitive solicitation, FDCA awarded contracts to the University Central Florida (UCF) and the University of Florida (UF) totaling \$498,750 and \$398,437, respectively, for training and program evaluation. Payments under the UCF contract totaled \$468,000 during the 2009-10 fiscal year. The UF contract was not effective until May 10, 2010, and no payments were made to UF during the 2009-10 fiscal year. FDCA did not maintain documentation demonstrating how it selected the universities or detailed price and cost analyses showing the reasonableness of contract costs proposed by the universities.
	Further, our review disclosed instances where contractual provisions governing indirect costs did not appear to comply with Federal regulations. Under OMB Circular A-87, Attachment A, Section G, <i>Interagency Services</i> , a standard indirect cost allowance equal to ten percent of the direct salary and wage costs of providing the interagency service (excluding overtime, shift premiums, and fringe benefits) may be used in lieu of determining the actual indirect costs disclosed the indirect cost allowance was to be calculated on projected costs that included fringe benefits, subcontract costs, expenses, and equipment costs.
Cause	Program staff indicated that they had limited experience with contractual services procurements prior to the large increase of funds received in the 2009-10 fiscal year.
Effect	Absent documented detailed analyses of the contract costs, FDCA cannot demonstrate that amounts paid were reasonable.
Recommendation	We recommend that FDCA ensure appropriate documentation is retained demonstrating the rationale for procurement methods and selection processes and the reasonableness of the contract price. Additionally, FDCA should perform a reconciliation of amounts paid to UCF to the actual costs incurred and ensure that funds provided in excess of actual costs are returned to FDCA.
State Agency Response and Corrective Action Plan	FDCA concurs that the procurement documents were not documented adequately to convey the purpose of utilizing the universities as a sole source for these two contracts.
	FDCA will provide both of the contracted universities with a copy of OMB Circular A-87, Attachment A, Section G, Interagency Services and request they provide documentation to support the calculated indirect cost to meet these guidelines. These contracts will be reconciled upon finalizing the scope of work. If it is determined that there has been excess paid out, those funds will be returned to FDCA.
Estimated Corrective Action Date	Procurement Methods 12/01/10; Reconciliation upon contract finalization
Agency Contact and Telephone Number	Paula Lemmo, Community Program Manager (850) 922-1844

U.S. DEPARTMENT OF ENERGY

Finding Number CFDA Number Program Title Compliance Requirement State Agency	FA 10-019 (Interim Finding No. FDCA-3) 81.042 Weatherization Assistance for Low-Income Persons (WAP) Cash Management Florida Department of Community Affairs (FDCA)
Federal Grant/Contract Number and Grant Year	DE-EE0000209
Finding Type	Noncompliance and Significant Deficiency
Finding	FDCA's procedures for advancing funds were not sufficient to ensure that the advances were limited to the minimum amounts needed and timed to be in accordance with immediate cash requirements of the subgrantees.
Criteria	10 CFR 600.221, <i>Payment</i> - Methods and procedures for payment shall minimize the time elapsing between the transfer of funds and disbursement by the grantee or subgrantee, in accordance with Treasury regulations at 31 CFR part 205.
	31 CFR 205.33 How are funds transfers processed?
	2009 Weatherization Contract Attachment E, Justification of Advance Payment
Condition	During the 2009-10 fiscal year, FDCA advanced approximately \$8.2 million to WAP subgrantees. Advances were made pursuant to contract terms which provided that the amount advanced may not exceed the expected cash needs of the subgrantee within the first three months of the contract term. FDCA did not deduct advanced amounts from the monthly reimbursements made to the subgrantee. Instead, the subgrantee was reimbursed for the entire amount of actual expenditures, which reestablished the full three month cash advance balance after each payment. According to FDCA procedures, the advanced amount is to be offset against the final contract payment and any remaining advance is to be refunded to FDCA by the subgrantee.
	Our review of nine subgrantee contracts with advances disclosed eight instances with advances totaling approximately \$3.3 million for which approximately \$2.2 million was advanced in excess of the amounts actually spent in the first three months. The number of days beyond three months that elapsed prior to the amount of the advance being expended in these eight instances ranged from 42 to 167 days.
Cause	FDCA did not periodically monitor the status of cash advances or make adjustments to the amount of the advances when subgrantees were not using the funds for WAP Program purposes as quickly as originally expected. FDCA staff indicated that, due to the unprecedented increase in funding from the American Recovery and Reinvestment Act, subgrantees were using their best estimates as to what production would be to calculate the advance amount and that some subgrantees were able to ramp up production faster than others.
Effect	FDCA lacked assurance that subgrantees minimized the time elapsing between the drawdown and disbursement of funds for WAP Program purposes.
Recommendation	We recommend that FDCA re-evaluate the necessity of providing subgrantees with three month advances. Additionally, FDCA should enhance its procedures to periodically evaluate the status of funds advanced to subgrantees and reduce reimbursements to subgrantees when advances are not expended timely. FDCA should also consider recapturing advanced amounts throughout the course of the contract rather than waiting until the final contract payment.
State Agency Response and Corrective Action Plan	FDCA will re-evaluate the necessity of providing subgrantees with a three month advance. FDCA will adopt procedures to periodically evaluate the status of the advance funds, and monitor them to assure advances are expended timely. As for the majority of these subgrantees, it would create a tremendous hardship for

	FDCA to recapture the advance funds prior to the latter portion of the contract period. FDCA agrees to monitor expenditures closely and work with the subgrantees to expend their advances adequately within the contract period.
Estimated Corrective Action Date	09/30/11
Agency Contact and Telephone Number	Paula Lemmo, Community Program Manager (850) 922-1844

U.S. DEPARTMENT OF ENERGY

Finding Number CFDA Number Program Title Compliance Requirement State Agency Federal Grant/Contract Number and Grant Year Finding Type	FA 10-020 81.042 Weatherization Assistance for Low-Income Persons (WAP) Subrecipient Monitoring Florida Department of Community Affairs (FDCA) DE-FG26-07NT43105 Noncompliance
Finding	FDCA monitoring visits did not always include the required number of client dwelling inspections for weatherization contracts awarded pursuant to the 2009-2011 State Plan.
Criteria	Weatherization Program Notices 09-1, <i>4.0 - Grantee Program Oversight (Program Monitoring),</i> Florida Weatherization Assistance Program 2009-2011 State Plan
Condition	USDOE program guidance requires that, during the annual subgrantee monitoring visits, grantees inspect at least five percent of all client dwellings weatherized by subgrantees and recommends inspection of more. FDCA's 2009-2011 State Plan provides that dwelling inspections will consist of six completed and reported jobs or ten percent of annual production whichever is greater. FDCA's subgrantee monitoring visits included monitoring of contracts awarded in accordance with the 2009-2011 State Plan (regular weatherization) and the 2009-2012 American Recovery and Reinvestment Act (ARRA) State Plan (ARRA weatherization), as well as any other active weatherization contracts.
	Our review of 3 on-site monitoring visits disclosed that the required number of inspections related to the ARRA weatherization contracts were completed during all three monitoring visits. However, for regular weatherization contracts, FDCA did not meet Federal or State Plan requirements regarding the number of inspections for regular weatherization contracts, as discussed below:
	➢ For 2 of the 3 site visits, FDCA inspected no dwellings and one dwelling, respectively, although at least 8 and 5 inspections, respectively, should have been performed to meet the level of five percent required by Federal guidance.
	Using the State Plan provisions, a total of 31 dwellings should have been inspected during the 3 monitoring visits, however, only 3 inspections were completed.
Cause	FDCA was concentrating on completing ARRA contract dwelling inspections.
Effect	In the absence of sufficient dwelling inspections, FDCA's assurance that subgrantees are properly weatherizing dwellings is reduced.
Recommendation	We recommend that FDCA ensure that sufficient dwelling inspections are completed in accordance with Federal guidelines and State Plan provisions.
State Agency Response and Corrective Action Plan	FDCA will ensure that sufficient dwelling inspections are completed in accordance with federal guidelines and State Plan provisions. Starting immediately, any on-site monitoring conducted by FDCA program staff will also include client dwellings weatherized under the 2009 weatherization agreements until a minimum of 5 percent of the homes are inspected. We anticipate this will be accomplished before the contract period ends.

Estimated Corrective Action Date

Agency Contact and Telephone Number 03/31/2011

Paula L. Lemmo, Community Program Manager (850) 922-1844

FA 10-021 FINDING NOT USED.

Finding Number CFDA Number Program Title Compliance Requirement State Agency Federal Grant/Contract Number and Grant Year Finding Type Prior Year Finding	FA 10-022 Various Various Cash Management Florida Department of Education (FDOE) Various Significant Deficiency Report No. 2010-165, Finding No. FA 09-016
Finding	FDOE management had not implemented certain systems development and modification controls for the Cash Advance and Reporting of Distributions System (CARDS) or finalized a current Information Systems Development Methodology (ISDM) manual. In addition, FDOE management had not established effective access security controls for CARDS.
Criteria	Information Technology Best Practices
	Systems Development Controls: Management should establish and maintain an ISDM outlining procedures, practices, and guidelines governing the initiation, concept, development, planning, requirements analysis, design, development, integration and test, implementation, operations, maintenance, and disposition of information technology. A complete and effective ISDM can reduce the risk that new systems or modifications may fail and not adequately satisfy user needs.
	Systems Modification Controls: Establishing controls over the modification of application programs (change management) helps to ensure that only authorized programs and authorized modifications are implemented. Program modification functions should operate independently of production functions. Only after the modification has been completed, has received both system testing and user acceptance testing, and has been approved by internal IT project management or the contractor and the user, should it be moved into production.
	Access Controls: Management should implement and document procedures that provide access control based on an individual's demonstrated need to view, add, or delete data. Access controls should include the use of individual user identifications (IDs) and passwords to allow for attributing user activities to the responsible user. Additionally, the risk of inappropriate or unnecessary access privileges can be reduced through the employment of such controls as documenting authorizations for system access, periodically reviewing the appropriateness of access privileges, and promptly removing the access privileges of former employees.
Condition	CARDS is a Web-based application that provides information on the financial status of Federally-funded projects that have been awarded to subrecipients. CARDS was utilized for the following major programs and program clusters for which FDOE provided approximately \$3.2 billion to subrecipients and State agencies during the 2009-10 fiscal year:
	84.010 and 84.389 – Title I, Part A Cluster 84.027, 84.173, 84.391, and 84.392 – Special Education Cluster (IDEA) 84.048 – Career and Technical Education – Basic Grants to States 84.367 – Improving Teacher Quality State Grants 84.394 and 84.397 – State Fiscal Stabilization Fund Cluster
	Our audit disclosed the following control deficiencies relating to CARDS:
	FDOE had not implemented policies and procedures governing application system development and maintenance for CARDS. Although FDOE had

developed a Department-wide ISDM, it remained in draft as of June 30, 2010.

- For ten completed program modifications, FDOE could not provide documentation supporting independent testing and approval of the change or that the modifications were independently moved from the test environment into the production environment.
- FDOE did not timely remove access privileges for two of the three employees having access to CARDS who had separated from FDOE during the 2009-10 fiscal year. For these two employees, the time elapsing from separation to the removal of access privileges ranged from 98 to 145 days.
- Certain other aspects of FDOE access security controls did not sufficiently reduce the risk of inappropriate or unnecessary access. We are not disclosing specific details of access security control deficiencies in this report to avoid the possibility of compromising FDOE security. However, we have notified appropriate FDOE personnel of these issues.
- Cause FDOE had not finalized its ISDM. Additionally, FDOE did not perform periodic reviews of access privileges for internal CARDS users.

Effect Absent current systems development and modification controls, the integrity, accuracy, and completeness of the CARDS data and reports are subject to increased risk of error. In addition, absent appropriate access security controls, the integrity of the data contained within CARDS is subject to increased risk of compromise.

- **Recommendation** FDOE should finalize its ISDM. Additionally, FDOE should implement procedures to periodically review all access privileges, both for internal and external users of CARDS.
- State Agency Response and Corrective Action Plan The FDOE continues to work towards having a fully promulgated ISDM. In the meantime to further this effort, the FDOE is in the process of creating an Information Technology Standards Workgroup (ITSW) to establish uniform information technology standards. The ISDM would come under this workgroup's review and approval to be formally adopted as a FDOE standard. FDOE is implementing the procedures contained in the draft ISDM while the final management approval is obtained.

Since August 2010, FDOE has documented the existing approval process through a web based change management system.

Although the two CARDS users did not have any activity after being terminated from FDOE, FDOE has enhanced its procedures by moving its CARDS access security to FDOE's centralized access control custodian. The access control custodian routinely reviews access privileges for all fiscal-related systems users, including CARDS users and takes any necessary actions.

Estimated Corrective	March 31, 2011
Action Date	April 30, 2011 for ISDM
Agency Contact and	Martha K. Asbury
Telephone Number	(850) 245-0420

Finding Number CFDA Number Program Title Compliance Requirement State Agency Federal Grant/Contract Number and Grant Year Finding Type	FA 10-023 84.010 Title I Grants to Local Educational Agencies Matching, Level of Effort, Earmarking Florida Department of Education (FDOE) S010A080009A 2008 Noncompliance
Finding	FDOE did not reduce allocations of Title I funding to a Local Educational Agency (LEA) that did not meet its maintenance of effort (MOE) requirement for the 2008-09 fiscal year.
Criteria	34 CFR Subpart D <i>Fiscal Requirements</i> - An LEA may receive its full allocation of funds only if the State Educational Agency (SEA) finds that either the combined fiscal effort per student or the aggregate expenditures of State and local funds, with respect to the provision of free public education in the LEA, for the preceding fiscal year was not less than 90 percent of the combined fiscal effort per student or the aggregate expenditures for the second preceding fiscal year.
	20 USC 7901 <i>Maintenance of Effort</i> - The SEA shall reduce the amount of the allocation of funds under the Title I Program in any fiscal year in the exact proportion by which a LEA fails to meet the fiscal effort requirement using the measure most favorable to the LEA.
Condition	Upon completion of its calculations in March 2010 of LEAs' fiscal efforts to meet the MOE requirements for the 2008-09 fiscal year, FDOE determined that 1 of the 67 LEAs did not meet the 90 percent threshold. Using the measure most favorable to the LEA, Taylor County District School Board (TCDSB) was required to expend \$7,682 per student in Title I funds in order to meet the MOE requirement. TCDSB expended \$7,354 per student for the 2008-09 fiscal year, resulting in a shortfall of \$328 (or 3.85 percent) per student for a total of \$970,383. However, FDOE did not reduce its allocation of Title I funds to TCDSB.
Cause	In response to our inquiry in October 2010, FDOE management indicated they were preparing a waiver request to USED on behalf of TCDSB.
Effect	Absent approval of a waiver, TCDSB's funding could be reduced by an amount equal to the amount of the MOE shortfall.
Recommendation	We recommend that FDOE promptly obtain a waiver or, as required by Federal law, FDOE must reduce TCDSB's allocation of Title I funds.
State Agency Response and Corrective Action Plan	In accordance with USED guidance on this issue, FDOE has prepared the request for a waiver of the Title I MOE requirement on behalf of the Taylor County School District. FDOE expects that the waiver request will be approved.
Estimated Corrective Action Date	Pending action by the USED
Agency Contact and Telephone Number	Martha K. Asbury (850) 245-0420

Finding Number CFDA Number Program Title Compliance Requirement State Agency	FA 10-024 84.010, 84.389; 84.027, 84.173, 84.391, and 84.392 Title I, Part A Cluster Special Education Cluster (IDEA) Reporting Florida Department of Education (FDOE)
Federal Grant/Contract Number and Grant Year	Various
Finding Type	Significant Deficiency
Finding	FDOE had not implemented certain access security controls for the K-12 Student and Staff Database System.
Criteria	Information Technology Best Practices
	Access Controls: Management should implement and document procedures that provide access controls based on an individual's demonstrated need to view, add, or delete data. Access controls should include the use of individual user identifications (IDs) and passwords to allow for attributing user activities to the responsible user. Additionally, the risk of inappropriate or unnecessary access privileges can be reduced through the employment of such controls as documenting authorizations for system access, periodically reviewing the appropriateness of access privileges, and promptly removing the access privileges of former employees.
Condition	FDOE utilized the K-12 Student and Staff Database System (System) to obtain from district school boards student counts categorized by age and special need and to obtain information about school staff. FDOE utilized data from the System to prepare the National Public Education Finance Survey (NPEFS) and the Report of Children and Youth with Disabilities Receiving Special Education. The data also supported other State and Federal reporting requirements, including the U.S. Department of Education's ED <i>Facts</i> initiative, which provided for the use of performance data in decision making processes. Title I and Special Education expended approximately \$1.7 billion in Federal awards for the 2009-10 fiscal year.
	Our audit disclosed that certain aspects of FDOE access security controls did not sufficiently reduce the risk of inappropriate or unnecessary access. We are not disclosing specific details of access security control deficiencies in this report to avoid the possibility of compromising FDOE security. However, appropriate FDOE personnel have been notified of these issues.
Cause	FDOE did not establish adequate access security controls for the K-12 Student and Staff Database System.
Effect	Absent appropriate access security controls, the integrity of the data contained within the K-12 Student and Staff Database System is subject to increased risk of compromise.
Recommendation	FDOE should establish adequate access security controls for the K-12 Student and Staff Database System.
State Agency Response and Corrective Action Plan	The issues that were identified in this audit review must be addressed by the North West Regional Data Center (NWRDC). However, FDOE will continue to develop and provide as recommendations to the NWRDC, mitigating security measures that ensure the confidentiality and integrity of FDOE data is maintained. These recommendations could impact several state agencies and will require NWRDC's action in order to implement.

Estimated Corrective Action Date

Agency Contact and Telephone Number Pending action by NWRDC.

Martha K. Asbury (850) 245-0420

Finding Number CFDA Number Program Title Compliance Requirement State Agency Federal Grant/Contract Number and Grant Year	FA 10-025 84.010, 84.389 Title I, Part A Cluster Subrecipient Monitoring, Special Tests and Provisions - Comparability Florida Department of Education (FDOE) S010A080009A 2008, S010A090009A 2009, and S389A090009A 2009
Finding Type	Noncompliance and Significant Deficiency
Finding	FDOE had not ensured that local educational agencies (LEAs) met comparability requirements.
Criteria	OMB Circular A-133 Compliance Supplement – June 2010, Special Tests and Provisions - Comparability; 20 USC 6321(c), Comparability of Services
Condition	Comparability is one of the fiscal requirements that LEAs must comply with to continue receiving Title I funds from one school year to the next. An LEA is considered to have met this requirement if the LEA has filed with FDOE a written assurance that the LEA has established and implemented procedures to have met the comparability requirement. FDOE should biennially monitor compliance with the comparability requirements.
	FDOE monitored LEA compliance with the comparability requirement every five years rather than at least biennially as required. Additionally, FDOE guidance provided that LEAs met comparability requirements if the LEA filed a written assurance that it had established and implemented a district-wide salary schedule, a policy to ensure equivalence among schools in teachers, administrators, and other staff, or a policy to ensure equivalence among schools in the provision of curriculum materials and instructional supplies. However, LEAs were to have satisfied all three requirements in order to meet Title I comparability requirements.
Cause	FDOE did not monitor LEA compliance at least once every two years. Also, FDOE's guidance to its LEAs was not sufficient to ensure compliance with the comparability requirements.
Effect	Noncompliance with comparability requirements may result in a loss of funds for the LEAs.
Recommendation	We recommend that FDOE monitor LEA compliance with comparability requirements at least once every two years. We also recommend that FDOE revise its guidance to LEAs to specify that assurances must be provided for all three requirements.
State Agency Response and Corrective Action Plan	The FDOE has completed all actions required by the USED in regard to this issue. In August 2010, FDOE program staff submitted to the USED, the revised Comparability Technical Assistance Paper with revised guidance to LEAs related to the requirements for the (1) Assurances option and (2) Average Per Pupil Expenditures for Instructional Services option. In November 2010, FDOE program staff re-issued the revised guidance to LEAs making them aware of the requirement that LEAs who select the Assurance option must provide written assurance that it had (1) established and implemented a district-wide salary schedule; (2) a policy to ensure equivalence among schools in teachers, administrators, and other staff; and (3) a policy to ensure equivalence among schools in the provision of curriculum materials and instructional supplies. Please note that FDOE guidance has always included this requirement. Beginning with the 2010-2011 school year, FDOE program staff developed a proposed schedule to review LEAs source documents at least once every two years. Additionally, FDOE program staff have revised the online reporting

template to capture updated and/or new requirements for the options available for calculating comparability.

Currently, FDOE program staff is in the process of reviewing LEA's 2010-11 annual online comparability reports, written comparability procedures, and source documentation. The FDOE program staff continues to provide ongoing technical assistance to LEAs regarding comparability requirements.

Estimated Corrective Action Date

April 2011 and ongoing

Agency Contact and Telephone Number Martha K. Asbury (850) 245-0420

Finding Number CFDA Number Program Title Compliance Requirement State Agency Federal Grant/Contract Number and Grant Year Finding Type	FA 10-026 84.027, 84.173, 84.391, and 84.392 Special Education Cluster Matching, Level of Effort, Earmarking Florida Department of Education (FDOE) H027A08004A 2008, H173A080027 2008, H391A090024A 2009, and H392A090027A 2009 Opinion Qualification and Material Noncompliance
Finding	FDOE did not meet the maintenance of effort (MOE) requirement for the 2008-09 fiscal year.
Criteria	20 USC 1412(a)(18) <i>Maintenance of State Financial Support</i> – The State must not reduce the amount of State financial support for special education and related services below the amount of that support for the preceding fiscal year.
Condition	During the 2008-09 fiscal year, FDOE was required to expend \$5,952,355,019 in State funds in order to meet the MOE requirement. However, according to FDOE's calculations completed in November 2010, eligible MOE expenditures totaled \$5,851,376,068, resulting in a shortfall of \$100,978,951 (approximately 1.7 percent).
Cause	Because of continuing economic difficulties in Florida, available General Revenue moneys were insufficient to meet the MOE requirement. Additionally, FDOE management indicated that the calculation process was started in Spring 2010. However, a replication of the process resulted in significant inconsistencies causing a delay in finalizing the MOE calculation. FDOE management also indicated that FDOE would seek a waiver from USED.
Effect	USED could reduce the allocation of funding for special education in an amount equal to the amount by which FDOE failed to meet the requirement.
Recommendation	We recommend that FDOE promptly request a waiver.
State Agency Response and Corrective Action Plan	FDOE has prepared a request for a waiver of the special education MOE requirement for the 2008-09 fiscal year and anticipates that this request will be approved by USED.
Estimated Corrective Action Date	Pending action by the USED.
Agency Contact and Telephone Number	Martha K. Asbury (850) 245-0420

Finding Number CFDA Number Program Title Compliance Requirement State Agency	FA 10-027 84.032 Federal Family Education Loans (FFEL) Reporting and Special Tests and Provisions Florida Department of Education (FDOE)
Federal Grant/Contract Number and Grant Year	Various
Finding Type	Significant Deficiency
Prior Year Finding	Report No. 2010-165, Finding No. FA 09-020; Report No. 2010-199, Finding Nos. 1 through 6
Finding	The FDOE Office of Student Financial Assistance uses the Federal Family Education Loans Program (FFELP) System to process and track loan applications, post borrower payments and other types of collections, and process claims submitted by lenders. In our Information Technology operational audit report No. 2010-199, dated June 2010, we disclosed in findings Nos. 1 through 6, deficiencies related to the FFELP System regarding security administration procedures, access privileges, user identification and authentication, and program change controls that we consider to be significant deficiencies. Details

are included in that report.

of the findings and recommendations, as well as FDOE management's response

Finding Number CFDA Number Program Title Compliance Requirement State Agency Federal Grant/Contract Number and Grant Year Finding Type	FA 10-028 84.048 Career and Technical Education – Basic Grants to States (CTE) Allowable Costs/Cost Principles Florida Department of Education (FDOE) V048A090009A 2009 and V048A080009A 2008 Noncompliance Questioned Costs – \$610,894.17 (Federal Grant No. V048A090009A 2009)
Finding	FDOE was continuing to negotiate an agreement on its time distribution system with USED, and, as a result, FDOE did not obtain periodic certifications for employees whose salaries and benefits were paid solely from CTE Program funds.
Criteria	OMB Circular A-87, Attachment B, Section 8.h., Support of salaries and wages
Condition	During the 2009-10 fiscal year, FDOE expended CTE funds totaling \$66,192,474 of which \$1,728,548 represented salary and benefit costs for FDOE employees. Our audit disclosed that FDOE did not properly support salaries and benefits totaling \$610,894 for 13 employees that were paid solely from CTE Program funds.
	FDOE's current time distribution system was implemented under a Cooperative Audit Resolution and Oversight Initiative (CAROI) agreement in 1996 with revisions in 1998 that included USED approval of a waiver for semiannual certifications. In February 2008, USED reviewed FDOE's substitute time distribution system and made several recommendations for changes to the system, including reinstating the semiannual certification requirement for employees working solely on one program. In response, in a letter dated May 9, 2008, FDOE agreed with the recommendation to reinstate the semiannual certification requirement. However, FDOE management indicated that they had not reinstated the semiannual certification requirement with USED had yet to be finalized.
Cause	Revisions to the time distribution agreement had not been finalized.
Effect	Absent the periodic certifications, some salary costs charged to the Program were not substantiated.
Recommendation	We recommend that FDOE complete negotiations with USED on its time distribution system and obtain appropriate certifications for employees working solely on the CTE Program.
State Agency Response and Corrective Action Plan	As discussed during the audit meetings, the substantiation of the salary costs charged to the program is fully consistent with the requirements of the existing approved substitute system. FDOE continues to negotiate with appropriate entities within the USED to complete enhancements to the existing system.
Estimated Corrective Action Date	July 1, 2011, pending the negotiations with USED.
Agency Contact and Telephone Number	Martha K. Asbury (850) 245-0420

Finding Number CFDA Number Program Title Compliance Requirement State Agency Federal Grant/Contract Number and Grant Year Finding Type	FA 10-029 84.126 and 84.390 Vocational Rehabilitation Cluster (VR) Allowable Costs/Cost Principles Florida Department of Education (FDOE) H390A090086 2009, H126A090086 2009, H126A090087 20009, H126A100087 2010, and H126A100086 2010 Opinion Qualification, Material Noncompliance, and Material Weakness Questioned Costs – \$53,332,565.84 (Federal Share - \$43,773,455.44; Federal Grant Nos. H390A090086 2009 – \$1,266,388.83, H126A090086 2009 - \$8,774,002.59, H126A100086 2010 - \$24,878,824.34, H126A090087 2009 - \$2,258,475.89, and H126A100087 2010 - \$6,595,763.79)
Finding	FDOE was continuing to negotiate an agreement on its time distribution system, and, as a result, FDOE did not maintain appropriate records to support salaries and benefits charged to the VR Program.
Criteria	OMB Circular A-87 Attachment B, Section 8.h., Support of Salaries and Wages
Condition	During the 2009-10 fiscal year, FDOE expended VR funds totaling \$172,039,986 of which \$53,332,566 represented salary and benefit costs for FDOE employees. Our audit disclosed that FDOE did not obtain periodic certifications for employees whose salaries and benefits were paid solely from VR funds. Additionally, FDOE used an outdated time distribution system to allocate employee salary and benefit costs across multiple programs.
	FDOE's current time distribution system was implemented under a Cooperative Audit Resolution and Oversight Initiative (CAROI) agreement in 1996 with revisions in 1998 that included USED approval of a waiver for semiannual certifications. In February 2008, USED reviewed FDOE's substitute time distribution system and made several recommendations for changes to the system, including reinstating the semiannual certification requirement for employees working solely on one program and modifying the methodology used for employees working on multiple programs.
	In response, in a letter dated May 9, 2008, FDOE agreed to reinstate the semiannual certification requirement while expressing concerns about changing the methodology for employees working on multiple programs. FDOE management indicated that an agreement with USED to change the time distribution system had been drafted but not yet finalized. Pending a final agreement, FDOE had not reinstated the semiannual certification requirement or made the recommended changes to its time distribution system.
Cause	Revisions to the time distribution agreement had not been finalized.
Effect	Absent appropriate documentation, FDOE had not fully substantiated the salary costs charged to the Program.
Recommendation	We recommend that FDOE complete negotiations with USED on its time distribution system and obtain appropriate certifications.
State Agency Response and Corrective Action Plan	As discussed during the audit meetings, the substantiation of the salary costs charged to the program is fully consistent with the requirements of the existing approved substitute system. FDOE continues to negotiate with appropriate entities within the USED to complete enhancements to the existing system.
Estimated Corrective Action Date	July 1, 2011, pending the negotiations with USED.
Agency Contact and Telephone Number	Martha K. Asbury (850) 245-0420

Finding Number CFDA Number Program Title Compliance Requirement State Agency Federal Grant/Contract Number and Grant Year Finding Type Prior Year Finding	FA 10-030 84.126 and 84.390 Vocational Rehabilitation Cluster (VR) Allowable Costs/Cost Principles Florida Department of Education (FDOE) H390A090086 2009, H126A090086 2009, H126A090087 20009, H126A100087 2010, and H126A100086 2010 Significant Deficiency Report No. 2010-165, Finding No. FA 09-022
Finding	FDOE did not always timely authorize expenditures for client services.
Criteria	34 CFR 361.50(e), Written policies governing the provision of services for individuals with disabilities. Authorization of Services
	According to Division of Vocational Rehabilitation (DVR) written procedures related to the nature and scope of vocational rehabilitation services, the authorization for such services is generally required to be documented prior to or at the same time the services are requested or purchased, except in certain situations. Similarly, Division of Blind Services (DBS) written procedures state that services must be authorized prior to service provision.
Condition	During the 2009-10 fiscal year, FDOE expended \$86,027,885.01 for client services. We tested 30 client services expenditures totaling \$20,985.37. Our audit disclosed that the services associated with 10 of these expenditures totaling \$7,627.76 were authorized or approved by the supervisor 1 to 23 days after services were completed. The 10 expenditures were for medical and vocational services, transportation, and books.
Cause	Established procedures with regard to the authorization of client services were not always followed by personnel.
Effect	Prior authorization of client services assists FDOE management in maintaining adequate fiscal control of program activities. It also provides additional assurances concerning the allowability of costs.
Recommendation	We recommend that FDOE take steps to increase the rate of compliance with prescribed procedures regarding the authorization and approval of client services.
State Agency Response and Corrective Action Plan	FDOE's Division of Vocational Rehabilitation continues to address adherence to prescribed procedures in Supervisory Training and New Counselor Training, through communication with Area staff, and through performance reviews. DVR has developed an automated supervisor approval process in the Rehabilitation Management Information System (RIMS) to address this issue, and it is anticipated that this process will be available later this year. This process is ongoing.
	FDOE's Division of Blind Services now reviews authorizations monthly with appropriate Client Services staff to identify any violations of the procedure prohibiting the initiation of services before they are fully authorized. Additionally, to ensure that staff are held accountable, language has been added to performance evaluations to reflect the importance of complying with this requirement.
Estimated Corrective Action Date	February 1, 2011 and ongoing
Agency Contact and Telephone Number	Martha K. Asbury (850) 245-0420

Finding Number CFDA Number Program Title Compliance Requirement State Agency Federal Grant/Contract Number and Grant Year	FA 10-031 84.126 and 84.390 Vocational Rehabilitation Cluster Reporting Florida Department of Education (FDOE) Various
Finding Type	Significant Deficiency
Finding	FDOE did not ensure that adequate information technology security controls had been established for the Accessible Web-Based Activity and Reporting Environment (AWARE) System.
Criteria	Information Technology Best Practices
	Access Controls: Management should implement and document procedures that provide access control based on an individual's demonstrated need to view, add, or delete data. The risk of inappropriate or unnecessary access to information can be reduced through the use of security controls to ensure that systems are accessible only to authorized users and for authorized uses. Effective management of system access privileges includes the use of individual user identifications (IDs) and passwords to allow for attributing user activities to the responsible user, periodically reviewing the appropriateness of access privileges, and promptly removing the access privileges of former employees.
Condition	AWARE is a Web-based case management system used to manage and track vocational rehabilitation and independent living services for individuals who are blind or visually impaired and to provide data for various reports. The AWARE System was used in the processing of approximately \$15.9 million in claims paid for client services during the 2009-10 fiscal year.
	Our audit disclosed the following control deficiencies relating to the AWARE System:
	Two of ten active user accounts did not appear necessary. As of June 29, 2010, one user had not accessed the system for 474 days. The other user never accessed the system between receiving access on November 30, 2005, and separating from FDOE in September 2008. Following audit inquiry, access for both users was removed on June 29, 2010.
	FDOE did not timely remove access privileges for six of ten employees having access to AWARE and who had separated from FDOE. As of June 30, 2010, access remained active for these six users for lengths of time ranging from 4 to 279 days after their separation dates.
	According to FDOE staff, system administrator access capabilities to the AWARE System were granted to staff of the contractor for systems development and maintenance requests. However, the user account remained active on a continuous basis rather than being activated on an as needed basis. Additionally, there were no formal monitoring procedures in place to ensure access was only for authorized contractor employees and that data integrity was maintained during and after systems development and maintenance performed by the contractor.
	Certain other aspects of FDOE access security controls did not sufficiently reduce the risk of inappropriate or unnecessary access. We are not disclosing specific details of access security control deficiencies in this report to avoid the possibility of compromising FDOE security. However, we have notified appropriate FDOE personnel of these issues.

MARCH 2011	REPORT NO. 2011-167
Cause	Although FDOE had developed access security control procedures for AWARE, the procedures were not fully implemented as of June 30, 2010.
Effect	Absent appropriate monitoring of authorized users and their access privileges, the possibility exists that information may be destroyed, disclosed, or otherwise compromised.
Recommendation	We recommend that FDOE fully implement and follow its access security control procedures to ensure that access is appropriate and that access is promptly removed upon an employee's or user's separation.
State Agency Response and Corrective Action Plan	Procedures have been developed, implemented, and quality assurance measures put in place within DBS to address the audit issues pertaining to timely termination of AWARE accounts upon employee or contractor separations. Additionally, the confidential security control issue has been resolved.
	Procedures will be developed and implemented by March 31, 2011, to close all AWARE accounts that have been inactive for 60 days.
	The system administrator access issue has been substantially resolved. Currently, system access is granted to contractors only on an as-needed basis and revoked immediately after the requested maintenance or enhancement action is completed. Procedures are being revised to reflect this functional change in contractor system administrator access and will be complete March 30, 2011.
Estimated Corrective Action Date	March 31, 2011 and ongoing
Agency Contact and Telephone Number	Martha K. Asbury (850) 245-0420

FA 10-032 FINDING NOT USED.

Finding Number CFDA Number Program Title	 FA 10-033 84.394 and 84.397 State Fiscal Stabilization Fund (SFSF) Cluster Education State Grants, Recovery Act - Education Stabilization Fund Government Services, Recovery Act
Compliance Requirement State Educational Entity Administering State Agency	Activities Allowed or Unallowed and Allowable Costs/Cost Principles University of Florida (UF) Florida Department of Education (FDOE)
Federal Grant/Contract Number and Grant Year	011-5920S-0CZ10; July 1, 2009 – June 30, 2010
Finding Type	Noncompliance and Significant Deficiency Questioned Costs – \$411,559.38
Finding	The institution used funds for past debt, which was an unallowable charge on the grant.
Criteria	U.S. Department of Education's publication <u>Guidance on the State Fiscal</u> <u>Stabilization Fund Program</u> (April 2009), Section IV-7
Condition	In July 2009, the institution paid, from non-SFSF funds, the final installment of \$411,559.38 on a leased MRI system. This MRI system was then used as a trade-in toward the purchase, also from non-SFSF funds, of a new MRI system. In December 2009, the institution transferred the charges for the final payment on the leased, and subsequently traded, MRI system to the grant.
Cause	At the time of the transfer, the institution believed the transferred payment represented an appropriate charge to the grant.
Effect	When unallowable costs are charged to the program, the institution may be required to return disallowed costs.
Recommendation	The institution should limit charges to grants to allowable costs and consult with the grantor agency as to the resolution of the questioned costs.
UF Response and Corrective Action Plan	The University reported the expenditure to FDOE in a quarterly report. There was no indication there was a problem with the expenditure until it was brought to the University's attention by the Auditor General. This transaction involved the purchase of an MRI with ARRA and non-ARRA funds plus the trade-in value of an older MRI. There were enough non-ARRA funds involved in the transaction such that the University could have used those funds to pay off the debt on the traded-in MRI. Thus, this is not a question of the University using federal funds to pay off past debt. In sum, it is the University's position that the ARRA funds, along with other non-ARRA funds, were ultimately used to purchase the new MRI as well as for equipping the new veterinary teaching hospital. The charge posted to the Federal award for the MRI is reasonable, allowable, and allocable.
Estimated Corrective Action Date	No corrective action necessary
UF Contact and Telephone Number	Matthew Fajack, Vice President and Chief Financial Officer (352) 392-2204
Auditor's Remarks	The institution, in its response, indicated that it could have used non-ARRA funds to pay off the debt on the traded-in MRI and this is not a question of the institution using Federal funds to pay off past debt. However, the point of our finding is that the institution, through the above-noted transfer, used ARRA funds to make a payment on past debt, which is not an allowable charge to the grant.

Finding Number CFDA Number Program Title Compliance Requirement State Agency Federal Grant/Contract Number and Grant Year	FA 10-034 84.394 and 84.397 State Fiscal Stabilization Fund (SFSF) Cluster Matching, Level of Effort, Earmarking Florida Department of Education (FDOE) S394A090010A 2009
Finding Type	Opinion Qualification and Material Noncompliance
Finding	FDOE did not meet the SFSF maintenance of effort (MOE) requirement for the Education State Grants for the 2009-10 fiscal year due to insufficient availability of MOE funds.
Criteria	State Applications – Maintenance of effort requirements under section 14005 (d)(1) of the Recovery Act
	In each of fiscal years 2009, 2010, and 2011, the State will maintain State support for elementary and secondary education and institutions of higher education at least at the level of such support in fiscal year 2006.
Condition	During the 2009-10 fiscal year, FDOE was required to expend \$9,125,618,593 and \$3,268,590,344 in State funds for elementary and secondary education and institutions of higher learning, respectively, in order to meet the MOE requirement for SFSF Education State Grants. Eligible MOE expenditures totaled \$8,079,525,471 and \$3,094,599,228 for elementary and secondary education and institutions of higher learning, respectively, resulting in shortfalls of \$1,046,093,122 (11.5 percent) and \$173,991,116 (5.3 percent).
	FDOE originally requested a waiver from USED in May 2009. The waiver request was subsequently revised in December 2009 and November 2010. However, as of January 2011, USED had not approved the waiver.
Cause	Because of continuing economic difficulties in Florida, General Revenue moneys available for the SFSF Education State Grants MOE requirement were not sufficient.
Effect	Absent approval of the MOE waiver, FDOE could be subject to termination of the grant and disallowance of some grant costs.
Recommendation	We recommend that FDOE continue to pursue the waiver request with USED.
State Agency Response and Corrective Action Plan	FDOE continues to follow all USED guidelines and requests with respect to the application for SFSF funds and the MOE waiver. We have received verbal confirmation that the waiver will be approved shortly.
Estimated Corrective Action Date	USED approval is expected by March 31, 2011.
Agency Contact and Telephone Number	Martha K. Asbury (850) 245-0420

THIS PAGE INTENTIONALLY LEFT BLANK.

Finding Number CFDA Number Program Title Compliance Requirement	FA 10-035 84.032, 97.004, and 97.067 Federal Family Education Loans (FFEL) Homeland Security Cluster Other
State Agency Finding Type	Florida Department of Education (FDOE) Significant Deficiency
Finding	FDOE procedures for preparing the Schedule of Expenditures of Federal Awards (SEFA) data form were not sufficient to ensure amounts reported were accurate.
Criteria	OMB Circular A-133, Section §205 Basis for determining Federal awards expended - The determination of when an award is expended should be based on when the activity related to the award occurs. The value of Federal awards expended under loan programs should be the value of new loans made or received during the fiscal year plus the balance of loans from previous years for which the Federal Government imposes continuing compliance requirements.
	To reasonably ensure the accuracy and completeness of the State's SEFA, the Florida Department of Financial Services (FDFS) prepared the SEFA Instructions, which required State agencies to prepare a SEFA data form and certify its accuracy. Included were specific instructions for each column of the data form. FDFS accumulated the information reported on the agencies' SEFA data forms to prepare the State's SEFA.
	FDFS instructions required that the value of loan guarantees should be reported in the Total Expenditures column. FDFS instructions also required that amounts provided (subgranted) to other State entities were to be reported in the column "Subgranted to State of Florida Entities." State of Florida Entities included State Agencies, State Universities, State Colleges, and State Community Colleges. Other amounts provided (subgranted) were to be reported in the column "Subgranted to Non-State of Florida Entities."
Condition	FDOE initially reported on its SEFA data form Total Expenditures of \$4,627,719,693, with Subgrants to State of Florida Entities totaling \$347,092,878 and Subgrants to Non-State of Florida Entities totaling \$4,280,626,815. Contrary to FDFS instructions, FDOE did not report the value of new net loan guarantees for the FFEL Program (CFDA No. 84.032) as expenditures. As a result, FDOE understated the amount of Total Expenditures by \$504,218,734.
	Our tests also disclosed that FDOE improperly included encumbered balances totaling \$5,392,550 in the Total Expenditures column related to subawards made with Homeland Security Cluster funds (CFDA No. 97.067). As a result, FDOE overstated Total Expenditures by \$5,392,550, Subgrants to State of Florida Entities by \$2,730,797, and Subgrants to Non-State of Florida Entities by \$2,661,753.
Cause	FDOE management indicated that they misinterpreted FDFS instructions related to loan guarantees and omitted the value of new loan guarantees. Additionally, FDOE improperly classified encumbrances as payables for subawards made with Homeland Security Cluster funds.
Effect	Absent effective application of the procedures for preparing the SEFA, inaccurate or incomplete information may be reported.
Recommendation	We recommend that FDOE enhance its procedures to ensure amounts reported on the SEFA are complete and in accordance with FDFS instructions. We also recommend that FDOE ensure that expenditures and encumbrances are properly classified.

State Agency Response and Corrective Action Plan	FDOE disagrees with the portion of the finding addressing the value of new net loan guarantees for the FFEL Program. The actions taken by the FDOE staff to report these values were completely consistent with guidance provided by the Department of Financial Services (DFS) during the annual SEFA training. The two FDOE staff members who participated in the training specifically asked about this issue and followed the instructions they were given. FDOE will, in the future, seek written verification from DFS of all such guidance.
	The FDOE believes that the instance of improper classification of expenditures and encumbrances was an anomaly and will enhance oversight measures to provide FDOE staff with additional guidance/training on establishing payables.
Estimated Corrective Action Date	April 1, 2011
Agency Contact and Telephone Number	Martha K. Asbury (850) 245-0420

Finding Number CFDA Number Program Title Compliance Requirement State Educational Entity Finding Type	FA 10-036 Various Various Other Daytona State College (DSC) Significant Deficiency
Finding	The institution's procedures for preparing the Schedule of Expenditures of Federal Awards (SEFA) data form submitted to the Florida Department of Education (FDOE) were not sufficient to ensure amounts reported were accurate. The SEFA data form did not include all Federal award expenditures for the fiscal year, and expenditures reported for four programs were incorrect.
Criteria	OMB Circular A-133, Section310(b), Schedule of Expenditures of Federal Awards
Condition	The institution-prepared SEFA data form reported Federal expenditures totaling \$42,956,244.68 for the 2009-10 fiscal year. Our review of the SEFA data form and supporting documents and accounting records disclosed the following:
	Federal Pell grant (PELL, CFDA No. 84.063) expenditures totaling \$32,705,780.78 were incorrectly reported as Federal Family Education Loans (FFEL, CFDA No. 84.032) expenditures.
	FFEL loans disbursed totaling \$38,874,339.67 were not reported on the SEFA, resulting in the underreporting of the Federal expenditures. Federal expenditures totaled \$81,830,584.35 when the FFEL disbursements were added.
	State Fiscal Stabilization Funds in the amount of \$666,879 were incorrectly reported as CFDA No. 84.394, rather than CFDA No. 84.397. This reporting error was detected and corrected by FDOE.
Cause	Supervisory review of the SEFA data form did not detect the improper reporting of Federal expenditures.
Effect	Lack of adequate supervisory reviews of financial reports increases the risk that inaccurate or incomplete information may be reported on the SEFA data form submitted to FDOE.
Recommendation	The institution should strengthen procedures to ensure a supervisory review is performed and documented prior to the submission of the SEFA data form to FDOE.
DSC Response and Corrective Action Plan	Comment noted. College's procedures have been enhanced to ensure appropriate electronic form reporting of Federal expenditures.
Estimated Corrective Action Date	Fall 2010
DSC Contact and Telephone Number	Frank Lombardo, President (386) 506-3200

Finding Number CFDA Number	FA 10-037 Various (See Finding)
Program Title	Various (See Finding)
Compliance Requirement	Allowable Costs/Cost Principles, Eligibility, Reporting, Special Tests and Provisions
State Agency	Florida Department of Children and Family Services (FDCFS)
Federal Grant/Contract Number and Grant Year	N/A
Finding Type	Significant Deficiency
Prior Year Finding	Report No. 2010-165, Finding No. FA 09-037
Finding	The Florida On-line Recipient Integrated Data Access (FLORIDA) System Statewide system operated and maintained by FDCFS to assist in pr assistance program eligibility determination and benefit issuance. In

The Florida On-line Recipient Integrated Data Access (FLORIDA) System is a Statewide system operated and maintained by FDCFS to assist in public assistance program eligibility determination and benefit issuance. In the Information Technology audit report No. 2011-141, dated March 2011, we disclosed in findings Nos. 1 through 8, deficiencies related to the FLORIDA System regarding exception reporting, application controls, and systems development and program modification that we consider to be significant deficiencies. Details of the findings and recommendations, as well as FDCFS management's response are included in that report.

The FLORIDA System is used in administering aspects of the following major programs:

10.551 and 10.561 – Supplemental Nutrition Assistance Program Cluster 93.558 – Temporary Assistance for Needy Families 93.566 – Refugee and Entrant Assistance – State Administered Programs

93.778 – Medical Assistance Program

92

Finding Number CFDA Number Program Title Compliance Requirement State Agency Federal Grant/Contract Number and Grant Year Finding Type Prior Year Finding	FA 10-038 Various (See Condition) Various (See Condition) Subrecipient Monitoring Florida Department of Children and Family Services (FDCFS) Various Significant Deficiency Report No. 2010-165, Finding No. FA 09-038
Finding	FDCFS did not have a process to consider subrecipient expenditures from all Federal sources when determining whether subrecipient audit requirements were met.
Criteria	OMB Circular A-133 §400 <i>Pass-through entity responsibilities</i> – Pass-through entities are responsible for ensuring that subrecipients expending \$500,000 or more in Federal awards during the subrecipient's fiscal year have met the OMB Circular A-133 audit requirements.
Condition	During the 2009-10 fiscal year, FDCFS had Federal expenditures related to 660 agreements including 143 with subrecipients for which FDCFS provided \$500,000 or more in Federal assistance. Of the 143 agreements, 92 included funding for the following major programs:
	93.558, 93.714, and 93.716 – TANF (Temporary Assistance for Needy Families) Cluster 93.566 – Refugee and Entrant Assistance – State-Administered Programs 93.775, 93.776, 93.777 and 93.778 – Medicaid Cluster 93.959 – Block Grants for Prevention and Treatment of Substance Abuse
	FDCFS has established procedures for ensuring that it receives A-133 audits from subrecipients to which it provides \$500,000 or more in Federal funding. However, the procedures do not address instances where an audit may be required because the total Federal funds expended, including the expenditures funded by other Federal grantors and recipients, exceed \$500,000. Ensuring that subrecipients meet the audit requirements may be accomplished, in part, by requiring all subrecipients to provide an audit or a certification that an audit was not required.
Cause	FDCFS policies and procedures were based only on funding FDCFS provided to subrecipients.
Effect	Procedures to identify all subrecipients required to submit an A-133 audit would provide FDCFS greater assurance that subrecipients were in compliance with laws, regulations, and provisions of contracts and grant agreements.
Recommendation	We again recommend that FDCFS establish procedures to consider all subrecipient expenditures when determining whether audits are required. Such policies and procedures might include requesting all subrecipients to submit to FDCFS either an A-133 audit or certification that an A-133 audit was not required.
State Agency Response and Corrective Action Plan	Based on last year, and this year's audit finding we concur with the Auditor General finding. In response, we have met with the Auditor General staff and have created additional language for our standard contract to further ensure subrecipients understand their responsibilities regarding A-133 compliance.
	We also conducted a statistically valid test of A-133 federal funding compliance and found no instances where the Department was out of compliance with the requirement that it receive an A-133 audit from subrecipients to which it provides \$500,000 or more in Federal funding. In those subrecipients where the

Department funding was less than \$500,000 we found only three local governmental agencies (school board, county and a sheriff's office) where the Department provided minor funding where an A-133 audit was not in the possession of the Department.

As indicated last year the Department has robust systems in place to ensure compliance with A-133. Notwithstanding those systems the Department plans to develop a web-application where subrecipients can submit A-133 audits to be shared by all agencies with the ability for subrecipient to certify the amounts of their Federal funding from all sources.

	their rederar funding from an sources.
Estimated Corrective Action Date	This system is expected to be in place in early 2012.
Agency Contact and Telephone Number	Jerry Chesnutt, Director of Internal Audit (850) 488-8722

94

Finding Number CFDA Number Program Title Compliance Requirement State Agency	FA 10-039 93.069 Public Health Emergency Preparedness (PHEP) Activities Allowed or Unallowed, Allowable Costs/Cost Principles Florida Department of Health (FDOH)
Federal Grant/Contract Number and Grant Year	1H75TP000351-01
Finding Type	Noncompliance and Material Weakness Questioned Costs – \$16,990.35
Finding	Contrary to Federal Regulations, FDOH did not always maintain records to support salaries and benefits charged to the Program. Additionally, various methodologies used by county health departments to allocate salaries resulted in overcharges to the PHEP Program.
Criteria	OMB Circular A-87 Attachment B, Section 8.h., Support of Salaries and Wages
	FDOH Policy DOHP 57-06-08, <i>Single Federal Award Certification Process and Responsibilities</i> requires employees paid and working 100 percent of the time from a Federal grant to complete a Single Federal Award Certification (Certification).
	FDOH Policy DOHP 57-03-09, <i>Time Keeping Requirements for Federal Awards</i> requires the distribution of salaries or wages for employees working on multiple activities or cost objectives be supported by personnel activity reports, such as the Daily Time Record for Employees Working Multiple Programs (time sheet).
Condition	During the 2009-10 fiscal year, FDOH received as part of the PHEP Program a Public Health Emergency Response (PHER) grant to respond to ongoing and emerging outbreaks of the H1N1 Influenza pandemic. To address increased workload to support activities related to the grant, FDOH reassigned job duties of some existing personnel. FDOH county health departments used various methodologies to allocate salaries to the PHER grant including splitting charges between funding sources, making adjusting entries to transfer salary charges from original funding sources to the PHER grant, and for some employees, establishing an Other Personal Services (OPS) position to account for work activity related to the PHER grant. In addition to preparing certifications or time sheets prescribed by FDOH policies, employees were to also record their work hours in People First (the State's personnel system). FDOH established a designated project in People First to record work hours related to the PHER grant activities.
	During the 2009-10 fiscal year, FDOH expended PHEP funds totaling \$32,398,645 of which \$11,546,875 represented salary and benefit costs. Our tests of 19 employees' salaries, totaling \$220,930.21, charged during the 2009-10 fiscal year to the PHER grant, disclosed the following instances in which inadequate records were maintained or the methodology used to compute or allocate the salaries resulted in overcharges or undercharges to Federal programs.
	Two employees received salary and benefits totaling \$5,124.10 for which work hours were not recorded in People First and time sheets or valid certifications were not provided for our review.
	Although certifications provided for one employee indicated that the employee worked solely on the PHER grant the entire year, work hours recorded in People First reflected work activity on multiple programs. Based on these records, the PHER grant was overcharged for salaries and benefits totaling \$5,858.57.

	For one employee, the PHER grant was charged salaries and benefits totaling \$16,679.48. However, based on time records, the PHER grant was overcharged for salaries and benefits totaling \$2,836.88.
	A salary payment for one employee was computed incorrectly resulting in the PHER grant being overcharged for salaries and benefits totaling \$185.28.
	Based on work hours recorded in People First for the PHER grant, three employees' salaries and benefits totaling \$2,985.52 should have been charged to the PHER grant, but were paid by other Federal programs. (\$353.60 HIV Formula Grants [CFDA No. 93.917], \$656.68 American Recovery and Reinvestment Act Health Cluster [CFDA No. 93.703], and \$1,975.24 [multiple programs allocated through random moment sampling])
	Additionally, contrary to Federal regulations that require personnel activity reports be prepared at least monthly, we noted that for four employees the time sheets provided for our review were prepared 57 to 124 days after the relevant pay period.
Cause	According to FDOH personnel, the nature of the H1N1 Influenza pandemic and the need to quickly implement a mass vaccination program put pressure on FDOH resources. A uniform methodology was not implemented to allocate salaries charged to the PHER grant. County health department employees did not always follow FDOH policy related to preparation of certifications and time sheets.
Effect	Federal programs were charged costs that were not substantiated by appropriate records or did not benefit the program.
Recommendation	The PHEP Program Office should establish a uniform Statewide methodology for calculation and allocation of salaries charged to the PHER grant. Procedures should be enhanced to ensure employees adhere to FDOH policies for documenting work activity related to Federal awards.
State Agency Response and Corrective Action Plan	We concur. During the course of this Federal funding period, the Department received supplemental funding to mitigate the H1N1 influenza virus. Funds were distributed quickly using the current procedures and methods in place for timekeeping and payroll. The Bureau of Preparedness & Response will conduct an analysis of current methodologies being used by Central Office and County Health Department staff and work towards the establishment of a uniform Statewide methodology for calculation and allocation of salaries charged to the PHER grants.
	The Bureau of Preparedness & Response will assign appropriate staff to conduct an analysis of current methodologies being used statewide to charge salaries to the PHEP grants. The result of the analysis will be reviewed by a team to determine the most appropriate methodology to be used statewide. Implementation of the new methodology will begin with the next federal funding cycle which begins August 1, 2011.
Estimated Corrective Action Date	August 1, 2011
Agency Contact and Telephone Number	Jean Kline (850) 245-4054

Finding Number CFDA Number Program Title Compliance Requirement State Agency Federal Grant/Contract Number and Grant Year Finding Type	FA 10-040 93.069 Public Health Emergency Preparedness (PHEP) Matching, Level of Effort, Earmarking Florida Department of Health (FDOH)
	5U90TP417006-10
	Noncompliance and Significant Deficiency Questioned Costs – \$1,793,962.25
Finding	FDOH did not timely identify valid expenditures to meet the matching requirement for the Public Health Emergency Preparedness (PHEP) grant and did not maintain records to support salary costs claimed for matching purposes.
Criteria	45 CFR, Section 94.24, Matching and Cost Sharing
	OMB Circular A-87 Attachment B, Section 8.h., Support of Salaries and Wages
	Public Health Preparedness Cooperative Agreement Grant Award
Condition	As of June 30, 2010, the PHEP grant award required FDOH to provide \$1,907,719 in State matching funds. FDOH procedures required the PHEP Program Office to submit the coding for expenditures designated for match to the FDOH Office of Revenue Management for approval. However, as of August 9, 2010, the end of the grant budget period, the PHEP Program Office had not identified sufficient valid expenditures to meet the match requirement. Subsequent to our audit inquiry, FDOH personnel identified other State expenditures that were submitted to and approved by FDOH's Office of Revenue Management in October 2010. However, \$1,793,962.25 of \$2,409,152.50 in total identified match expenditures through August 6, 2010, represented salary expenditures for which FDOH, contrary to Federal regulation, did not require employees to prepare work activity reports or certify that the employee worked solely on the grant related activities. Additionally, FDOH had not established a unique accounting code to facilitate identification of the expenditures in the State's accounting records.
Cause	According to FDOH staff, during the 2009-10 fiscal year, the PHEP Program Office had to realign priorities to address the H1N1 influenza crisis. Although the PHEP Program Office required employees whose salaries were funded by the grant to prepare work activity reports or certify that they worked solely on the grant, applying the requirement to employees whose salaries were to be used for match was overlooked. Also, since FDOH did not determine which employees' salaries were to be used to meet the matching requirements until subsequent to the end of the fiscal year, FDOH could not require to the applicable employees to maintain appropriate work activity reports or certifications.
Effect	Not timely identifying sufficient valid match expenditures reduces assurance that FDOH would comply with matching requirements and that matching expenditures would meet applicable Federal requirements. The absence of a unique accounting code to identify match expenditures causes additional effort to identify eligible match expenditures and increases the potential for error when making match calculations.
Recommendation	As required by established FDOH procedures, PHEP Program Office personnel should submit proposed match expenditures to the Office of Revenue Management and receive approval prior to submitting applications for grant awards. To facilitate identification and accounting for PHEP match, FDOH should establish unique accounting codes for expenditure transactions also used to meet the match requirement. PHEP Program Office personnel should ensure that all employees whose salaries will be used to meet the match requirement

prepare work activity reports or payroll certifications.

State Agency Response and Corrective Action Plan We concur. The Bureau of Preparedness & Response is currently adhering to the Department's policy for documenting matching funds and receiving approval from the Bureau of Revenue Management prior to submitting applications for grant awards. The Department's policy requires the inclusion of a Cost Sharing Form when grant applications are routed through the Department for review and approval prior to submitting the application to the awarding agency. The Bureau will work to establish unique accounting codes for transactions used to meet the matching requirements and will work to ensure that 100% timekeeping requirements are followed for salaries used to meet the matching requirement. The Bureau of Preparedness & Response will continue to follow the Department's policy for submitting proposed match expenditures using the most current Cost Sharing Form.

Administrative Services Unit (ASU) staff will work with the Department's Bureau of Revenue Management and Bureau of Budget Management to establish unique accounting codes for matching expenditures and ensure all expenditures being coded as matching dollars.

Anticipated completion date is September 30, 2011.

Estimated Corrective Action Date

Agency Contact and Telephone Number Jean Kline (850) 245-4054

March 1, 2011

Finding Number CFDA Number Program Title Compliance Requirement State Agency Federal Grant/Contract Number and Grant Year Finding Type	FA 10-041 93.558, 93.714, 93.716 TANF (Temporary Assistance for Needy Families) Cluster Allowable Costs/Cost Principles, Eligibility Florida Department of Children and Family Services (FDCFS)
	G-0902FLTANF 2009 and G-1002FLTANF 2010
	Noncompliance Questioned Costs – \$1,660 (Federal Grant Nos. G-0902FLTANF 2009 \$249 and G-1001FLTANF 2010 \$1,411) (Federal Share \$695.04)
Prior Year Finding	Report No. 2010-165, Finding No. FA 09-042
Finding	TANF benefits were not always timely adjusted for changes in client's shelter costs. In addition, FDCFS did not always notify clients of the requirement to cooperate with Child Support Enforcement (CSE).
Criteria	Sections 414.095(10)(c); 414.095(7); 414.095(14)(d)(e), Florida Statutes; Section 42 USC 608(a)(3) <i>Prohibitions; Requirements</i> ; Program Policy Manual 1420.1700 <i>Child Support Cooperation (TCA)</i>
Condition	During the 2009-10 fiscal year, FDCFS made TANF cash benefit payments totaling \$189,178,489. We examined FDCFS records of eligibility for 40 clients (cases). Our examination disclosed one instance in which the payment amount was incorrect and one instance in which the client had not completed all eligibility requirements. Specifically:
	A client's TANF cash assistance benefit payment of \$241 was determined based on the client's reporting of a shelter obligation greater than \$50 per month. During the July 2009 and March 2010 recertifications, the client indicated that there was no shelter obligation, however; FDCFS did not reduce the client's TANF cash assistance benefit payment. The error resulted in an overpayment of \$913. In addition, during the recertification in March 2010, the case worker made notes of questionable statements made by the client regarding the shelter obligation; however, contrary to FDCFS policy, clarifications were not obtained for the questionable statements.
	A client was paid \$249 per month, the appropriate payment for a relative caregiver of a child aged 6 to 12, beginning in April 2010. However, FDCFS failed to notify the client of the requirement to cooperate with CSE as a condition of eligibility. As a result of the FDCFS error, the client received \$747 in TANF cash assistance without fully cooperating with CSE.
Cause	Adjustments to payment amounts for changes in shelter obligations and notification of clients of the requirements to cooperate with CSE are manual processes requiring employee action. Increased caseload may have affected employees' ability to properly perform these manual processes.
Effect	TANF payments were made for incorrect amounts and to a recipient who did not cooperate with CSE.
Recommendation	We recommend that FDCFS take the necessary steps to ensure benefit payments are accurately determined and that additional verification is obtained when clients provide questionable statements. In addition, we recommend that FDCFS ensure that clients are notified of the requirement to comply with CSE.
State Agency Response and Corrective Action Plan	The Department ensures the accuracy of benefit payments by monitoring the TANF program through its quality assurance efforts at the state and local levels.
	In the one case cited due to shelter obligation, the Department addressed the shelter obligation change in the client interview but did not update the appropriate shelter screen in its eligibility information system. A training on ensuring shelter

screens are updated when the shelter obligation changes as well as obtaining shelter verification when the shelter obligation is questionable will be requested for the local site where the error occurred.

In the one instance where the Department did not notify the client of the requirement for up-front cooperation with Child Support Enforcement, a training emphasizing its importance will be requested for the local site where the error occurred.

A request will be made for a Benefit Recovery review of these two cases for possible overpayment.

Estimated Corrective Action Date June 30, 2011

Agency Contact and Telephone Number

Cindy Mickler (850) 488-5342

Finding Number CFDA Number Program Title Compliance Requirement State Agency	FA 10-042 93.558, 93.714, and 93.716 TANF (Temporary Assistance for Needy Families) Cluster Special Tests and Provisions - Child Support Non-Cooperation Florida Department of Children and Family Services (FDCFS) Florida Department of Revenue (FDOR)
Federal Grant/Contract Number and Grant Year Finding Type	G-0902FLTANF 2009 and G-1002FLTANF 2010
	Opinion Qualification and Material Noncompliance Questioned Costs – \$3,165 (Federal Grant Nos. G-0902FLTANF 2009, \$198 and G-1001FLTANF 2010, \$2,967)
Prior Year Finding	Report No. 2010-165, Finding No. FA 09-044
Finding	FDCFS did not timely impose FDOR Child Support Enforcement (CSE) sanctions on clients who were receiving TANF benefits.
Criteria	Section 414.095(6), Florida Statutes, <i>Child Support Enforcement</i> - As a condition of eligibility for public assistance, the family must cooperate with the State agency responsible for administering the child support enforcement program.
	42 USC 608(a)(2), Reduction or elimination of assistance for noncooperation in establishing paternity or obtaining child support
	45 CFR 264.30, What procedures exist to ensure cooperation with the child support enforcement requirements? 45 CFR 264.31, What happens if a State does not comply with the IV-D sanction requirement?
Condition	Under State and Federal law, the State CSE Program must take action to locate noncustodial parents, establish paternity, and secure child support, medical support, and other benefits for children receiving public assistance. Applicants for and recipients of TANF must cooperate with CSE as a condition of eligibility, unless it is determined that good cause for noncooperation exists. During the 2009-10 fiscal year, FDCFS made TANF cash assistance payments totaling \$189,178,489. During the 2009-10 fiscal year, FDCFS d,701 cases for which sanctions were to be imposed. Our examination of FDCFS records for 40 clients (cases) disclosed the following:
	Two cases in which it could not be determined whether required actions regarding a sanction request were appropriately completed by FDOR and FDCFS. According to FDOR records, both cases were referred for a sanction; however, FDCFS records indicated that the sanction alerts were not received. Ineligible clients received payments totaling \$2,103.
	Three cases in which FDCFS did not review the sanction request within 10 days as required. FDCFS reviewed the sanction requests between 48 and 107 days subsequent to the date of notification from FDOR. As a result, during that period, ineligible clients received payments totaling \$759.
	One case in which FDCFS reviewed the sanction request timely, however; payments totaling \$303 continued to be made to the ineligible client subsequent to the sanction request.
Cause	FDCFS staff indicated that the above errors occurred due to an increase in the overall public assistance caseload and to staff misunderstanding of a directive for the priority processing of CSE sanction data exchanges. In addition, FDCFS staff indicated that the inability to determine whether the required actions for FDOR and FDCFS were taken regarding a sanction request was due to an unexplainable system breakdown in communication.

Effect	Clients continued to receive benefits although they were not eligible.
Recommendation	FDCFS should ensure that sanctions are processed timely and benefits are timely discontinued. In addition, FDOR and FDCFS should evaluate the sanction process to determine the cause of the breakdown between the sanction referral and sanction alert.
	Florida Department of Children and Family Services
State Agency Response and Corrective Action Plan	1. The Department did provide documentation that the DOR sanction requests were not received. The Department's research did not find any problems with the system communication between the Department and DOR. Both cases had circumstances that would prevent the sanction requests from being received: One case had a good cause claim and the other already had a sanction imposed.
	2. This is a repeat finding and effective October 2010 the Department began providing monthly reminders to staff to process child support sanctions timely through FLORIDA system broadcasts. To clear up any misunderstanding of the priority processing of CSE sanctions, the Department will begin a CSE sanctions awareness campaign: This issue will be addressed with management via the Program, Policy, and Operations conference call. The Case Maintenance Unit (CMU) workgroup will be notified as well. Training emphasizing the priority processing of CSE sanctions will be requested for the CMUs where the errors occurred.
	In the one instance where the sanction was reviewed timely but not imposed timely, a training stressing the importance of imposing sanctions timely will be requested for the local site where the error occurred.
	A request will be made for a Benefit Recovery review of all the cases for possible overpayment.
Estimated Corrective Action Date	2. June 30, 2011
Agency Contact and Telephone Number	1. Kara O'Brien (850) 410-3326
	2. Cindy Mickler (850) 488-5342
	Florida Department of Revenue
State Agency Response and Corrective Action Plan	The Department agrees with the finding and recommendation. The Department will work with Department of Children and Families to evaluate the sanction process.
Estimated Corrective Action Date	06/30/2011
Agency Contact and Telephone Number	Mel Hedick, Resource Management Process Manager (850) 617-8065

Finding Number CFDA Number Program Title Compliance Requirement State Agency	FA 10-043 93.558, 93.714, 93.716 TANF (Temporary Assistance for Needy Families) Cluster Special Tests and Provisions - TANF Emergency Fund Grants - FY 2009 and FY 2010 Florida Department of Children and Family Services (FDCFS)
Federal Grant/Contract Number and Grant Year	G-0901FLTAN2 2009 and G-1001FLTAN2 2010
Finding Type	Significant Deficiency
Finding	FDCFS did not accurately report estimated expenditures and actual (revised) expenditures for basic assistance to reflect the State's increase in expenditures. In addition, FDCFS could not provide supporting documentation for base-year expenditures for non-recurrent short-term benefits.
Criteria	42 USC 603(c), Emergency Fund
	Instructions for Completing Form OFA-100 Emergency Fund Request Form
Condition	In order to obtain TANF Emergency Fund grants, states must request the grant by submitting a Form OFA-100, Emergency Fund Request Form, and must meet the requirements of the grant category for which funding was requested. The categories included grants related to increased caseload, increased expenditures for non-recurrent short term benefits, and increased expenditures for subsidized employment. The Form OFA-100 reported base-year data from fiscal years 2007 and 2008, which was used to determine the amount of the award. FDCFS was awarded grants totaling \$240,941,591 for the 2008-09 and 2009-10 Federal fiscal years. The amount expended during the 2009-10 fiscal year totaled approximately \$89.3 million.
	To apply for the Emergency Fund grant, FDCFS submitted a Form OFA-100 for each quarter in which grant funding was requested. Expenditures reported for each quarter are required to be updated to reflect the most current data. For all quarters during fiscal year 2009-10, FDCFS reported estimated expenditures for basic assistance rather than actual expenditures. The difference between the amounts reported and actual expenditures totaled \$1,006,352.
	In addition, FDCFS could not provide documentation to support non-recurrent short-term expenditures reported in the quarters included in the 2007 and 2008 base-years. Expenditures reported for each of these quarters totaled \$19,300,443.
Cause	The Grant Operations Specialist maintained a spreadsheet with actual and estimated basic assistance expenditure totals for each month. Due to employee error, the actual basic assistance amounts were not reported on the OFA-100.
Effect	The amounts reported for basic assistance were \$1,006,352 less than actual expenditures. Using the correct amounts, FDCFS may have qualified for additional emergency funds.
	Without documentation to support the amounts reported, base-year non-recurrent short-term expenditures could not be verified. Base-year expenditures are used to determine whether FDCFS had an increase in caseloads or expenditures that would qualify FDCFS for funding during each quarter for which an award was received.
Recommendation	We recommend that FDCFS ensure that actual data is reported in the required submission of final Emergency Fund data on March 31, 2011.

State Agency Response and Corrective Action Plan	Basic Assistance Issue: The Department will reconcile actual basic assistance expenditures and compare this to the base year amounts established on the OFA-100 reports submitted to date. In short, we will reconcile actual costs and compare to growth even if that means increased earnings for TANF Emergency Contingency Funds (TECF), for example, and less for TECF Subsidized Employment, where we are not anticipating on liquidating the full amount awarded to the State for subsidized employment. The bottom line on this issue is that the State will realize earnings on 80% of growth for expenditures above the base year within the limits of the amount awarded to the State in TECF.
	Documentation for Short-Term Nonrecurrent: We agree and will use actual base-year expenditures in the March report. It does appear that the base-year expenditures for FFY 2007 and 2008 were overstated.
Estimated Corrective Action Date	March 31, 2011
Agency Contact and Telephone Number	Mark Mahoney (850) 921-8174

Finding Number CFDA Number Program Title Compliance Requirement State Agency	FA 10-044 93.563 Child Support Enforcement (CSE) Special Tests and Provisions – Establishment of Paternity and Support Obligations Florida Department of Revenue (FDOR)
Federal Grant/Contract Number and Grant Year	0904FL4002, 0904FL4004 2008-09; 1004FL4002, 1004FL4004 2009-10
Finding Type Prior Year Finding	Opinion Qualification, Material Noncompliance, and Material Weakness Report No. 2010-165, Finding No. FA 09-048
Finding	Deficiencies continued to exist regarding the timeliness of FDOR's establishment of support obligations or commencement of proceedings to establish support obligations and, if necessary, paternity.
Criteria	45 CFR 303.4 <i>Establishment of Support Obligations</i> - Within 90 calendar days of locating the alleged father or noncustodial parent, regardless of whether paternity has been established, establish an order for support or complete service of process necessary to commence proceedings to establish a support order and, if necessary, paternity (or document unsuccessful attempts to serve process).
	45 CFR 303.2(b) <i>Establishment of Cases and Maintenance of Case Record</i> – Within no more than 20 calendar days of receipt of referral of a case or filing of an application for services, open a case by establishing a case record.
Condition	For CSE case establishment, FDOR staff have multiple time frames to meet when establishing child support obligations. Our test of unobligated cases (cases where a support order has not been established) disclosed that for the cases reviewed, FDOR did not always establish, within the required time frame, a support order or complete service of process necessary to commence proceedings to establish a support order, and, if necessary, paternity (or document unsuccessful attempts to serve process). Specifically:
	For 2 of 40 cases, FDOR did not open the cases within 20 calendar days of receipt of referral or the filing of an application for services. The number of days in excess of the required 20 calendar day time frame were 55 and 97 days.
	For 9 of 13 applicable cases, FDOR had not established a support order or documented service of process. The number of days elapsed from locating the noncustodial parent ranged from 130 to 299 days as of October 4, 2010, or the date the case was closed during the audit period, and averaged 187 days.
	For 4 of 13 applicable cases, FDOR did not timely complete service of process relating to support order establishment within 90 calendar days, with the number of days late ranging from 12 to 56 days, and averaging 36 days.
	For 7 of 18 applicable cases, FDOR had not established paternity or document service of process attempts to establish paternity. The number of days elapsed from locating the noncustodial parent ranged from 130 to 349 days, and averaged 213 days. For 1 additional case, paternity had not been established and service of process was completed 49 days in excess of the required 90 calendar day time frame.

Cause	FDOR utilized the CSE Component of the Florida On-line Recipient Integrated Data Access (FLORIDA) System, its legacy system, for establishment of paternity and support order activities. Even though the CSE Component provides tracking mechanisms for paternity and support order activities, it does not provide specific alerts when a case is nearing the impending deadlines for particular actions. Also, FDOR management stated that the workload at some service sites could have impacted the timeliness of case processing.
Effect	Untimely actions in regard to establishing paternity and support orders delay initiation of enforcement actions.
Recommendation	We recommend that FDOR develop a process or mechanism to alert staff of impending deadlines to ensure that paternity and support obligations are processed within the required time frames.
State Agency Response and Corrective Action Plan	The Department agrees with the finding and recommendation. The design of the final phase of CAMS includes the ability to monitor case processing timeframes for cases needing paternity and/or support order establishment. The FLORIDA System does not currently include this level of functionality.
	While CAMS will provide the ability to monitor case processing timeframes for these cases, it is also noted that each year the Department is seeing large growth in the number of service requests requiring paternity and initial support order establishment. The annual number of service requests requiring an initial order for support has grown from 136,659 to 149,552 in FFY 2007-08 and FFY 2009-10 respectively, a 9.4 percent increase. Continued growth in these types of service requests will continue to create challenges in meeting case processing time frames.
	Additionally, the federal time standard for establishing a support order or completing service of process within 90 days of locating the respondent was adopted in 1989. Since then, there have been many improvements in the location resources and activities available to the Department. Information about a noncustodial parent's whereabouts can be obtained and verified within a few days of opening a case, which starts the 90 day timeframe. However, before a petition can be prepared and filed with the court in a civil action, the Department must obtain certain information from the custodial parent, including financial affidavits and paternity declarations. Any delay in obtaining information from the custodial parent, which may require sanctions for noncooperation in public assistance cases, places the 90 day time frame in jeopardy. Whether the 90 day timeframe can be met also depends on the ability of the sheriffs' offices and private process servers to serve papers timely. A confirmed location does not ensure timely service of process. Some respondents move frequently, have multiple addresses, or are not there when the process server attempts to serve them.
Estimated Corrective Action Date	CAMS is scheduled to be implemented in February 2012.
Agency Contact and Telephone Number	Mel Hedick, Resource Management Process Manager (850) 617-8065

Finding Number CFDA Number Program Title Compliance Requirement State Agency	FA 10-045 93.563 Child Support Enforcement (CSE) Special Tests and Provisions – Provision of Child Support Services for Interstate Cases Florida Department of Revenue (FDOR)
Federal Grant/Contract Number and Grant Year	0904FL4002, 0904FL4004 2008-09; 1004FL4002, 1004FL4004 2009-10
Finding Type Prior Year Finding	Opinion Qualification, Material Noncompliance, and Material Weakness Report No. 2010-165, Finding No. FA 09-050
Finding	For interstate cases, deficiencies continued to exist in the provision of required child support services within specified time frames.
Criteria	45 CFR 303.7, Provision of Services in Interstate IV-D Cases –
	(a) Interstate Central Registry - Cases must be reviewed within 10 working days of receipt from an initiating state.
	(b) <i>Initiating State IV-D Agency Responsibilities</i> - Cases where the noncustodial parent (NCP) is determined to be in another state are to be forwarded to the responding states' central registry.
Condition	For interstate cases, FDOR staff have multiple time frames to meet when providing the required child support enforcement services or information to other states. We tested 31 initiating and 10 responding interstate cases to determine if FDOR staff met these time frames, as applicable. Our tests disclosed that for the following cases, FDOR did not provide the required child support enforcement services or information to other states within the required time frames. Specifically:
	For 2 of 31 applicable interstate initiating cases reviewed, FDOR determined that the NCP was in another state and had not provided the case to the responding state for review as of October 21, 2010, the number of days in excess of the required 20 calendar days for referral was 349 and 385.
	For 13 of 31 interstate initiating cases reviewed, FDOR did not timely refer the case to the responding state for child support action within the required time frame of 20 calendar days of determining that the NCP was in the other state or upon receipt of additional information needed to process the case. The number of days in excess of the required 20 calendar days for referral ranged from 1 to 385 days and averaged 63 days.
	For 9 of 15 applicable interstate initiating cases reviewed where requests for additional information were received from the responding state, FDOR did not timely provide the other state with the requested information or notify the other state when the information would be provided within the required time frame of 30 calendar days after receipt of the request. The number of days in excess of the required 30 calendar days for providing the additional information ranged from 1 to 278 days and averaged 96 days.
	For 7 of 14 applicable interstate initiating cases reviewed where new information was received, FDOR did not timely provide the other state with the new information within 10 working days of receipt of the new information. The number of days in excess of the required 10 working days for providing the new information ranged from 24 to 211 days and averaged 68 days.
	➢ For 1 of 3 applicable interstate initiating cases reviewed where a custodial parent requested a review of a child support order, FDOR did not timely request a review of the order by the responding state within the required time frame of 20 calendar days of receiving the request. As of October 21, 2010,

the number of days in excess of the required 20 calendar days for requesting the review was 95 days.

For 5 of 10 responding interstate cases reviewed, FDOR Central Registry did not timely review the case for completeness, forward the case to the responsible office for processing, send an acknowledgement of receipt to the initiating state, and inform the initiating state where the case was sent for action, within the required time frame of 10 working days of receipt by FDOR's Central Registry. The number of days in excess of the required 10 working days ranged from 2 to 17 days and averaged 8 days.

Cause FDOR utilized the CSE Component of the Florida On-line Recipient Integrated Data Access (FLORIDA) System, its legacy system, for processing interstate activities. Even though the CSE Component does provide tracking mechanisms for interstate activities, it does not provide specific alerts when an initiating case is nearing the impending deadlines for appropriate actions. Also, FDOR management stated that the workload at some service sites could have impacted the timeliness of case processing.

Effect FDOR's untimely actions in regard to initiating interstate cases may delay the processing of child support enforcement orders and may further delay the initiation of enforcement actions.

Recommendation We recommend that FDOR develop a process or mechanism to alert staff of impending deadlines to ensure cases are processed, referred, and responded to within the required time frames.

State Agency Response and Corrective Action Plan The Department agrees with the finding and recommendation. In January 2011 the Department published three new sections of procedure (Intergovernmental Support-Initiating Interstate Establishment, Responding Interstate, and International Case Processing) and approximately 10 new job aids that train staff and further clarify time frames and requirements.

The design of the final phase of CAMS includes the ability to monitor case processing timeframes for interstate cases. The FLORIDA System does not currently include this level of functionality.

While CAMS will provide the ability to monitor case processing timeframes for these cases, it is also noted that each year the Department is seeing large growth in the number of interstate initiating service requests. The Department has experienced a 17.9% increase in new interstate initiating service requests in FFY 2007-08 (10,158) and FFY 2009-10 (11,981). Continued growth in these types of service requests will continue to create challenges in meeting case processing time frames.

Additionally, the federal regulations establishing the interstate case processing timeframes do not reflect the changes and improvements to the Program's processes to locate parents and verify location. Information about a noncustodial parent's whereabouts can be obtained and verified within a few days of opening a case, in effect, starting the case processing timeframes. However, additional actions often must occur before a case can be initiated to the responding state (i.e., completion of the UISFA documents). Any delay in obtaining information from the custodial parent, including utilizing available noncooperation procedures, places the 90 day time frame in jeopardy.

Estimated Corrective CAMS is scheduled to be implemented in February 2012. **Action Date**

Agency Contact and Telephone Number

Mel Hedick, Resource Management, Process Manager (850) 617-8065

Finding Number CFDA Number Program Title Compliance Requirement State Agency	FA 10-046 93.563 Child Support Enforcement (CSE) Special Tests and Provisions – Enforcement of Support Obligations Florida Department of Revenue (FDOR)
Federal Grant/Contract Number and Grant Year	0904FL4002, 0904FL4004 2008-09; 1004FL4002, 1004FL4004 2009-10
Finding Type Prior Year Finding	Significant Deficiency Report No. 2010-165, Finding No. FA 09-045
Finding	Deficiencies in FDOR procedures for ensuring adequate oversight of State Disbursement Unit (SDU) collection and disbursement of child support payments and reporting thereof continued to exist during the 2009-10 fiscal year.
Criteria	Title 42, Section 654b., United States Code - States are to establish an SDU for the collection and disbursement of child support payments. Section 61.1826, Florida Statutes, directed FDOR to contract for the operation and maintenance of the SDU.
Condition	For the 2009-10 fiscal year, FDOR reported child support collections totaling approximately \$1.7 billion on the Quarterly Reports of Collection (OCSE-34), the majority of which was collected at the SDU. The SDU received child support payments and was to transmit the collection information to the CSE Component of the Florida On-line Recipient Integrated Data Access (FLORIDA) System. The CSE Component of the FLORIDA System is to determine the distribution allocations for the collections. FDOR utilized information from the FLORIDA System, which in part was provided by the SDU, to prepare the Quarterly Reports of Collections.
	In the audit covering the 2008-09 fiscal year, we found that FDOR had not obtained an independent audit of the SDU and FDOR's monitoring efforts were not adequate. Our audit covering the 2009-10 fiscal year disclosed:
	FDOR had obtained a Type 1 SAS 70 independent service auditor's report on internal controls related to the SDU. The auditor reported that internal controls were suitably designed and placed in operation as of June 1, 2010. However, Type 1 service auditor reports do not address the operating effectiveness of the controls reviewed.
	FDOR had performed certain monitoring activities, such as monthly monitoring of debit card transactions and validation of payments, but had not conducted on-site monitoring to evaluate SDU collection and disbursement processes.
	As reported in the prior year, FDOR had drafted reports of monitoring activities that occurred in May 2009 of suspense processing, rejected receipts, and employer EFT receipts. However, as of December 3, 2010, these reports had not been finalized.
Cause	FDOR management indicated that due primarily to the contractor's extensive involvement in the development and implementation of a new collection and disbursement system (KidStar), the on-site monitoring had not been conducted and final monitoring reports had not been issued.
Effect	Absent an evaluation of the effectiveness of SDU internal controls over collections, disbursements, and information technology, or adequate on-site monitoring of SDU processes, FDOR's ability to ensure that the SDU is operating appropriately is limited.

Recommendation	We recommend that FDOR ensure contract compliance and the integrity of the collection and disbursement functions performed at SDU through internal or external evaluations or monitoring of the effectiveness of SDU functions.
State Agency Response and Corrective Action Plan	The Department agrees with the finding. The only aspect of the Department's SDU monitoring that was not conducted during the 2009-10 fiscal year was on-site monitoring. This was discontinued in the June 2009 timeframe due to the SDU vendor's development and implementation of a new SDU automated system (KidStar). Monthly monitoring of debit card transactions, daily review of Clerk of Court transfers of payments between cases and monitoring of Suspense processing continued during this period.
	After KidStar was implemented and the vendor worked through initial startup issues, the Department resumed on-site monitoring activities in February 2011. Specific monitoring activities are currently underway and on-site visits are scheduled through the end of the state fiscal year in June 2011. The monitoring plan for 2011-12 is being developed and scheduling of visits starting in July 2011 will be coordinated with the vendor as part of the overall monitoring effort.
Estimated Corrective Action Date	06/30/2011
Agency Contact and Telephone Number	Mel Hedick, Resource Management Process Manager (850) 617-8065

Finding Number CFDA Number Program Title Compliance Requirement State Agency	FA 10-047 93.566 Refugee and Entrant Assistance – State Administered Programs (REAP) Activities Allowed or Unallowed, Allowable Costs/Cost Principles Florida Department of Health (FDOH)
Federal Grant/Contract Number and Grant Year	G-09AAFL4100 and G-10AAFL4100
Finding Type	Noncompliance Questioned Costs – \$10,944.65
Finding	FDOH did not always maintain appropriate documentation to support salary and benefits charged to REAP. Additionally, FDOH did not correctly allocate salary and benefits for employees that worked on the REAP and the Haitian Relief Effort Programs.
Criteria	OMB Circular A-87, Attachment A, Section C, Basic Guidelines
	OMB Circular A-87, Attachment B, Section 8.h., Support of Salaries and Wages
	FDOH Policy DOHP 57-06-08 Bureau of Revenue Management <i>Single Federal Award Certification Process and Responsibilities</i> . This policy requires all employees, including contracted employees who are paid 100 percent from a particular program, to complete a payroll certification in January and July of each year.
Condition	The Refugee Health Program within the Bureau of Tuberculosis and Refugee Health at FDOH performed medical screenings and immunizations for refugees. During the 2009-10 fiscal year, expenditures for the administration of refugee medical screenings and immunizations totaled \$11,111,863, including salary and benefit costs totaling \$4,543,213.
	Our test of 20 salary payments to FDOH employees disclosed 4 instances where documentation was not maintained to support the amounts charged to REAP. Specifically:
	Salary and employee benefit costs attributable to one employee totaling \$6,118.06 were charged to REAP, however; a certification was not available indicating that the employee had worked solely on REAP.
	Salary and benefit costs totaling \$4,826.59 and attributable to three employees were incorrectly charged to REAP. According to People First, the State's personnel system, the employees' timesheets indicated they worked on both REAP and the Haitian Relief Effort under the U.S. Repatriation Program (CFDA No. 93.579); however; no salaries and benefits were allocated to the Haitian Relief Effort. Subsequent to audit inquiry, FDOH reallocated the salary and benefit costs to the Haitian Relief Effort, however; instead of allocating costs based on a percentage of time worked, FDOH allocated regular compensation hours to REAP and then the remaining hours, including overtime compensation, to the Haitian Relief Effort program.
Cause	FDOH did not have a system in place to obtain certifications from employees that begin employment less than six months from the date that FDOH collected certifications. In regard to the salary allocation, according to FDOH staff, the employee did not complete the Daily Time Record for Employees Working Multiple Programs worksheet used to support allocations and adjust salary costs.
Effect	REAP was charged costs that were not substantiated by appropriate records or that did not benefit the Program.

Recommendation	We recommend FDOH implement a system to systematically identify those positions whose salary and benefits are charged solely to REAP and ensure certifications are obtained. We also recommend that FDOH ensure that appropriate records are completed for employees whose salary is required to be allocated.
State Agency Response and	We concur.
Corrective Action Plan	1) A copy of the certification that was not available during the audit process is now available. All employees who work solely on REAP are required to complete "Single Federal Award Certifications" in January and July of each year. This includes employees who began work during the six month period following the prior certification collection. This issue is now resolved.
	2) The Haitian Relief Effort was executed as an emergency response to the earthquake in Haiti on 2010. During this extraordinary circumstance, employees were responsible for assisting on the Haitian Relief Effort in addition to their regular work and therefore were required to complete "Daily Time Records for Employees Working Multiple Programs" forms. Subsequent to the Auditor General's audit, United States Department of Health and Human Services also conducted an audit which identified the same discrepancy for the three employees who worked on both REAP and the Haitian Relief Effort but were incorrectly charged only to REAP. When FDOH was informed of the mistake, corrective action was taken by reallocating the proportionate amount of salary and employee benefit costs, based on the timesheet actual hours worked, to the Haitian Relief Effort. This issue is now resolved.
	3) Regarding the certification and timekeeping requirements, Central Office Refugee Health Program staff conducted conference calls with the County Health Departments and will continue to strengthen efforts to remind staff of existing policies for certification and timekeeping, particularly during disasters/emergency response. This issue is now resolved.
	Completed. No further action is required, the issue has been resolved.
Estimated Corrective Action Date	Completed.
Agency Contact and Telephone Number	Julia Gill (850) 245-4411

Finding Number CFDA Number Program Title Compliance Requirement State Agency	FA 10-048 93.566 Refugee and Entrant Assistance – State Administered Programs (REAP) Allowable Costs/Cost Principles, Eligibility Florida Department of Children and Family Services (FDCFS)
Federal Grant/Contract Number and Grant Year	G-09AAFL4100 and G-10AAFL4100
Finding Type	Noncompliance and Significant Deficiency Questioned Costs – \$204,277.81
Finding	FDCFS did not timely correct Refugee Medical Assistance (RMA) payments made to ineligible recipients or notify the Florida Agency for Health Care Administration (FAHCA) of a potentially liable third party.
Criteria	45 CFR 400.105 – Mandatory Services; 42 CFR 433.138 – Identifying liable third parties; 8 USC 1611(b)(1)(A) Aliens who are not qualified aliens ineligible for Federal public benefits; Sections 414.41; 409.901; and 409.910, Florida Statutes; Program Policy Manual 3660.0500 Department Staff Overpayment Responsibilities and 2630.0504.04 Required Action for Third-Party Payments
Condition	During the 2009-10 fiscal year, FDCFS made Refugee Cash Assistance (RCA) payments totaling \$10,186,208. In addition, claims totaling \$22,169,195 were paid on behalf of RMA clients. We examined FDCFS records of eligibility for 20 clients who received RCA and 20 clients who received RMA. Our examination disclosed two instances where FDCFS did not timely resolve improper RMA payments. Specifically:
	In March 2010, FDCFS identified a client that was incorrectly approved for RMA. Between February 2010 and April 2010, RMA claims were paid on behalf of the client totaling \$43,110.60. The client was instead determined eligible for the Medical Assistance Program under CFDA No. 93.778. As of November 2010, the claims paid had not been reclassified to the correct funding source.
	A nonprofit organization assumed costs for a client's medical care and hospitalization, however; FDCFS did not notify FAHCA, which pays the RMA claims, of the potential third-party liability. Claims totaling \$161,167.21 were paid during the 2009-10 fiscal year on behalf of the client.
Cause	FDCFS staff failed to follow established policies and procedures related to correcting REAP RMA payment errors.
Effect	RMA payments were incorrectly charged to REAP funds. In addition, RMA paid claims were not submitted to a potentially liable third-party for one client.
Recommendation	FDCFS should provide additional guidance and training to staff regarding the procedures to timely correct errors detected in RMA benefit payments and timely refer potential third-party liability cases to FAHCA.
State Agency Response and Corrective Action Plan	Both cases cited are products of the 2010 Haiti Earthquake Disaster. The case actions that resulted in the two errors occurred during the Department's emergency response and recovery efforts to assist victims/evacuees of the 2010 Haiti Earthquake Disaster. These two cases are isolated incidences and do not require any additional actions other than the case corrections indicated below.
	1a. ACCESS Program Office will coordinate with the Office of Revenue Management who will complete a federal earnings adjustment in GRANTS (Grant Revenue Allocation and Tracking System). Specifically, the adjustment will reduce reported expenditures by \$43,110.60 (100% federal share) in the FFY 2010 Refugee Cash and Medical Assistance Grant and increase reported

expenditures by \$43,110.60 (50% federal share) in the FFY 2010 Medicaid Administration Grant.

1b. The local site where the error occurred will be requested to correct the case and complete a Benefit Recovery referral for any payments made for medical services provided outside of the customer's eligibility period.

2. On December 23, 2010, the Department notified FAHCA of the potential third party liability, fulfilling the Department's responsibility as required by policy. FAHCA provided the Department with the following status of the actions they are taking on this case: The Medicaid Third Party Liability Vendor for FAHCA is continuing to research the possibility of any recovery. A determination will be made as to whether an organization billing or disallowance to the provider would be appropriate.

Estimated Corrective Action Date 1a. March 4, 2011

1b. May 31, 2011

2. Completed December 23, 2010

Agency Contact and Telephone Number

- 1a. David Hines (850) 921-5564
- 1b. & 2. Cindy Mickler (850) 488-5342

Finding Number CFDA Number Program Title Compliance Requirement State Agency Federal Grant/Contract Number and Grant Year Finding Type	FA 10-049 93.568 Low-Income Home Energy Assistance Program (LIHEAP) Matching, Level of Effort, Earmarking Florida Department of Community Affairs (FDCA) 2008G992201; 2008G992212 2008 Noncompliance and Significant Deficiency Questioned Costs – \$112,446.87
Finding	FDCA's procedures did not effectively ensure that no more than 15 percent of LIHEAP funds were used for low-cost residential weatherization or other energy-related home repairs for low-income households.
Criteria	42 USC 8624(k), Applications and requirements, Limitation on use of funds, waiver
Condition	USDHHS awarded FDCA \$30,406,242 for the 2008 Federal fiscal year, of which no more than 15 percent (or \$4,560,936.30) may be used for weatherization. However, FDCA expended \$146,536.17 in weatherization administrative costs and \$4,526,847.00 in low-cost residential weatherization or other energy-related home repairs, for a total of \$4,673,383.17, or \$112,446.87 more than the 15 percent maximum earmarking requirement.
Cause	According to FDCA staff, \$13,551.87 of the overage was due to an unexpected high indirect cost rate for 2008, and \$98,895 was due to the transfer of expenditures from the 2007 award to the 2008 award. Also, although FDCA used an internal spreadsheet to track amounts budgeted and expended for weatherization, related administrative costs were not included when calculating the 15 percent maximum earmarking requirement.
Effect	Costs in excess of the 15 percent earmarking requirement may be subject to repayment.
Recommendation	We recommend that FDCA enhance its procedures to ensure that no more than 15 percent of LIHEAP funds are used for low-cost residential weatherization or other energy-related home repairs for low-income households.
State Agency Response and Corrective Action Plan	The FDCA will ensure that in the future no more than 15 percent for LIHEAP funds are utilized for low-cost residential weatherization or energy-related home repairs for low-income dwellings from the appropriated budget year. The internal tracking and waiver process will be corrected by utilizing only those funds appropriated for the specific budget year when making the transfer to the Weatherization program from the LIHEAP funds and to ensure we do not include carry forward funding from previous LIHEAP annual allocations.
Estimated Corrective Action Date	2/28/11
Agency Contact and Telephone Number	Paula Lemmo, Community Program Manager (850) 922-1844

Finding Number CFDA Number Program Title Compliance Requirement State Agency Federal Grant/Contract Number and Grant Year	FA 10-050 93.575; 93.596, 93.713 (ARRA) CCDF (Child Care and Development Fund) Cluster Reporting, Matching, Level of Effort, Earmarking Florida Agency for Workforce Innovation (FAWI) Various	
Finding Type	Significant Deficiency	
Finding	Effective security access controls had not been established for the Enhanced Field System (EFS) and the Consolidated Database.	
Criteria	45 CFR 98.67 Fiscal Requirements and Information Technology Best Practices	
	The risk of inappropriate or unnecessary access to information can be reduced through the use of security controls to ensure that systems are accessible only to authorized users and for authorized uses. Effective management of system access privileges includes using standard access authorization forms approved by managers and maintained on file to document the approval of all user access privileges. Effective access management also includes maintaining up-to-date records that readily identify users and their privileges, periodically reviewing the appropriateness of access privileges, and removing access privileges when they are no longer needed. This helps to ensure that privileges remain commensurate with employee job duties and that access to information is authorized and warranted.	
Condition	FAWI contracts with early learning coalitions across the State to manage and administer the school readiness program, which expends funds provided through CCDF. The early learning coalitions report data, including amounts expended, to FAWI through the use of the EFS. The EFS is independently maintained at each coalition. Program data is routinely uploaded to FAWI's Consolidated Database where it is used for State, Federal, and internal reports, statistical and data analysis, ad hoc reports, and technical assistance and training.	
	Federal regulations governing CCDF require the State to expend a certain amount of non-Federal funds for child care activities in the State in order to be eligible for Federal CCDF matching funds. FAWI uses reports generated from the Consolidated Database to demonstrate compliance with matching requirements for Federal reporting and to support reimbursements made to providers.	
	Our audit disclosed the following control deficiencies relating to EFS and the Consolidated Database:	
	FAWI could not provide a complete listing of users who could access the EFS application. Therefore, we were unable to audit the appropriateness of access controls and privileges for users of EFS. Subsequent to audit inquiry, FAWI personnel informed us that this issue had been rectified, in that, (1) employee computers had been checked to determine whether the application was available on the computer; (2) the application was deleted from computers belonging to employees who did not need access to EFS; (3) security agreement forms documenting the granting of access were completed for individuals with access to EFS; and (4) security background screenings were in the process of being completed for these individuals.	
	Employees shared generic user IDs and passwords to access the Consolidated Database.	
	Additionally, access authorization requests and approvals were not maintained. For instance, FAWI staff indicated that five people had access	

	allowing the change of information in the Consolidated Database. However, the authorization forms for four of the five individuals could not be located, and the one provided by FAWI was prepared subsequent to audit inquiry.
Cause	FAWI staff indicated that personnel turnover and time and resources invested by staff in implementing the new web-based Early Learning Information System, contributed to these security issues.
Effect	In the absence of up-to-date documentation to identify and monitor authorized users and their access privileges, the possibility exists that information may be destroyed, disclosed, or otherwise compromised. Additionally, without the ability to uniquely identify the users of the Consolidated Database, the ability to establish accountability for user actions is limited.
Recommendation	FAWI should ensure that security controls are documented and implemented for the EFS and Consolidated Database. Such controls should include the maintenance of a current list of users and their access privileges. Written evidence to support the authorization and access privileges granted should also be readily available. Additionally, FAWI should refrain from using generic user IDs and passwords.
State Agency Response and Corrective Action Plan	FAWI has developed a process for maintaining a current list of users and their access privileges. FAWI intends to conduct periodic reviews of the access list and make any changes necessary. Access authorization forms have been completed for IT staff with access allowing change of information to the Consolidated Database. Additionally, FAWI has discontinued the process of using generic user IDs and passwords to access the Consolidated Database. All users of the Consolidated Database have been assigned individual user IDs and accounts.
Estimated Corrective Action Date	December 3, 2010
Agency Contact and Telephone Number	Brittany Birkin (850) 921-3198
	Scott Stewart (850) 245-7305

FA 10-051 FINDING NOT USED.

Finding Number CFDA Number Program Title	FA 10-052 93.767, 93.775, 93.776, 93.777, 93.778 Children's Health Insurance Program (CHIP) Medicaid Cluster
Compliance Requirement State Agency	Activities Allowed or Unallowed, Allowable Costs/Cost Principles Florida Agency for Health Care Administration (FAHCA)
Federal Grant/Contract Number and Grant Year	05-0805FL5021 and 05-0905FL5021
Finding Type	Noncompliance Questioned Costs – \$48,787.20 (Federal Share \$33,437.62)
Finding	FAHCA did not appropriately allocate salary and benefit costs for an employee who worked on multiple Federal awards.
Criteria	OMB Circular A-87, Attachment B, Section 8.h., Support of Salaries and Wages
Condition	Expenditures for CHIP totaled \$331,648,163 during the 2009-10 fiscal year, including salaries and benefits at FAHCA totaling \$408,700. Our review of CHIP salary and benefit charges disclosed one FAHCA employee whose salary and benefits were charged solely to CHIP, although the employee worked on both CHIP and Medicaid Cluster activities. Salary and benefits charged to CHIP totaled \$48,787.20 during the 2009-10 fiscal year. Appropriate time and effort records were not maintained for this employee.
Cause	This was an oversight by FAHCA. Although the employee's position description indicated that the employee's duties and responsibilities related to CHIP and Medicaid, the employee's salary and benefits were captured by an accounting code that was charged solely to CHIP.
Effect	CHIP was charged costs that did not directly benefit the Program.
Recommendation	We recommend FAHCA ensure that salary and benefit costs are allocated appropriately between multiple programs when applicable. FAHCA should maintain personnel activity reports or equivalent documentation to support the allocation to multiple Federal programs.
State Agency Response and Corrective Action Plan	We concur with the findings and recommendation. Supervisors are aware that a position funded by Title XXI must be dedicated to those related functions. If a situation occurs that requires the position to assist in another area, activity reports will be kept for proper funding and reporting.
Estimated Corrective Action Date	Activity reports were initiated in January, 2011, and reporting adjustments will be made as needed beginning with reports for the quarter ending March 2011.
Agency Contact and Telephone Number	Paula Shirley (850) 412-3820

Finding Number CFDA Number Program Title Compliance Requirement State Agency Finding Type	FA 10-053 93.767 Children's Health Insurance Program (CHIP) Activities Allowed or Unallowed, Allowable Costs/Cost Principles Florida Department of Health (FDOH) Significant Deficiency
Finding	FDOH management had not implemented certain data modification controls for the Case Management Data Systems (CMDS).
Criteria	Information Technology Best Practices
	Master data policies and procedures require data owners to be responsible for the creation, detection, and change of master data and also changes to data characteristics. Data owners are to monitor master data design changes and approve and monitor creation, deletion, and changes to master data on a regular basis.
Condition	The Florida Agency for Health Care Administration (FAHCA) provides CHIP funds to FDOH for the provision of services to eligible children with special health care needs. During the 2009-10 fiscal year, FDOH expended CHIP funds totaling approximately \$115.7 million related to children's medical services (CMS). Providers of CMS services were generally to be paid based on Medicaid reimbursement rates established by FAHCA.
	Each CMS Area Office maintained its own stand-alone CMDS. FDOH CMS headquarters sent CMDS updates including new reimbursement rates and fee code numbers to each CMS Area Office for installation by the Area Office System Administrator. Each CMS Area Office was responsible for timely updating the CMDS. Each Area Office CMDS calculated the reimbursement amount to be paid to the provider. In each System, the reimbursement rates classified by fee code number. According to FDOH Headquarters staff, procedures did not exist to ensure that the CMS Area Offices timely updated CMDS or notified FDOH Headquarters when updates were made.
Cause	The CMDS in each area office was not connected through a central network.
Effect	Absent proper notification and controls, FDOH had no assurance that the correct Medicaid reimbursement rates and fee code numbers were used to pay CMS providers. Absent appropriate data modification controls, the FDOH CMS lacks assurance that the providers of CMS services are being paid based on the correct Medicaid reimbursement rates.
Recommendation	FDOH contracted with a third-party administrator in July 2010 to take over all CMDS payment and data functions; however, CMDS will not be completely phased out for 18 to 24 months. We recommend FDOH Headquarters staff enhance procedures to ensure that CMS Area Offices timely install CMDS updates until the third-party administrator assumes all CMDS payment and data functions.
State Agency Response and Corrective Action Plan	We concur. FDOH will implement an Internal Operating Procedure (IOP) regarding installation procedures for the Case Management Data Systems (CMDS) updates by the Children's Medical Services (CMS) Area Offices to ensure timely installation of updates and use of correct reimbursement rates and fee codes. The IOP will be discussed on a conference call with CMS Area Office Program Administrators.
	The FDOH will implement an Internal Operating Procedure (IOP) by June 30, 2011.

REPORT NO. 2011-167	REP	ORT	No.	2011	I-167
----------------------------	-----	-----	-----	------	--------------

Estimated Corrective	March 1, 20
Action Date	

Agency Contact and Telephone Number

2011

Phyllis Sloyer (850) 245-4218

Finding Number CFDA Number Program Title Compliance Requirement State Agency Federal Grant/Contract	FA 10-054 93.767 Children's Health Insurance Program (CHIP) Allowable Costs/Cost Principles Florida Department of Health (FDOH)
Number and Grant Year	05-0805FL5021 and 05-0905FL5021
Finding Type	Noncompliance and Significant Deficiency Questioned Costs - \$2,000,000 (Federal Share \$1,369,800)
Finding	FDOH procedures for monitoring the reasonableness of CHIP capitation rates were not sufficient to prevent the accumulation of a significant cash balance. Additionally, FDOH cannot fully demonstrate that CHIP Capitation Account funds were used for allowable CHIP costs.
Criteria	OMB Circular A-87, Attachment A, Section C, <i>Basic Guidelines</i> – In determining reasonableness of a given cost, consideration shall be given to whether the transaction represents arms-length bargaining.
	42 USC 1397ee(a)(1) – CHIP funds may be used for child health assistance.
Condition	FDOH received CHIP funds through a capitation agreement with the Florida Agency for Health Care Administration (FAHCA), whereby FAHCA pays FDOH a fixed monthly rate per client enrolled in the Children's Medical Services component of CHIP. FDOH accounts for the receipt and expenditure of these funds in the FDOH CHIP capitation account which is maintained in the FDOH Donations Trust Fund. Other primary sources of Fund revenues included Medicaid (CFDA No. 93.778), third-party insurance reimbursements, State fees, and State general revenue. The trust fund cash analysis prepared by FDOH for the Donations Trust Fund listed 26 accounts including the CHIP capitation account. Our current review of FDOH CHIP activity disclosed the following:
	During the fiscal year ended June 30, 2010, capitation revenues exceeded expenditures by \$26 million. The cash balance for the CHIP capitation account was \$33.6 million as of June 30, 2010, an increase of \$24.6 million from June 30, 2009.
	Pursuant to Section 215.32, Florida Statutes, an amount totaling \$2,000,000 was appropriated from the FDOH Donations Trust Fund for transfer to the State's General Revenue Fund during the 2009-10 State fiscal year. To comply with this appropriation, FDOH transferred \$2,000,000 from the CHIP Capitation Account to the State's General Revenue Fund. This amount was then available for expenditure in accordance with the Appropriations Act for the 2009-10 fiscal year or to be maintained as unallocated general revenue.
Cause	The capitation rates were set at an amount higher than that required to administer the Children's Medical Services component of CHIP. The inadequate oversight of the FDOH CHIP capitation account contributed to the above.
Effect	A residual balance in excess of Program needs has been accumulated. FDOH may have, in effect, charged unallowable costs to CHIP.
Recommendation	We recommend that FDOH monitor capitation rates to determine whether reductions are needed to prevent the accumulation of excess CHIP funds. Additionally, we recommend that FDOH restore the amounts transferred from the CHIP Capitation Account.

State Agency Response and Corrective Action Plan	Agency For Health Care Administration (AHCA) to better match revenues with expenditures and so as not to exceed the 10% allowed to be maintained as an operating cash on hand balance. As the operating cash on hand amount exceeds the allowable 10% threshold, FDOH will adjust claims to AHCA or reduce the Capitation Rate request at the Social Services Estimating Conference. In response to the issue of the legislative fund sweep, FDOH agrees with the Auditor General's (AG) recommendation. FDOH will work with AHCA to determine a process to return the Federal portion of the funds (\$1,369,800.00) to the federal program.	
	FDOH will contact AHCA to determine:	
	1. How questioned costs should be handled and	
	Make adjustments on departmental ledgers to return questioned costs upon approval from AHCA.	
Estimated Corrective Action Date	March 1, 2011	
Agency Contact and Telephone Number	Phyllis Sloyer (850) 245-4218	

Finding Number CFDA Number Program Title Compliance Requirement State Agency	FA 10-055 Various (See Condition) Various (See Condition) Allowable Costs/Cost Principles Florida Department of Health (FDOH)
Federal Grant/Contract Number and Grant Year Finding Type	University of Florida (UF) Various Noncompliance and Significant Deficiency Questioned Costs – \$13,136,350
Prior Year Finding	Report No. 2010-165, Finding No. FA 09-054
Finding	With respect to contracts with UF, FDOH procedures did not always provide for a complete reconciliation of payments made to costs incurred by UF or provide for the return of excess funds to FDOH.
Criteria	OMB Circular A-87, Attachment A, Section C. – Costs must be necessary and reasonable for proper and efficient performance and administration of Federal awards and must be authorized or not prohibited under State or local laws or regulations.
	45 CFR 92.22 (a) and 34 CFR 80.22, Allowable Costs – Grant funds may be used only for: (1) The allowable costs of the grantees, subgrantees, and cost-type contractors, including allowable costs in the form of payments to fixed-price contractors; and (2) Reasonable fees or profit to cost-type contractors but not any fee or profit (or other increment above allowable costs) to the grantee or subgrantee.
	<i>OMB Circular A-133 Compliance Supplement</i> provides that transfers of Federal awards to another component of the same auditee under OMB Circular A-133 do not constitute a subrecipient or vendor relationship.
Condition	We tested thirteen contracts between FDOH Children's Medical Services and UF totaling \$123,141,112 that included \$79,054,623 in Federal funding. For 11 of the 13 contracts, FDOH had determined that under the contracts, UF was functioning as a vendor. However, as noted in the OMB Circular A-133 Compliance Supplement, transfers of awards within the same auditee, such as those between FDOH and UF, do not, under Federal regulations, constitute a vendor relationship. Consequently, as UF does not qualify under Federal regulations as a vendor for the purposes of these 11 contracts, but rather is considered to be part of the grantee, it was not clear that UF was authorized to earn or retain a profit under the contracts, should any accrue.
	For the following 5 contracts, our analysis of FDOH and UF documentation disclosed that payments were made by FDOH to UF that exceeded UF's actual costs associated with the contracts and that FDOH did not require UF to return the excess payments.

Effect

Contract Amount	CFDA No.	Federal Funding	Payments in Excess of Actual Cost
\$62,708,565	93.767 – Children's Health Insurance Program (CHIP)	\$43,124,018	\$11,356,970 (1)
\$985,358	93.767 – Children's Health Insurance Program (CHIP)	\$123,420	\$31,770 (2)
\$12,355,155	93.778 – Medical Assistance Program (MAP)	\$12,158,939	\$613,485 (1)
\$72,000	93.778 – Medical Assistance Program (MAP)	\$54,000	\$981 (2)
\$1,507,187	84.181 – Special Education-Grants for Infants and Families 84.173 – Special Education-Preschool Grants	\$1,130,387 \$376,800	\$1,545 (2)
(1) Excess amounts encompass the entire contract period.(2) Excess amounts are for the 2008-09 fiscal year only.			

Additionally, for the following contract, FDOH did not require UF to report actual costs and, therefore, did not reconcile contract payments made to UF actual costs:

Contract Amount	CFDA No.	Federal Funding	Payments in Excess of Actual Cost
	93.767 – Children's Health Insurance Program (CHIP)	\$368,635	
\$2,146,828	93.778 – Medical Assistance Program (MAP)	\$737,838	Not Determined
	93.994 – Maternal and Child Health Services Block Grants to the States	\$25,126	

Cause FDOH and UF management believed that since the contracts were designated as vendor relationships, payments in excess of actual UF costs did not need to be returned.

Failure to timely identify and recoup overpayments may result in disallowance of cost by the Federal government.

Recommendation We recommend FDOH include provisions in Federally-funded contracts with other State entities that require actual costs be reported to FDOH. Additionally, we recommend FDOH perform reconciliations of payments made to actual costs and require any excess of payments over actual costs be promptly returned to FDOH.

Florida Department of Health

State Agency Response and Corrective Action Plan This finding sets a precedent for what would amount to a change in how State Universities are treated for purposes of making vendor vs. subrecipient determinations. This change would not only impact Children's Medical Services Network (CMSN), but would have a significant impact on all FDOH contracts with any State University receiving federal funding as payment for services. Due to the significance of this issue, CMSN has referred this issue to the Department's General Counsel's office and others for further review. CMSN is also reviewing the amounts specified as excess funding to verify them for each contract against documentation and internal reconciliations.

Estimated Corrective None at this time. Action Date

REPORT NO. 2011-167

Agency Contact and
Telephone Number

Corrective Action Plan

Phyllis Sloyer (850) 245-4218

University of Florida

State Agency Response and The University of Florida is subject to the direction of its own Board of Trustees and the Board of Governors. In contrast, Children's Medical Services is a division of the Department of Health, which has an entirely separate reporting structure and is subject to the direction of the Governor. Thus, UF and CMS are not "parts of one body". For that reason alone, the tentative and preliminary finding should be withdrawn. The University of Florida also points out that the tentative and preliminary finding relies on an overly broad interpretation of the definition of "grantee" set forth in OMB Circular A-87. Indeed, it is well settled that state universities (although state agencies) are distinct for grant administration purposes from state executive agencies. For example, in the context of reporting under the American Recovery & Reinvestment Act, the Office of Management & Budget has issued guidance explaining that state-funded universities may receive subawards from another state agency. See Frequently Asked Questions - American Recovery and Reinvestment Act of 2009, available at http://www.whitehouse.gov/omb/recovery_faqs/#21-6 ("Q. Are State funded universities or institutions of higher education considered a State agency or sub-recipient for reporting purposes? A. State funded universities or institutions of higher education should generally be treated as a sub-recipient when receiving ARRA funds from a State agency.) Thus, treating the University of Florida as the same "body" as Children's Medical Services is inconsistent with the federal government's view that transactions between a state university and a state executive agency are appropriately classified as subawards and subcontracts, both fixed price and cost reimbursable.

> In addition, the University notes that it does not agree with all of the information summarized in the background condition above, particularly, but not necessarily exclusively the absence of a recognition of the University's financial obligations and risks.

> UF also has not had an opportunity to check the calculations in the above-referenced chart but reserves the right to do so and also notes that some of the numbers reflect only one year while others purport to reflect the whole contract term.

Estimated Corrective No corrective action necessary

Action Date

Agency Contact and **Telephone Number**

Auditor's Remarks

Thomas E. Walsh, PhD, Director of Sponsored Research and Compliance (352) 392-1005

As discussed above, transfers of awards between the same auditee, such as those between FDOH and UF, do not, under Federal regulations, constitute a vendor relationship. Consequently, it was not clear that UF was authorized to earn or retain a profit under contacts with FDOH, should any accrue. Therefore, we continue to recommend that FDOH perform a complete reconciliation of payments made to costs incurred by UF, and the return of excess funds to FDOH.

Finding Number CFDA Number Program Title Compliance Requirement State Agency	FA 10-056 Various (See Condition) Various (See Condition) Allowable Costs/Cost Principles Florida Department of Health (FDOH)			
Federal Grant/Contract Number and Grant Year	Various			
Finding Type Prior Year Finding	Significant Deficiency Report No. 2010-165, Finding No. FA 09-054			
Finding		t fully demonstrate the appropriateness of the cos ams with respect to contracts with the University of Flo		
Criteria	reasonable fo awards and n regulations. I be given to th business prace prices for cor	A-87, Attachment A, Section C. – Costs must be r r proper and efficient performance and administrati nust be authorized or not prohibited under State or n determining reasonableness of a given cost, cons he restraints or requirements imposed by such fact trices; arms length bargaining; Federal and State law mparable goods or services; and significant deviat ractices of the governmental unit which may unjustif ward's costs.	on of Federal local laws or ideration shall tors as sound vs; the market ions from the	
Condition	We tested the following three new contracts that were entered into by FDOH Children's Medical Services (CMS) and UF during the 2009-10 fiscal year:			
	Contract Amount	CFDA No.	Federal Funding	
	\$1,471,632	 93.767 – Children's Health Insurance Program (CHIP) 93.778 – Medical Assistance Program (MAP) 93.994 – Maternal and Child Health Services Block Grants to the States 	\$388,897 \$881,973 \$24,237	
	\$56,318,559	93.767 – Children's Health Insurance Program (CHIP)	\$38,735,905	
	\$1,440,000	84.181 – Special Education -Grants for Infants and Families	\$1,440,000	
	FDOH's decision to enter into these contracts was not preceded by attempts to identify other possible providers or reevaluate whether to provide the services in-house, but rather was based on the historical contractual relationship with UF and FDOH's positive evaluation of UF's performance under previous contracts for the same services. To derive the contract amounts, FDOH used documents provided by UF that reflected UFs estimated costs to provide the services. However, FDOH did not require supporting documents to substantiate the reasonableness of the estimated costs and FDOH staff did not perform additional procedures to demonstrate the reasonableness of the contracte amounts.			
Cause		the exemption to State competitive procurement record health related services that is provided by Section es.		
Effect		etition or a documented detailed analysis of cost, that amounts paid were in the best interest of the or agency.		
Recommendation	contract file d	nd that FDOH ensure appropriate documentation is r lemonstrating that costs paid are reasonable and n h public and private payment rates for similar services	ecessary and	

State Agency Response and Corrective Action Plan	We concur. FDOH Division of Children's Medical Services Network (CMSN) agrees with the finding in the context of the deficiency in documenting its decision to contract with UF for the services in the three contracts listed. While FDOH believes that all of the factors related to the requirements of costs listed in the finding and as specified in the Office of Management and Budget Circular (OMB) A-87 were considered in its decision to contract for each of the services, and though CMSN followed Department policy which requires a Justification for Noncompetitive Procurement, all of the factors for consideration in making such determinations were not included in this information and therefore not properly documented in the contract file.
	FDOH CMSN will create documentation in accordance with OMB A-87 for each contract and ensure that it is maintained in the contract file for as long as FDOH CMSN has a contract with the providers for these services, no later than June 30, 2011.
Estimated Corrective Action Date	March 1, 2011
Agency Contact and Telephone Number	Phyllis Sloyer (850) 245-4218

Finding Number CFDA Number Program Title Compliance Requirement State Agency Federal Grant/Contract Number and Grant Year Finding Type	FA 10-057 93.775, 93.776, 93.777, 93.778 Medicaid Cluster Activities Allowed or Unallowed Florida Agency for Health Care Administration (FAHCA) 05-0905FL5028 (Federal 2008-09); 05-1005FL5MAP (Federal 2009-10)
	Questioned Costs – \$2,127,703.24 (Federal Share \$1,439,178.47; Federal Grant No. 05-0905FL5028, \$273,308.31; Federal Grant No. 05-1005FL5MAP, \$1,165,870.16)
Prior Year Finding	Report No. 2010-165, Finding No. FA 09-055
Finding	Payments made to providers on behalf of clients for medical service claims were not always paid in accordance with established Medicaid policy and fee schedules. Specifically, the payments were for improper amounts or for unallowable services.
Criteria	42 CFR 430 – Grants to States for Medical Assistance Programs, 42 CFR 433 Subpart C – Mechanized Claims Processing and Information Retrieval Systems, 42 CFR 447 Subpart B – Payment Methods: General Provisions
	Medicaid Provider Coverage and Limitations Handbooks, Provider General Handbook, and Medicaid Fee Schedules
Condition	Claims totaling approximately \$15.1 billion were processed for Medicaid services during the 2009-10 fiscal year. We examined a sample of 200 claims totaling \$81,466.48 that were paid by the Florida Medicaid Management Information System (FMMIS) during the 2009-10 fiscal year to determine whether the payments were processed in accordance with established Medicaid policies and procedures and were only for allowable activities. Our tests disclosed that for 3 of the 200 claims reviewed, the claims were paid at an incorrect rate. For 2 of these claims, a copayment was not deducted for each service date listed on the claim, resulting in a total overpayment of \$30.00. The remaining claim was paid at a rate less than the allowable rate, resulting in an underpayment of \$4.46.
	We also performed queries of FMMIS data for claims paid during the 2009-10 fiscal year for certain types of Home Health services, Developmental Disabilities Waiver services, Dental services, Chiropractic services, and Inpatient Hospital services in excess of 45 days. Total payments for the claims queried totaled \$176,676,516 during the 2009-10 fiscal year. Our queries disclosed instances in which payments totaling \$2,127,673.24 for selected service types were not made in accordance with established Medicaid policy. Specifically, we noted the following:
	According to the Medicaid Provider Coverage and Limitations Handbook for Home Health Services, claims for personal care services and private duty nursing services were not to be billed for less than two hours of service. Additionally, these services were required to have prior authorization for reimbursement. Our queries disclosed 366 claims totaling \$4,777.30 for personal care services and 2,950 claims totaling \$73,628.70 for private duty nursing services that were paid for claims with less than two hours of service. Additionally, our queries disclosed 2,324 claims totaling \$192,133.50 for personal care services and 4,059 claims totaling \$367,957.31 for private duty nursing services that were reimbursed without prior authorization.
	According to the Medicaid Provider Coverage and Limitations Handbook for Developmental Disabilities Waiver Services, Special Medical Home Care services were to be provided only in a licensed group home. Our queries disclosed 3,595 claims totaling \$1,429,905.79 that were paid for Special

Medical Home Care services that had a place of service code indicating Other Place of Service rather than the service code for Group Home.

- The Medicaid Provider Coverage and Limitations Handbook for Dental Services required that for periodontal services, certain types of services could not be billed on the same date of service, for the same recipient, for the same quadrant, by the same provider. Our queries disclosed that contrary to this policy, two claims totaling \$300 for gingivectomy or gingivoplasty – four or more contiguous teeth or bounded teeth and gingivectomy or gingivoplasty – one to three contiguous teeth or bounded teeth were claimed together for the same date of service for the same recipient, same quadrant, by the same provider.
- According to the Medicaid Provider Coverage and Limitations Handbook for Chiropractic Services, claims were only to be reimbursed for a maximum of one visit per day, per recipient up to a maximum of 24 visits per recipient within a calendar year. Additionally, chiropractic services are only to be provided in certain locations. Our queries disclosed 124 claims totaling \$2,102.75 that were paid during the 2009-10 fiscal year for chiropractic services that were in excess of the 24 visits allowed during the 2009 calendar year. Additionally, our queries disclosed 2 claims totaling \$34.80 that were paid for chiropractic services in a place of service that was unallowable.
- According to the Medicaid Provider Coverage and Limitations Handbook for Hospital Services, recipients age 21 and over are limited to a maximum of 45 days per fiscal year for covered inpatient days. The Balanced Budget Act of 1997 provided exceptions to this requirement if certain criteria were met. Our review of 40 recipients with claims paid that exceeded the 45 day limit disclosed 2 claims totaling \$56,833.09 that were paid for recipients over 21 that did not qualify for the exceptions outlined in the Balanced Budget Act of 1997.

For the two sample items where copayment amounts were not properly deducted, FAHCA staff indicated that programming changes were installed on May 14, 2010, to correct this issue. Once these claims are reprocessed, the correct copayment amount will be deducted. For the claim that was underpaid, the rate change had not been updated in FMMIS.

For Home Health Services, FAHCA staff indicated that a request for a programming change to FMMIS had been submitted to the fiscal agent to prevent the payment of claims for Personal Care and Private Duty Nursing services for less than two hours of service, but the change had not yet been implemented. As for Home Health Services paid without prior authorization, FAHCA staff indicated that a programming change had been implemented in FMMIS on March 17, 2010, and should apply to all claims paid after that date. However, our queries disclosed instances where home health services were paid subsequent to March 17, 2010, without a prior authorization number.

For Developmental Disability Waiver – Special Medical Home Care Services, FAHCA staff indicated that all waiver providers had been told to submit claims with a place of service code of "99 – Other," despite official policy that may require services to be performed only in certain locations. This was done for the convenience of FAHCA personnel to enable them to more readily identify waiver services.

For Dental Services, FAHCA staff indicated that file maintenance had been requested to correct the issue in FMMIS.

For Chiropractic Services, FAHCA staff indicated that file maintenance had been submitted to the fiscal agent on September 24, 2010, to include place of service in contract billing rules. Regarding billing for more than 24 visits in a year, FAHCA staff was exploring the problem and will pursue a programming change

Cause

once the cause has been identified.

For Inpatient Hospital Services exceeding the 45 day limit, FAHCA staff indicated that in one instance, FMMIS did not appear to split the visit correctly between fiscal years. In the other instance, FAHCA staff approved payment despite the claim not meeting the exceptions to the Balanced Budget Act of 1997.

Effect Absent appropriate controls, unallowable claims may be processed and paid, and may remain undetected by FAHCA personnel. Additionally, FAHCA's instructions to waiver providers to submit claims with a place of service code of "99 – Other," regardless of policy requirements that may restrict services to certain locations, limits FAHCA's ability to ensure claims are paid in accordance with applicable policy limitations.

Recommendation We recommend that FAHCA ensure that appropriate electronic or manual controls are in place and operating effectively to ensure that Medicaid claims are accurately and properly processed, including ensuring that FMMIS is updated timely with current information. Furthermore, we recommend that FAHCA discontinue its practice of instructing Medicaid waiver providers to submit claims that do not accurately reflect the nature or location of services rendered or comply with applicable regulations.

State Agency Response and HOME HEALTH - Personal care services provided through the DD waiver **Corrective Action Plan** (through APD) are currently being transferred to the state plan; the funds previously allocated to APD to provide personal care services under the waiver have been shifted and are now available to AHCA to provide personal care services to these recipients under the Medicaid state plan. The independent unlicensed providers of personal care services were allowed to enroll as Medicaid providers of personal care services. These unlicensed providers were unable to bill for visits, so AHCA decided to change policy to allow home health services providers to be reimbursed for personal care services that are provided in less than two hours. This has no significant fiscal impact. Hence there are FY 09-10 expenditures associated with S9122, but minimal utilization at this 1-hour level. By amending the handbook and instructing the QIO to allow home health providers to bill 1 hour of continuous care only as personal care services for Medicaid recipients under 21, the fiscal impact will not be significant given the current utilization.

After reviewing a sample of the claims provided on CD, the Agency has determined that the claims paid inappropriately and should have been denied. FMMIS does have edits in place to prevent private duty nursing and personal care services claims from paying without a prior authorization number. It is not clear why the claims identified were able to bypass the prior authorization system requirements. However, we are working with staff in the Bureau of Medicaid Contract Management (MCM) to determine why the claims paid inappropriately. MCM has confirmed that this problem is fixed, and these claims would not be able to bypass this edit if they were processed for payment today. Medicaid services will work with the Bureau of Medicaid Program Integrity to recoup the funds from any claims that paid without a prior authorization number. The plan is to cross reference the claims through the QIO to determine if they actually didn't receive prior authorization. The results of the cross reference will determine the providers that require recoupment of claims.

DD WAIVER SERVICES - We will change FMMIS to allow place of service codes for DD waiver services to be adjustable, other than the only choice "99", to reflect specific places of service.

DENTAL

State Agency Response and Corrective Action Plan

A quadrant indicator must be submitted with procedure codes D4210, D4211, D4240, D4241, D4260, D4261, D4341, D4342, D7310, and D7320. Medicaid

has completed file maintenance to remove all indicators of quadrants except 10, 20, 30, 40, UR, UL, LL, and LR. This prevents same quadrant billing of certain procedure codes that are not allowed on the same date of service, same quadrant, and same recipient. The system now denies as a duplicate quadrant when one of the procedure codes listed above is billed another procedure code listed above for the same quadrant, same recipient, same date of service.

CHIROPRACTIC

Re: Chiropractic visits paid in excess of 24 per calendar year:

A Batch File Maintenance request (Tracking #KS09201001) was completed October 14, 2010, to update the contract billing and reimbursement rules regarding Medicaid policy regarding limitation of visit codes to 24 per calendar year. Reprocessing instructions for the visit claims with dates of service July 1, 2008 (the date of contract implementation for the current Medicaid fiscal agent) through the file maintenance implementation date was also included in the File Maintenance request. The reprocessing procedure (CO 21607) will recoup chiropractic visits that were claimed in excess of the 24 per calendar year maximum, without prior authorization from Medicaid.

Re: Reimbursements for chiropractic services provided in exceptional places of service:

A Batch File Maintenance Request (Tracking #KS09201005) was submitted in September 2010, with instructions for updating the contract billing and reimbursement rules regarding Medicaid policy regarding the appropriate place of service location codes and places of service considered exceptions to policy. Instructions were given to require referral information on line item 17 of the CMS claim form for all chiropractic claims with an exceptional place of service location code. Instructions include denial of all claims billed with an exceptional place of services location code that do not have the appropriate referral information. The FMMIS file update regarding appropriate and exceptional places of service is progressing but has not been scheduled for implementation. Reprocessing instructions regarding all claims with dates of service January 1, 2010 (the date of adoption for the current Chiropractic Coverage and Limitations Handbook) through the file maintenance implementation date with exceptional places of services and without the required referral information were also included in the File Maintenance Request. The reprocessing procedure will recoup chiropractic visits that were provided in an exceptional place of service, without the appropriate referral required by policy.

INPATIENT - All claims are reviewed by FAHCA's Balanced Budget Act coordinator or physician consultant. Details of the referenced claims were reviewed to ensure adherence to policy related to Balanced Budget Act approved exceptions. In the first instance, a billing error by the provider resulted in the entire 47 days of a claim originating on June 4, 2009 being charged to 2008-2009 fiscal year, however 20 of these days should have been charged to 2009 - 2010 fiscal year. The recipient was then transferred to a different hospital on July 21, 2009 for an additional 27 days. The FMMIS system paid the claim for 27 days in the 2009 - 2010 fiscal year. Policy for 45 day limit in one fiscal year was exceeded. FAHCA will recoup the additional two days reimbursement from provider. In the second instance, the Medicaid policy unit approved the claim through the BBA process, Code 20 (patient died) is indicated in status field 17 of the claim form. FAHCA policy is to pay claims in such circumstances. However, claim type 3 should not be approved through the BBA process. New staff member has been trained on the BBA process. FAHCA will recoup 12 days reimbursement paid in error.

Estimated Corrective Action Date	Home Health/Personal Care - 5/2011
	DD Waiver Services - September 1, 2011
	Dental - Complete. File maintenance was completed and verified by Medicaid staff on 11/4/10.
	Chiropractic - File maintenance was completed on 10/14/2010 to limit chiropractic visits to 24 per year. Reprocessing is expected by 7/1/2011.
	Additional file maintenance is being tracked for the instructions regarding exceptional place of service. The estimated date of correction for this task is 03/15/2011
	Inpatient Services - Estimated recoupment date 5/1/11.
Agency Contact and Telephone Number	Claire Anthony-Davis, Home Health/Personal Care (850) 412-4266
	Leigh Meadows, DD Waiver Services (850) 412-4258
	Mary Cerasoli, Dental (850) 412-4228
	Kathryn Stephens, Chiropractic (850) 412-4235
	Pam Kyllonen, Inpatient (850) 412-4211

Finding Number CFDA Number Program Title Compliance Requirement State Agency	FA 10-058 93.775, 93.776, 93.777, 93.778 Medicaid Cluster Activities Allowed or Unallowed, Allowable Costs/Cost Principles Florida Department of Transportation (FDOT) Florida Agency for Health Care Administration (FAHCA)
Federal Grant/Contract Number and Grant Year	05-0905FL5028 (Federal 2008-09); 05-1005FL5MAP (Federal 2009-10)
Finding Type	Noncompliance and Significant Deficiency Questioned Costs – \$70,870,997.17
Finding	Controls were not sufficient to ensure that amounts paid by FAHCA to the Commission for Transportation Disadvantaged (CTD) or amounts paid by CTD to transportation providers under a Medicaid transportation program were reasonable.
Criteria	OMB Circular A-87, Attachment A, Section C. – Costs must be necessary and reasonable for proper and efficient performance and administration of Federal awards. In determining reasonableness of a given cost, consideration shall be given to the restraints or requirements imposed by such factors as sound business practices; arms length bargaining; Federal and State laws; the market prices for comparable goods or services; and significant deviations from the established practices of the governmental unit which may unjustifiably increase the Federal award's costs.
	The Centers for Medicare and Medicaid Services Non-Emergency Transportation (NET) Waiver authorizes the coordinated NET program and includes provisions requiring FAHCA to demonstrate the cost-effectiveness of the program.
	Section 427.013(28), Florida Statutes, requires FAHCA and FDOT to consult together to develop an allocation methodology that equitably distributes transportation funds. The methodology shall separately account for Medicaid beneficiaries. The methodology shall also consider such factors as the actual costs of each transportation disadvantaged trip based on prior-year information.
Condition	Effective June 7, 2001, USDHHS granted FAHCA the authority to implement a coordinated NET program. FAHCA contracted with the Commission for the Transportation Disadvantaged (CTD), which is administratively housed within FDOT, to manage the NET Program. Effective November 2004, CTD began subcontracting with counties to provide services. The county providers include governmental entities and private entities, referred to as subcontracted transportation providers (STPs). The allocation of NET funds to the STPs was based on a formula which considered factors such as: county population density, estimated Medicaid trips, and 2002-03 fiscal year Medicaid payments. FAHCA renegotiated the NET contract with CTD effective December 1, 2008, however in negotiating the contract amount and in the allocation of that amount to the STPs, FAHCA did not maintain sufficient documentation to demonstrate that current actual costs of the CTD and STPs were considered. During the 2009-10 fiscal year, FDOT records indicated CTD received payments from FAHCA totaling \$70,870,997.17. During this period, CTD payments to STPs totaled \$64,691,870.
	In addition, as noted in report No. 2011-002, FAHCA's files related to the December 2008 contract did not contain sufficient information to document that fees paid for providing NET services were reasonable. Our report also stated that FAHCA's monitoring of the NET contract was not sufficient to ensure contractual compliance and evaluate the performance of CTD and the STPs.

Cause Procedures did not require that CTD demonstrate, using current data, the reasonableness of the amounts to be paid and allocated under the contract.

Effect Without a current cost analysis, FAHCA was unable to determine that NET payments were reasonable.

Recommendation We recommend that current transportation costs be summarized and used to evaluate the reasonableness of the total contract amount as well as the amounts allocated to STPs and to CTD for administrative costs. FAHCA should also conduct appropriate monitoring to evaluate CTD and STP compliance with governing laws, regulations, and contract terms.

Florida Department of Transportation

The Commission for the Transportation Disadvantaged will be providing the State Agency Response and **Corrective Action Plan** AHCA with administrative costs audits for FY 2009/2010 to aid in determining the reasonableness of costs for future contracting purposes. The AHCA will receive audits for FY 2009/2010 and FY 2010/2011 in accordance with OMB Circular A-133 and the Florida Single Audit Act. The audits will allow the AHCA to determine the reasonableness of funding and if the allocation is sufficient for providing services. Onsite surveys of two transportation providers were conducted by AHCA in July 2010 and an onsite survey of the CTD and selected transportation providers is to be conducted by AHCA in the near future.

Estimated Corrective July 2012

Action Date

Agency Contact and Bobby Jernigan **Telephone Number**

(850) 410-5706

Florida Agency for Health Care Administration

State Agency Response and The Agency will receive administrative costs audit for FY 2009/2010 to determine **Corrective Action Plan** reasonableness of administrative costs for future contracting purposes. The Agency will receive audits for FY 2009/2010 and FY 2010/2011 in accordance with OMB Circular A-133 and the Florida Single Audit Act. The audits will allow the Agency to determine the reasonableness of funding and if the allocation is sufficient for providing services. On-site survey of two transportation providers conducted in July 2010 and an on-site survey of the CTD and selected transportation providers to be conducted in the near future.

Estimated Corrective September 2011 Action Date

Agency Contact and G. Douglas Harper **Telephone Number** (850) 412-4210

Finding Number CFDA Number Program Title Compliance Requirement State Agency Federal Grant/Contract Number and Grant Year Finding Type Prior Year Finding	FA 10-059 93.775, 93.776, 93.777, 93.778 Medicaid Cluster Activities Allowed or Unallowed, Allowable Costs/Cost Principles, Reporting Florida Agency for Health Care Administration (FAHCA)
	05-0905FL5028 (Federal 2008-09); 05-1005FL5MAP (Federal 2009-10) Significant Deficiency Report No. 2010-165, Finding No. FA 09-057
Finding	The Florida Medicaid Management Information System (FMMIS) and the Decision Support System (DSS) were integral to the operations of the Medicaid Program. The FMMIS was used to enroll providers, process Medicaid claims, adjudicate claims, and reimburse providers. FMMIS data was imported into DSS to enable efficient reporting and data analysis. The Medicaid Program is highly dependent on the security, integrity, and proper functioning of FMMIS and DSS. In the Information Technology audit report No. 2011-057, dated December 2010, we disclosed control deficiencies related to access control documentation, access privileges, user identification, security controls, program and data change controls, processing of customer service requests to correct recipient eligibility processing errors, and quality control review of claims subject to manual resolution procedures that, in combination, we consider to be a significant deficiency. Details of the findings and recommendations, as well as, FAHCA

management's response are included in that report.

Finding Number CFDA Number Program Title Compliance Requirement State Agency Federal Grant/Contract	FA 10-060 93.775, 93.776, 93.777, 93.778 Medicaid Cluster Allowable Costs/Cost Principles Florida Agency for Health Care Administration (FAHCA)	
Number and Grant Year	05-0905FL5028 (Federal 2008-09)	
Finding Type	Noncompliance Questioned Costs – \$268,873,642.41 (Federal Share \$181,866,119.55)	
Finding	Contrary to Federal and State requirements, FAHCA funded some current year expenditure obligations using 2008-09 certified forward appropriations. Additionally, expenditures were not always recorded to the correct appropriation categories in the State's accounting records.	
Criteria	OMB Circular A-87, Attachment A	
	Section 216.301, Florida Statutes – <i>Appropriations; undisbursed balances</i> - Unspent appropriations for which there is an incurred obligation as of June 30^{th} can be carried forward to the next fiscal year to pay the incurred obligations. Any of these funds remaining unspent after September 30^{th} are to be returned to the fund from which they were appropriated.	
Condition	FAHCA carried forward unspent appropriations totaling approximately \$1.5 billion at June 30, 2009. The appropriations carried forward are commonly referred to as certified forwards. The certified forward amounts were for various appropriation categories (service types) and pursuant to Florida law were required to be used for obligations incurred as of June 30, 2009. In the State's accounting records these certified forward appropriations are designated with a "C" in the certified forward indicator field for the applicable appropriation category. Our audit disclosed that on September 24, 2009, FAHCA made adjusting entries to the State's accounting records to transfer paid 2009-10 fiscal year obligations totaling \$268,873,642.41 to the 2008-09 certified forward funds appropriations accounts.	
	In addition, the appropriation categories (service types) for which the paid expenditures for 2009-10 obligations were reduced were not the same as the certified forward funds appropriation categories (service types) charged. For example, FAHCA made reductions to paid expenditures related to inpatient hospital services, prescribed medicine, case management services, child health services, hospice services, and physician services for the 2009-10 fiscal year totaling \$88,771,986.15 and increased the certified forward expenditures related to Medicare Part D premiums by the same amount. As a result of these erroneous accounting entries to the State's accounting records the appropriation categories for the 2009-10 fiscal year expenditures were understated by \$268,873,642.41 and the certified forward appropriation categories charged were overstated by the same amount. The certified forward appropriation categories charged were the categories with remaining unspent funds on the date of the adjusting entries. We also noted instances where FAHCA routinely made incorrect entries to the appropriation categories in the State's accounting records as related to medical	
	services. While the total amount recorded was accurate, there were inaccuracies across appropriation categories. For example, \$324,201,346.87 in medical assistance payments made on April 14, 2010, were recorded in only 4 appropriation categories in the State's accounting records, instead of the 44 different appropriation categories to which the payments likely applied. The majority of these payments, \$242,790,010.53, were recorded in the State's accounting records as nursing home payments, despite only making	

	\$21,461,465.38 in payments to nursing homes. Subsequently, a journal transfer (voucher number 010149) was made to allocate the payments to additional appropriation categories. However, the journal transfer did not correct all of the inaccuracies. For example, after the recording of the journal transfer, the final amount shown as the nursing home payments made on April 14, 2010, remained overstated by \$29,863,124.73.
Cause	FAHCA management indicated that the expenditures for 2008-09 fiscal year obligations were transferred to certified forward funds appropriation categories to use the remaining unspent funds in the certified forward appropriation categories.
Effect	The inclusion of erroneous entries to the State's accounting records and the failure to expend funds from the proper appropriation limits the Federal and State governments' ability to properly administer the program and its funding. Additionally, the failure to allow the funds to revert at September 30, 2009, usurped the Legislature's authority to make decisions regarding the appropriation of funds.
Recommendation	We recommend that FAHCA ensure that the expenditures are made from the proper funding source and that unspent certified forward funds be allowed to revert as required by law. We also recommend that FAHCA accurately record expenditures in the State's accounting records.
State Agency Response and Corrective Action Plan	Due to miscommunications, the certified forward appropriations were fully expended. Staff are aware that certified forward expenditures must be supported by the weekly claims financial reports. Unspent certified forward appropriations will be allowed to revert. Regarding questioned recording of expenditures to the correct appropriation category (payments April 14, 2010 cited as example), our process is to pay from a few appropriation categories, then a journal transfer is processed to allocated the charges to the appropriate categories. For the payment referenced, a journal transfer was processed to move expenditures to the appropriation category under which the claims were paid. Journal Transfer voucher number 010149, Statewide Document #D00-0057-8094.
Estimated Corrective Action Date	September, 2010
Agency Contact and Telephone Number	Paula Shirley (850) 412-3820
Auditor's Remarks	In response to this finding, FAHCA makes reference to a journal transfer to move expenditures to the appropriation category under which claims were paid. While the referenced journal transfer corrected some of the errors in the initial record entries, the journal transfer did not correct all of the inaccuracies.

Finding Number CFDA Number Program Title Compliance Requirement State Agency	FA 10-061 93.775, 93.776, 93.777, 93.778 Medicaid Cluster Allowable Costs/Cost Principles Florida Agency for Health Care Administration (FAHCA)
Federal Grant/Contract Number and Grant Year	05-0905FL5048 (Federal 2008-09); 05-1005FL5ADM (Federal 2009-10)
Finding Type	Noncompliance Questioned Costs – \$78,477.87 (Federal Share \$58,858.41; Federal Grant No. 05-0905FL5048 \$14,779.83, Federal Grant No. 05-1005FL5ADM \$44,078.58)
Finding	FAHCA could not always properly support salaries and wages charged to the Medicaid Program.
Criteria	OMB Circular A-87, Attachment B - Charges to Federal awards for salaries and wages will be based on payrolls documented in accordance with the generally accepted practice of the governmental unit, and where employees work on multiple activities or cost objectives, a distribution of their salaries or wages will be supported by personnel activity reports or equivalent documentation.
Condition	FAHCA records indicated that salary and benefit costs charged to the Medicaid Cluster totaled approximately \$73 million during the 2009-10 fiscal year. Included in this amount were allocations of the salaries and benefits paid to staff of FAHCA's Division of Health Quality Assurance (HQA). HQA incurred salary and benefit costs totaling approximately \$35 million during the 2009-10 fiscal year. FAHCA used time and effort records (FAHCA's time validation reporting) to allocate HQA salary and benefit costs across funding sources when the applicable employees worked on multiple programs.
	We tested 15 salary and benefit charges to the Medicaid Cluster. Of these charges, 8 related to HQA employees who worked on multiple programs. For 1 of the 8 HQA salary and benefit charges, we noted that salary and benefit costs totaling \$78,477.87 were charged directly to CFDA No. 93.778 - Medical Assistance Program during the 2009-10 fiscal year rather than being allocated across funding sources through time and effort records.
Cause	Time and effort records were not available for the employee due to an oversight by FAHCA staff.
Effect	Absent appropriate documentation, incorrect charges for salaries and wages may be applied to Federal awards.
Recommendation	FAHCA staff indicated that starting with the September 2010 quarter the position will be included in the time and effort records. We recommend that FAHCA strengthen its procedures to ensure that time and effort records are used for all applicable HQA employees whose job duties involve multiple programs.
State Agency Response and Corrective Action Plan	Florida AHCA staff with multiple duties from multiple funding sources have been educated regarding particular funding sources for their duties. Florida AHCA staff worked with Department of Management Services and Peoples First staff to set up coding time placed on timesheets to attribute that time according to activity and funding source. Florida AHCA office staff are now entering their time into the Florida People's First Time Validation system paying attention to their activities with regard to funding sources.
Estimated Corrective Action Date	2/1/11
Agency Contact and Telephone Number	Kimberly Smoak (850) 412-4516

Finding Number CFDA Number Program Title Compliance Requirement State Agency Federal Grant/Contract Number and Grant Year	FA 10-062 93.775, 93.776, 93.777, 93.778 Medicaid Cluster Cash Management Florida Agency for Health Care Administration (FAHCA) 05-0905FL5028 (Federal 2008-09); 05-1005FL5MAP (Federal 2009-10)
Finding Type	Noncompliance and Significant Deficiency
Finding	In some instances, FAHCA drew funds based on projections that were not supported by a methodology and documentation showing that the funds were for immediate cash needs.
Criteria	31 CFR Part 205, Subpart A, Section 205.9, 205.10, and 205.11; Cash Management Improvement Act (CMIA) Agreement between the State of Florida and the Secretary of the Treasury, United States Department of the Treasury, Section 6.1.4.
Condition	During the 2009-10 fiscal year, FAHCA drew funds totaling approximately \$12 billion for the Medicaid Cluster and the Children's Health Insurance Program (CHIP). We tested 25 draws totaling approximately \$2.9 billion, including ARRA funds totaling approximately \$230 million. Of the 25 cash draws tested, 4 draws totaling \$467,381,429 were based on projected cash needs for the Medicaid Cluster. Of this amount, 2 of the draws were for ARRA funds totaling \$67,381,429. Our tests disclosed that FAHCA did not maintain supporting documentation for the methodology or data used to calculate the draw amount for these 4 draws. Without supporting documentation, FAHCA was not able to evidence the immediate cash need for the funds.
Cause	For the non-ARRA draws, FAHCA staff stated that some Medical Assistance Payment projected draws were arbitrarily calculated and were based entirely on projected draw amounts that were used by FAHCA in prior periods. There was no methodology used to support the projected draw amount. For the ARRA draws, FAHCA staff stated that, for projected draws, they arbitrarily made the decision to keep the amounts between \$35 million and \$55 million.
Effect	Without an appropriate methodology, draws may be made for inappropriate amounts. Also, drawing amounts in excess of documented cash needs could affect the State's CMIA interest liability.
Recommendation	We recommend FAHCA develop an appropriate methodology for projecting cash needs. Documentation should be maintained to support the calculated cash need.
State Agency Response and Corrective Action Plan	FAHCA has developed steps that are routinely followed in determining amounts for projected draws. Instructions have been written and worksheets are being maintained.
Estimated Corrective Action Date	Procedures were put in writing in February 2011. Worksheets have been kept since Fall 2010.
Agency Contact and Telephone Number	Paula Shirley (850) 412-3820

Finding Number CFDA Number Program Title Compliance Requirement State Agency Federal Grant/Contract Number and Grant Year	FA 10-063 93.767 and 93.775, 93.776, 93.777, 93.778 Children's Health Insurance Program and Medicaid Cluster Cash Management Florida Agency for Health Care Administration (FAHCA) 05-0805FL5028 (Federal 2007-08); 05-0805FL5048 (Federal 2007-08); 05-0905FL5028 (Federal 2008-09); 05-0905FL5048 (Federal 2008-09); 05-0705FL5021 (Federal 2006-07); 05-0805FL5021 (Federal 2007-08); 05-0905FL5021 (Federal 2008-09)
Finding Type	Significant Deficiency
Finding	FAHCA did not ensure that amounts were accurately reported on the Cash Management Improvement Act (CMIA) Annual Report to the Florida Department of Financial Services (FDFS).
Criteria	The Cash Management Improvement Act (CMIA) of 1990, as amended; 31 CFR Part 205 §13 and §14, <i>Federal interest liability,</i> and §26, <i>Preparing Annual Reports;</i> CMIA Agreement between the State of Florida and the United States Department of the Treasury
Condition	FAHCA annually reports to FDFS drawdown data related to the receipt of Federal funds including components for Direct Program Costs, Direct Administrative Costs, Payroll Costs, and Indirect Costs. FAHCA is also required to report refund transactions exceeding \$50,000. A transaction is defined as a single deposit. FDFS uses this information to calculate the State's CMIA interest liability and to prepare the State's CMIA Annual Report.
	Our review of the report FAHCA submitted to FDFS for the 2008-09 fiscal year disclosed errors in the cash draw amounts reported. Additionally, the refunds and related interest liability reported were not always in accordance with the CMIA agreement between the State of Florida and the United States Department of the Treasury. Specifically, our tests disclosed the following:
	FAHCA overstated cash draw and deposit amounts reported to FDFS for CFDA No. 93.778 – Medical Assistance Program by \$24,860,314 and understated amounts reported for CFDA No. 93.767 – Children's Health Insurance Program by \$10,467,557. For CFDA No. 93.778 – Medical Assistance Program, these differences included for a component understatements totaling as much as \$61.4 million and overstatements totaling as much as \$86.2 million. Also, for these amounts, FAHCA improperly categorized cash draws reported to FDFS totaling approximately \$21,366,362 for both CFDA No. 93.778 – Medical Assistance Program and CFDA No. 93.767 – Children's Health Insurance Program.
	FAHCA incorrectly calculated and reported \$1,467.94 in interest liability on refund deposit transactions for CFDA No. 93.778 – Medical Assistance Program that did not meet the \$50,000 threshold established in the CMIA agreement.
	FAHCA failed to report seven refunds totaling \$1,166,680.90 for CFDA No. 93.778 – Medical Assistance Program, which individually met or exceeded the \$50,000 threshold.
Cause	FAHCA had not developed procedures for the preparation and submission of the CMIA report. No reconciliation was performed between FAHCA's worksheets supporting CMIA report totals and FAHCA's accounting records. FAHCA staff placed reliance on FDFS to review supporting documentation and inform them of any errors such as the calculation of an interest liability for refunds that did not meet or exceed the \$50,000 threshold. There had also been turnover in the cash

	management area of FAHCA's Office of Finance and Accounting.
Effect	Without ensuring that amounts reported agree with accounting records and that amounts reported comply with the requirements of the CMIA Agreement, the risk is increased that interest liability amounts could be materially misstated.
Recommendation	We recommend FAHCA develop and implement written procedures for the preparation, review, and submission of the CMIA data to FDFS, including procedures for ensuring that the amounts reported are accurate and complete.
State Agency Response and Corrective Action Plan	We concur with the recommendation. FAHCA is developing written procedures for the preparation, review, and submission of the CMIA data to FDFS.
Estimated Corrective Action Date	Procedures will be finalized by June, 2011
Agency Contact and Telephone Number	Paula Shirley (850) 412-3820

Finding Number CFDA Number Program Title Compliance Requirement State Agency Federal Grant/Contract Number and Grant Year Finding Type	 FA 10-064 93.775, 93.776, 93.777, 93.778 Medicaid Cluster Eligibility Florida Department of Children and Family Services (FDCFS) 05-0905FL5028 (Federal 2008-09); 05-1005FL5MAP (Federal 2009-10) Opinion Qualification, Material Noncompliance, and Material Weakness Questioned Costs – \$117,182.15 (Federal Share \$79,262.01; Federal Grant No. 05-0905FL5028, \$19,051.31; Federal Grant No. 05-1005FL5MAP, \$60,210.70) Report No. 2010-165, Finding No. FA 09-059
Prior Year Finding	Report No. 2010-163, Finding No. FA 09-039
Finding	In a significant number of instances, FDCFS was unable to provide sufficient documentation to support that the eligibility determinations of individuals receiving Medicaid were made in accordance with Federal regulations or FDCFS policy. Additionally, data exchange responses received by FDCFS were not processed timely.
Criteria	42 CFR 435.407 – Types of Acceptable Documentary Evidence of Citizenship; 42 CFR 435.913 – Case Documentation; 42 CFR 435.916 – Periodic Redeterminations of Medicaid Eligibility
	FDCFS Access Florida Program Policy Manual Chapters 1400 Technical Requirements, 1600 Assets, 1800 Income, and 2400 Budgeting Income
Condition	The Florida Agency for Health Care Administration expended approximately \$15.1 billion for Medicaid services provided on behalf of Medicaid recipients during the 2009-10 fiscal year. FDCFS determined client eligibility for Medicaid for a portion of those receiving services. We reviewed 60 case records for individuals receiving Medicaid services to determine whether the records demonstrated that the clients met the eligibility requirements for the Program. Our tests disclosed that for 14 cases FDCFS did not fully document the eligibility of individuals to receive Medicaid services during the 2009-10 fiscal year. Specifically, our tests disclosed the following:
	For seven individuals, FDCFS did not verify or include the applicant's reported income or loss of income in accordance with FDCFS policy, the consideration of which may have had an adverse effect on the eligibility determination. Of these seven applicants:
	• Two instances concerned the improper exclusion of support payments from the income calculation. In one instance, the amount of the support was not determined or included in the income calculation. In the second instance, support payments were excluded from the income calculation, the inclusion of which would have made the client ineligible for services.
	• Two instances where self-employment income was verified by a client statement, which was in the form of a work calendar. FDCFS policy concerning the verification of self-employment income requires the applicant to make all business records available to the eligibility specialist. If the applicant claims to have no business records, an exception to the verification requirement can be granted by a supervisor. For both of these instances, there was no indication that an exemption to the verification requirement had been granted.
	• One instance involved the inclusion of a nonrepresentative week of income in the income calculation. Had only the representative weeks which represented the on-going pattern of income been used for the income calculation, the client would have been ineligible for services.

- One instance concerned the failure to verify or include earned income reported by the applicant in the income calculation.
- One instance pertained to the failure to verify a reported loss of income. Eligibility was determined using the client's statement as verification of loss of income.

During the 2009-10 fiscal year, Medicaid services totaling \$29,769.02 were provided to these individuals during the applicable eligibility periods.

- \triangleright For two individuals, FDCFS either did not verify or include assets reported by the applicant in accordance with FDCFS policy when determining eligibility, the consideration of which may have had an adverse effect on the eligibility determination. In one instance, the applicant was determined to be ineligible based on the asset values initially included in the asset budget. However, subsequently, four days later, the asset values were reduced without explanation. The reduction followed a telephone call from the applicant indicating medical tests were upcoming. The subsequent revaluation or exclusion of assets by FDCFS resulted in the approval of the applicant to receive Medicaid. In the second instance, the cash value of a life insurance policy was not verified or included in the asset budget. Additionally, in this instance, unearned income reported by the applicant was not included in the income calculation. During the 2009-10 fiscal year, Medicaid services totaling \$19,038.46 were provided to these individuals during the applicable eligibility periods.
- For five individuals, citizenship was not verified in accordance with Federal regulations or FDCFS policy prior to approval for Medicaid. Specifically:
 - For two instances improper documentation was initially accepted as verification of citizenship. In one instance, a birth certificate from another country was accepted as verification of citizenship. Subsequent to our audit inquiry, FDCFS obtained and provided documentation evidencing citizenship for this applicant. In the other instance, a souvenir hospital birth certificate was accepted.
 - For one instance, citizenship was not verified prior to approval for the Medicaid coverage group for women screened through the Breast and Cervical Cancer Early Detection Program.
 - For two instances, a child's identity, necessary to prove citizenship, was not verified in accordance with Federal regulations. In these instances, identity was verified through an attestation completed through FDCFS' internet application (known as Webapp) where the name and date of birth was certified by the parent. FDCFS staff stated that identity for these individuals was verified in accordance with FDCFS policy, which allows the applicant to attest to a child's identity in the Webapp. However, FDCFS policy did not comply with Federal regulations that require the parent, guardian, or caretaker to include in an affidavit the place of the child's birth. As a result, the parent did not certify the place of birth, as required by Federal regulations.

Additionally, we noted for one of the five cases that a redetermination of eligibility had not been performed within the required 12 month period. Medicaid services totaling \$29,074.64 were provided to these five individuals during the 2009-10 fiscal year.

In addition, for 7 of the 60 cases, FDCFS did not process data exchange responses received by FDCFS within the established time frames. Federal regulations require FDCFS to verify certain eligibility information through electronic data exchange with other State and Federal agencies. FDCFS has established time frames of 10 or 45 days, depending upon the type of data exchange, for processing the information returned by data exchange procedures.

The response times for the seven instances ranged from 4 days late to 289 days late.

In addition to the 60 cases discussed above, our review of five cases that were approved for the Breast and Cervical Cancer Early Detection Program Medicaid coverage group disclosed that citizenship was not documented for four additional applicants. Subsequent to our audit inquiry, FDCFS obtained and provided documentation that demonstrated the four applicants were United States citizens. Medicaid services totaling \$39,300.03 were provided to these individuals during the 2009-10 fiscal year.

Cause FDCFS attributed the case processing exceptions to staff misapplication and misinterpretation of policy as a result of increased workloads and staff shortages. As indicated above, FDCFS did not agree that the two child identity cases were errors as FDCFS asserted that the Webapp attestation conformed to FDCFS policy.

FDCFS staff indicated that the causes for the failure to timely review data exchange responses were staff shortages and an increased workload that continues to impact timely processing of data exchanges. As the number of applications for assistance rises, staff dedicated to case maintenance activities are reallocated to help process applications, thus contributing to the lag in processing data exchanges.

FDCFS staff also stated that the exceptions related to the Breast and Cervical Cancer Detection Program Medicaid coverage group were attributed to a misapplication of policy.

- **Effect** Medicaid services may have been provided to individuals for whom Medicaid eligibility was not documented. Additionally, the failure to follow established policies and procedures increases the risk of noncompliance. The failure to timely review data exchange information may preclude FDCFS from identifying changes in client eligibility status.
- **Recommendation** We recommend that FDCFS improve staff compliance with established policies and procedures to ensure that eligibility is fully documented. We also recommend that FDCFS bring its policy concerning the verification of a child's identity into compliance with Federal regulations. In addition, we recommend that FDCFS process data exchange responses and any related eligibility status adjustments within the established time frames.
- **State Agency Response and Corrective Action Plan** 1. In regard to the errors cited, training on the correct verification and case record documentation requirement for all Medicaid programs will be provided for eligibility staff. One facet of this is the publication of a "Tip of the Week" providing clarification on souvenir birth certificates.

The on-line manual was revised November 3, 2010 to remove the requirement for staff to request exceptions to the self employment verification policy from Region or Circuit staff; exceptions can be granted by a supervisor.

The on-line manual will be updated to provide clarification on the use of work calendars and what verifications are required at review.

2. Based on the Department's communication with the Centers for Medicare and Medicaid Services, the Department believes it is in compliance with Federal regulations in regard to verification of a child's identity. On the web application, a separate "Certification of Identity" screen displays the name and date of birth for each child under 16. The individual is asked to certify the identity of the child under penalty of perjury and select a "Certify Now" key. The child's country of birth is captured on the web application via the "Individual Information" screen which the applicant, along with the rest of the application, certifies under penalty of perjury via the "Statement of Understanding" screen. To align the child identity web attestation with the paper attestation, the Department will make programming changes to the web application to include the country of birth on

the "Certification of Identity" screen. Due to fiscal constraints programming changes will not begin until the new state fiscal year 2012.

3. Staff shortages and an increased workload continue to impact staff's ability to work all data exchange alerts timely. To abate the workload impact of these alerts, the Department provided staff with guidance for the work priorities for data exchanges through policy transmittal I-09-05-0014 dated May 5, 2009. In addition, staff now receive a monthly electronic reminder upon entering the eligibility system to process timely the data exchange alerts identified in the work priorities guidance. Through its quality assurance efforts at the state and local levels the Department monitors the timeliness of processing data exchange alerts as well as other changes that affect eligibility.

4. A request will be made for a Benefit Recovery review of cases for possible overpayment.

Estimated Corrective Action Date

Agency Contact and Telephone Number

- 1. August 17, 2011
 - 2. July 1, 2012
 - 4. May 31, 2011
 - 1. Susan Thomas (850) 410-3477
 - Florence Hollinghead, Policy (850) 413-6790

Kara O'Brien, Systems (850) 410-3326

3. & 4. Cindy Mickler (850) 488-5342

Finding Number CFDA Number Program Title Compliance Requirement State Agency	FA 10-065 93.775, 93.776, 93.777, 93.778 Medicaid Cluster Reporting Florida Agency for Health Care Administration (FAHCA)
Federal Grant/Contract Number and Grant Year	05-0905FL5028 (Federal 2008-09); 05-1005FL5MAP (Federal 2009-10)
Finding Type	Noncompliance Questioned Costs – \$5,107,002.80 (Federal Share \$3,454,376.70; Federal Grant No. 05-0905FL5028 \$2,158,307.05, Federal Grant No. 05-1005FL5MAP \$1,296,069.65)
Prior Year Finding	Report No. 2010-165, Finding No. FA 09-060
Finding	Contrary to Federal requirements, FAHCA reported on the CMS-64, Quarterly Medicaid Statement of Expenditures for the Medical Assistance Program reports expenditures that were not supported by provider claims.
Criteria	OMB Circular A-87 Section C(1)(j), <i>Basic Guidelines</i> - Costs must be adequately documented to be allowable under Federal awards.
	Section 2500(A)(1), State Medicaid Manual (Publications #45), <i>Reported Expenditures</i> - Claims developed through the use of estimating techniques are considered estimates and are not allowable under any circumstances. When unable to document a claim for expenditures on a current basis, the claim should be withheld until supported by final documentation.
Condition	As a result of the transition to a new Medicaid fiscal agent, effective June 26, 2008, functionality issues associated with the fiscal agent's Florida Medicaid Management Information System (FMMIS) prevented certain types of Medicaid providers from receiving reimbursement for electronic medical claims submitted through FMMIS. In order to compensate providers for medical services provided, emergency payments were issued that FAHCA staff indicated were estimates of what the providers should have received, had FMMIS been functioning properly. Once an emergency payment had been issued to a provider, FAHCA procedure was to recoup the emergency payment by creating an account receivable in FMMIS that would be offset by withholding a certain percentage of subsequent valid claims submitted by the provider and applied to the account receivable balance. While the emergency payment issued by FAHCA was an estimate that was not supported by actual claims, the subsequent reprocessing of claims to offset the applicable account receivable balance was to be supported by actual claims.
	During the 2009-10 fiscal year FAHCA paid approximately \$15.1 billion in Medicaid payments to providers for goods and services provided to Medicaid recipients. Of this amount, \$226,585,861.57 in emergency payments were issued to Medicaid providers and reported on the CMS-64 report, for the September 30, 2009, December 31, 2009, March 31, 2010, and June 30, 2010, quarters. Of the \$226,585,861.57 in emergency payments issued during the 2009-10 fiscal year, \$221,478,858.77 had been recouped by FAHCA, leaving \$5,107,002.80 uncollected at June 30, 2010. The balance of the emergency payments at June 30, 2010, were not supported by actual claims, resulting in an overstatement of expenditures reported for the 2009-10 fiscal year.
Cause	FAHCA Finance and Accounting staff indicated that it was their understanding that procedures had been revised to ensure emergency payments were recouped in the same quarter issued.

Effect	Failure to provide accurate information limits the Federal government's ability to properly administer the Program.
Recommendation	We recommend that FAHCA report on the quarterly CMS-64 report only expenditures that are supported by actual claims.
State Agency Response and Corrective Action Plan	A complete review of Emergency Payments made since July 2008 was made and any payment not supported by claims were reversed in an adjustment to the CMS 64 Report for the quarter ended September 2010. There have been no Emergency Assistance Payments made without claims support since then.
Estimated Corrective Action Date	September 2010
Agency Contact and Telephone Number	Paula Shirley (850) 412-3820

Finding Number CFDA Number Program Title Compliance Requirement State Agency Federal Grant/Contract Number and Grant Year Finding Type Prior Year Finding	FA 10-066 93.775, 93.776, 93.777, 93.778 Medicaid Cluster Reporting Florida Agency for Health Care Administration (FAHCA) 05-0905FL5028 (Federal 2008-09); 05-0905FL5048 (Federal 2008-09); 05-1005FL5MAP (Federal 2009-10); 05-1005FL5ADM (Federal 2009-10) Noncompliance Report No. 2010-165, Finding No. FA 09-061
Finding	FAHCA procedures were not sufficient to ensure that expenditures reported on the CMS-64, Quarterly Medicaid Statement of Expenditures for the Medical Assistance Program, included only activity pertaining to the applicable reporting period.
Criteria	Section 2500, State Medicaid Manual (Publication #45) – Quarterly Medicaid Statement of Expenditures for the Medical Assistance Program – States are required to report Medicaid expenditures based on the date a cash payment is made to the provider.
	Section 1903(a)(1), Social Security Act – <i>Payment To States</i> – States are to be reimbursed an amount equal to the Federal Medical Assistance Payment (FMAP) of the total amount expended during the quarter.
Condition	For the 2009-10 State fiscal year, FAHCA reported Medical Assistance Payments and Administration expenditures totaling approximately \$17.6 billion on the quarterly CMS-64 reports, of which approximately \$11.8 billion represented the Federal portion of Medicaid expenditures. Our audit disclosed that expenditures were not always reported in the quarter in which cash payments were made to the providers. Specifically, we noted that the September 30, 2009, CMS-64 report excluded Medical Assistance Payments made to providers on July 1, 2009, totaling \$409,603,976.59 that should have been reported on the September 30, 2009, CMS-64 report, based on the date the payments were made to providers. Rather, this amount was included on the June 30, 2009, CMS-64 report. Additionally, as disclosed in report No. 2010-165, finding No. FA 09-061, the June 30, 2009, CMS-64 report did not include Medical Assistance Payments totaling \$402,433,282.55 made on April 1, 2009. These payments were instead reported on the March 31, 2009, CMS-64 report. As a result, the June 30, 2009, CMS-64 report was overstated by a net amount totaling \$7,170,694.04, and the September 30, 2009, report was understated by \$409,603,976.59.
Cause	FAHCA management indicated that FAHCA reported Medicaid expenditures based on the date Federal funds were drawn, rather than the date the payments were actually made to providers. The reporting policy did not comply with Section 2500 of the State Medicaid Manual or Section 1903(a)(1) of the Social Security Act.
	FAHCA management indicated that procedures have been amended to base the reporting periods on the State warrant date (payment date).
	FAHCA management also indicated in relation to a prior audit finding, that adjustments will be made to accurately report expenditures reported incorrectly on the September 30, 2008, CMS-64 report to ensure that the correct Federal share of expenditures has been drawn down (see report No. 2010-165, Finding No. FA 09-061).
Effect	The failure to provide accurate reports could limit USDHHS' ability to properly monitor the Program. Additionally, the failure to report expenditures in the proper period could result in the State's receipt of an inaccurate Federal share of

	Medicaid expenditures when the Federal Medical Assistance Percentage changes between periods.
Recommendation	We recommend that FAHCA correct the CMS-64 reports for all subsequent quarters where the expenditures were reported in the incorrect period. We also recommend FAHCA continue its efforts to ensure that expenditures reported on the quarterly CMS-64 report include only payments made to providers during the applicable reporting period.
State Agency Response and Corrective Action Plan	The prior period adjustments to move claims paid under check date 10/1/2008 from the quarter ending September 30, 2008 to the quarter ending December 31, 2008 was filed in the CMS 64 for the quarter ending September 2010. Adjustments for check date 4/1/2009 and 7/1/2009 will be done in the reports for quarter ending March 31, 2011 and June 30, 2011.
Estimated Corrective Action Date	The final prior period adjustment to the CMS 64 will be completed June 30, 2011. FAHCA is reporting expenditures in the correct quarterly report.
Agency Contact and Telephone Number	Paula Shirley (850) 412-3820

Finding Number CFDA Number Program Title Compliance Requirement State Agency	FA 10-067 93.775, 93.776, 93.777, 93.778 Medicaid Cluster Special Tests and Provisions – Provider Eligibility Florida Agency for Health Care Administration (FAHCA)
Federal Grant/Contract Number and Grant Year	05-0905FL5028 (Federal 2008-09); 05-1005FL5MAP (Federal 2009-10)
Finding Type Prior Year Finding	Opinion Qualification, Material Noncompliance, and Material Weakness Questioned Costs – \$4,682,148.09 (Federal Share \$3,167,004.97 – Federal Grant Nos. 05-0905FL5028, \$825,038.79; 05-1005FL5MAP, \$2,341,966.18) Report No. 2010-165, Finding No. FA 09-062
Finding	FAHCA procedures were not sufficient to ensure that Medicaid providers receiving payments had a current provider agreement in effect.
Criteria	42 CFR 431.107 – Required Provider Agreement
	Section 409.907, Florida Statutes – <i>Medicaid Provider Agreements</i> - Payments for medical assistance and related services on behalf of Medicaid recipients are to be made only to individuals or entities with a provider agreement in effect.
	Florida Medicaid Provider General Handbook, Section 2 – Both institutional and noninstitutional providers enrolled in the Medicaid Program are to submit a signed and dated Provider Agreement.
Condition	Approximately 54,000 providers, excluding HMO and other capitation payment plans, received Medicaid payments during the 2009-10 fiscal year. FAHCA contracted with a fiscal agent to provide the Florida Medicaid Management Information System (FMMIS) that processes Medicaid claims submitted by providers. The Medicaid fiscal agent also was responsible for enrolling providers in the Medicaid Program and ensuring that all provider files were complete. Among the documentation required to be submitted by the provider was a Medicaid Provider Agreement, which has a term of three years for an institutional provider and five or ten years for a noninstitutional provider. The Medicaid Provider Agreements specify, among other things, that only a person or entity with a provider agreement in effect can receive payments. The Provider Agreement also states that services performed must have actually been performed for an eligible Medicaid recipient and must have been medically necessary.
	We reviewed documentation for 40 providers enrolled in the Medicaid Program that received payments during the 2009-10 fiscal year to determine whether the provider met the eligibility requirements. Our review disclosed that the Provider Agreement on file with FAHCA for 9 providers had expired. The expiration dates for these Provider Agreements ranged from March 31, 2001, to June 25, 2008. Payments made to these 9 providers totaled \$4,682,148.09 for the period of time during the 2009-10 fiscal year after the Provider Agreement had expired. For all 9 instances, the payments were made even though FMMIS indicated that the providers had expired agreements.
Cause	FAHCA staff indicated that the reason for not obtaining renewed Provider Agreements was the result of a change in fiscal agent in June 2008 and the efforts expended during fiscal agent transitions.
Effect	Failure to ensure that current Provider Agreements are in effect with Medicaid providers could preclude FAHCA from demonstrating provider eligibility and enforcing the provisions of applicable laws, rules, and regulations.

Recommendation	We recommend that FAHCA ensure that payments are made only to providers with current Provider Agreements in effect. Given that the transition to a new fiscal agent occurred two years ago, FAHCA should work with the fiscal agent to ensure that providers have current provider agreements in place or assess appropriate penalties for nonperformance against the fiscal agent.
State Agency Response and Corrective Action Plan	The Agency completed installation of an automated reenrollment process in the MMIS in January of 2010 which required over 1200 hours of coding and testing. This automated process runs daily and identifies any provider with a provider agreement end date ninety (90) days in the future; flags the file as needing to reenroll; creates a report for tracking purposes; and sends the reenrollment packet to the provider.
	The provider has 90 days from that date to return the completed reenrollment packet in order to remain active in Florida Medicaid. Providers who fail to respond within the 90-day window are suspended in the system to prevent claims with dates of service after the agreement end date from processing.
	This process has been running since February 1, 2010 and guarantees that no provider with a valid agreement will expire and still have claims process and pay. As an automated process, provider reenrollment no longer has to shut down during fiscal agent transitions as in the past.
	The status for this finding remains partially corrected because the Agency is currently in the process of installing an additional automated job to identify providers with agreement end dates less than the current date; flag the file as needing to reenroll; create a report for tracking purposes; and send the reenrollment packet to the provider.
	The provider will have 90-days from that date to return the completed reenrollment packet in order to remain active in Florida Medicaid. Providers who fail to respond within the 90-day window will be suspended in the system to prevent claims with dates of service after the agreement end date from processing. Senior management will then make a determination if the provider should be terminated.
	This job will be a one-time cleanup of older provider files and encompasses the providers who were not reenrolled during the fiscal agent transition.
	Completion of this job will result in a fully corrected status for this finding.
Estimated Corrective Action Date	Ongoing
Agency Contact and Telephone Number	Alan Strowd (850) 412-3450 Shawn McCauley (850) 412-3428

Finding Number CFDA Number Program Title Compliance Requirement State Agency Federal Grant/Contract Number and Grant Year Finding Type	FA 10-068 93.775, 93.776, 93.777, 93.778 Medicaid Cluster Special Tests and Provisions – Inpatient Hospital and Long-Term Care Facility Audits Florida Agency for Health Care Administration (FAHCA) 05-0905FL5028 (Federal 2008-09); 05-1005FL5MAP (Federal 2009-10) Significant Deficiency Description
Prior Year Finding	Report No. 2010-165, Finding No. FA 09-064
Finding	FAHCA had not developed policies and procedures to provide for the timely review and release of cost report audits of Intermediate Care Facilities for the Developmentally Disabled (ICF-DD) and nursing homes. Additionally, FAHCA had not resolved issues relating to the cost reports of the ICF-DD facilities for which independent auditors disclaimed an opinion for the 2004-05 fiscal year.
Criteria	42 CFR 447.253 – Audit Requirements
Condition	Payments for inpatient hospital services and long-term care facility services are to be based on approved cost-based rates. To ensure the accuracy of those rates, periodic audits of the supporting financial and statistical records of participating providers are required. FAHCA contracted with certified public accounting (CPA) firms to perform the periodic ICF-DD and nursing home cost report audits. FAHCA staff were to review the audited cost reports and working papers prior to releasing the audit reports.
	Our audit disclosed that FAHCA had not developed policies and procedures to ensure the timely selection, review, and release of ICF-DD and nursing home cost report audits. Specifically:
	Of the 105 ICF-DDs that received payments totaling \$392,393,264.92 during the 2009-10 fiscal year, only 6 were selected for audit. Of the 677 nursing homes that received payments totaling \$2,856,921,129.48 during 2009-10 fiscal year, only 82 were selected for audit. At these levels, it will take approximately 17 years and 8 years, respectively, for each ICF-DD and nursing home to receive an audit.
	For the ICF-DD and nursing home audits released during the 2009-10 fiscal year, the average length of time to complete and release an ICF-DD and nursing home audit report, from the year selected to the year released, was approximately 5.6 and 2.5 years, respectively. For the audits released during the 2009-10 fiscal year, the table below shows when each of the facilities were originally selected for audit.

Cost Reports Selected For	Number of Audits Released During Fiscal Year 2009-10	
Audit During Fiscal Year	ICF-DD	Nursing Homes
2003-04	10	
2004-05	3	
2005-06	1	52
2006-07		51
2007-08		36
2008-09		55
2009-10		2
Total	14	196

We also noted that for the ICF-DD and nursing home audit reports released, the average length of time from the fiscal year-end audited to the release of the audit reports during the 2009-10 fiscal year was approximately 7.6 and 4.8 years, respectively. The following table shows the fiscal years audited for each report released during the 2009-10 fiscal year.

Cost Reports With Fiscal	Number of Audits Released During Fiscal Year 2009-10	
Years Ended in the Year	ICF-DD	Nursing Homes
2002	10	4
2003	3	8
2004	1	60
2005		51
2006		29
2007		31
2008		13
Total	14	196

Additionally, as of December 9, 2010, 10 audits resulting in disclaimers of opinion on the ICF-DD cost reports for the 2004-05 fiscal year had not been released. FAHCA staff indicated that staff will determine further actions on these engagements following a January 31, 2011, administrative hearing regarding other audits released.

FAHCA's goal is to assign cost reports to audit firms within three years of receipt. FAHCA staff indicated that the reasons for the delay in releasing ICF-DD and nursing home audit reports was the result of staff working on multiple assignments, such as cost report reviews and cost report audit appeals scheduled with the Division of Administrative Hearings. Also, the CPA firms' draft cost report audits may go through multiple reviews by FAHCA staff prior to being released. Additionally, a CPA firm whose contract was not renewed as of July 1, 2009, had not returned outstanding work to FAHCA, delaying efforts for the timely completion of the 12 audits assigned to that firm. As a result, FAHCA was tasked with completing audits that were already in progress. In addition, FAHCA

Cause

	relied solely on training provided to new audit analysts, rather than providing both training and written procedures to guide the cost report audit review process.
	Additionally, FAHCA's practice of reviewing the supporting working papers for each CPA firm's audit report may have impeded the timely issuance of the audit reports.
Effect	Failure to timely review and release ICF-DD and nursing home audit reports reduces the effectiveness of efforts to ensure that these facilities are reimbursed at the appropriate rate and limits FAHCA's ability to timely apply rate adjustments, if necessary.
Recommendation	Subsequent to our inquiry, FAHCA completed the development of written policies and procedures pertaining to the release of cost reports. We recommend that FAHCA continue to maintain and enhance written policies and procedures to assist in the review and release of nursing home and ICF-DD audit reports, including time frames for the timely selection of facilities and the timely review and release of the audit reports.

FAHCA has developed written policies and procedures pertaining to the release State Agency Response and **Corrective Action Plan** of cost reports. FAHCA will continue to maintain and revise all written policies and procedures as necessary to assist in the review and release of nursing home and ICF-DD audit reports to ensure timely selection of facilities and timely review and release of audit reports.

Estimated Corrective Action Date	Ongoing
Agency Contact and	Michele Morgan
Telephone Number	(850) 412-4100

Finding Number CFDA Number Program Title Compliance Requirement State Agency Federal Grant/Contract Number and Grant Year	FA 10-069 93.889 National Bioterrorism Hospital Preparedness Program (HPP) Activities Allowed or Unallowed, Allowable Costs/Cost Principles Florida Department of Health (FDOH) U3REP090219-01 2009, U3REP090219-02 2010, 1H75TP000351-01 2009, 5U90TP417006-10 2009
Finding Type Prior Year Finding	Noncompliance and Significant Deficiency Questioned Costs – \$121,706.43 Report No. 2010-165, Finding No. FA 09-065
Finding	FDOH did not always maintain appropriate records to support salary and benefits charged to HPP.
Criteria	OMB Circular A-87 Attachment A, General Principles for Determining Allowable Costs; Attachment B, Section 8.h., Support of Salaries and Wages
Condition	During the 2009-10 fiscal year, FDOH expended HPP funds totaling \$23,458,353 of which \$1,983,858 represented salary and benefit costs for FDOH employees and \$400,405 represented payments to a contractor for contract employees. Our tests of three salary payments to employees and seven payments to contractors for contract employees disclosed that documentation was not maintained to support the amounts charged to HPP in all ten instances, as described in the following paragraphs.
	Contract employees may each perform work benefitting a variety of FDOH programs. Salary costs attributable to five contracted employees totaling \$104,113.31 for the six-month period ending June, 30, 2010, were charged to HPP; however, certifications were not on file to evidence that the employees worked solely on the program. (CFDA No. 93.889, Federal Grant No. U3REP090219-01 - \$94,323 and U3REP090219-02 - \$9,790.33)
	Two contracted employees' salaries were charged to multiple programs; however, FDOH did not maintain time and effort records to support the allocation of costs totaling \$13,220.59. (CFDA No. 93.889, Federal Grant No. U3REP090219-01 - \$9,886.52 and CFDA No. 93.069, Federal Grant No. 1H75TP000351-01 - \$3,334.37 Public Health Emergency Preparedness (PHEP)
	Two FDOH employees distributed time charges evenly between HPP and PHEP on their time sheets, regardless of the actual time spent on each program. Our inquiries and review of the time sheets indicated these employees worked on activities such as administrative and purchasing duties. Pursuant to Federal cost principles, costs charged to a particular cost objective must be allocable such that the goods or services involved are chargeable or assigned to such cost objectives in accordance with the relative benefits received. Payments to these employees for pay periods tested totaled \$4,232.32. (CFDA No. 93.889, Federal Grant No. U3REP090219-01 - \$2,095.80 and CFDA No. 93.069, Federal Grant No. 5U90TP417006-10 - \$2,136.52 PHEP)
	For one employee, FDOH did not properly allocate costs to HPP based on hours reported on the employee's time sheet. The error resulted in an overcharge of \$140.21 to the HPP and an undercharge to PHEP of \$140.21. (CFDA No. 93.889, Federal Grant No. U3REP090219-01 and CFDA No. 93.069, Federal Grant No. 5U90TP417006-10)
Cause	When FDOH updated the list of employees required to complete the certification form, the contract employees were inadvertently overlooked.

	Based on our inquiry, administrative employees' job duties overlapped significantly between the two programs making tracking the time worked on each program impractical.
	FDOH Program staff had not submitted correcting entries to adjust the \$140.21 overcharge before fiscal year end.
Effect	Federal programs were charged costs that were not substantiated by appropriate records or did not benefit the Program.
Recommendation	We recommend that FDOH ensure that payroll certifications or time and effort records as appropriate are maintained for all contract employees that work on Federal Programs. FDOH should also consider alternate methods of charging time worked for administrative employees, if the costs are not readily assignable to the programs specifically benefitted without effort disproportionate to the results achieved. FDOH should ensure that adjusting entries to the accounting records are timely made to provide for the proper reporting of expenditures for each program.
State Agency Response and Corrective Action Plan	We concur. Division of Emergency Operations (DEMO) Administrative Services Unit will update documentation for 100% timekeeping procedures to include all non-full time employee (FTE) positions and educate all supervisors on the procedures. DEMO will test compliance quarterly, document results and problem-solve compliance issues as they arise.
	DEMO Administrative Services Unit will update 100% timekeeping procedure documentation to include contracted employees. Bureau of Preparedness & Response (BPR) will test, document and problem-solve compliance with procedures quarterly beginning September 2011.
Estimated Corrective Action Date	March 1, 2011
Agency Contact and Telephone Number	Jean Kline (850) 245-4054

Finding Number CFDA Number Program Title Compliance Requirement State Agency Federal Grant/Contract Number and Grant Year Finding Type	FA 10-070 93.917 HIV Care Formula Grants Eligibility Florida Department of Health (FDOH) 6 X07HA00057-19 2010 and 6X07HA00057-20 2011 Noncompliance and Significant Deficiency
Finding	Questioned Costs – \$6,872.17 Eligibility determination procedures were not sufficient to ensure that only eligible individuals received AIDS Drug Assistance Program (ADAP) benefits.
Criteria	42 USC 300ff-26(b) Provision of Treatment – Eligible Individuals; 42 USC 300ff- 27(b)(7)(F)(ii) Description of intended uses and agreements; FDOH Eligibility Determining Procedures Manual
Condition	During the 2009-10 fiscal year, FDOH expended approximately \$78,865,201 in ADAP funds to purchase and distribute drugs to eligible clients. We reviewed records for 25 clients receiving ADAP assistance who were enrolled or re-enrolled in the Program during the 2009-10 fiscal year. Clients eligible to participate in the Medicaid Program are not eligible to receive drugs through the HIV Program. FDOH did not identify ineligibility for ADAP benefits for 2 of 25 clients. These two clients received ADAP drug benefits totaling \$6,872.17 during the 2009-10 fiscal year, although they received Medicaid benefits during the same period. One client was subsequently determined ineligible in January 2010, while the other continued to receive ADAP benefits through June 2010.
Cause	FDOH procedures required screening for Medicaid eligibility through ACCESS, Florida's Online Public Assistance Pre-screening Tool, and follow-up to ensure clients possibly eligible for Medicaid applied for the assistance. However, FDOH procedures did not require ACCESS screening results or documentation of related follow-up be maintained in the client file. Additionally, a supervisory review of eligibility determinations was not required prior to the approval of an applicant's eligibility. Instead, FDOH relied on biannual program monitoring as its review process.
Effect	Drugs were dispensed to clients who did not meet ADAP eligibility requirements.
Recommendation	We recommend that FDOH revise its procedures to require documentation of eligibility screening be maintained in client files. Additionally, we recommend that FDOH perform supervisory reviews of eligibility determinations to ensure that all required documentation is maintained.
State Agency Response and Corrective Action Plan	We concur. The Bureau of HIV/AIDS will revise the eligibility manual to include clear directions on adding the pre-screening Medicaid form to CAREWare and the client chart to show proof the client is not eligible. Additionally, a new category called "proof of insurance/denial" has been added to CAREWare to scan and show proof. The Bureau of HIV/AIDS will run clients (including ADAP) against the Medicaid system using Florida Medicaid Managed Information System (FLMMIS) on a monthly basis to ensure clients are not actively on Medicaid. Any client on Medicaid will be disenrolled immediately. Staff trainings on eligibility are ongoing. Eligibility chart review tools have been developed and are utilized during the twice yearly monitoring of eligibility functions, as specified in the Administrative Guidelines. We will reinforce this monitoring requirement. FDOH will revise the eligibility manual to include: 1. Clearer instruction for documenting eligibility screening in client files.

2. Update CAREWare to include a new category proof of insurance/denial.

3. Perform monthly Validation of clients against the FLMMIS to further strengthen HIV/AIDS as a Payer of Last Resort.

Estimated Corrective Action Date

Agency Contact and Telephone Number February 23, 2011

Julia Gill (850) 245-4411

Finding Number CFDA Number Program Title Compliance Requirement State Agency	FA 10-071 93.958 Block Grants for Community Mental Health Services (CMHS) Matching, Level of Effort, Earmarking Florida Department of Children and Family Services (FDCFS) Florida Agency for Health Care Administration (FAHCA)
Federal Grant/Contract Number and Grant Year	2B09SM010010-10
Finding Type Prior Year Finding	Opinion Qualification, Material Noncompliance, and Material Weakness Report No. 2010-165, Finding No. FA 09-067
Finding	FDCFS did not meet the CMHS maintenance of effort (MOE) requirement for the 2009-10 fiscal year due to the lack of sufficient availability of MOE funds. Additionally, FAHCA did not provide summary records or reports to support the amount of Medicaid expenditures used in the MOE calculation.
Criteria	42 USC 300x-4(b) Additional Provisions - The State will maintain State expenditures for community mental health services at a level that is not less than the average level of such expenditures maintained by the State for the 2-year period preceding the fiscal year for which the State is applying for the grant.
	45 CFR 96.134, Maintenance of effort regarding State expenditures
Condition	During the 2009-10 fiscal year, FDCFS was required to expend \$373,216,112 in State funds in order to meet the MOE requirement for CMHS. Eligible MOE expenditures totaled \$357,866,542 for the 2009-10 fiscal year, resulting in a shortfall of \$15,349,570 (approximately 4.11 percent). On November 3, 2010, FDCFS requested a waiver from USDHHS citing extraordinary economic conditions. According to 45 CFR 96.134, extraordinary economic conditions exist when during either of the two State fiscal years preceding the Federal fiscal year for which the State is applying for a grant, the total tax revenue declines at least one and one-half percent, and either unemployment increases by at least one percentage point, or employment declines by at least one and one-half percent.
	In addition, the MOE calculation included FDCFS expenditures and the State share of applicable Medicaid expenditures reported by FAHCA. We requested documentation to support the accuracy of Medicaid expenditures totaling \$237,316,701 (State and Federal share) that were used in FDCFS' MOE calculations; however, the requested documentation has not been made available. Such documentation might include, for example, the query criteria used to calculate the amount of Medicaid payments for mental health services.
Cause	Because of continuing economic difficulties in Florida, the General Revenue moneys available for the CMHS MOE were not sufficient to meet the MOE requirements. In addition, as a result of the increase in Federal share for the Medicaid Program provided by the American Recovery and Reinvestment Act, the State share of the expenditures available to meet MOE has declined.
Effect	According to Federal regulations, the Administrator of the Substance Abuse and Mental Health Services Administration (SAMHSA) or the Secretary of USDHHS is authorized to approve MOE waivers. Absent approval, the CMHS award could be reduced by an amount equal to the amount of the MOE shortfall.
Recommendation	We recommend that FDCFS continue to correspond with SAMHSA regarding the efforts that may be made to comply with the MOE requirements. Additionally, we recommend that FAHCA periodically provide FDCFS with reports of actual expenditures to allow FDCFS to monitor total expenditures incurred and timely

identify instances where expenditures may not be sufficient to meet the MOE requirement.

Florida Department of Children and Family Services

State Agency Response and Corrective Action Plan The Department concurs with the finding. The Department has procedures for tracking and maintaining its MOE for the Mental Health Block Grant. However, the Florida Agency for Health Care Administration's (AHCA) part of the MOE equation is only provided to the Department on an annual basis.

> Corrective Action Plan: The Department will endeavor to establish a quarterly, or at minimum, a biannual review process with AHCA. The Department has already contacted SAMHSA regarding the MOE Waiver. SAMHSA has indicated that Florida still meets the criteria for waiver under the extraordinary economic conditions for the Substance Abuse Block Grant and we see no reason why we should not be granted the same waiver for the Mental Health Block Grant. We will continue to work with SAMHSA and await further instructions from Barbara Orlando, Project Manager with SAMHSA.

> There remains two significant pieces to the MOE equation for the CMHS block grant that greatly impact our ability to meet the MOE requirement. First, has been the ongoing decline of available state resources as a result of the declining economy. Second, the American Recovery and Reinvestment Act of 2009 (ARRA) Federal Medical Assistance Percentages (FMAP) adjustments further impacted the State of Florida's ability to maintain sufficient MOE expenditure levels pursuant to Federal Regulations. In addition, the economic outlook for the State of Florida does not appear to be rebounding, at present. Florida may be facing further reductions across the board this upcoming Legislative Session. In conclusion, the Department will diligently seek the input of AHCA on an ongoing basis to determine the maintenance of the AHCA portion of the MOE equation.

Estimated Corrective	
Action Date	

Agency Contact and

Telephone Number

06/30/11

David Sofferin, Assistant Secretary, Substance Abuse and Mental Health (850) 414-9063

Florida Agency for Health Care Administration

State Agency Response and Corrective Action Plan FAHCA will continue to respond to FDCFS requests for actual expenditures to allow FDCFS to monitor total expenditures incurred. The FDCFS typically makes requests to FAHCA via email on an annual basis. Once requests are received from FDCFS, FAHCA provides FDCFS with an extract of actual expenditure data. FAHCA will continue to respond to FDCFS requests in a timely manner.

Estimated CorrectiveOngoingAction DateFred Roberson

Agency Contact andFred RobersonTelephone Number(850) 412-4100

Finding Number CFDA Number Program Title Compliance Requirement State Agency	FA 10-072 93.959 Block Grants for Prevention and Treatment of Substance Abuse (SAPT) Matching, Level of Effort, Earmarking Florida Department of Children and Family Services (FDCFS)
Federal Grant/Contract Number and Grant Year	3B08TI010010-09S2 and 2B08TI010010-10
Finding Type	Opinion Qualification, Material Noncompliance, and Material Weakness
Finding	FDCFS did not meet the SAPT maintenance of effort (MOE) requirement for the 2009-10 fiscal year due to insufficient availability of MOE funds.
Criteria	42 USC 300x-30 <i>Maintenance of effort regarding State expenditures</i> - The State will maintain aggregate State expenditures for authorized activities at a level that is not less than the average level of expenditures maintained by the State for the 2-year period preceding the fiscal year for which the State is applying for the grant.
	45 CFR 96.134 Maintenance of effort regarding State expenditures
Condition	During the 2009-10 fiscal year, FDCFS was required to expend \$92,262,520 in State funds in order to meet the MOE requirement for SAPT. Eligible MOE expenditures totaled \$87,478,526.87 for the 2009-10 fiscal year, resulting in a shortfall of \$4,783,993.13 (approximately 5.19 percent).
	On September 14, 2010, subsequent to our audit inquiries, FDCFS requested a waiver from the Substance Abuse and Mental Health Services Administration (SAMHSA) based on extraordinary economic conditions. According to 45 CFR 96.134, extraordinary economic conditions exist when during either of the two State fiscal years preceding the Federal fiscal year for which the State is applying for a grant, the total tax revenue declines at least one and one-half percent, and either unemployment increases by at least one percentage point, or employment declines by at least one and one-half percent. In addition, subsequent to the waiver request, FDCFS revised the MOE expenditures, increasing the MOE shortfall that was included in the MOE waiver request by \$1,664,492.
Cause	Because of continuing economic difficulties in Florida, the General Revenue moneys available for the SAPT MOE were not sufficient to meet the MOE requirements.
Effect	USDHHS could reduce the SAPT allotment for the 2010-11 Federal fiscal year by the amount of the MOE shortfall.
Recommendation	We recommend that FDCFS continue to correspond with SAMHSA regarding the efforts made to comply with the MOE requirements.
State Agency Response and Corrective Action Plan	The Department received approval of the MOE waiver request for the SFY 2010 from SAMHSA by letter on February 8, 2011.
	Florida DCF will continue to correspond with SAMHSA regarding efforts made to comply with the MOE requirements.
Estimated Corrective Action Date	February 8, 2011 and on-going.
Agency Contact and Telephone Number	Stephenie W. Colston, Director for Substance Abuse (850) 921-8461

Finding Number CFDA Number Program Title Compliance Requirement State Agency Finding Type Prior Year Finding	FA 10-073 93.959 Block Grants for Prevention and Treatment of Substance Abuse (SAPT) Special Tests and Provisions – Independent Peer Reviews Florida Department of Children and Family Services (FDCFS) Other Report No. 2010-165, Finding No. FA 09-068
Finding	In the Summary Schedule of Prior Audit Findings, FDCFS indicated that finding No. FA 09-068, regarding its completion of independent peer reviews was partially corrected. In March 2010, FDCFS submitted a corrective action plan to the Substance Abuse and Mental Health Services Administration (SAMHSA) identifying its efforts to comply with the independent peer review requirements in 42 USC 300x-53(a) and 45 CFR 96.136. During the 2009-10 fiscal year, FDCFS was in the process of modifying its independent peer review process into a peer-based fidelity monitoring of evidence-based programs and practices. As of June 30, 2010, SAMHSA approval was pending.
Recommendation	On August 30, 2010, FDCFS received correspondence from SAMHSA indicating the proposed methodology and FDCFS' current practices would meet the Program's independent peer review requirements. We recommend that FDCFS fully implement the methodology proposed in order to fully comply with the independent peer review requirements.
State Agency Response and Corrective Action Plan	In March 2010, the Department (FDCFS) submitted a corrective action plan to the Substance Abuse and Mental Health Services Administration (SAMHSA), identifying its efforts to comply with the independent peer review requirements in 42 USC 300x-53(a) and 45CFR 96.136. On August 30, 2010, the FDCFS received approval from SAMHSA indicating the proposed methodology and FDCFS' current practices would meet the Program's independent peer review requirements. FDCFS implemented the corrective action plan and contracted with the Florida Alcohol and Drug Abuse Association (FADAA) to coordinate the implementation of the independent peer review process through FADAA's state-wide provider membership. FDCFS receives reports and participates in the independent peer reviews to ensure fidelity with the process developed through the approved corrective action plan.
Estimated Corrective Action Date	Not applicable
Agency Contact and Telephone Number	Stephenie Colston (850) 921-8461

THIS PAGE INTENTIONALLY LEFT BLANK.

Finding Number CFDA Number Program Title Compliance Requirement State Agency Federal Grant/Contract Number and Grant Year Finding Type	FA 10-074 97.036 Disaster Grants – Public Assistance (Presidentially Declared Disasters) Activities Allowed or Unallowed, Allowable Costs/Cost Principles Florida Division of Emergency Management (FDEM)
	FEMA-1539-DR-FL, FEMA-1561-DR-FL, FEMA-1609-DR-FL
	Significant Deficiency Questioned Costs – \$117,674.11 Report No. 2010 165 Finding No. 54 00 077
Prior Year Finding	Report No. 2010-165, Finding No. FA 09-077
Finding	FDEM made payments without adequate documentation to demonstrate that costs were allowable and reasonable.
Criteria	44 CFR 13.22 & 206.205, 226, 228, Allowable Costs; OMB Circular A-87, Attachment A, Section C, Basic Guidelines – <i>Cost Principles</i>
	Generally, Disaster Grant funds are authorized for use in specific projects during specific time frames. Project costs are estimated and authorized on a Project Worksheet (PW). FDEM established applicant reimbursement guidelines which require applicants to submit a Request for Reimbursement (RFR) and, for each expense item entered on the RFR, copies of the invoice, evidence of payment (front and back of canceled check), and any other supporting documentation for each expense item entered on the RFR.
Condition	During the 2009-10 fiscal year, FDEM made payments totaling approximately \$300 million to subgrantees and other State agencies under the Disaster Grants Program. During our current audit, we reviewed 61 subgrant payments totaling \$12,482,530.33 and noted 4 payments totaling \$3,200,342.42, in which documentation was not sufficient to support the total amount paid to subgrantees. Specifically:
	FDEM made a payment totaling \$3,071,058.84, which included costs totaling \$77,162.50 for which FDEM could not provide sufficient documentation to demonstrate that the costs were allowable.
	For one subgrantee payment totaling \$428.93, FDEM included regular work hours in the reimbursement calculation when only overtime should have been considered. By including regular hours in the calculation, FDEM overpaid the subgrantee by \$216.61.
	For one subgrant payment, FDEM indicated that the subgrantee was reimbursed based on the hours shown on submitted subgrantee time sheets. Our review of the time sheets and the hourly rates paid by the subgrantee indicated that FDEM had overpaid the subgrantee by \$9,845.
	For one subgrant payment, FDEM staff stated that they had accidentally reimbursed four invoices twice resulting in an overpayment of \$30,450.
Cause	FDEM did not ensure that all required supporting documentation was obtained and adequately reviewed prior to making payments.
Effect	Absent adequate documentation and a proper review of the documentation, FDEM cannot demonstrate the appropriateness or the accuracy of the expenditures charged to the Program.
Recommendation	We recommend that FDEM ensure that adequate documentation is obtained and reviewed prior to making payments.

State Agency Response and Corrective Action Plan	FDEM has developed and implemented a guide, FLPA Project Payment Process, for Financial Specialists specifying the required documentation, review process and other pertinent subgrantee criteria necessary to justify a payment for work performed and reimbursed under the Public Assistance process.
Estimated Corrective Action Date	June 30, 2011
Agency Contact and Telephone Number	Renee Singh (407) 268-8865

Finding Number CFDA Number Program Title Compliance Requirement	FA 10-075 97.036 Disaster Grants – Public Assistance (Presidentially Declared Disasters) Activities Allowed or Unallowed, Allowable Costs/Cost Principles, Period of Availability of Federal Funds, Reporting, and Subrecipient Monitoring
State Agency Federal Grant/Contract	Florida Division of Emergency Management (FDEM)
Number and Grant Year	FEMA-1345-DR-FL
Finding Type Prior Year Finding	Other Questioned Costs – \$397,432 Report No. 2010-165, Finding No. FA 09-078
Finding	FDEM was continuing its efforts to reconcile the payments made to one subgrantee to the final costs of closed projects.
Criteria	44 CFR 13,22 & 226, 228, Allowable Costs: 44 CFR 13.21(c), Advances; 44 CFR 13.21(i), Interest earned on advances; 44 CFR 13.40, Monitoring and reporting program performance; 44 CFR 206.204, Project performance
Condition	In audit report No. 2009-144, finding No. FA 08-084, we questioned approximately \$15 million in payments to one subgrantee because there was no documentation to demonstrate that payments were appropriate. In response to prior audit findings, FDEM provided a draft reconciliation that, as of November 2009, showed FDEM's cost reimbursement for closed projects exceeded the subgrantee's final eligible costs by \$1,239,590.10. However, a final reconciliation is pending the Federal Emergency Management Agency (FEMA) approval of all final inspections for these projects. Until a final reconciliation is performed, FDEM has suspended all further payments to the subgrantee.
	Additionally, during the 2009-10 fiscal year, FDEM obtained information from the subgrantee that indicated Disaster Grants advances had been placed in an interest bearing account, and according to the subgrantee's records, the subgrantee had earned interest totaling \$397,432 as of March 10, 2010. On August 19, 2010, FDEM requested that the subgrantee return all interest earned on advances.
Cause	FDEM staff cannot complete the reconciliation until all final inspections for these projects have been approved by FEMA. According to FDEM records, as of June 30, 2010, FDEM had completed final inspections on all projects and were awaiting FEMA approval.
Effect	Because Federal funding for these disaster projects expired on October 4, 2008, costs incurred by FDEM in conducting the remaining final inspections, finalizing the reconciliation, and processing payments and refunds subsequent to this date may not be eligible for Federal Funding. Although project costs may continue to be paid, Federal regulations provide that funding for administrative costs is available for a maximum of eight years from the date of the major disaster declaration.
Recommendation	We again recommend that FDEM recover any amounts paid on completed projects in excess of the subgrantee's final eligible costs, together with any interest due, and restore the amounts recovered to the Program and appropriate State matching fund sources. FDEM should also ensure that interest earned on advances is restored to the Program. We also recommend that, as additional projects are approved by FEMA, FDEM, as soon as practicable, allocate the necessary resources to facilitate the completion of the reconciliation and final payments and refunds.

State Agency Response and Corrective Action Plan	FDEM gave 45 corrections/final resubmissions to FEMA on August 11, 2010, and resubmitted to FEMA on January 25, 2011. The changes have not yet shown up in NEMIS review, so FDEM plans to resubmit again on February 22, 2011. Two other PWs are pending, one in final review and one that was submitted January 28, 2011, and the PWs have not shown up in review queue yet. On August 19, 2010, a formal letter was sent to Miami-Dade County requesting payment of interest. FDEM followed up again in November and December 2010. We are continuing to pursue Miami-Dade County for payment. Another letter is being sent February 22, 2011. If Miami-Dade County does not respond to this letter we will be turning the matter over to Counsel for action deemed appropriate to collect the interest.
Estimated Corrective Action Date	September 30, 2011
Agency Contact and Telephone Number	Bill Owens (850) 590-9287

Finding Number CFDA Number Program Title Compliance Requirement State Agency Federal Grant/Contract Number and Grant Year Finding Type Prior Year Finding	FA 10-076 97.036 Disaster Grants – Public Assistance (Presidentially Declared Disasters) Allowable Costs/Cost Principles, Subrecipient Monitoring Florida Division of Emergency Management (FDEM) Various Significant Deficiency Report No. 2010-165, Finding No. FA 09-080
Finding	FDEM management had not established appropriate internal controls regarding user access for the Florida Public Assistance (FloridaPA) System.
Criteria	44 CFR 13.20, Standards for financial management systems
	Information Technology Best Practices
	Management should implement procedures that provide access control based on an individual's demonstrated need to view, add, or delete data. The risk of inappropriate or unnecessary access privileges can be reduced through the employment of such controls as ensuring users participate in information security awareness training, documenting authorizations for system access, periodically reviewing the appropriateness of access privileges, and promptly removing the access privileges of former employees.
Condition	The FloridaPA System is a Web-based portal used by FDEM to support the Disaster Grants Program. The FloridaPA System centralizes Program information which can be accessed by FDEM, its subrecipients, and the Federal Emergency Management Agency. Subrecipient requests for payment and quarterly status reports are submitted, processed, and approved in the FloridaPA System. During the 2009-10 fiscal year, FDEM used the FloridaPA System to process and approve payments totaling \$268,486,560.50 for the Disaster Grants Program.
	Our review of the general and application controls for the FloridaPA System disclosed that user access controls needed improvement. Specific details of the issues are not disclosed in this report to avoid the possibility of compromising FDEM security. Appropriate FDEM personnel have been notified of the issues.
Cause	FDEM's corrective actions were not fully implemented as of June 30, 2010.
Effect	Absent appropriate security controls, the integrity of the data contained within the FloridaPA System was subject to increased risk of compromise.
Recommendation	We recommend that FDEM continue to implement corrective actions to address the general and application control weaknesses noted above.
State Agency Response and Corrective Action Plan	Access controls specified in the FDEM Recovery Bureau, Standard Operating Guideline, Administrative Procedures for Floridapa.org, section VII, are now in place. Additionally, the software developer is implementing the standards outlined in the FDCA Security Officer memorandum, FloridaPA.org Password Policy, Standards, and Procedure, July 16, 2010.
Estimated Corrective Action Date	June 30, 2011
Agency Contact and Telephone Number	Charles Shinkle (407) 268-8752

Finding Number CFDA Number Program Title Compliance Requirement State Agency	FA 10-077 97.036 Disaster Grants – Public Assistance (Presidentially Declared Disasters) Cash Management Florida Department of Community Affairs (FDCA) Florida Division of Emergency Management (FDEM)
Federal Grant/Contract Number and Grant Year	FEMA-1345-DR-FL
Finding Type	Other
Prior Year Finding	Report No. 2010-165, Finding No. FA 09-082
Finding	In our prior audit, we noted that FDCA drew funds totaling \$10,001.01 from the 2000 South Florida Floods subaccount to cover a wildfire grant subaccount deficit that FDEM had not resolved with the Federal Emergency Management Agency (FEMA). In April 2009, FDEM submitted project worksheets to FEMA to obtain funding for the wildfire grant subaccount cost overruns. However, as of June 30, 2010, these funds had not been restored to the 2000 South Florida Floods subaccount as FDEM management was awaiting a response from FEMA.
	Florida Department of Community Affairs
State Agency Response and Corrective Action Plan	FDCA is still awaiting a response from FDEM regarding the submission to FEMA for the cost overrun. The amount to date has been reduced to \$9,762.42 because of prior year refunds received for this grant program. We have been informed by FDEM staff that if the notification of approval is not received within the next few months, this amount will be moved to another cash source before the end of this fiscal year (10/11).
Estimated Corrective Action Date	June 30, 2011
Agency Contact and Telephone Number	Karen Peyton (850) 922-1646
	Christine Savage (850) 922-1658
	Pam Huges-DEM (850) 487-2032
	Florida Division of Emergency Management
State Agency Response and Corrective Action Plan	FDEM and FDCA staff met on February 22, 2011 and identified a funding source to restore the funds and close DR-1345. The disaster event is projected to be closed by June 30, 2011.
Estimated Corrective Action Date	June 30, 2011
Agency Contact and Telephone Number	Bill Owens (850) 590-9287

Finding Number CFDA Number Program Title Compliance Requirement State Agency Federal Grant/Contract Number and Grant Year Finding Type Prior Year Finding	FA 10-078 97.036 Disaster Grants – Public Assistance (Presidentially Declared Disasters) Reporting Florida Division of Emergency Management (FDEM) FEMA-1539-DR-FL; FEMA-1545-DR-FL; FEMA-1551-DR-FL; FEMA-1595-DR- FL; FEMA-1609-DR-FL; FEMA-1785-DR-FL; FEMA-1831-DR-FL; FEMA-1840- DR-FL; FEMA-3259-EM-FL; FEMA-3288-EM-FL Noncompliance and Significant Deficiency Report No. 2010-165, Finding No. FA 09-083
Finding	FDEM had not developed reporting policies, as of June 30, 2010, to provide for the subgrantees' submission of information on projects through the final closeout payment. Additionally, our audit disclosed that FDEM had excluded from the Quarterly Reports submitted to the Federal Emergency Management Agency (FEMA) project information for some subgrantees.
Criteria	44 CFR 206.204(f), <i>Progress Reports;</i> State Public Assistance Funding Agreement; FEMA 322, <i>Public Assistance Guide.</i> Federal regulations require the State to report the status for all projects for which a final closeout payment of the Federal share has not been made to the grantee. Further, FEMA requires the State to submit the following information: (1) the status of the project, such as, in design or percentage of construction completed; (2) time extensions granted, if any; (3) the projected completion date; (4) the amount of expenditures and amount of payments for each project; and (5) any problems or circumstances that could delay the project or result in noncompliance with the conditions of the FEMA approval of the project.
Condition	To satisfy FEMA reporting requirements, FDEM required subgrantees to submit quarterly reports to FDEM providing the status of each subgrantee project. The quarterly reports provided fields for the subgrantee to indicate the project worksheet number, anticipated final amount expensed, estimated completion date for the project, work percent complete, expended to date amount, and the status or any remarks regarding other circumstances that may affect the completion date, scope of work, project costs, or compliance with the Subgrantee Agreement. For each project, in addition to the data submitted by the subgrantee, FDEM also included in the quarterly progress data submitted to FEMA the total eligible amount, the total amount expended by the subgrantee, and the Federal, State, and administrative amounts paid to the subgrantee.
	We reviewed quarterly reports for the periods ending September 2009, December 2009, and March 2010 of 52 subgrantees including applicable payments totaling \$11,968,763.12. Our review disclosed several issues related to subgrantee quarterly reports. Specifically:
	Our review of FDEM's quarterly reporting policies disclosed that FDEM required subgrantees to submit information on projects until final inspections were completed, rather than until the final closeout payments were subsequently made. Our review noted 18 instances in which at least one of the three quarterly reports had not been submitted by subgrantees as a result of FDEM's policy. Additionally, 4 of the 18 subgrantees received payments totaling \$1,960,175.69 which were not included on the applicable FDEM Quarterly Report submitted to FEMA.
	For 2 of 34 applicable subgrantee quarterly reports, the project information data had been excluded from the December 31, 2009, FDEM Quarterly Report submitted to FEMA. Amounts expended by the 2 subgrantees totaled \$483,657.54.

	For 7 of the 37 subgrantees who submitted at least one quarterly report, the quarterly reports contained fields with incomplete or missing information. Fields which were not completed by the subgrantee included anticipated final amount, estimated completion date, expended to date amount, and the work percent complete. In each of these instances, FDEM did not maintain correspondence documenting attempts to have the subgrantee resubmit the quarterly report with correct information.
	Our audit disclosed one instance in which a subgrantee requested a reimbursement totaling \$405,057.50 (March 9, 2010) after filing its quarterly report (March 1, 2009) and FDEM failed to include the subgrantee expenditures in the FDEM Quarterly Report submitted to FEMA for the period ended March 31, 2010.
Cause	Procedures for the initiation and management of quarterly reports were not implemented by FDEM until July 12, 2010.
	Additionally, FDEM had not developed procedures to govern the review of the completeness and accuracy of the subgrantee quarterly reports.
Effect	The absence of quarterly reports from subgrantees through final closeout may diminish FDEM's ability to appropriately monitor subgrantees and ensure that final payments are made and projects are being closed out timely.
	The absence of an appropriate review of subgrantee quarterly reports increases the risk of the submission of inaccurate or incomplete quarterly reports to FEMA.
Recommendation	The procedures implemented by FDEM on July 12, 2010, require subgrantees to submit quarterly reports until all financial matters have been resolved. In addition, on June 10, 2010, FDEM posted an article on FloridaPA notifying all subgrantees that quarterly reports should be submitted until all financial matters had been resolved. We recommend that FDEM monitor and require compliance with the quarterly reporting procedures established July 12, 2010. In addition, we recommend that FDEM modify quarterly report monitoring procedures to ensure staff appropriately review subgrantee quarterly reports for completeness and accuracy.
State Agency Response and Corrective Action Plan	FDEM is continuing to monitor and require compliance with the quarterly report procedures established July 12, 2010. Paragraph 2.b, under Procedures, requires review for completeness and accuracy.
Estimated Corrective Action Date	June 30, 2011
Agency Contact and Telephone Number	Joe Zgodzinski (407) 268-8563

Finding Number CFDA Number Program Title Compliance Requirement State Agency	FA 10-079 97.036 Disaster Grants – Public Assistance (Presidentially Declared Disasters) Special Tests and Provisions – Project Accounting Florida Division of Emergency Management (FDEM)
Federal Grant/Contract Number and Grant Year	FEMA-1545-DR-FL, FEMA-1551-DR-FL, FEMA-1595-DR-FL, FEMA-1609-DR- FL, FEMA-3259-EM-FL
Finding Type	Opinion Qualification, Material Noncompliance, and Material Weakness Questioned Costs – \$496,947.32 (FEMA-1545-DR-FL, \$183,852.21; FEMA- 1551-DR-FL, \$239,669.06; FEMA-1595-DR-FL, 23,221.77; FEMA-1609-DR-FL, \$38,023.72 and FEMA-3259-DR-FL, \$12,180.56)
Prior Year Finding	Report No. 2010-165, Finding No. FA 09-084
Finding	FDEM's final inspections and project closeout procedures did not provide an adequate and timely accounting of eligible costs for completed large projects. Additionally, related FDEM records were inaccurate and incomplete.
Criteria	44 CFR 206.205, <i>Payment of Claims</i> : For large projects, FDEM is required to provide an accounting to the Federal Emergency Management Agency (FEMA) of eligible costs. In submitting the accounting, the entity is required to certify that reported costs were incurred in performance of eligible work, that the approved work was completed, that the project is in compliance with the FEMA-State Agreement, and that payments for the project were made in accordance with Program regulations.
Condition	As part of our current audit, we requested for large projects the status of pre-2004 and 2004-09 disasters. In response to our inquiry, FDEM management provided the following information:

		Num	ber of Larg	e Projects
Disaster	Date Disaster Declared	Closed	Open	Open With Final Inspection Requested
Pre-2004 Disasters			-1-	
1306 – Hurricane Irene	10-20-1999	346	1	0
1345 – South Florida Floods	10-04-2000	2,449	11	0
1393 – Tropical Storm Gabrielle	09-28-2001	79	15	15
Total Pre-2004 Disasters		2,874	27	15
2004 and 2005 Disasters				
1539 – Hurricane Charley and Tropical Storm Bonnie	08-13-2004	987	183	72
1545 – Hurricane Frances	09-04-2004	1,451	246	142
1551 – Hurricane Ivan	09-16-2004	602	267	117
1561 – Hurricane Jeanne	09-26-2004	987	205	138
1595 – Hurricane Dennis	07-10-2005	289	30	4
1602 – Hurricane Katrina	08-28-2005	197	107	58
3259 – Tropical Storm Rita	09-20-2005	34	4	4
1609 – Hurricane Wilma	10-24-2005	1,282	972	76
Total 2004 and 2005 Disasters		5,829	2,014	611
2006 through 2009 Disasters				
1679 – Severe Storm and Tornadoes	02-03-2007	13	33	20
3288 – Tropical Storm Fay	08-21-2008	7	35	12
1785 – Tropical Storm Fay	08-24-2008	21	279	130
3293 – Hurricane Ike	09-07-2008	3	6	1
1806 – Hurricane Gustav	10-27-2008	0	6	2
1831 – 2009 North Florida Flooding	04-21-2009	3	172	140
1840 – 2009 Northeast Florida Flooding	06-04-2009	0	35	5
Total 2006 through 2009 Disasters		47	566	310
Total All Disasters		8,750	2,607	936

Source: FDEM Records as of July 1, 2010

As shown by the above tabulation, final inspections had been completed for 8,750 projects; final inspections had been requested, but not completed for 936 projects; while final inspections had not been requested for 1,671 projects (2,607 open projects, less 936 open with final inspection requested). We noted significant deficiencies in FDEM's final inspections and project closeout procedures for open large projects (that is, projects with expenditures exceeding the \$63,200 threshold established for the 2009-10 fiscal year) that contributed to the delays in closing out projects. Specifically we noted that:

- FDEM did not have in place written procedures for scheduling final inspections that encouraged the timely completion of final inspections and closeout of the projects. While FDEM's standard subgrant agreement required a final inspection before the final payment was made, in practice, FDEM continued to make payments up to a project's obligated amount and did not withhold payments pending the final inspection. Additionally, FDEM followed its Public Assistance Standard Operating Guidelines for scheduling final inspections, which does not start the final inspection process until the subgrantee submits a request for final inspection, rather than instructing staff to schedule a final inspection once the subgrantee reported the project was complete. We also noted that FDEM did not have policies in place to ensure the timely conduct of final inspections once FDEM received the subgrantee's request for a final inspection. Our review of 37 final inspections disclosed that FDEM started the inspections up to 4 years after receiving the subgrantee's request and, on average, started inspections 1.25 years after receiving the request.
- We reviewed final inspection records pertaining to 37 projects, with obligated costs totaling \$10,720,722.64, to determine whether the inspections, once

they had begun, were conducted timely. Our review of the 37 project closeout records disclosed that FDEM did not always ensure final inspections were timely completed or that payments were reconciled to eligible costs. Specifically:

- FDEM policy required the conduct of final inspections be completed within 7 days. For 17 of the projects reviewed, FDEM records indicated, that the time elapsing from the start to the completion of a final inspection ranged from 37 days to 205 days.
- Additionally, we noted one instance in which a final inspection had been started during the audit period; however as of the end of the audit period, or 71 days from the final inspection start date, FDEM had not completed the final inspection.
- For 11 of the projects with closeouts completed during the 2009-10 fiscal year, FDEM had not recovered identified overpayments totaling \$496,947.32 as of June 30, 2010. These overpayments were determined based on final inspection eligible cost determinations and had been outstanding up to 329 days.
- For 14 of the projects with closeouts completed during the 2009-10 fiscal year, FDEM records showed unpaid balances for final eligible costs totaling \$2,008,488.67, as of June 30, 2010. These unpaid amounts were determined based on final inspection eligible cost determinations and had been outstanding up to 286 days.
- Additionally, we noted as part of our review that FDEM utilized a Web-based system, FloridaPA, which allows FDEM to upload grant documentation associated with projects. FloridaPA also has data entry capability, which enables staff members to input the steps that have been completed in the closeout process, such as the final inspection start date. This data entry capability also has an automatic time and date function, to allow FDEM to accurately track when tasks have been completed. Rather than utilizing the automatic time and date function, FDEM management relied on the dates manually input into FloridaPA when reviewing the closeout progress for selected projects. Our review of 37 final inspections disclosed that FDEM data contained numerous inconsistencies, related to the final inspection closeout request, start, and end dates. Specifically:
 - For 17 projects, the dates of the request for final inspection entered into FloridaPA differed from the dates shown by the grant documents, ranging from 1 to 1,569 days.
 - For 36 projects, the final inspection start dates entered into FloridaPA differed from the dates shown by the grant documents, ranging from 2 to 571 days.
 - For 34 projects, the final inspection completion dates entered into FloridaPA differed from the dates shown by the grant documentation, ranging in number from 4 to 253 days. In addition, we noted 3 projects for which FloridaPA had not been updated to reflect the final inspection completion date.

Cause FDEM management attributed the backlog of open projects to the FEMA Recovery Office directing and requiring a minimum sample size of 10 percent of backup documentation and requiring sample sizes to be increased when any discrepancies were noted. Additionally, FDEM stated that the large volume of projects that were associated with each grant has contributed to the length of time it is taking to close out these disasters.

As noted in audit report No. 2010-165, finding No. FA 09-084, the accuracy of the final accounting and timeliness of the final inspections were impacted

by the following:

- FDEM did not follow the terms of the standard subgrant agreement, requiring a final inspection before the final closeout payment was made.
- FDEM's policy was to wait on the subgrantee to submit a request for final inspection, rather than to schedule the final inspection once the subgrantee reported the project was complete.
- FloridaPA contained inaccurate data relating to closeout dates, limiting FDEM management's ability to effectively manage disaster projects.

FDEM provided for our information, Final Inspection Standard Operating Procedures (SOP), dated July 13, 2010, detailing the final inspection process. The procedures state that within 48 hours of receiving the request for final inspection, the assigned State Public Assistance Coordinator will schedule the final inspection with the subgrantee (and with FEMA if necessary) and, ideally, the final inspection will be scheduled to be held within 2 calendar weeks of the subgrantee's filing of the request, although the subgrantee's availability may affect this timeline.

Effect Final inspections for large projects are necessary for FDEM to certify that reported costs were incurred in the performance of eligible work, that the approved work was completed, that the project was in compliance with provisions of the FEMA-State Agreement, and that payments had been made in accordance with Federal requirements. The effectiveness of these inspections is significantly diminished absent their timely performance.

Without maintaining complete, accurate, and relevant dates in FDEM's system, the system does not facilitate the effective management of the Public Assistance (PA) Program projects. Absent accurate and complete information, the system is not useful to management for identifying where problems may be occurring, or tracking and reporting progress made in closing out various types of projects

Additionally, pre-2004 projects have an eight-year deadline for Federal funding of administrative costs. Upon a lapse in Federal funding, the State becomes responsible for funding 100 percent of the costs incurred to conduct final inspections, process payments, and close out the remaining projects. However, FDEM management indicated that they had requested additional funding to cover the administrative costs needed to close the open projects related to the 1306 and 1345 disasters.

Recommendation We again recommend that FDEM continue its efforts to ensure the completion of all required final inspections as soon as practicable and that FDEM ensure an adequate accounting of eligible costs for completed large projects.

Additionally, we recommend FDEM implement a reconciliation process to ensure information entered into FloridaPA accurately reflects supporting final inspection documentation.

Further, we recommend that FDEM request reimbursement from subgrantees that have received overpayments, as determined by the final inspection, and that FDEM resolve unpaid balances due to subgrantees.

State Agency Response and Corrective Action Plan FDEM has developed and implemented a Standard Operating Procedure (SOP) for Final Inspections. Documentation procedural changes resulting from a prior audit finding will ensure closeout data is more readily available.

Procedures are included in the SOP to ensure data entered into FloridaPA accurately reflects the final inspection documentation.

FDEM has developed and implemented a Standard Operating Procedure for Refund Process and Tracking and is aggressively seeking reimbursement for overpayments. Estimated Corrective Action Date June 30, 2011

Agency Contact and Telephone Number Evan Rosenberg (850) 487-2293

Finding Number CFDA Number Program Title Compliance Requirement State Agency	FA 10-080 97.039 Hazard Mitigation Grant Program Allowable Costs/Cost Principles Florida Division of Emergency Management (FDEM)
Federal Grant/Contract Number and Grant Year	FEMA-1345-DR-FL, FEMA-1595-DR-FL
Finding Type	Noncompliance and Significant Deficiency Questioned Costs – \$35,790.38 (FEMA-1345-DR-FL \$11,142.88; FEMA-1595-DR-FL \$24,647.50)
Finding	FDEM overpaid one subgrantee and incorrectly allocated costs associated with the design and development of FloridaMitigation.org, the computer system used in the administration of the Hazard Mitigation Program.
Criteria	OMB Circular A-87 – Attachment A, Section C. 1.j. Costs must be adequately documented
Condition	During the 2009-10 fiscal year, FDEM made payments to 170 subgrantees and 33 vendors totaling, respectively, approximately \$56.6 and \$8.9 million. During our current audit, we reviewed 33 subgrant payments totaling \$13,002,537.76 and 7 vendor payments totaling \$1,973,642.63 and noted 2 payments totaling \$1,861,342.16 in which documentation was not sufficient to support the amount paid. Specifically:
	FDEM made a payment to a subgrantee totaling \$1,836,694.66, which included costs totaling \$11,142.88 for which FDEM could not provide documentation to demonstrate that the costs were allowable. In response to audit inquiry, FDEM staff stated that they were unable to determine why the invoice was paid in an incorrect amount.
	One payment totaling \$24,647.50, for services in connection with the design and development of FloridaMitigation.org, was incorrectly allocated to the Hurricane Dennis disaster grant (FEMA-1595-DR-FL). In response to audit inquiry, FDEM staff stated that the costs should have been allocated among multiple (State, disaster, and nondisaster) projects using a staffing allocation plan. A review of the staffing plan disclosed that none of the costs should have been allocated to the Hurricane Dennis disaster. FDEM staff also stated they were aware of the problem and were working to correct the allocation.
Cause	FDEM did not adequately review supporting documentation to determine if amounts to be reimbursed were correct and did not use the approved staffing allocation plan for allocating costs associated with the design and development of FloridaMitigation.org.
Effect	Payments that are not adequately supported or properly allocated may be subject to disallowance.
Recommendation	We recommend that FDEM enhance its procedures to ensure that payment documentation demonstrates that all costs are allowable. We also recommend FDEM ensure that the staffing allocation plan is used when allocating FloridaMitigation.org program costs.
State Agency Response and Corrective Action Plan	FDEM acknowledges and agrees with the finding that invoice supporting documentation did not support \$11,142.88. After further review with the sub-grantee, an administrative error occurred and the invoice was overstated by \$11,142.88 on the invoice summary. FDEM will request that these funds be returned to the appropriate federal grant. In addition, FDEM agrees that some system development invoices were not allocated in accordance with the FEMA

approved staffing plan for allocating costs to disaster grants. FDEM had discovered the errors and was in the process of correcting the allocation of costs at the time of the OAG audit. Both of these findings occurred prior to the implementation of FDEM's payment system and FDEM has enhanced its procedures for review and processing of invoices through the new payment system.

Estimated Corrective Action Date

Agency Contact and Telephone Number Gary Crawford (850) 921-0683

6/30/11

Finding Number CFDA Number Program Title Compliance Requirement State Agency Federal Grant/Contract	FA 10-081 97.042 Emergency Management Performance Grants Allowable Costs/Costs Principles Florida Division of Emergency Management (FDEM)
Number and Grant Year	2008-EM-E8-0054
Finding Type	Noncompliance Questioned Costs – \$48,700
Finding	FDEM incurred expenditures which were not approved by FEMA and did not appear to be necessary under the terms of the grant.
Criteria	OMB Circular A-87, Attachment A, Section C.1.a. – <i>Basic Guidelines</i> - costs must be necessary and reasonable for proper and efficient performance and administration of Federal awards.
	OMB Circular A-87, Attachment A, Section C. 2. – <i>Basic Guidelines</i> - a cost is reasonable if, in its nature and amount, it does not exceed that which would be incurred by a prudent person under the circumstances prevailing at the time the decision was made to incur the costs.
	FDEM's budget plan submitted to FEMA as part of the grant application package indicated that funds would be used for State Emergency Operations Center (EOC) upgrades including overhead display units, technology upgrades for work stations, and a security system for the State EOC. The budget plan also included funds for computers, printers, copiers, and fax machines.
Condition	During the 2009-10 fiscal year, FDEM expenditures related to the 2009 Federal Fiscal Year Emergency Management Performance Grant totaled \$4,247,928.79. Our review of two expenditures totaling \$48,700 disclosed FDEM incurred expenditures that were not approved by FEMA. On March 15, 2010, FDEM placed an Invitation to Bid (ITB) for the purchase of kitchen equipment as part of the EOC kitchen renovation project, to convert the kitchen into a caterer's kitchen. A caterer's kitchen allows caterers to deliver prepared food and keep the food at the desired temperature, through the use of, for example, warming ovens, freezers, and hot and cold serving stations. Our review disclosed that FDEM purchased the kitchen equipment on May 7, 2010, and the purchases included equipment, such as a portable hot food station costing \$2,756, a portable cold food station costing \$2,453, an under-counter dishwasher costing \$5,403, a disposer package costing \$1,394, a cold beverage dispenser costing \$1,019, and a mobile convection warming oven costing \$8,655.
Cause	FDEM did not follow the budget plan submitted to FEMA.
Effect	FDEM cannot ensure that purchases made outside the budget narrative are considered allowable by FEMA and those purchases may be subject to disapproval.
Recommendation	We recommend that FDEM obtain FEMA determination on all costs associated with the EOC kitchen renovation. Additionally, we recommend that FDEM refrain from making purchases that are not included in the State's budget plan.
State Agency Response and Corrective Action Plan	FDEM concurs with the finding. Going forward, FDEM will ensure that all purchases are made in accordance with the budget narrative submitted to FEMA.
Estimated Corrective Action Date	2/25/11
Agency Contact and Telephone Number	Cherie Trainor (850) 413-9942

Finding Number CFDA Number Program Title Compliance Requirement State Agency Federal Grant/Contract Number and Grant Year Finding Type	FA 10-082 97.004, 97.067 Homeland Security Cluster Allowable Costs/Costs Principles Florida Division of Emergency Management (FDEM) 2005-GE-T5-0035; 2006-GE-T6-0023	
	Noncompliance and Significant Deficiency Questioned Costs – \$52,312.35	
Finding	Our review disclosed instances in which FDEM did not maintain adequate documentation to support the appropriateness of payments.	
Criteria	OMB Circular A-87, Attachment A, Section C. 1.j. – <i>Basic Guidelines</i> – costs must be adequately documented	
	FDEM Contract 08DS-01-14-00-22-391: Vendor shall provide FDEM a monthly invoice sufficient for preaudit and postaudit based upon the Compensation Table, along with the required Deliverable which must be accepted and approved by FDEM.	
	During the 2009-10 fiscal year, FDEM had subgrantee payments and administrative expenditures totaling \$29,945,568.51, related to Homeland Security grants. During our current audit, we reviewed 20 subgrant and administrative expenditures totaling \$15,966,831.19. Our review specifically disclosed payments totaling \$52,312.35, in which FDEM did not maintain adequate documentation to support the appropriateness of the payments. Specifically:	
	 On May 8, 2008, FDEM entered into a contract totaling \$399,095 for software development associated with the State Resource Management Network. The State Resource Management Network allows all State agencies and local governments to log equipment, personnel deployed, etc., into a tracking system during a disaster. Our review of the final and only payment made during the 2009-10 fiscal year, totaling \$51,882.35, disclosed FDEM failed to document that the required deliverables were received and approved. FDEM's process for approving invoices, related to system implementation, was to have the staff member in charge of the project, who has technical knowledge and will be testing the system, to certify that all work identified on the invoice was completed and done to FDEM's standards. A review of the contract file disclosed that a staff member had not certified that the work had been completed and the Florida Department of Financial Services had rejected the original request for payment on September 9, 2009, stating the invoice did not identify the deliverables completed to support the invoice amount. In order for the final payment to be made, the FDEM Director had to attest in writing that all services were satisfactorily completed by the provider and accepted by FDEM and that the outstanding invoice amount should be paid. 	
	FDEM in one instance failed to properly review a subgrantee's reimbursement request totaling \$126,320.37 and incorrectly reimbursed the subgrantee for a user access fee (indirect costs) in the amount of \$430. A review of the contract file disclosed that in four other instances the	

Cause	FDEM did not follow its process for approving system implementation invoices, which required the staff member in charge of the project to certify that project tasks were adequately completed and approved. In addition, FDEM did not appropriately review subgrantee supporting documentation to ensure the accuracy and reasonableness of the request for reimbursement.
Effect	FDEM cannot ensure that all services have been received and that payments and reimbursements are made in accordance with all contractual terms and in accordance with OMB Circular A-87.
Recommendation	We recommend that FDEM ensure that all payment requests are adequately reviewed and documentation is maintained to evidence that all deliverables are received and approved prior to payment. We also recommend that FDEM ensure subgrantee requests for reimbursement are appropriately reviewed, adequately supported, and in accordance with OMB Circular A-87.
State Agency Response and Corrective Action Plan	FDEM concurs with the finding and will be more diligent in future programmatic reviews.
Estimated Corrective Action Date	3/31/11
Agency Contact and Telephone Number	Tina Quick (850) 413-9974

Finding Number CFDA Number Program Title Compliance Requirement State Agency Federal Grant/Contract Number and Grant Year Finding Type	FA 10-083 97.004, 97.067 Homeland Security Cluster Matching, Level of Effort, Earmarking, Special Test and Provisions - Subgrant Awards Florida Division of Emergency Management (FDEM) 2009-SS-T9-0081 Noncompliance and Significant Deficiency
Finding	FDEM did not maintain a mechanism to adequately track Federal funds awarded to ensure 80 percent of the funds were obligated to local governments and that the funds were obligated within 45 days of the grant award date.
Criteria	6 USC 605(c)(1), Distribution to local and tribal governments
	OMB Circular A-133 Compliance Supplement Part 4 – CFDA No. 97.004 and 97.067 Part G and N - Each State shall obligate not less than 80 percent of grant funds under the State Homeland Security Program (SHSP) and Urban Areas Security Initiative (UASI) programs to local units of government within 45 days of receipt of funds for awards in the 2009 Federal fiscal year.
Condition	FDEM obtained grant funding, which included SHSP and UASI programs, for the 2009 Federal fiscal year totaling \$69,466,050. Our audit disclosed that FDEM could not provide documentation to evidence that 80 percent of the grant funds were awarded to local units of government or that the awards were made within 45 days of receiving the grant award. FDEM staff stated that there is a document to track the grant award total by project numbers and which shows a split between local and State amounts; however, for the 2009 Federal fiscal year FDEM was unable to provide this tracking document.
	FDEM further stated that a mechanism was not in place to list the dates when award letters were sent to all subgrantees. Based on available information, we determined FDEM had provided 96 local units of government 2009 Federal fiscal year awards, for the SHSP and UASI programs. Our review of 10 related award letters did not disclose any instances of noncompliance with the 45-day requirement; however, absent a tracking mechanism FDEM was unable to demonstrate compliance with the 80 percent and 45-day requirements.
Cause	FDEM did not follow established procedures to ensure compliance with the requirement that 80 percent of the Federal awards were obligated to local units of government within 45 days of receipt of the Federal awards.
Effect	FDEM could not readily demonstrate that 80 percent of the Federal awards were obligated to local units of government within 45 days of receipt of the Federal awards.
Recommendation	We recommend that FDEM follow its established process to document the amounts awarded to local units of government and enhance its process to document the date Federal awards are obligated to units of local government. The process should also be able to demonstrate in aggregate that 80 percent of the Federal awards were obligated to units of local government.
State Agency Response and Corrective Action Plan	FDEM concurs with the finding. A tracking mechanism will be created to document the award information.
Estimated Corrective Action Date	3/31/11
Agency Contact and Telephone Number	Tina Quick (850) 413-9974

THIS PAGE INTENTIONALLY LEFT BLANK.

STATE UNIVERSITIES, COLLEGES, AND COMMUNITY COLLEGES SUMMARY OF QUESTIONED COSTS For the Fiscal Year Ended June 30, 2010

Compliance Requirement/ Institutions	Questioned Costs
Student Financial Assistance Cluster	
CASH MANAGEMENT - Finding No. FA 10-085 Florida A & M University	<u>\$unknown</u>
SPECIAL TESTS AND PROVISIONS - Finding No. FA 10-085	
Disbursements - Return of Unobligated Funds: Florida A & M University	unknown
ELIGIBILITY - Finding Nos. FA 10-086, 087, 088 Eligibility - Satisfactory Academic Progress:	
Daytona State College	14,140.00
Hillsborough Community College	4,175.00
Northwest Florida State College	47,308.80
Total	65,623.80
ELIGIBILITY - Finding No. FA 10-091	
Overaward - Eligibility:	
Hillsborough Community College	2,206.00
SPECIAL TESTS AND PROVISIONS - Finding No. FA 10-093	
Disbursements - Escheating: Tallahassee Community College	3,838.58
SPECIAL TESTS AND PROVISIONS - Finding Nos. FA 10-098, 099, 100, 101, 102, 103, 104 Return of Title IV Funds:	
Broward College	5,334.40
Daytona State College	unknown
Florida State College at Jacksonville	501.59
Hillsborough Community College	516.85
Northwest Florida State College	3,038.69
Palm Beach State College	11,005.00
Pasco-Hernando Community College	5,674.96
Total	26,071.49
Total Questioned Costs	<u>\$ 97,739.87</u>

Finding Number CFDA Number Program Title Compliance Requirement State Educational Entity Finding Type	FA 10-084 Various Student Financial Assistance Cluster (SFA) Allowable Costs/Cost Principles and Eligibility Various Significant Deficiency
Finding	Certain access controls protecting sixteen institution's information technology (IT) resources needed improvement. We are not disclosing specific details of the deficiencies to avoid the possibility of compromising institution information. However, we have notified appropriate institution personnel of the deficiencies.
Criteria	Information Technology (IT) Industry Standards: General Controls
	IT Governance Institute Control Objectives for Information and related Technology (COBIT) 4.1:
	DS5.3 Identity Management – User access rights to systems and data should be in line with defined and documented business needs and job requirements.
	PO8.2 IT Standards and Quality Practices – Standards, procedures, and practices for key IT processes should be identified and maintained.
	Effective access controls over IT resources provide safeguards to assist in the prevention or detection of errors or misappropriations. Effective access controls provide employees access to IT resources based on an employee's demonstrated need to view, change, or delete data and restrict employees from performing incompatible functions or functions outside of their area of responsibility.
Condition	Discussed and provided to management during exit conference with appropriate institution personnel.
Cause	Discussed and provided to management during exit conference with appropriate institution personnel.
Effect	Weak access controls increase the risk that unauthorized or inappropriate changes to data may occur and not be detected in a timely manner.
Recommendation	The institution should enhance access control procedures as noted.
	Florida International University (FIU)
Prior Year Finding	Report No. 2010-165, Finding No. FA 09-087
FIU Response and Corrective Action Plan	The University agrees with the suggested best practice to segregate approval of access and the set up in the system for central functional units. Adjustments to access have been modified and adjustments to request access have been modified.
Estimated Corrective Action Date	December 16, 2010
FIU Contact and Telephone Number	Robert Grillo, Assistant Vice President, University Technology Services (305) 348-1687
	Brevard Community College (BrvCC)
Prior Year Finding	Report No. 2010-165, Finding No. FA 09-087
BrvCC Response and Corrective Action Plan	The college will review access controls over IT resources and make necessary changes to ensure that employee access to IT resources is compatible with each employee's job duties. Appropriate compensating controls, including reviews of override activity, will be designed and implemented to further reduce the risk of

unauthorized or inappropriate changes to data. **Estimated Corrective** June 30, 2011 Action Date **BrvCC Contact and** John F. Dietrich, Ed.D., Vice President **Enrollment Management and Student Success Telephone Number** (321) 433-7090 Broward College (BrwC) Report No. 2010-165, Finding No. FA 09-087 **Prior Year Finding BrwC Response and** Access reports are now being generated at the end of each semester. The Vice **Corrective Action Plan** President for Student Affairs and the Associate Vice President of Student Financial Services reviews the access reports. We will further enhance procedures to document that these end-of-semester reports are reviewed by indicating the date and time reviewed or maintain other documentation indicating that a meeting occurred. Estimated Corrective Corrected Action Date **BrwC Contact and** Angelia Millender, Vice President for Student Affairs **Telephone Number** (954) 201-7486 Jayson Iroff, Vice President for Finance (954) 201-7405 College of Central Florida (CCF) **CCF** Response and The College will review and assess its access control procedures and take **Corrective Action Plan** corrective action as required to ensure that access privileges are compatible with employee job responsibilities and FISCAM guidelines. **Estimated Corrective** November - December 2010 **Action Date CCF** Contact and Dr. James Harvey, Senior Vice President **Telephone Number** (352) 237-2111 Daytona State College (DSC) Report No. 2010-165, Finding No. FA 09-087 **Prior Year Finding DSC** Response and The College continues to implement procedures to strengthen IT internal **Corrective Action Plan** controls. Fall 2010 **Estimated Corrective** Action Date **DSC Contact and** Frank Lombardo, President **Telephone Number** (386) 506-3200 Florida Gateway College (FGC – formerly Lake City Community College) Report No. 2010-165, Finding No. FA 09-087 **Prior Year Finding** The college is revising procedures to ensure that changes to the data in question FGC Response and **Corrective Action Plan** are only made in the college's software system. Changes will be subject to supervisory review based on an edit report generated from the system. Estimated Corrective December 15, 2010 Action Date FGC Contact and Marilyn Hamm, Vice President for Business Services **Telephone Number** (386) 754-4364

Prior Year Finding

FKCC Response and Corrective Action Plan

Estimated Corrective Action Date

FKCC Contact and Telephone Number

Prior Year Finding

HCC Response and Corrective Action Plan

Estimated Corrective Action Date

HCC Contact and Telephone Number

NWFSC Response and Corrective Action Plan

Estimated Corrective Action Date

NWFSC Contact and Telephone Number

Prior Year Finding

Florida Keys Community College (FKCC)

Report No. 2010-165, Finding No. FA 09-087

In response to the finding pertaining to COBIT 4.1 section DS 5.3 relating to users being uniquely identifiable we have effected the following:

- Established unique user ID
- Established unique password that must be changed every 60 days and cannot be duplicated. The password must contain case sensitive letters, number(s), and be a minimum length.
- Required a form to be completed by the HR department and signed off by the Department Head to verify the required access.
- Store all network accounts in a central depository (Active Directory ©Microsoft).

In regards to COBIT Section PO 8.2 which relates to standards, procedures and practices for key IT processes we will ensure that FKCC will review all current procedures to ensure that compliance and adherence is maintained. Procedure(S) will be instituted to ensure that review of access logs are performed at acceptable intervals throughout the year.

COBIT 4,1 section D.S. 5.3 commenced immediately. Cobit 4.1 section PO 8.2 commenced immediately and ongoing.

Brittany Snyder, Interim CFO (305) 809-3178

Hillsborough Community College (HCC)

Report No. 2010-165, Finding No. FA 09-087

Hillsborough Community College acknowledges the need to improve access controls relative to certain Financial Aid processes and is developing appropriate procedures and reports accordingly. Hillsborough Community College is currently undergoing a reengineering of the financial aid department which will enable a more appropriate separation of duties and system access.

June 30, 2011

Barbara A. Larson, Vice President for Administration/CFO (813) 253-7015

Northwest Florida State College (NWFSC)

Security access reports have been reviewed to determine individual access requirements. Access to various modules of Financial Aid and Student system has been limited to those individuals with requirements designated by their position or level of responsibility. A procedure has been established to have all modification to a student's financial aid file reviewed and verified.

Completed this was completed in March, 2010

Donna Utley, Associate Vice President - Business Services (850) 729-5368

Palm Beach State College (PBSC)

Report No. 2010-165, Finding No. FA 09-087

MARCH 2011	REPORT NO. 2011-167
PBSC Response and Corrective Action Plan	IT assisted in design and implementation of a report which identifies changes to material data elements in student financial aid applications. District Financial Aid monitors these changes by employee, time and date, and identification of newly revised value.
	Also, IT Identity Management is reviewed monthly and modified accordingly.
Estimated Corrective Action Date	January 30, 2010
PBSC Contact and Telephone Number	Richard A. Becker, Vice President of Adminstrative and Business Services (561) 868-3137
	Pasco-Hernando Community College (PHCC)
PHCC Response and Corrective Action Plan	The college understands the importance of effective access controls while still providing a quality level of service to an ever growing population of financial aid recipients. The college has reviewed and will continue to review access privileges to insure that they are restricted to only those financial aid staff with an established need to perform their job duties.
Estimated Corrective Action Date	June 30, 2011
PHCC Contact and Telephone Number	Ken Burdzinski, Vice President of Administration and Finance (727) 816-3412
	Polk State College (PSC)
Prior Year Finding	Report No. 2010-165, Finding No. FA 09-087
PSC Response and Corrective Action Plan	The College continues to review and strengthen its procedures regarding the financial aid system. In addition, the College has implemented external pre award and post disbursement reviews of student awards to ensure that the awards were not made to ineligible students.
Estimated Corrective Action Date	August 1, 2010
PSC Contact and Telephone Number	Peter S. Elliott, Vice President Administration/CFO (863) 297-1081
	St. Johns River Community College (SJRCC)
SJRCC Response and Corrective Action Plan	Prior to the audit the college identified over 200,000 records that needed to be updated to enhance security controls as noted in this finding. A great deal of work has already been completed, and the updates will continue until the security upgrade is complete. The college believes the current security system will provide significant protection until the new system is finalized, and that the weaknesses noted in this finding will be rectified when the updates are complete.
Estimated Corrective Action Date	June 30, 2011
SJRCC Contact and Telephone Number	Mike Hawkins, Chief Information Officer (CIO) (386) 312-4134
	Santa Fe College (SFeC)
Prior Year Finding	Report No. 2010-165, Finding No. FA 09-087
SFeC Response and Corrective Action Plan	The College continues to review access control procedures to ensure independent reviews are scheduled, performed, and documented
Estimated Corrective Action Date	June 30, 2011
SFeC Contact and Telephone Number	Ginger Gibson, Vice President for Administrative Affairs (352) 395-5208

Prior Year Finding SSC Response and

Corrective Action Plan

systems are set to change every 120 days (at least once per term). Based on our experience, a shorter time frame will require additional personnel to support the added volume of phone calls generated by further restrictions. 2. The Financial System is already set to 90 days for employees to change passwords. 3. All password enforcement rules are in place including password length, alpha-numeric, lock-out attempts, etc. For security reasons, the details of these requirements are not included in this response but are available for audit review upon request. **Estimated Corrective** The college decided to minimize inconvenience to students by moving changes Action Date into the production environment after the registration cycle was completed. Therefore, new measures were tested and introduced in November 2009 and fully implemented in March 2010. SSC Contact and Dick T. Hamann, V.P. Information Technology & Resources/CIO **Telephone Number** (407) 708-2258 Valencia Community College VCC Response and The College concurs with the Auditor's recommendation regarding access **Corrective Action Plan** controls over IT resources, and implemented a new security access request system. **Estimated Corrective** August 2010 Action Date VCC Contact and Bill White, Chief Information Officer (CIO) **Telephone Number** (407) 582-1185

Seminole State College (SSC)

Report No. 2010-165, Finding No. FA 09-087

The college implemented the following system changes:

1. Passwords in the Student Administration (SA) and Human Resources (HR)

190

Finding Number	FA 10-085
CFDA Number Program Title	84.032 Student Financial Assistance Cluster (SFA)
Frogram file	Federal Family Education Loans (FFEL)
Compliance Requirement	Cash Management and Special Test and Provisions – Disbursements – Return of Undistributed Loan Funds
State Educational Entity Finding Type	Florida Agricultural and Mechanical University (FAMU) Noncompliance and Significant Deficiency Questioned Costs – Unknown
Prior Year Finding	Report No. 2010-165, Finding No. FA 09-092
Finding	The institution did not timely return undistributed FFEL student loan funds to the applicable lenders.
Criteria	34 CFR 688.166(a)(1), Excess Cash and .167(b), Returning funds to a lender
	The institution has three business days to disburse FFEL student loan funds when a lender provides the funds by electronic fund transfer. Loans not disbursed to the student or parent within three days are required to be returned to the lender within ten business days after the date the funds were required to be disbursed.
Condition	Our review disclosed that the institution had returned a substantial portion of the undistributed FFEL student loan funds on hand at June 30, 2009, totaling \$5,237,542.99; however, at June 30, 2010, there remained 1,186 outstanding FFEL student loan balances from June 30, 2009, that had not been returned or adjusted. These balances included 623 students with negative balances (possible over-returned funds), totaling -\$757,468.30, and 563 students with positive balances (possibly undistributed funds), totaling \$593,920.84.
Cause	The institution's procedures were not adequate to identify undistributed FFEL student loan funds, or other necessary adjustments, to ensure timely return of applicable amounts to the lenders and corrections to students' accounts to comply with Federal cash management requirements.
Effect	When FFEL student loan funds are not timely returned to the lenders the institution is subject to interest and penalties, as well as any potential liabilities for interest subsidies that may have been paid by USED to lenders on behalf of students who did not receive those loan amounts. In addition, if the institution's funds had been returned in excess of the borrowers' FFEL student loans the institution does not have access to those funds to be used for other allowable purposes.
Recommendation	The institution should enhance its procedures to monitor individual FFEL student loan funds to ensure the timely return of undistributed FFEL student loan funds to the lenders, correct errors, and prevent return of funds in excess of FFEL student loans. The institution should also determine if any interest is owed to USED for the funds that were not returned within 10 business days after the date the funds were required to be disbursed.
FAMU Response and Corrective Action Plan	The University concurs with the finding. The Office of Financial Aid has reviewed, returned and/or adjusted the balances for 563 students with positive balances. The negative amounts are under review and the examination of these 623 students will be completed by March 15, 2011. Currently, the Office of Financial Aid is working in conjunction with the National Disbursement Network (ELM NDN) and the National Student Loan Data System (NSLDS) to ensure the accuracy of all student loan balances. In the future, loan adjustments and returns will be made in a timely manner as prescribed by 34 C.F.R. 668.21 from the U.S. Department of Education. Procedures are being established/strengthened to satisfy the

	requirement (34 C.F.R 668.24 [b]) to perform monthly reconciliation of all Title IV funds.
Estimated Corrective Action Date	March 15, 2011
FAMU Contact and Telephone Number	Marcia M. Conliffe, Director of Financial Aid (850) 412-5278

Finding Number CFDA Number Program Title Compliance Requirement	FA 10-086 84.007, 84.032, 84.033, 84.063 Student Financial Assistance Cluster (SFA) Federal Supplemental Educational Opportunity Grants (FSEOG) Federal Family Education Loans (FFEL) Federal Work Study (FWS) Federal Pell Grant Program (PELL) Eligibility – Satisfactory Academic Progress (SAP)
State Educational Entity Finding Type	Daytona State College (DSC) Noncompliance and Significant Deficiency Questioned Costs – \$14,140 (\$188 FSEOG; \$4,600 FFEL subsidized; \$4,000 FFEL unsubsidized; \$5,352 PELL)
Finding	The institution disbursed Title IV HEOA funds to students that did not meet SAP requirements.
Criteria	34 CFR 668.32(f), Student Eligibility - General
Condition	The institution's policy is to review SAP at the end of the Spring term and if a student fails to meet SAP, the student is placed on probation, for the next term for financial aid. If the student does not complete all of the courses enrolled and earn a grade point average of at least 2.0 for the term while on probation, the institution suspends the student's financial aid until the student demonstrates an ability to benefit. This means that students whose financial aid was suspended were not to receive financial aid until the student completed nine additional hours, paid for by the student, and received a grade of at least 2.0 for each course.
	We tested 25 students who received Title IV HEOA funds and noted that 4 students received Title IV HEOA funds for which they were not eligible. The students' academic records did not demonstrate an ability to benefit, or that they were maintaining satisfactory academic progress in accordance with the institution's policies or Federal regulation. The 4 students, at the end of the Spring 2009 term, had course completion ratios ranging from 24.4 to 50.3 percent, which is below the institution's SAP completion rate of 67 percent. Additionally, three of these students had grade point averages that ranged from 1.172 to 1.739, on a 4.0 scale, which is below the required 2.0. The 4 students, who were place on financial aid probation for the Fall 2009 term, received Title IV HEOA funds totaling \$14,140 (\$188 FSEOG; \$4,600 FFEL subsidized; \$4,000 FFEL unsubsidized; \$5,352 PELL) for which they were not eligible.
Cause	To enable a new electronic SAP table the institution implemented a new procedure to track students' financial aid status in the financial aid system, including the terms and reason(s) for financial aid probation and suspensions (SAP deficiency due to grades, completion percentage, and excessive hours). To implement this new procedure, the institution granted all students not meeting SAP at the end of Spring 2009, regardless of prior financial aid status, continued Title IV HEOA funds' eligibility whether or not the students' academic history supported SAP eligibility.
Effect	The implementation of the new SAP policy resulted in granting additional Title IV HEOA funds to those students who did not meet the institution's SAP policy.
Recommendation	The institution should revise its procedures for monitoring SAP to ensure that only students meeting the institution's SAP policies receive Title IV HEOA funds. The institution should also review SAP for all Title IV HEOA fund recipients during the 2009-10 award year to identify any additional ineligible students that received Title IV HEOA funds, and return funds, including the Title IV HEOA

funds noted above, as applicable, to the appropriate Federal programs or lenders.

 DSC Response and Corrective Action Plan
 The College respectfully disagrees with the conclusions of the auditor. The College feels it applied the new, more stringent, SAP policy appropriate and fairly to all students. The College's revised SAP procedures were applied for the 2009-10 fiscal year, which was the implementation year of the revised policy. The College will inquire of the United States Education Department (USED) to determine whether the student financial aid awarded and disbursed was in accordance with the satisfactory academic progress (SAP) requirements under the Federal regulations.
 Estimated Corrective

Action Date DSC Contact and Telephone Number

Frank Lombardo, President

(386) 506-3200

U.S. DEPARTMENT OF EDUCATION		
Finding Number CFDA Number Program Title	FA 10-087 84.007, 84.063 Student Financial Assistance Cluster (SFA) Federal Supplemental Educational Opportunity Grants (FSEOG) Federal Pell Grant Program (PELL)	
Compliance Requirement State Educational Entity Finding Type	Eligibility – Satisfactory Academic Progress (SAP) Hillsborough Community College (HCC) Noncompliance and Significant Deficiency Questioned Costs – \$4,175 (\$600 FSEOG; \$3,575 PELL)	
Finding	The institution disbursed Title IV Higher Education Opportunity Act (HEOA) funds to students that did not meet SAP requirements.	
Criteria	34 CFR 668.16(e), Standards of Administrative Capability; .34(e), Satisfactory Progress	
Condition	The institution's policy is to review SAP at the end of each Fall and Spring term. Students who fail to meet the SAP standards will be placed on probation for one term. If after one probationary term students are not making satisfactory progress, they lose their eligibility for financial assistance.	
	We tested 25 students who received Title IV HEOA funds and noted that 2 students received Title IV HEOA funds for which they were not eligible. The students did not meet SAP at the end of Fall term, but the institution's financial aid system incorrectly identified the students as meeting SAP and the students received Title IV HEOA funds totaling \$4,175 (\$600 FSEOG; \$3,575 PELL) in the Spring term.	
Cause	Campus staff, in completing SAP calculations, input incorrect term information. As a result, when the computer program was run to calculate the students' status at the end of the term, it did not produce a new result because the system recognized that a calculation on the term had already been run. Accordingly, the students remained on probation for a second term and received additional Title IV HEOA funds for which they were not eligible.	
Effect	Students received Title IV HEOA funds for which they were not eligible.	
Recommendation	The institution should revise its procedures for monitoring SAP to ensure that only students meeting the institution's SAP policies receive Title IV HEOA funds. The institution should also review SAP for all Title IV HEOA fund recipients during the 2009-10 award year to identify any additional ineligible students that received Title IV HEOA funds, and return funds, including the Title IV HEOA funds noted above, as applicable, to the appropriate Federal programs or lenders.	
HCC Response and Corrective Action Plan	The Hillsborough Community College Financial Aid Office has instituted additional safeguards into the Satisfactory Academic Progress review process that include the complete automation of the review process within Datatel, the College's ERP system. The practice of manual staff reviews of students' academic progress has been terminated. By automating the entire review process, individual staff errors will be eliminated.	
Estimated Corrective Action Date	September 30, 2010	
HCC Contact and Telephone Number	Barbara A. Larson, Vice President for Administration/CFO (813) 253-7015	

Finding Number CFDA Number Program Title	FA 10-088 84.007, 84.032, 84.033, 84.063 Student Financial Assistance Cluster (SFA) Federal Supplemental Educational Opportunity Grants (FSEOG) Federal Family Education Loans (FFEL) Federal Work Study (FWS) Federal Pell Grant Program (PELL)
Compliance Requirement State Educational Entity Finding Type	Eligibility – Satisfactory Academic Progress (SAP) Northwest Florida State College (NWFSC) Noncompliance and Significant Deficiency Questioned Costs – \$47,308.80 (\$200 FSEOG; \$1,780.80 FWS; \$6,250 FFEL subsidized; \$1,166 FFEL unsubsidized; \$37,912 PELL)
Finding	The institution did not consistently apply its published Satisfactory Academic Progress (SAP) policies to all students, which resulted in students receiving Title IV Higher Education Opportunity Act (HEOA) funds for which they were not eligible. Also, the institution did not always maintain adequate documentation of approved student SAP appeals for Title IV HEOA funds.
Criteria	34 CFR 668.32(f), Student Eligibility – General
Condition	We tested 30 students who received Title IV HEOA funds and noted that 7 students received Title IV HEOA funds for which they were not eligible, as follows:
	The institution's policy is to review SAP at the end of each term and if a student fails to meet SAP, the institution's policy is to suspend the student's financial aid until the student's academic history meets SAP. This means that students whose financial aid was suspended pending satisfactorily meeting SAP should not receive financial aid for the following term.
	However, contrary to institution policy, we noted that if a student failed to meet SAP at the end of the Fall term, the institution automatically granted the student a probation term to attain a passing SAP status and the student continued to receive Title IV HEOA funds. We noted 3 students that received \$4,915 (\$200 FSEOG; \$1,166 FFEL unsubsidized; \$3,549 PELL) during such probation terms.
	Institution policy permits students whose Title IV HEOA funds have been suspended to file an appeal. If the institution determines that mitigating circumstances exist, the institution may restore the student to satisfactory academic standing for one term.
	Our test disclosed that the institution's practice of automatically granting a student a probation term after the Fall term to attain a passing SAP status, as noted above, was also applied to students whose SAP appeals were approved during the Fall term. This practice allowed students not meeting SAP to continue to receive Title IV HEOA funds for at least two terms after the institution approved a SAP appeal, instead of one term per the institution's policy. We noted 3 such students that received \$7,437 (\$3,375 FFEL subsidized; \$4,062 PELL) of Title IV HEOA funds during those automatically granted probation terms.
	Our test also included 1 student that did not meet SAP at the end of the Fall term, but the institution's financial aid system did not correctly identify the student as not meeting SAP and the student subsequently received Title IV HEOA funds (\$2,675 PELL) in the Spring term.
	In addition, we reviewed 15 students' SAP appeals that had been approved in the financial aid system. The institution provided us copies of appeal approval

	letters for all 15 students; however, the institution did not provide us documentation evidencing that the Student Financial Aid Committee (Committee) had recommended approval for 10 of the 15 approved students' SAP appeals. These 10 students subsequently received \$32,281.80 (\$1,780.80 FWS; \$2,875 FFEL subsidized; \$27,626 PELL) of Title IV HEOA funds during the 2009-10 fiscal year. Additionally, our IT review of the institution noted weaknesses in the access controls for updating SAP status in the institution's student financial aid system. (See Finding No. FA 10-03)
	Effective October 2009, the institution had implemented procedures to maintain documentation of the Committee's decisions regarding students' SAP appeals for Title IV HEOA funds eligibility, and 5 of the 15 students tested had the required documentation, as the appeals occurred after the newly implemented procedures.
Cause	Institution personnel did not consistently apply the institution's SAP policy and the institution did not have adequately designed procedures for reporting, monitoring, and maintaining appropriate documentation for SAP status changes and appeals.
Effect	By not consistently applying institution SAP policies and maintaining support for SAP appeals, the institution awarded Title IV HEOA funds to ineligible students. Failure to maintain documentation of the Committee's recommendations increases the risk that unauthorized changes to students' SAP status could occur and not be detected and the institution could potentially disburse Title IV HEOA funds to ineligible students.
Recommendation	The institution should revise its procedures for monitoring SAP to ensure that only students meeting the institution's SAP policies receive Title IV HEOA funds. The institution should also review SAP for all Title IV HEOA fund recipients during the 2009-10 award year to identify any additional ineligible students that received Title IV HEOA funds, and return the funds, including the Title IV HEOA funds or lenders.
NWFSC Response and Corrective Action Plan	Northwest Florida State College (NWFSC) requests the recommendation to return funds be reconsidered. Financial Aid recipients identified were not ineligible according to the practice used by staff to assess Standards of Academic Progress (SAP). Federal Guidelines were followed although the Financial Aid written procedure provided to the Auditor had not been updated.
	NWFSC's Financial Aid Personnel's practice for assessing (SAP) complies with Federal guidelines rather than adhering to the ten year old outdated procedure written by the previous Financial Aid Director. NWFSC's SAP assessment practice has been consistent for the past six years. Standards of Academic Progress are applied to all students at the end of each semester (fall, spring, summer). If a student fails SAP at the end of the spring and/or summer semester, they are notified of their termination with the option of filing a financial aid appeal. When a student fails SAP at the end of the fall semester, they are notified that they are below standards and placed on a probationary status for the spring semester. This has been the standard practice of the college for the past six years. Minutes of the Financial Aid Committee were not kept due to concerns over privacy issues desire to protect the confidentiality of the students. In mid-October, the Committee adopted a cover sheet for each appeal reviewed. At least two committee members sign each form. Also, beginning with the 2010-2011 appeals, a log of actions is kept and is compared to a system generated report that shows which appeals were approved in FINANCIER, the financial aid software.
	The Financial Aid Director and staff are in the process of updating the Financial Aid Procedures Manual to reflect the current practice and Federal requirements. The Financial aid practice accurately reflects the Federal requirements for Standards of Academic Progress (SAP). Students were notified of their status

Estimated Corrective Action Date

NWFSC Contact and Telephone Number and the College is in compliance with the federal regulations. The College's procedure is stricter than the Federal policy.

The updated Financial Aid Procedure Manual and College Catalog will be completed by January 2011.

Donna Utley, Associate Vice President - Business Services (850) 729-5368

	U.S. DEI ANTIVIENT OF EDUCATION
Finding Number CFDA Number Program Title Compliance Requirement State Educational Entity Finding Type	FA 10-089 84.063, 84.268, 84.375 Student Financial Assistance Cluster (SFA) Federal Pell Grant Program (PELL) Federal Direct Student Loan (FDSL) Federal Academic Competitiveness Grants (ACG) Eligibility Santa Fe College (SFeC) Other – Fraud Disclosure
Finding	The institution has reported two instances of fraud perpetrated by students to the United States Department of Education (USED) Office of the Inspector General (OIG).
Criteria	34 CFR 668.16(g), Standards of Administrative Capability
Condition	A student has admitted guilt to the College police that she took a friend's satisfactory academic progress appeal documentation and submitted it as her own, claiming that the person named therein, the friend's grandmother, was actually her aunt. As a result, the student received a \$2,675 PELL grant for the Spring 2010 term. The friend later reported to the institution that she believed someone had stolen her (missing) paperwork, when her friend informed her that "her" appeal had been approved.
	Another student manufactured a fraudulent doctor's note and submitted it with her satisfactory academic progress appeal. She received \$4,525 (\$1,400 PELL, \$375 ACG, \$1,750 FDSL subsidized, and \$1,000 FDSL unsubsidized) in Title IV Higher Education Opportunity Act (HEOA) funds as a result. In addition to the fraudulent document purporting to be from the doctor's office, she also manufactured and used a fraudulent birth certificate for her Spring 2010 appeal, and also manufactured and submitted a fraudulent death certificate for her Summer 2010 appeal. The Summer 2010 appeal was denied, which would have been an additional \$4,525 attempt to defraud. She has admitted to the College police that all documents were fraudulent.
Recommendation	The institution should continue to report any known or suspected instances of fraud involving Title IV HEOA funds to the USED OIG and to local law enforcement agencies, as applicable.
SFeC Response and Corrective Action Plan	The College will continue to be vigilant in suspected instances of fraud and continue to report all known or suspected instances as required.
Estimated Corrective Action Date	N/A
SFeC Contact and Telephone Number	Maureen McFarlane, Financial Aid Director (352) 395-1932

199

Finding Number CFDA Number Program Title Compliance Requirement State Educational Entity Finding Type	FA 10-090 84.033 Student Financial Assistance Cluster (SFA) Federal Work-Study Program (FWS) Eligibility St. Petersburg College (SPC) Other – Fraud Disclosure
Finding	On October 21, 2010, the institution reported instances of fraud to the Area Case Director, Atlanta School Participation Team of the United States Department of Education (USED), who reported the fraud to the USED Office of Inspector General (OIG).
Criteria	34 CFR 668.16(g), Standards of Administrative Capability.
Condition	The institution became aware of the former baseball coach falsifying timesheets for some FWS payments to two student athletes for the Fall 2009 and Spring 2010 terms. The students were informed by the former coach that they were receiving a scholarship, however FWS funds totaling \$11,248.05 were paid to these two students based on the falsified timesheets. The institution returned the funds to the FWS program on October 21, 2010, and the coach resigned.
Recommendation	The institution should continue to report any known or suspected instances of fraud involving Title IV HEOA funds to the USED and to local enforcement agencies, as applicable.
SPC Response and Corrective Action Plan	St. Petersburg College will continue to report any known or suspected instances of fraud involving Title IV HEOA funds to the USDE and to local enforcement agencies, as applicable.
Estimated Corrective Action Date	N/A
SPC Contact and Telephone Number	Michael Bennett, Associate Vice President, Financial Assistance Services (727) 341-3012

U.S. DEPARTMENT OF EDUCATION Finding Number FA 10-091 **CFDA Number** 84.063 **Program Title** Student Financial Assistance Cluster (SFA) Federal Pell Grant Program (PELL) Eligibility - Overaward **Compliance Requirement** Hillsborough Community College (HCC) **State Educational Entity** Noncompliance and Significant Deficiency Finding Type Questioned Costs - \$2,206 PELL Finding The institution did not always document attendance accurately or timely to determine eligibility prior to disbursing Title IV Higher Education Opportunity Act (HEOA) funds. Criteria 34 CFR 690.80(b)(2), Recalculation of a Federal Pell Grant award Condition Our review of the institution's procedures for identifying students that did not attend class for determining eligibility for Title IV HEOA funds received disclosed that for 6 of the 25 students tested who unofficially or officially withdrew from the institution during the Fall 2009 and Spring 2010 terms and received Title IV HEOA funds, the student's projected enrollment status changed during the payment period after the student began attendance in all of his or her classes for that payment period and the institution did not recalculate the PELL awards, which resulted in four overawards. Three of the 4 students who received overawards were withdrawn from a \geq class for never attending; however, the instructors did not withdraw the students until after the terms ended. Two of the students were withdrawn from a class on February 12, 2010, for the Fall 2009 term, and one of the students was withdrawn from a class on May 21, 2010, for the Spring 2010 term. Subsequent to audit inquiry, overawards totaling \$1.538 PELL for these students were returned to the program from 244 to 384 days after the point in time the instructors should have input the students' enrollment status into the system. \triangleright For another of the 4 students who received overawards, an F grade was incorrectly assigned for one class during the Spring 2010 term; however, the student never attended that class and their PELL award should have been recalculated prior to disbursement. As a result, the student received an overaward of \$668 PELL. Subsequent to our inquiry, the institution returned the funds to the program 258 days after the point in time the instructor should have input the student's enrollment status into the system. In addition, the institution had previously performed a return of Title IV HEOA funds for this student, and had returned the funds late, as noted in finding No. FA 10-101. The institution had to recalculate the return of Title IV HEOA funds for this student and adjust the amount that had been previously returned. The institution has established procedures to recalculate the student's award Cause when a student's projected enrollment status changes during a payment period after the student has begun attendance in all of his or her classes for that payment period. However, instructors did not follow the institution's procedures to accurately reflect the enrollment status of students within 10 days after the first day of class, which resulted in overawards. For students who were withdrawn for nonattendance by the instructor after the term was completed, overawards were not flagged by the computer, and institution personnel were not alerted that an overaward had occurred. The institution relies on the instructors' timely input of enrollment status into the system to ensure that awards are adjusted accordingly; however, instructors may not be aware of the importance of the information they

are required to provide and information provided was not timely.

Effect	The institution disbursed Title IV HEOA funds to ineligible students.
Recommendation	The institution should enhance procedures to ensure that timely and accurate enrollment status records are maintained to document eligibility for awards disbursed. The institution should also perform a complete review of students' enrollment status to determine if additional overawards occurred and return any Title IV HEOA funds to the applicable lenders or programs.
HCC Response and Corrective Action Plan	Hillsborough Community College will continue to educate the faculty about the importance of timely inputting of WN grades. HCC is also researching the feasibility of a programming change that will restrict the use of the WN grade in the College's student system after the first ten days of the academic term.
Estimated Corrective Action Date	June 30, 2011
HCC Contact and Telephone Number	Barbara A. Larson, Vice President for Administration/CFO (813) 253-7015

Finding Number CFDA Number Program Title	FA 10-092 84.063 Student Financial Assistance Cluster (SFA) Federal Pell Grant Program (PELL)
Compliance Requirement	Special Tests and Provisions – Disbursements – Common Origination and Disbursements (COD) System
State Educational Entity Finding Type	Pasco-Hernando Community College (PHCC) Noncompliance
Finding	The PELL disbursement date in the institution's records did not always agree with the U.S. Department of Education's (USED) COD system's disbursement date, contrary to USED regulations and technical references.
Criteria	34 CFR 690.83, Submission of Reports; COD Technical Reference
Condition	The USED COD is a streamlined method for processing, storing, and reconciling Federal PELL Grant financial aid information. COD defines the disbursement date as the date cash was credited to the student's account or paid to the student directly.
	For 23 PELL recipients tested with 38 PELL disbursements during the 2009-10 award year, 16 disbursement dates in the COD reporting system were incorrectly reported by the institution. The disbursement dates reported in the COD were from 64 days before to 13 days after the actual disbursement dates.
Cause	The institution initially recorded the dates that the Financial Aid Office authorized disbursements on the COD system instead of the actual disbursement date, and when applicable, the institution did not subsequently revise the COD file to reflect the actual disbursement dates, prior to our review.
Effect	The level of PELL authorization for an institution is affected by the accuracy with which the PELL information is reported to COD.
Recommendation	The institution should revise its procedures to ensure that information provided to USED through COD is accurate.
PHCC Response and Corrective Action Plan	The college's internal review processes identified this error months prior to the audit. A clerical data entry error resulted in an incorrect date of disbursement being entered in the COD. The college took immediate action to contact the U.S. Department of Education's Common Origination and Disbursement (COD) office to correct the error. The COD representative indicated that the college could not correct the disbursement date but assured us that this would not be considered an audit error since no funds were actually drawn down or disbursed in advance of the semester and it was only a clerical error.
	More recently, the college again contacted COD to inquire about the ability to correct this simple clerical error. The COD representative on this occasion indicated that in fact the error could be corrected and assisted college staff in making the corrections. Staff have been trained on the correct procedures for entering the disbursement date.
Estimated Corrective Action Date	The error was corrected prior to the audit exit conference and the issuance of these preliminary and tentative findings.
PHCC Contact and Telephone Number	Ken Burdzinski, Vice President of Administration and Finance (727) 816-3412

Finding Number CFDA Number Program Title	FA 10-093 84.032 and 84.063 Student Financial Assistance Cluster (SFA) Federal Family Education Loans (FFEL) Federal Pell Grant Program (PELL)
Compliance Requirement	Special Tests and Provisions – Disbursements – Prohibition on Escheating of Title IV Higher Education Opportunity Act (HEOA) Funds
State Educational Entity Finding Type	Tallahassee Community College (TCC) Noncompliance Outstime of Operation (\$2,020,50,(\$0001,50,055,0000))
Prior Year Finding	Questioned Costs – \$3,838.58 (\$821.53 PELL and \$3,017.05 FFEL subsidized) Report No. 2010-165, Finding No. FA 09-093
Finding	The institution's procedures were not adequate to ensure the timely identification and return of unclaimed Title IV HEOA funds to applicable Federal programs and lenders.
Criteria	34 CFR 668 Subpart K, Cash Management and FSA Handbook Volume 4 Chapter 2 (2009-10), Requesting and Managing FSA Funds, Prohibition on Escheating of FSA Funds.
Condition	In our report No. 2010-165, FA 09-093, we noted that the institution's procedures were not adequate to ensure the timely identification and return of unclaimed Title IV HEOA funds to applicable Federal programs and lenders, and we identified \$20,194.67 that the institution needed to return to applicable Federal programs and lenders.
	During our current audit, we determined that the institution returned or disbursed the unclaimed Title IV HEOA funds from the prior year finding. In addition, we were advised by institution personnel that the institution had revised its procedures, but the new procedures were not completely implemented by June 30, 2010, and the institution was continuing to work toward compliance. At June 30, 2010, \$3,838.58 (\$821.53 PELL and \$3,017.05 FFEL subsidized) related to the 2009-10 fiscal year needed to be returned to the applicable Title IV HEOA program or lenders.
Cause	Due to understaffing and staff turnover of key personnel, the institution did not timely identify and return unclaimed Title IV HEOA funds.
Effect	The institution may be allowing Title IV HEOA funds to be used for purposes other than that for which they are intended.
Recommendation	The institution should continue its efforts to implement revised procedures to ensure that unclaimed Title IV HEOA funds are timely identified and returned to applicable Federal programs and lenders.
TCC Response and Corrective Action Plan	TCC has implemented revised procedures to ensure that unclaimed Title IV HEOA funds are timely identified and returned to applicable Federal programs and lenders.
Estimated Corrective Action Date	9/25/10
TCC Contact and Telephone Number	Patricia Miller Manning, Compliance Officer (850) 201-6093

Finding Number CFDA Number Program Title	FA 10-094 84.032 and 84.268 Student Financial Assistance Cluster (SFA) Federal Family Education Loans (FFEL) Federal Direct Student Loans (FDSL)
Compliance Requirement State Educational Entity Finding Type	Special Tests and Provisions – Disbursements – Loan Notifications Brevard Community College (BrvCC) and Santa Fe College (SFeC) Noncompliance and Significant Deficiency
Finding	Two institutions did not always document the required notification to FFEL or FDSL student or parent loan borrowers within 30 days before or after crediting a student's account with FFEL or FDSL funds.
Criteria	34 CFR 668.165, Notices and Authorizations
Effect	Because incurring a loan obligation is a serious responsibility, an FFEL or FDSL loan borrower must be given the opportunity to cancel the loan at, or close to, the time the funds are actually disbursed and the debt incurred. Without notification of the rights to cancel a loan, there is an increased risk that a borrower may incur unnecessary debt.
	Brevard Community College (BrvCC)
Condition	For 25 students tested, 13 had received FFEL funds during the audit period, and the institution could not provide documentation that these students had received the required notification in writing of (1) the date and amount of the disbursement; (2) the recipient's right to cancel all or a portion of the loan or the disbursement; and (3) the procedure and time by which the recipient must notify the institution that he or she wishes to cancel the loan or disbursement.
Cause	The institution uses an outside organization to perform disbursement of funds to students; however, the institution failed to ensure that the required notifications were being made.
Recommendation	The institution should implement procedures to ensure that FFEL student or parent loan borrowers receive the required notification electronically, or in writing, no earlier than 30 days before and no later than 30 days after crediting a student or parents' account with FFEL funds.
BrvCC Response and Corrective Action Plan	The instituiton has implemented new procedures for all Direct loan recipients. A notice is sent to all loan recipients via their official student e-mail account informing them of the date and amount of their disbursement, their right to cancel all or a portion of the loan disbursement and the procedure and time by which the student must cancel the loan if so desired. This is noted in Banner every time loan funds are disbursed which meets the 30 day timefame requirement.
Estimated Corrective Action Date	January 1, 2011
BrvCC Contact and Telephone Number	John F. Dietrich, Ed.D., V. P., Enrollment Management and Student Success (321) 433-7090
	Santa Fe College (SFeC)
Condition	For 25 students tested, 18 received FDSL loans. Nine of the 18 students received FDSL funds on August 31, 2009, and for 3 of those students the institution could not provide documentation that these students had received the required notification in writing of: (1) the date and amount of the disbursement; (2) the recipient's right to cancel all or a portion of that loan or the disbursement; and (3) the procedure and time by which the recipient must notify the institution that he or she wishes to cancel the loan or disbursement. Upon inquiry of the

	College's Information Technology Services (ITS) department, we were informed that there were 331 such students for which the institution had not provided the required notifications.
Cause	Due to a software programming error that affected some of the August 31, 2009, disbursements, not all FDSL student loan borrowers received the required written notifications regarding FDSL loan disbursements.
Recommendation	The institution should implement procedures to ensure that FDSL student loan borrowers receive the required notification electronically, or in writing, no earlier than 30 days before and no later than 30 days after crediting a student's account with FDSL funds.
SFeC Response and Corrective Action Plan	The College has identified procedures and reports or other means of notification to confirm that notifications to FDSL borrowers are sent in accordance with regulations. The College's ITS department has monitored the electronic notification process since programming error was identified and until such time as alternative procedures are fully implemented.
Estimated Corrective Action Date	June 30, 2011
SFeC Contact and Telephone Number	Maureen McFarlane, Financial Aid Director (352) 395-1932

Finding Number CFDA Number Program Title	FA 10-095 84.032 Student Financial Assistance Cluster Federal Family Education Loans (FFEL)
Compliance Requirement State Educational Entity	Special Tests & Provisions - Student Status Changes - Exit Counseling Florida International University (FIU), Edison State College (ESC), and Seminole State College (SSC) Noncompliance Report Number 2010-165, Finding No. FA 09-094
Finding Type Prior Year Finding	
Finding	Three institutions did not always timely (within 30 days) provide exit counseling materials for FFEL student loan borrowers who graduated, withdrew, or ceased to be enrolled at least half-time.
Criteria	34 CFR 682.604(g), <i>Exit Counseling</i>
Effect	When exit counseling information is not provided timely, FFEL student loan borrowers may not be aware of their loan repayment obligations, and lenders and guarantors may not be timely provided with important personal and contact information, which could lead to an increased default rate for the institution.
	Florida International University (FIU)
Condition	For 8 of 25 students tested, the institution did not provide exit counseling materials within 30 days of when the FFEL student loan borrowers withdrew or otherwise ceased to be enrolled at least half-time during the Spring 2010 term. As of August 1, 2010, days late ranged from 126 to 259.
Cause	The institution's computerized reporting system, which identifies students requiring exit counseling, relies on a query to fully automate the process; however, due to an incorrect query and a programming glitch, the institution did not identify all FFEL student loan borrowers requiring exit counseling and, as a result, did not provide exit counseling materials to all students ceasing at least half-time enrollment.
Recommendation	The institution should modify its procedures to ensure that all FFEL student loan borrowers requiring exit counseling are identified and that exit counseling materials are provided within 30 days of an FFEL student loan borrower ceasing at least half-time enrollment.
FIU Response and Corrective Action Plan	We found that while we did automate the process and were selecting the correct population the run controls required manual intervention at the end of census every term to be updated to point at the correct term. For example we set it on the schedule to run for Fall 2009 = 1098 after census for that term. Then when the spring census came around we should have updated the Edit Prompts to point at the Spring 2010 = 1101 term. Unfortunately that did not occur in a timely fashion and so we did not send EXIT Interviews for all Spring students
	To correct this multiple run controls were created with each of the terms built in and setting them on the FATIDAL schedule with a Run From/To date. This way they automatically begin to run based on those dates, which are set to 5 days after census for each term and will not require manual intervention.
Estimated Corrective Action Date	September 2010
FIU Contact and Telephone Number	Francisco Valines, Director, Office of Financial Aid (305) 348-2333

Condition

Edison State College (ESC)

For 13 of 50 FFEL student loan borrowers who ceased at least half-time

	enrollment during the 2009-10 fiscal year, exit counseling materials were provided 10 to 163 days late.
Cause	The institution's computerized reporting system did not identify all FFEL recipients requiring exit loan counseling within 30 days of ceasing to be enrolled at least half-time.
Recommendation	The institution should review and enhance its procedures to ensure that exit counseling materials are provided within 30 days of an FFEL student loan borrower ceasing at least half-time enrollment.
ESC Response and Corrective Action Plan	In order to ensure that exit counseling materials are provided within 30 days of an FFEL student loan borrower ceasing at least half-time enrollment Edison State College has reviewed and enhanced its procedures in several ways. The first enhancement which requires students to register for graduation began in the Spring Semester of 2009. This creates a tracking mechanism that would identify students whose enrollment would cease. The second enhancement which commenced in the Spring Semester of 2010 includes the addition of more accurate information, via a user-defined field in the system, to the students' records regarding the date the school became aware of the students' separation from the school.
Estimated Corrective Action Date	The above mentioned enhancements have been implemented as of the date of the preliminary and tentative finding, August 17, 2010, but will continue to be reviewed and modified in order to fully correct the deficient condition.
ESC Contact and Telephone Number	Barry Paine, Director of Student Financial Aid Services (239) 432-6712
	Seminole State College (SSC)
Condition	For 18 of 25 FFEL student loan borrowers who graduated during the Spring term, the institution had not provided exit counseling materials. As of August 12, 2010, the days late were 71 for 13 of the students and 210 for 5 of the students. The institution relied on a statement on the Diploma and Certificates Applications form (form) to alert all FFEL student loan borrowers who applied for graduation that exit counseling must be completed; however, no evidence was maintained to document that students had been provided exit counseling materials.
Cause	The institution relied upon the exit counseling statement on the form to satisfy its exit counseling requirements. This statement informed the student to visit the institution's Web site and follow the links, which would eventually open a Web page for the student to perform exit counseling. However, there was no evidence that the students used the link and went to the Web site to obtain exit counseling materials, nor was there evidence that exit counseling materials were provided to those who did not visit the Web page.
Recommendation	The institution should strengthen its procedures to ensure all FFEL student loan borrowers requiring exit counseling are identified and to require maintenance of documentation evidencing that exit counseling materials are provided to such students within 30 days of them ceasing at least half-time enrollment.
SSC Response and Corrective Action Plan	The institution agrees with this recommendation. Institutional procedures were reviewed and revised to ensure that student borrowers are notified of exit counseling requirements and documentation of such notification is maintained.
	Official withdrawals are performed in person and not online. New procedures require exit counseling to be completed at the time of official withdrawal. At that time, students receive a copy of their completed exit counseling materials.
	Effective October 2010, the Financial Aid Office receives a weekly list from the Registrar's Office identifying students who have applied for graduation. College
	208

	staff ensures that all students applying for graduation complete a revised Diploma and Certificates application that includes a statement of required exit counseling. This statement provides students with instructions for completing online exit counseling and information for obtaining printed exit counseling materials. Students failing to complete online counseling within 30 days of notification are mailed printed exit counseling materials.
	Similarly, students who are considered as unofficial withdrawals are identified in weekly enrollment reports. Students who unofficially withdraw or whose enrollment is dropped below half-time status are notified of the requirement to complete exit counseling either online or with printed materials. Students failing to complete online counseling within 30 days of notification are mailed printed exit counseling materials.
	Student record retention systems retain documentation of the notification of required exit counseling.
Estimated Corrective Action Date	Fall Term 2010 and Spring Term 2011.
SSC Contact and Telephone Number	Robert Lynn, Director of Financial Aid and Scholarships (407) 708-2044
	Dick T. Hamann, V.P., Information Technology & Resources/CIO (407) 708-2258

Finding Number CFDA Number Program Title	FA 10-096 84.032 and 84.268 Student Financial Assistance Cluster (SFA) Federal Family Education Loans (FFEL) Federal Direct Student Loans (FDSL)
Compliance Requirement	Special Tests and Provisions – Student Status Changes – National Student Loan Data System (NSLDS) Roster Files
State Educational Entity	St. Johns River Community College (SJRCC), Santa Fe College (SFeC), and State College of Florida Manatee-Sarasota (SCF)
Finding Type	Noncompliance
Finding	Three institutions did not always accurately and timely report enrollment status changes to NSLDS for FFEL or FDSL student loan borrowers. Unless the institution expects to submit its next roster file (enrollment data) to NSLDS within 60 days, it must notify NSLDS directly within 30 days of discovering that a student who received an FFEL or FDSL loan ceased to be enrolled on at least a half-time basis.
Criteria	34 CFR 682.610(c), Student Status Confirmation Reports 34 CFR 685.309(b)(2), Administrative and Fiscal Control and Fund Accounting for Schools Participating in the Direct Loan Program
Effect	When NSLDS is not timely notified with accurate information, NSLDS may not be aware of when an FFEL or FDSL student loan borrower ceases at least half-time enrollment, thereby not timely starting the grace period for repayment of FFEL or FDSL student loans, which may result in an increased default rate.
	St. Johns River Community College (SJRCC)
Condition	For 8 of 29 student loan borrowers who withdrew or otherwise ceased to be enrolled at least half-time during the 2009-10 award year, the institution reported the enrollment status changes to NSLDS, 9 to 28 days late. In addition, for 10 of the 29 students, the institution's reported effective status change dates were not accurate (the required status change dates were from 1 to 21 days after the actual status changes occurred).
Cause	The institution reports student loan borrowers' enrollment status changes to the National Student Clearinghouse (NSC) monthly, beginning after the add and drop period of a term. The NSC reports the enrollment status changes to NSLDS; however, the institution did not have monitoring procedures in place to ensure that required corrections to its enrollment data submitted to NSC were timely resolved in order to include such changes on the next NSC submission to NSLDS. Also, the institution's reporting schedule to NSLDS did not include a submission during April 2010, which resulted in some instances of late reporting.
	According to institution personnel, due to the timing of computerized system processing that updated changes in registration status, the institution reported the dates that the process was run in the Fall 2009 and Spring 2010 terms as the dates that these students ceased at least half-time enrollment. As a result, the status change dates reported to NSLDS were later than the actual dates that the students ceased to be enrolled at least half-time.
Recommendation	The institution should enhance its procedures to ensure that all enrollment status changes for FFEL student loan borrowers are reported accurately and timely to NSLDS.
SJRCC Response and Corrective Action Plan	A recent system upgrade now allows the computer system to record the exact date/time of enrollment status changes, thereby correcting the problem causing errors in reporting status changes. The set-up in the validation table in our system was tested and modified in mid-September, 2010. Prior to this date, the

	process required some manual intervention in the scheduling and running of a process to update enrollment status changes, resulting in some differences in the date/time the changes occurred. The update has resolved this issue.
	Additionally, the SSCR schedule has been thoroughly reviewed and updated to ensure timely reporting of the changes through the Clearinghouse to NSLDS, which will correct the occasional late reporting of enrollment status changes to NSLDS
Estimated Corrective Action Date	September 10, 2010
SJRCC Contact and Telephone Number	Wayne Bodiford, Director of Financial Aid (386) 312-4040
	Santa Fe College (SFeC)
Condition	The enrollment status changes reported to NSLDS (through the National Student Clearing House) beginning October 1, 2009, for all FDSL student loan recipients who officially withdrew or dropped below half-time through the date of our audit inquiry in August 2010, were incorrectly reported at the students' most current enrollment status prior to partial or complete withdrawal.
Cause	The institution's NSLDS reporting procedures were not adequate to ensure that FDSL student loan borrowers' enrollment status changes were reported accurately and timely to NSLDS. The institution implemented software changes on October 1, 2009, which did not provide accurate information to ensure compliance with NSLDS reporting requirements.
Recommendation	The institution should enhance its procedures to ensure that enrollment status changes for FDSL student loan borrowers are reported accurately to NSLDS.
SFeC Response and Corrective Action Plan	The College has taken measures to assure accurate enrollment reporting for FDSL student loan borrowers occurs by developing a quality control check in the Records Office after each reported upload. Records office staff is verifying and checking proper enrollment status from reports and retaining proof of the quality control check.
Estimated Corrective Action Date	Completed
SFeC Contact and Telephone Number	Lynn Sullivan, Registrar (352) 395-5450
	State College of Florida Sarasota-Manatee (SCF)
Prior Year Finding	Report No. 2010-165, Finding No. FA 09-100
Condition	For 5 of 10 FFEL student loan borrowers tested who withdrew during the 2009-10 award year, the institution reported the enrollment status changes to NSLDS 35 to 61 days late.
Cause	The institution submitted its roster files to the National Student Clearinghouse (NSC) monthly and relied on NSC to transmit student status changes to NSLDS for FFEL student loan borrowers. However, the institution did not have monitoring procedures in place to ensure that NSC submitted student status changes to NSLDS timely.
Recommendation	The institution should work with NSC and NSLDS to correct the submission problems or develop alternative procedures to provide timely and accurate FFEL student loan borrowers' enrollment status information to NSLDS.
SCF Response and Corrective Action Plan	In addition to the monthly National Student Clearinghouse electronic file reporting process, direct reporting of any enrollment status changes are being sumitted directly to NSLDS web site for the reporting of student withdrawals. This new process was implemented with the Fall 2010 term.

Additionally, personnel in Educational Records were identified and granted direct access to the NSLDS web site to enter information on a timely bases. This process started September 17, 2010.

Estimated Corrective Action Date

ite

Immediate and Ongoing

SCF Contact and Telephone Number Dr. Donald R. Bowman, Vice President, Educational and Student Services (941) 752-5301

Finding Number CFDA Number Program Title Compliance Requirement State Educational Entity Finding Type Prior Year Finding	FA 10-097 84.038 Student Financial Assistance Cluster (SFA) Federal Perkins Loan Program (FPL) Special Test and Provisions – Student Status Changes – Exit Counseling University of West Florida (UWF) Noncompliance Report No. 2010-165, Finding No. FA 09-095
Finding	The institution did not always timely (within 30 days) provide exit counseling materials for FPL student loan borrowers who graduated, withdrew, or ceased to be enrolled at least half-time during the 2009-10 fiscal year.
Criteria	34 CFR 674.42(b), Contact with the Borrower – Exit Interview
Condition	Institution records provided for our review indicated that for 8 of 54 students who received FPL funds and also graduated, withdrew, or ceased to be enrolled at least half-time during the 2009-10 fiscal year, exit counseling materials were not provided within 30 days of when they graduated, withdrew, or ceased to be enrolled at least half-time. The institution provided exit counseling materials 3 days late for 2 of the students and from 41 to 138 days late for the other 6 students.
Cause	The institution did not have adequate procedures to ensure that FPL student loan borrowers who graduated, withdrew, or ceased to be enrolled at least half-time were timely provided exit counseling materials.
Effect	When exit counseling information is not provided timely, FPL student loan borrowers may not be fully aware of their loan repayment obligations, which could lead to an increased default rate at the institution.
Recommendation	The institution should ensure that exit counseling materials are provided within 30 days of an FPL student loan borrower graduating, withdrawing, or ceasing to be enrolled at least half-time.
UWF Response and Corrective Action Plan	In response to the prior year finding, procedures regarding exit counseling were drafted and responsible personnel were trained on these procedures. It has subsequently been necessary to implement requirements for timely managerial follow-up to ensure compliance with prescribed exit counseling procedures. These requirements have been incorporated into the desk manuals and checklists of appropriate personnel.
Estimated Corrective Action Date	September 1, 2010
UWF Contact and Telephone Number	Colleen M. Asmus, Assistant Vice President for Financial Affairs (850) 474-2642

Finding Number CFDA Number Program Title	FA 10-098 84.063 Student Financial Assistance Cluster (SFA) Federal Pell Grant Program (PELL)
Compliance Requirement	Special Tests and Provisions – Return of Title IV Higher Education Opportunity Act (HEOA) Funds – Unofficial Withdrawals and Nonattendance
State Educational Entity Finding Type	Broward College (BrwC) Noncompliance and Significant Deficiency Questioned Costs – \$5,334.40 PELL
Prior Year Finding	Report No. 2010-165, Finding No. FA 09-103
Finding	The institution had not implemented adequate procedures to determine, within 30 days after the end of the payment period, whether Title IV HEOA funds were earned for students who ceased attendance without providing official notification to the institution for their withdrawal. As a result, the institution did not timely identify, calculate, and return (within 45 days) unearned Title IV HEOA funds to the applicable Federal program for students who unofficially withdrew prior to the 60 percent point of the payment period. In addition, the institution did not always document attendance in at least one class for all students who received Title IV HEOA funds and return applicable Title IV HEOA funds disbursed to the Federal program.
Criteria	34 CFR 668.21 and 668.22, Treatment of Federal Perkins Loan, FSEOG, Federal Pell Grant, ACG, and National SMART Program Funds if Recipient Withdraws, Drops Out, or is Expelled Before His or Her First Day of Class and Treatment of Title IV Funds When a Student Withdraws
Condition	As similarly noted in our prior audit, for 7 of 25 students tested who unofficially withdrew and received Title IV HEOA funds during the Fall 2009 term, the institution did not maintain documentation to support that the students attended past the 60 percent point of the payment period. The institution did not timely identify these students and timely return the unearned funds to the applicable Federal program. Subsequent to audit inquiry, the institution returned \$4,665.40 (PELL), in September 2010, 258 days after the end of the payment period.
	In addition, for 1 of the 25 students tested that received Title IV HEOA funds during the Fall 2009 term, the institution did not document attendance in at least one class. Absent documentation evidencing that the student attended at least one class, the student was not eligible for PELL funds totaling \$669. Subsequent to audit inquiry, the institution returned \$669 (PELL), in September 2010, 265 days after the end of the payment period.
Cause	The institution relies on the faculties' timely and accurate input to a newly developed online attendance system used to identify students who unofficially withdraw or do not attend at least one class. Faculty are to accurately record when students cease to attend by assigning a W grade and indicating the last date of attendance when inputting the final grades into the online attendance system. Documentation should be maintained to support the last date of attendance and retained for audit. These records are intended to assist in the timely return of unearned funds to the applicable Federal programs or lenders; however, faculty may not be aware of the importance of the information they are required to provide and information may not be timely, or adequately, supported.
Effect	The institution retained unearned Title IV HEOA funds that should have been returned to the applicable Federal program.
Recommendation	The institution should monitor its online attendance system and procedures to ensure the accurate and timely identification, calculation, and return of unearned Title IV HEOA funds to the applicable Federal programs or lenders. The

BrwC Response and Corrective Action Plan institution should also perform a complete review of students' attendance to determine if additional returns of Title IV HEOA funds are required and, if so, immediately remit the funds to the applicable Title IV HEOA programs or lenders.

The College has added a component to its online grading system to require faculty to enter the last date of attendance with all failing grades. The College has provided faculty with an attendance/enrollment verification tutorial for all faculty to use to make them familiar with this process. The Vice President of Student Affairs and Vice President of Academic Affairs has presented to faculty this plan at every faculty senate meeting and senior management team meeting since the audit criticism to bring attention to this matter. The College will continue to educate faculty, staff, and management on this process. With this new system in place, faculty will not be allowed to enter a failing grade for a student without the Last Day of Attendance and specific documentation as evidence of attendance past the 60 percent point. The College will check the effectiveness of this new system after grades are recorded by faculty for the Fall term in January 2011. The College Associate Vice President of Student Financial Aid and the Financial Aid Compliance Director will review and monitor compliance of this new system after each term and will also check to make sure documentation is kept in a central location in each program/discipline department to ensure that this documentation is retained for a specified period of time and easily accessible for review.

Additionally, the College has instituted controls to determine that all faculty verify attendance at 100 percent in each class before aid is disbursed. The results of those controls has shown progress. The College has had 100 percent enrollment verification for Winter 2009-10 all sessions, Summer 2010-11 all sessions; and Fall 2010-11 Sessions 1, 2, and 3 at the writing of this document. Session 4 enrollment verification period begins October 28, 2010.

The College has also designated a team to review records of all students for the academic year 2009-10 who received W and F grades. After this information has been reviewed and analyzed and the College notices a pattern of non-attendance, a return of Title IV calculation will occur and all aid returned. If the College can clearly identify a pattern of non-attendance after reviewing the record, the College will ask faculty to validate and document attendance past the 60 percent point. If the validation cannot be obtained from the faculty of record for any reason, the College will perform a return of Title IV calculation and return the unearned aid.

Estimated Corrective
Action DateThe corrective action plan is already in place and will be ongoing. The evidence
of the online grading system should show results of compliance as soon as
January 2011. However, the College will continue to monitor its results as noted
above.

BrwC Contact and
Telephone NumberAngelia Millender, Vice President for Student Affairs
(954) 201-7486
Jayson Iroff, Vice President for Finance

(954) 201-7405

Finding Number CFDA Number Program Title	FA 10-099 84.032 and 84.063 Student Financial Assistance Cluster (SFA) Federal Family Education Loans (FFEL) Federal Pell Grant Program (PELL)
Compliance Requirement	Special Tests and Provisions – Return of Title IV Higher Education Opportunity Act (HEOA) Funds (Nonattendance and Official and Unofficial Withdrawals)
State Educational Entity Finding Type	Daytona State College (DSC) Noncompliance and Significant Deficiency Questioned Costs - Unknown
Finding	The institution did not always document attendance in at least one class for students who received Title IV HEOA funds and received all failing, incomplete, and withdraw grades, and improvements are needed over the institution's procedures for determining and returning Title IV HEOA funds to the applicable Federal lenders and programs for students who withdrew.
Criteria	34 CFR 668.21, Treatment of Title IV Grant and Loan Funds if the Recipient does not Begin Attendance at the Institution; 682.201, Eligible Borrowers; 682.604(b)(2)(i), (d)(3), and (4)(i/ii), Processing the Borrower's Loan Proceeds; 668.22, Treatment of Title IV Funds When a Student Withdraws
Condition	Our review of the institution's procedures for identifying students that did not attend at least one class and for determining and returning Title IV HEOA funds to applicable Federal lenders and programs when an official or unofficial withdrawal occurred, disclosed the following:
	Nonattendance:
	Our test of 22 students enrolled during Fall 2009 who received grades, or combinations, of "F", "F" with a "Y" (indicating attendance prior to the 60 percent completion point of the payment period, or "F" for non-attendance"), or "W" disclosed documentation was not available to support the last date of attendance at an academically-related activity for 9 of the 22 students tested. In addition, when a student received any combination of these grades, the last dates of attendance were not verified if the student received an "F" for a class, as the institution considered these students as attending beyond the 60 percent point of the term, and assumed no return of Title IV HEOA funds would be required, contrary to regulation.
	In addition, our test disclosed that the grade of "F" with a "Y" was given to a student who the instructors stated received a failing grade on the course final (taken on-line), although the grade given was for lack of attending academically-related activities throughout the semester. Institution policy provides that the grade of "F" should have been granted for this student as these academically-related activities occurred beyond the 60 percent completion point of the academic term. As a result, the institution returned \$495.36, FFEL unsubsidized, of Title IV HEOA funds for this student although it was not required.
	Official Withdrawal:
	Our test of 25 students who officially withdrew during the Fall 2009 term disclosed the following:
	One student's return was incorrectly calculated resulting in a \$143.33 (PELL) overpayment. The institution used an incorrect date of withdrawal.
	One student received a Pell award in the amount of \$1,275, and had a return of Title IV HEOA funds calculated in the amount of \$778.61, which subsequent to audit inquiry, was increased by an additional \$496.39, as the

student did not attend classes for the period of enrollment for which the award was disbursed. The institution had incorrectly identified the student as an official withdrawal instead of a nonattender.

Three students were granted administrative withdrawals for extenuating circumstances. The institution returned \$2,321.38 (\$683.33 FFEL subsidized and \$1,638.05 FFEL unsubsidized) to the lenders. However, the last dates of attendance were not verified by the institution, so it is unknown if the returns were correct.

Unofficial Withdrawal:

Our test of 5 students who unofficially withdrew during the Fall 2009 term disclosed the following:

- One student had a withdraw date, as evidenced by the Registration History Report, at the 60 percent completion point; however, the institution incorrectly used the 50 percent completion point to calculate the return of Title IV HEOA funds. This resulted in an overpayment of \$106.38 (FFEL unsubsidized).
- One student's return was 16 days late.

Cause The institution's policies and procedures do not require instructors to maintain attendance records, or to maintain documentation supporting the last date of attendance at an academically-related activity. Also, the institution changed the grading policy for the Spring 2010 semester, whereby when a student receives a grade of "FN", the date the student last attended an academically-related activity is required to be input into the student records system for those students who cease attending prior to the 60 percent point of the payment period. However, when students receive grade combinations of "F", "FN", and "W", the institution does not verify the last date of attendance at an academically-related activity, and as a result may miss students require instructors to maintain documentation of student attendance after the drop and add period, and procedures are not in place for instructor verification of students' last dates of attendance.

Effect By not verifying the last date of attendance at an academically-related activity, the institution cannot substantiate the grading policy is being adhered to by instructional staff, which may result in incorrect grades being recorded and cause errors when completing returns of Title IV HEOA funds. Also, as a result of errors, the institution returned excess funds to either the Federal lender or program, and required students to return, or owe, funds to the institution or a Federal program, which may prevent a student from receiving aid in the future for which they would be eligible to receive. In addition, the institution retained unearned Title IV HEOA funds that should have been returned to the applicable Federal lenders and programs.

Recommendation The institution should enhance its procedures to ensure the accurate and timely identification, calculation, and return of unearned Title IV HEOA funds to the applicable Federal lenders and programs. Attendance records should be accurate, reliable, and maintained to support dates used for returns of Title IV HEOA funds. The institution should also perform a complete review of students' attendance to determine if additional returns of Title IV HEOA funds are required and, if so immediately remit the funds to the applicable Title IV HEOA lenders or programs.

DSC Response and Corrective Action Plan The College respectfully disagrees with the conclusions of the auditor. The College feels that its procedures are appropriate for an institution that does not require regular documentation of attendance. The College will inquire of USED to verify that their current practice is acceptable for determining the last date of attendance. Clarification will be obtained to describe adequate documentation for events such as when the student subsequently submits a late withdrawal request for an extenuating circumstance beyond the student's control. To provide more clarification to the College's determination of last date of attendance it has updated its grading procedure to require faculty to indicate the last date of attendance for all F grades (FN for students who stop attending prior to 60% and F for students who attended after 60%).

Estimated Corrective Action Date December 2010 for new grade entry format.

DSC Contact and Telephone Number Frank Lombardo, President (386) 506-3200

Finding Number CFDA Number Program Title Compliance Requirement State Educational Entity Finding Type	 FA 10-100 84.032, 84.063, 84.375 Student Financial Assistance Cluster (SFA) Federal Family Education Loans (FFEL) Federal Pell Grant Program (PELL) Federal Academic Competitiveness Grant Program (ACG) Special Tests and Provisions – Return of Title IV Higher Education Opportunity Act (HEOA) Funds - Official Withdrawals Florida State College at Jacksonville (FSCJ) Noncompliance Questioned Costs – \$501.59 (PELL) and \$355.04 post withdrawal disbursements
Prior Year Finding	owed for institutional obligations of students (\$287.67 PELL; \$67.37 ACG) Report No. 2010-165, Finding No. FA 09-101
Finding	Improvements are needed over the institution's procedures for determining and returning Title IV HEOA funds to the applicable Federal lenders and programs for students who withdraw.
Criteria	34 CFR 668.22, Treatment of Title IV Funds When a Student Withdraws
Condition	Our review of the institution's procedures for determining and returning Title IV HEOA funds to applicable Federal lenders and programs disclosed the following:
	Six of ten returns tested were not timely returned to the applicable Federal programs, as follows:
	• For three returns, the run dates of the report that identified official withdrawals were incorrectly used as the start date related to the 45 days an institution has to return funds instead of using the students' actual withdrawal dates, which resulted in funds totaling \$1,522.94 being returned 11 to 23 days late (PELL \$957.20; FFEL \$565.74).
	 Two returns were not timely returned to the applicable Federal program because the responsible employee was absent. Funds totaling \$790 were returned to the PELL program 27 and 31 days late.
	• One return totaling \$501.59 (PELL) was not processed because an employee misread the student's withdrawal date to determine whether the student attended after the 60 percent point of the term. Subsequent to audit inquiry, the funds were returned 68 days late.
	> Two of ten returns tested were not identified and/or processed, as follows:
	• One return totaling \$287.67 (PELL) was not identified and processed because of an employee's lack of understanding related to post withdrawal disbursement eligibility; however, the post withdrawal funds should have been applied to the student's institution obligations.
	• Another return was not processed correctly because the institution did not include ACG funds that could have been disbursed in the post withdrawal disbursement calculation. As a result, the institution did not apply the proper amount of the post withdrawal disbursement in the amount of \$67.37, towards the student's institution obligations.
Cause	Inadequate institutional oversight for processing returns, including lack of adequate training and human error, contributed to the issues noted.
Effect	The institution retained unearned Title IV HEOA funds that should have been returned to the applicable Federal lenders and programs. Also, students' outstanding financial obligations were higher than actual obligations because

Recommendation	applicable post withdrawal disbursements were not received. The institution should enhance its oversight procedures to ensure the accurate and timely identification, calculation, and return of unearned Title IV HEOA funds to the applicable Federal lenders and programs. Also, the institution should adjust the applicable students' receivable balances by \$355.04.
FSCJ Response and Corrective Action Plan	To ensure timely calculations, reports used to identify potential R2T4 students will no longer be run manually but will be included in the batch jobs submission to operations and will be run on a weekly basis. A new position has been added to the financial aid department with primary responsibility of reviewing the R2T4 reports each week as well as completing all calculations and submitting the appropriate correspondence. The college concurs with the findings and have recalculated the R2T4 post withdrawal disbursements for the two students identified during the audit. Their accounts have been credited with \$67.37 from ACG and \$287.46 from Pell, for a total of \$354.83.
Estimated Corrective Action Date	January 2011
FSCJ Contact and Telephone Number	Steven P. Bowers, Vice President Administrative Services (904) 632-3217

	U.S. DEPARTMENT OF EDUCATION
Finding Number CFDA Number Program Title	FA 10-101 84.032 and 84.063 Student Financial Assistance Cluster (SFA) Federal Family Education Loans (FFEL) Federal Pell Grant Program (PELL)
Compliance Requirement	Special Tests and Provisions – Return of Title IV Higher Education Opportunity Act (HEOA) Funds – Official and Unofficial Withdrawals
State Educational Entity Finding Type	Hillsborough Community College (HCC) Noncompliance
	Questioned Costs – \$516.85 (\$289.85 FFEL subsidized; \$227 FFEL unsubsidized)
Finding	Improvements were needed over the institution's procedures for determining and timely returning Title IV HEOA funds to the applicable Federal lenders and programs for students who received Title IV HEOA funds and received all failing, incomplete, and withdraw grades.
Criteria	34 CFR 668.22, Treatment of Title IV Funds When a Student Withdraws
Condition	We tested 25 students' withdrawn (13 official and 12 unofficial withdrawals) during the Fall 2009 or Spring 2010 terms who received Title IV HEOA funds. Our review of the institution's procedures for determining and timely returning Title IV HEOA funds to applicable Federal lenders and programs disclosed that for 4 of 12 students tested who unofficially withdrew, the institution did not timely return funds totaling \$3,306.53 (\$289.85 FFEL subsidized; \$227 FFEL unsubsidized; \$2,789.68 PELL). Funds were returned 30 to 67 days late and for 1 of the students the return totaling \$516.85 (\$289.85 FFEL subsidized; \$227 FFEL unsubsidized; was completed subsequent to our inquiry.
Cause	A staff member did not accurately review system reports and as a result incorrect dates were entered on the return of Title IV HEOA funds calculation sheets. This caused incorrect results and led to the delay in the return of funds.
Effect	The institution retained unearned Title IV HEOA funds that should have been returned to the applicable Federal lenders and programs.
Recommendation	The institution should enhance its procedures to ensure the accurate and timely identification, calculation, and return of unearned Title IV HEOA funds to the applicable Federal lenders and programs. The institution should also perform a complete review of the return of Title IV HEOA funds calculations to determine if additional returns are required and, if so, immediately remit the funds to the applicable Title IV HEOA lenders and programs.
HCC Response and Corrective Action Plan	The Hillsborough Community College Financial Aid Office has instituted enhanced policies and procedures regarding the processing of Return of Title IV Funds calculations. The new procedure allows for three financial aid staff members to weekly review the unofficial and official withdrawal notifications. The District financial aid manager then meets with the staff to review progress and calculations on a weekly basis to ensure that the funds are returned in a timely manner.
Estimated Corrective Action Date	September 30, 2010
HCC Contact and Telephone Number	Barbara A. Larson, Vice President for Administration/CFO (813) 253-7015

Finding Number CFDA Number Program Title	FA 10-102 84.063 and 84.375 Student Financial Assistance Cluster (SFA) Federal Pell Grant Program (PELL) Federal Academic Competitiveness Grant Program (ACG)
Compliance Requirement	Special Tests and Provisions – Return of Title IV Higher Education Opportunity Act (HEOA) Funds – Official Withdrawals
State Educational Entity Finding Type	Northwest Florida State College (NWFSC) Noncompliance and Significant Deficiency Questioned Costs - \$3,038.69 (\$2,860.77 PELL; \$177.92 ACG)
Finding	The institution did not always use the correct withdrawal date of students that officially withdrew. As a result, not all students requiring returns of Title IV HEOA funds were identified and some calculations were incorrect.
Criteria	34 CFR 668.22, Treatment of Title IV Funds When a Student Withdraws
Condition	For 13 of 27 students tested who officially withdrew during the Fall 2009 and Spring 2010 terms and received Title IV Higher Education Opportunity Act (HEOA) funds, the institution used inaccurate withdrawal dates when calculating returns, which resulted in the following:
	For 7 of the 13 students, the institution did not return funds totaling \$2,967.26 (\$2,789.34 PELL; \$177.92 ACG) because using inaccurate withdrawal dates resulted in the students not being identified as requiring a return of Title IV HEOA funds.
	For 1 of the 13 students, using an incorrect withdrawal date resulted in an underpayment of \$71.43 (PELL).
	For 5 of the 13 students, the withdrawal dates, although incorrect, did not result in questioned costs.
Cause	Institution personnel made unsupported adjustments to the withdrawal dates for the 7 students that were not identified as requiring a return of Title IV HEOA funds. In each instance, the actual withdrawal date was changed to a subsequent date that incorrectly indicated the student had earned all Title IV HEOA funds for the term. In the other 6 instances, institution personnel had entered inaccurate dates of withdrawal into the Student Information System.
Effect	The institution retained unearned Title IV HEOA funds that should have been returned to the applicable Federal programs.
Recommendation	The institution should enhance procedures to ensure that institution personnel input accurate withdrawal dates so that it can perform return of Title IV HEOA funds calculations correctly and document and maintain support for all adjustments to information used in calculating returns. The institution should return \$3,038.69 (\$2,860.77 PELL; \$177.92 ACG) and review the withdrawal dates used for all students who withdrew during the 2009-10 award year to ensure that, if required, returns of Title IV HEOA funds are corrected and any funds required to be returned are returned to the applicable Federal programs or lenders.
NWFSC Response and Corrective Action Plan	The College will return \$3,038.69 (\$2,860 in Pell and \$177.92 in ACG). Student Services and Instructional Administration are reviewing withdrawal procedures to try to establish a consistency in the application of the exact withdrawal date. Determining the "exact" date that a student withdraws or stops attending a course is problematic due to varying circumstances (instructor's dates, routing of administrative drop request, etc.).

Estimated Corrective Action Date

NWFSC Contact and Telephone Number Not later than November 17, 2010

Donna Utley, Associate Vice President - Business Services (850) 729-5368

Finding Number	FA 10-103
CFDA Number	84.032 and 84.063
Program Title	Student Financial Aid Cluster (SFA)
	Federal Family Education Loans (FFEL)
	Federal Pell Grant Program (PELL)
Compliance Requirement	Special Tests and Provisions – Return of Title IV Higher Education Opportunity Act (HEOA) Funds – Nonattendance
State Educational Entity	Palm Beach State College (PBSC)
Finding Type	Noncompliance and Significant Deficiency
	Questioned Costs – \$11,005 (\$2,784 FFEL subsidized; \$4,939 FFEL unsubsidized; \$3,282 PELL)
Finding	The institution did not always document attendance in at least one class for all students who received Title IV HEOA funds and return applicable Title IV HEOA funds disbursed to the Federal lenders and program.
Criteria	34 CFR 668.21 and 682.604(d), Treatment of Federal Perkins Loan, FSEOG, Federal Pell Grant, ACG, and National SMART Program Funds if Recipient Withdraws, Drops Out, or is Expelled Before His or Her First Day of Class and Processing the Borrower's Loan Proceeds.
Condition	For 2 of 25 students tested that received Title IV HEOA funds during the Fall 2009 term, the institution did not document attendance in at least one class. Absent documentation evidencing that the student attended at least one class, the students were not eligible for Title IV HEOA funds totaling \$11,005 (\$2,784 FFEL subsidized; \$4,939 FFEL unsubsidized; \$3,282 PELL).
Cause	The institution relies on faculty to report students' enrollment status within the first two weeks of class and Title IV HEOA funds are not disbursed until after the two-week period. Disbursements are not made to those students reported as not attending by the faculty; however, if the faculty fails to report the student's nonattendance, then funds are disbursed without evidence that the student attended. Although these students were subsequently determined to be unofficial withdrawals at the end of the term and a portion of the Title IV HEOA aid disbursed was returned to the lenders, the institution should not have disbursed any Title IV HEOA funds during the term due to nonattendance. The amounts of Title IV HEOA aid questioned are net of the already returned Title IV HEOA funds.
Effect	The institution retained unearned Title IV HEOA funds that should have been returned to the Federal lenders and program.
Recommendation	The institution should enhance its procedures to ensure the accurate and timely calculation and return of unearned Title IV HEOA funds to the applicable Federal lenders and programs when unable to document attendance in at least one class. Also, the institution should immediately remit the Title IV HEOA funds totaling \$11,005 (\$2,784 FFEL subsidized; \$4,939 FFEL unsubsidized; \$3,282 PELL) to the applicable Federal lenders and program. The institution should also perform a complete review of students' attendance to determine if additional returns of Title IV HEOA funds are required and, if so, remit the funds to the applicable Title IV HEOA lenders or programs.
PBSC Response and Corrective Action Plan	Palm Beach State College agrees and will make these refunds and restorations.
Estimated Corrective Action Date	December 5, 2010
PBSC Contact and Telephone Number	Richard A. Becker, Vice President of Administrative and Business Services (561) 868-3137

Finding Number CFDA Number Program Title	FA 10-104 84.032 and 84.063 Student Financial Assistance Cluster (SFA) Federal Family Education Loans (FFEL) Federal Pell Grant Program (PELL)
Compliance Requirement	Special Tests and Provisions – Return of Title IV Higher Education Opportunity Act (HEOA) Funds - Nonattendance and Official and Unofficial Withdrawals
State Educational Entity Finding Type	Pasco-Hernando Community College (PHCC) Noncompliance Questioned Costs - \$5,674.96 (School portion - \$1,750 FFEL subsidized;
	\$1,243.57 FFEL unsubsidized; \$2,573.13 PELL; Student portion - \$108.26 PELL)
Finding	The institution did not always document attendance in at least one class for students who received Title IV HEOA funds and received all failing, incomplete, and withdraw grades, and improvements were needed over the institution's procedures for determining and returning Title IV HEOA funds to the applicable Federal lenders and programs for students who withdrew.
Criteria	34 CFR 668.21, Treatment of Federal Perkins, FSEOG, and Federal Pell Grant Program Funds if the Recipient Withdraws, Drops Out, or is Expelled Before His or Her First Day of Class; 682.201, Eligible Borrowers; 682.604(b)(2)(i), (d)(3), and (4)(i/ii), Processing the Borrower's Loan Proceeds; and 668.22, Treatment of Title IV Funds When a Student Withdraws
Condition	We tested 25 students withdrawn during the Fall 2009 or Spring 2010 terms who received Title IV HEOA funds, 13 official and 12 unofficial withdrawals. Our review of the institution's procedures for identifying students that did not attend at least one class and for determining and returning Title IV HEOA funds to applicable Federal lenders and programs disclosed the following:
	➢ For 1 of the 13 students tested who officially withdrew from the institution during the Fall 2009 term, the institution properly calculated and returned their portion of Title IV HEOA funds; however, the calculation indicated that the student also owed a return of Title IV HEOA funds totaling \$108.26 (PELL). The institution failed to notify the student within 30 days of withdrawal for the repayment owed and, as a result, the student had not repaid or made adequate repayment provisions with USED within 45 days of the date of such notification. As of August 18, 2010, the institution had not taken any action regarding the required notification.
	➢ For 2 of the 12 students tested who unofficially withdrew from the institution, the institution did not return funds totaling \$5,566.70 (\$1,750.00 FFEL subsidized; \$1,243.57 FFEL unsubsidized; \$2,573.13 PELL) because the institution used inaccurate dates of last attendance. One of the students was not identified as requiring a return of funds and the other student was not identified as a nonattender and their return was incorrectly calculated.
Cause	The institution relies on the instructors' timely and accurate input of the last date of attendance into the system; however, instructors did not always provide timely and accurate attendance information and may not be aware of the importance of the information they are required to provide.
Effect	The institution retained unearned Title IV HEOA funds that should have been returned to applicable Federal lenders and programs.
Recommendation	The institution should enhance its procedures to ensure the accurate and timely identification, calculation, and return of unearned Title IV HEOA funds to the applicable Federal lenders and programs and return the \$5,674.96 to the applicable Federal lenders and program. The institution should also perform a complete review of students' attendance to determine if additional returns of Title

	applicable Title IV HEOA lenders or programs.
PHCC Response and Corrective Action Plan	As stated in the audit report, the college relies on faculty to provide accurate last date of attendance information when submitting grade reports. The college provides training regarding the recording of the last date of attendance at each semester's faculty meeting. The three faculty members who erroneously recorded the last date of attendance for the students in question were adjunct faculty, two of whom were new to the College. We will continue to work with the academic deans to remind all faculty at the end of each term before grades are recorded of the importance of using the correct date of last attendance.
	All funds in question have been returned to the applicable Federal lenders and program. A complete review of students' attendance as related to official and unofficial withdrawals has also been completed.
Estimated Corrective Action Date	Corrective action has been completed.
PHCC Contact and Telephone Number	Ken Burdzinski, Vice President of Administration and Finance (727) 816-3412

IV HEOA funds are required and, if so, immediately remit the funds to the

Finding Number CFDA Number Program Title	FA 10-105 84.063 Student Financial Assistance Cluster (SFA) Federal Pell Grant Program (PELL)
Compliance Requirement	Special Tests and Provisions – Return of Title IV Higher Education Opportunity Act (HEOA) Funds – Official and Unofficial Withdrawals
State Educational Entity Finding Type	Polk State College (PSC) Noncompliance
Finding	Improvements were needed over the institution's procedures for determining and returning Title IV HEOA funds to applicable Federal programs for students who officially and unofficially withdrew.
Criteria	34 CFR 668.22, Treatment of Title IV Funds When a Student Withdraws
Condition	Our review of the institution's procedures for determining and returning Title IV HEOA funds to applicable Federal programs disclosed the following:
	For 3 of 5 students tested who officially withdrew from the institution during the Fall 2009 and Spring 2010 terms and received Title IV HEOA funds, the institution returned PELL funds totaling \$3,426.54, 15 to 91 days late.
	For 5 of 20 students tested who unofficially withdrew from the institution during the Fall 2009 and Spring 2010 terms and received Title IV HEOA funds, the institution returned PELL funds totaling \$2,654.64, 15 to 54 days late.
Cause	Institution staff indicated that the late returns were primarily the result of the increase in financial aid applications being processed by staff due to the significant growth in enrollment which resulted in the increased volume of students being served in the Financial Aid Office.
Effect	The institution retained unearned Title IV HEOA funds that should have been returned to the applicable Federal program.
Recommendation	The institution should enhance its procedures to ensure the timely return of unearned Title IV HEOA funds to the applicable Federal programs for students that officially or unofficially withdraw.
PSC Response and Corrective Action Plan	The College has reviewed and updated its procedures regarding the return of unearned Title IV HEOA funds to the applicable Federal programs for students that officially or unofficially withdraw to ensure that such returns are processed within Federal timelines.
Estimated Corrective Action Date	October 31, 2010
PSC Contact and Telephone Number	Peter S. Elliott, Vice President Administration /CFO (863) 297-1081

THIS PAGE INTENTIONALLY LEFT BLANK.

Finding Number CFDA Number Program Title Compliance Requirement State Educational Entity Federal Grant/Contract Number and Grant Year Finding Type	FA 10-106 Various Research and Development Cluster (R&D) Allowable Costs/Cost Principles – Cost Accounting Standards (CAS) Exemptions University of Central Florida (UCF) Various Noncompliance and Significant Deficiency
Finding	While the institution has developed policies and procedures to apply CAS exemptions to research and development (R&D) grants received it is unclear that the application of these policies demonstrates compliance with the intent and guidance provided by Office of Management and Budget (OMB) Circular A-21.
Criteria	OMB Circular A-21, Section F.6.b., Departmental Administration Expenses, and Exhibit C, Examples of "Major Project" Where Direct Charging of Administrative or Clerical Staff Salaries May Be Appropriate.
	OMB Circular A-21 states that salaries of administrative and clerical staff and items such as office supplies, postage, local telephone costs, and memberships should normally be treated as facilities and administrative (F&A) indirect costs. CAS exemptions are used to charge F&A costs as direct costs. The Circular also provides guidance for ""major projects" where direct charging of F&A costs may be appropriate.
Condition	For 4 of 5 grants reviewed, the institution charged CAS exemptions totaling \$209,310.33 (\$91,727.48 Administrative and Professional Salaries; \$110,098.84 University Support Personnel System Salaries; \$6,064.01 office supplies; \$1,420 membership dues) during the 2009-10 fiscal year. While the institution has developed policies and procedures to apply CAS exemptions to R&D grants received, it was not clear from the documentation provided that the CAS exemptions approved by the institution met the criteria for "major project" or "unlike circumstances" as contemplated by the United States Department of Health and Human Services (USDHHS), the cognizant agency.
	For grants for which CAS exemptions were used to charge F&A costs as direct costs, the institution used a CAS exemption request form, filed by the Principal Investigator (PI), to document how the "major project" or "unlike circumstances" criteria was met. Institutional procedures provided for a project-by-project evaluation of applications typically by contract managers in the Office of Research and Development before approval was granted. The CAS exemption form required the PI to select the appropriate categories that they believed made the project required an extensive amount of administrative and clerical support greater than the routine level provided by an academic department. Absent documentation of the routine level of support by the academic department, the institution had not demonstrated that the specific CAS exemption met the criteria as a "major project" or "unlike circumstances" as contemplated by OMB Circular A-21.
Cause	The institution believes that its policies and procedures adequately demonstrate that these grants met the CAS exemption requirements. The institution determines that such circumstances exist when a Federal grant, due to its size and nature, requires administrative or clerical services, or supplies, postage, local telephone, and membership costs that are well beyond the core of departmental support routinely provide for departmental activities; however, the core departmental support was not clearly documented.

Effect	When CAS exemptions used to charge costs to Federal grants do not clearly document that the CAS exemptions meet the criteria for a "major project" or "unlike circumstances" there is an increased risk that CAS exemptions claimed will not be in compliance with the intent and guidance provided by OMB Circular A-21.
Recommendation	The institution should seek guidance from the cognizant agency (USDHHS) as to whether the institution is using CAS exemptions that meet the criteria for a "major project" or "unlike circumstances" as contemplated by the cognizant agency. Until such guidance is obtained, the institution should limit the amount of CAS exemptions approved to reduce the risk that such costs will be disallowed and required to be returned. Additionally, the institution should enhance its procedures to maintain documentation that clearly demonstrates that the specific CAS exemption category is above the routine level of support for the related department and meets the criteria as a "major project" or "unlike circumstances."
UCF Response and Corrective Action Plan	We believe the university's CAS/Major Project Exemption guidelines (Footnote 1) correctly address the treatment of direct and F&A costs expended under major projects as outlined in OMB Circular A-21 and its Exhibit C. We also believe the university's Cost Accounting Standards Board Disclosure Statement (CASB DS 2) (Footnote 2) accurately describes the criteria for determining how costs are charged to federally sponsored agreements and the circumstances under which costs normally charged as F&A may be charged directly. The university's CAS/Major Project Exemption policy and procedure have been affirmed by the DHHS's Division of Cost Allocation opinion letter dated February 28, 2008. (Footnote 3).
	Based on the Recommendation the university will seek guidance from its cognizant audit agency (USDHHS) as to whether the university is using CAS exemptions that meet the criteria for a major project.
	Footnotes:
	1. CAS/Major Project Exemption Form, CAS/Major Project Exemption Guidance & Directive, and CAS/Major Project Exemption Job Code List.
	2. See Item No. 2.1.0 (pages II-5 & II-6) of the University of Central Florida's Cost Accounting Standards Board Disclosure Statement (CASB DS-2) dated July 1, 2005.
	3. Daryl W. Mayes, National Director, Division of Cost Allocation, opinion letter dated February 28, 2008.
Estimated Corrective Action Date	The CAS/Major Project Exemption guidance request will be sent to our cognizant audit agency (DHHS) on or before January 31, 2011.
UCF Contact and Telephone Number	Douglas Backman, Director, Office of Compliance Office of Research & Commercialization (407) 882-1168

Finding Number CFDA Number Program Title Compliance Requirement State Educational Entity Federal Grant/Contract Number and Grant Year Finding Type Prior Year Finding	FA 10-107 Various Research and Development Cluster (R&D) Allowable Costs/Cost Principles – Cost Accounting Standards (CAS) Exemptions Florida Atlantic University (FAU) Various
	Noncompliance and Significant Deficiency Report No. 2010-165, Finding No. FA 09-107
Finding	As previously reported, during the 2008-09 fiscal year, CAS exemptions totaling \$25,356 were charged to various grants, of which \$8,346 were questioned costs. During the 2009-10 fiscal year, CAS exemptions totaling approximately \$37,000 were charged to various grants. CAS exemptions are used to charge indirect costs as direct costs and are applied for "unlike circumstances" (i.e., the actual activities charged direct are not the same as the actual activities normally included in the institution's facilities and administrative cost pools, or if the same, the indirect activity costs are immaterial in amount). It is not clear whether the CAS exemptions used by the institution met the criteria for "unlike circumstances" (USDHHS), the cognizant agency. In August 2009, the institution requested that USDHHS review its policy and provide feedback on this compliance matter and is awaiting a response.
Criteria	OMB Circular A-21, Section F 6.b. Department Administration Expenses and Exhibit C, Examples of "Major Project" Where Direct Charging of Administrative or Clerical Staff Salaries May Be Appropriate.
Condition	In response to our prior audit finding, agency personnel stated that the institution's policies and procedures require that all CAS exemptions be evaluated on a project-by-project basis. Each evaluation includes a review of the request with justification, and the project budget, and the Research Accounting Office assesses whether the requested items are unlike and unusual. As recommended in our prior audit finding the institution, in August 2009, requested that USDHHS review its policy and provide feedback on whether it is in compliance with OMB Circular A-21.
Cause	Although the institution continues to follow the policies and procedures disclosed in its CAS Board Disclosure Statement (DS-2), clarification from the cognizant agency has not been obtained to define "unlike circumstances."
Effect	Federal funds may have been overcharged for goods and services that were charged 100 percent as direct costs instead of being charged at the lesser indirect cost rate. If it is determined by USDHHS that any CAS exemptions are disallowed, the institution may be required to return disallowed costs.
Recommendation	We recommend that the institution continue to seek guidance from the cognizant agency (USDHHS) and the USDHHS Division of Cost Allocation as to whether the institution is using CAS exemptions that meet the criteria for "unlike circumstances" as contemplated by the cognizant agency. Until such guidance is obtained, the institution should limit the amount of CAS exemptions approved to reduce the risk that such costs will be disallowed and required to be returned.
FAU Response and Corrective Action Plan	Florida Atlantic University has put into effect policies and procedures to evaluate all CAS-502 requests. FAU requested in August 2009 that USDHHS provided feedback and review of the procedures put into place to determine if the expenditures are in compliance with OMB Circular A-21. No feedback has been received to date. Each request is reviewed on a case-by-case basis. If an assessment of the justification, budget narrative, and project scope suggest that

the requested items are considered unlike and unusual, the CAS 502 request is approved. FAU's policies and procedures are strictly enforced. The Division of Sponsored Research feels that the questioned expenditures are appropriate and therefore were approved

Estimated Corrective Action Date

FAU Contact and Telephone Number October 31, 2010

Edwin Bemmel, Director of Research Accounting (561) 297-2606

Finding Number CFDA Number Program Title Compliance Requirement State Educational Entity Federal Grant/Contract Number and Grant Year Finding Type Prior Year Finding	FA 10-108 Various Research and Development Cluster (R&D) Allowable Costs/Cost Principles – Cost Accounting Standards (CAS) Exemptions Florida State University (FSU) Various Noncompliance and Significant Deficiency Report No. 2010-165, Finding No. FA 09-108
Finding Criteria	While the institution has developed policies and procedures to apply CAS exemptions to R&D grants received, it is unclear that the application of these policies demonstrated compliance with the intent and guidance provided by the Office of Management and Budget (OMB) Circular A-21. Also, for grants tested, we noted instances in which facilities and administrative (F&A) costs charged directly to grants were not supported by approved CAS exemption forms. OMB Circular A-21, Section F.6.b., <i>Departmental Administration Expenditures,</i> and Exhibit C, <i>Examples of "Major Project" Where Direct Charging of Administrative or Clerical Staff Salaries May Be Appropriate.</i>
	OMB Circular A-21 states that salaries of administrative and clerical staff and items such as office supplies, postage, local telephone costs, and memberships should normally be treated as F&A indirect costs. CAS exemptions are used to charge F&A costs as direct costs. The Circular also provides guidance for "major projects" where direct charging of F&A costs may be appropriate.
Condition	During the 2009-10 fiscal year, the institution applied CAS exemptions to various grants. For grants for which CAS exemptions were used to charge F&A costs as direct costs, the institution used a CAS exemption form, filed by the Principal Investigator (PI), to document that the "major project" or "unlike circumstances" criteria as contemplated by OMB Circular A-21 were met. The CAS exemption form required the PI to provide an explanation as to why the project required an extensive amount of administrative and/or clerical support and goods and services significantly greater than the routine level provided by an academic department. Although recommended in report No. 2010-165, finding No. FA 09-108, the institution had not revised its policies and procedures to provide sufficient documentation of the methodology used to determine and evidence that directly charged F&A costs are above the routine level of support provided by a related academic department and meet the criteria as a "major project" or "unlike circumstances."
	We selected 21 grants with expenditures totaling \$42,566,661, which appeared to contain F&A costs charged as direct for items such as postage, copying, and office supplies, to determine if CAS exemptions had been requested and granted. Nine of the 21 grants with expenditures totaling \$30,242,852 had approved CAS exemption requests, while 12 of the 21 grants with expenditures totaling \$12,323,808 did not have CAS exemption requests on file. We selected three of the grants with no approved CAS exemptions and four with approved CAS exemptions to further review.
	For the three grants with no approved CAS exemptions, we noted the following instances in which F&A costs were charged for which there was no approved CAS exemption form or other documentation evidencing that these costs complied with the OMB Circular A-21 guidance and the institution's procedures:
	One grant charged costs for office supplies and other supplies totaling \$197.58 and \$275.49, respectively. According to the institution's policies, F&A costs less than \$1,000 are not reviewed while a project is open. Upon

project close-out, costs for office supplies and postage are to be reviewed. Although this project closed in September 2009, these costs were not identified by the institution as unallowed costs as of the time of our audit inquiry.

Another grant charged costs totaling \$39,426.95 for printing and publications, of which \$6,000 was budgeted for copying.

For three of the four grants with approved CAS exemptions, the approved CAS exemptions did not cover all F&A costs charged as direct to the grants, as follows:

- One grant included \$513.33 in office supplies that should have been supported by an approved CAS exemption form to be allowed as a direct cost, but was not.
- The other two grants included printing costs of \$6,185.69 and \$522.50, respectively, that appeared to be other than publication costs and, therefore, should have been supported by an approved CAS exemption form to be allowed as a direct cost, but were not.

Institution personnel indicated that these grants are still open and would be subject to review of disallowed costs at project close-out. However, it is not apparent why costs would be charged to a grant and then removed after close-out when the determination could be made at the time of the original charges.

Cause The institution's policies and procedures are not adequate to identify all grants with directly charged F&A costs that require approved CAS exemption forms and do not provide sufficient documentation of the methodology used to determine and evidence that directly charged F&A costs are above the routine level of support provided by a related academic department and meet the criteria as a "major project" or "unlike circumstances".

Effect When F&A costs charged directly to Federal grants have not been approved as CAS exemptions in accordance with the institution's policies and procedures, unallowed costs may be charged to grants. In addition, when approved CAS exemptions used to charge F&A costs directly to Federal grants do not clearly document that the CAS exemptions meet the criteria for a "major project" or "unlike circumstances" there is an increased risk that CAS exemptions claimed will not be in compliance with the intent and guidance provided by OMB Circular A-21.

Recommendation The institution should enhance its procedures to identify all directly charged F&A costs that require CAS exemptions and ensure that all such costs are supported by approved CAS exemption forms. In addition, the institution should continue its efforts to enhance its procedures to maintain documentation that clearly demonstrates that the specific CAS exemption category is above the routine level of support provided by a related academic department and meets the criteria as a "major project" or "unlike circumstances."

 FSU Response and Corrective Action Plan
 RESPONSE

 The report notes two instances in which F&A costs were direct charged for which there were no approved CAS exemption forms or other documentation evidencing that these costs complied with the OMB Circular A-21 guidance or FSU's procedures.

In the first instance, the grant in question is an award for \$300,000 with an end date of 9/30/09 and indirect cost rate of 10%. We agree with the finding that the \$197.58 charged for 'office supplies' is an unallowable cost. It is our normal practice during preparation of final financial reports to review charges for office supplies and postage to ensure they are appropriate and allowable. As a result of an oversight in this instance these charges were not identified

as unallowable. We have removed these costs from the award and are working with the agency to refund these costs.

We disagree that the \$275.49 charged for "tote bags" under FSU's accounting code titled 'other supplies' is subject to the CAS exemption rule. These are costs normally treated as direct costs pursuant to OMB Circular A-21, Section J.31. Material and supplies costs. The "tote bags" were used in distributing educational materials as required by the project. The PI's response to our inquiry regarding this finding was: "... the tote bags in question are the bags we purchased to put Kindergarten, first, and second grade Florida Assessments for Instruction in Reading(FAIR) test materials in for teachers to use during the Implementation Study in 25 Florida schools. We could have boxed the test materials by grade and by teacher but tote bags were cheaper and durable." These items are not routine office supplies or costs defined in OMB Circular A-21, Section F.6.b., as costs that should normally be treated as F&A costs. Therefore no CAS exemption is required for this expense.

In the second instance, the grant in guestion is a multiyear award for \geq \$1,387,041 with an end date of 6/30/11, and an indirect cost rate of 26%. The report notes the ". . .grant was charged costs totaling \$39,426.95 for printing and publications (our review of the records show this amount to be \$38,884.05 in FY 2010), of which \$6,000 was budgeted for copying." Actually, the proposed budget for this grant included \$22,000 for publication costs described in the budget justification as photocopies and printing. We disagree that these charges are subject to the CAS exemption rules. These are costs normally treated as direct costs pursuant to OMB Circular A-21, Section J.39. Publication and printing costs. Photocopying and printing are not costs identified in OMB Circular A-21, Section F.6.b., as costs that should normally be treated as F&A costs. Therefore no CAS exemption is required for these expenditures. While the expenditures for publication costs exceeded those in the proposed budget, FSU has the authority to re-budget as needed to achieve the grant objectives under the agency's expanded authorities regulations.

The report notes three instances in which grants had approved CAS exemptions but the exemptions did not cover all F&A costs charged as direct costs to the grants.

- In the first instance, the grant in question is a multiyear award for \$1,937,470 with an end date of 6/30/11 and an indirect cost rate of 46%. Costs for fiscal year 2010 of \$513.33 charged for 'office supplies' are questioned. FSU agrees with the report that these costs are unallowable and the charges are being removed from the grant. As is FSU's procedure, purchases for items under \$1,000 do not get reviewed for allowability by the central office (Sponsored Research Accounting Services (SRAS)) at the time of the procurement. However, it is SRAS's practice to review for unallowable expenses prior to preparation of a final invoice or final financial report. This practice was implemented to mitigate the extensive time and effort that would be required to do a real time review of such a voluminous quantity of low value expenditures.
- In the second and third instances, the audit report questions printing costs of \$6,185.69 and \$522.50 respectively because as noted the charges ". . . appeared to be other than publication costs and therefore should have been supported by an approved CAS exemption form to be allowed as direct costs, but were not."
 - The grant in question with the printing charges of \$6,185.69 is an award for \$1,798,810 with an end date of 11/4/10 and indirect cost rate of 5%. As noted previously, costs for printing services are costs that can be direct charged pursuant to OMB Circular A-21, Section J 39. Publication

and printing costs and therefore do not require a CAS exemption form. In this particular instance, the costs were needed to accomplish the grant's scope of work. The cognizant FSU department provided the following detail explanation of the costs and their direct relevance to the grant object: "These items are testing materials (test forms for the students), manuals and training materials (coaches and teachers) as part of the Linking study (MetaMetrics) for new mazes and new reading comprehension items for FAIR in Hillsborough the last week in January and first week in February 2010. We were in 18 elementary, middle, and high schools as requested [by the sponsor.] These expenses are not for the project personnel or office expenses. They were essential materials to conduct the assessment project and finish it successfully in accordance [with the grant requirements]".

The grant in question with printing charges of \$522.50 is a multiyear award for \$2,381,530.07 with an end date of 12/31/09 and an indirect cost of 5%. Again, as noted previously, costs for printing services are costs that can be direct charged pursuant to OMB Circular A-21, Section J 39. Publication and printing costs, and therefore do not require a CAS exemption form. The publication was needed to accomplish the grant's scope of work. The following is a detail explanation of the costs in question from the cognizant FSU department: "The item ...is the Florida Education Directories. We need the update contact information listed in there, like schools, principal name, phone number, and address to maintain communication with the schools regarding the PMRN (Progress Monitoring and Reporting Network)."

CORRECTIVE ACTION PLAN:

As stated above, FSU agrees with two findings of unallowable costs in the amounts of \$197.58 and \$513.33 totaling \$710.91 which is a relatively minor amount of the total costs subjected to audit. Accordingly, with such findings FSU does not think modifications or changes to its current policy and procedures for the processing of CAS exemptions under the guidelines of OMB Circular A-21 are warranted at this time. As stated in our response to the prior year finding No. FA 09-108, FSU believes its current policy is consistent with the federal rules governing such costs and that our procedures ensure that adequate documentation for the approvals are in project files for which an exception is approved for the direct charging of costs normally treated as F&A costs.

FSU is currently undergoing an audit by the Department of Health & Human Services (DHHS). This audit is to determine if any F&A costs may have been direct charged inappropriately per OMB Circular A-21. Should any systemic deficiency in FSU's procedures be identified as a result of this audit, we will take immediate action to enhance our processes.

As a final note, FSU will continue its efforts to ensure that ample training opportunities are available for faculty and staff to learn and understand the rules and regulations governing expenditures under federal grants.

N/A and Ongoing

Estimated Corrective Action Date

FSU Contact and Telephone Number

Auditor's Remarks

Ms. Olivia Pope, Vice President of Research and Development (850) 644-8664

The institution, in its response, disagrees that the \$275.49 charged to its accounting system under the category of "other supplies" is subject to the CAS exemption rule, asserting that this cost is considered a direct cost pursuant to OMB Circular A-21, Section J.31, and is not routine office supplies or other costs defined in OMB Circular A-21, Section F.6.b., as costs that should normally be treated as F&A costs. The institution, in its response, also indicates that certain other costs we questioned are publication and printing costs allowed by OMB

Circular A-21 and, therefore do not require a CAS exemption form. We agree that there are circumstances under which these costs would be allowable as direct charges to the grants; however, the point of our finding is that the institution, in these instances, did not adequately document through the use of CAS exemption forms or other documentation that such costs met those circumstances. While we recognize there may be reasonable disagreements about the application of the CAS exemption rule under OMB Circular A-21, we continue to believe that the institution could improve its procedures to identify all directly charged F&A costs that require CAS exemptions and ensure that all such costs are supported by approved CAS exemptions forms.

Finding Number CFDA Number Program Title Compliance Requirement State Educational Entity	FA 10-109 Various Research and Development Cluster (R&D) Allowable Costs/Cost Principles – Cost Accounting Standards (CAS) Exemptions University of Florida (UF)
Federal Grant/Contract Number and Grant Year	Various
Finding Type	Noncompliance and Significant Deficiency
Prior Year Finding	Report No. 2010-165, Finding No. FA 09-109
Finding	While the institution has developed policies and procedures to apply CAS exemptions to R&D grants received, the application of those policies may not, in all instances, demonstrate compliance with the intent and guidance provided by the Office of Management and Budget (OMB) <i>Circular A-21</i> .
Criteria	OMB Circular A-21, Section F.6.b, Departmental Administration Expenses, and Exhibit C, Examples of "Major Project" Where Direct Charging of Administrative and Clerical Staff Salaries May Be Appropriate
	OMB <i>Circular A-21</i> states that salaries of administrative and clerical staff and items such as office supplies, postage, local telephone costs, and memberships should normally be treated as facilities and administrative (F&A) indirect costs. CAS exemptions are used to charge F&A costs as direct costs and are to be applied when "major project" or "unlike circumstances" criteria have been met.
Condition	During the 2009-10 fiscal year, the institution approved CAS exemptions totaling \$6,345,455, consisting of \$5,432,480 in payroll charges to 143 Federal grant accounts and \$912,975 in non-payroll charges to 245 Federal grant accounts.
	In our report No. 2010-165, finding No. FA 09-109, we noted that it was unclear whether the institution's application of its policies to apply CAS exemptions demonstrated compliance with the intent and guidance provided by OMB <i>Circular A-21</i> . In June 2009, the U.S. Department of Health and Human Services (USDHHS), Office of Inspector General (OIG), Office of Audit Services was engaged to perform an audit to determine whether the institution's claims for reimbursement of F&A costs charged as direct costs to grants, contracts, and other agreements with USDHHS components were made in accordance with applicable Federal regulations. In response to our inquiry on November 15, 2010, institution management informed us that completion of the audit is currently pending. Accordingly, the institution had not implemented new processes or procedures as of June 30, 2010.
Cause	The institution believes it met the CAS exemption requirements based on its policies and procedures. The institution determines that such circumstances exist when a Federal grant, due to its size and nature, requires administrative or clerical services, or supplies, postage or telecommunication costs that are well beyond the core of departmental support routinely provided for departmental activities. However, the above-mentioned criteria do not imply that the direct charging of F&A costs would always be appropriate even in those instances in which "major project" or "unlike circumstances" criteria were documented by the institution.
Effect	When approved CAS exemptions used to charge F&A costs directly to Federal grants do not clearly document that the CAS exemptions meet the criteria for a "major project" or "unlike circumstances", there is an increased risk that CAS exemptions claimed will not be in compliance with the intent and guidance provided by OMB <i>Circular A-21</i> . If USDHHS determines that the institution has inappropriately claimed reimbursement for F&A costs charged as direct costs,

the institution may be required to return the disallowed costs.

Recommendation Pending resolution of the USDHHS audit, the institution may want to consider limiting its use of CAS exemptions until clear guidance is obtained.

UF Response and Corrective Action Plan The University believes it has appropriate policies and procedures in place to ensure that CAS exemptions meet the criteria for "unlike circumstances" as contemplated by the cognizant agency. External auditors did not identify any specific questioned CAS exemption. The University notes that the total CAS exemptions represent less than one percent of the total annual awards, indicating prudent use of the CAS exemption process.

Estimated Corrective The University acknowledges that resolution of the USDHHS audit is pending, but believes that no corrective action necessary.

UF Contact and Telephone Number Thomas E. Walsh, PhD, Director of Sponsored Research and Compliance (352) 392-1005

Finding Number CFDA Number Program Title Compliance Requirement State Educational Entity Federal Grant/Contract Number and Grant Year Finding Type	FA 10-110 Various Research and Development Cluster (R&D) Allowable Costs/Costs Principles – Cost Accounting Standards (CAS) Exemptions University of South Florida (USF) Various Noncompliance and Significant Deficiency
Finding	While the institution has developed policies and procedures to apply CAS exemptions to research and development (R&D) grants received it is unclear that the application of these policies demonstrates compliance with the intent and guidance provided by Office of Management and Budget (OMB) Circular A-21.
Criteria	 OMB Circular A-21, Section F.6.b., Departmental Administration Expenses, and Exhibit C, Examples of "Major Project" Where Direct Charging of Administrative or Clerical Staff Salaries May Be Appropriate. OMB Circular A-21 states that salaries of administrative and clerical staff and items such as office supplies, postage, local telephone costs, and memberships should normally be treated as facilities and administrative (F&A) indirect costs.
Condition	CAS exemptions are used to charge F&A costs as direct costs. The Circular also provides guidance for ""major projects" where direct charging of F&A costs may be appropriate. During the 2009-10 fiscal year, the institution applied CAS exemptions totaling \$7,847,909.69, which consisted of \$1,921,541.73 charged to 61 grant accounts for salaries and benefits and \$5,926,367.96 charged to 482 grant accounts for other expenditures.
	For grants for which CAS exemptions were used to charge F&A costs as direct costs, the institution used a Cost Accounting Standards Exception Form (form), filed by the Principal Investigator (PI), to document that "major project" or "unlike circumstances" criteria was met. The form required the PI to provide an explanation as to why the project required an extensive amount of administrative or clerical support and goods and services significantly greater than the routine level provided by a department.
	Our review included five grants that had approved CAS exception forms. CAS exemptions charged during the 2009-10 fiscal year for these grants totaled \$48,833.27. For these grants, it was not clear from the documentation provided that the actual activities directly charged were unlike activities normally included in the institution's F&A cost pools, or if similar, the indirect activity costs were immaterial in amount. Absent documentation of the routine level of support by the related departments, the institution had not demonstrated that the specific CAS exemptions for these grants met the criteria as a "major project" or "unlike circumstances" as contemplated by the United States Department of Health and Human Services (USDHHS), the cognizant agency, and the guidance provided by OMB Circular A-21.
Cause	The institution believes it met the CAS exemption requirements based on its policies and procedures. The institution determines that such circumstances exist when a Federal grant, due to its size and nature, requires administrative or clerical services, or supplies, postage or telecommunications costs that are well beyond the core of departmental support routinely provided for departmental activities. The existence of "unlike circumstances" is evaluated on a project-by-project basis; however, without a methodology for determining what constitutes a "major project" or "unlike circumstances" there is no consistently

	applied process to make those determinations.
Effect	When CAS exemptions used to charge costs to Federal grants do not clearly document that the CAS exemptions meet the criteria for a "major project" or "unlike circumstances" there is an increased risk that CAS exemptions claimed will not be in compliance with the intent and guidance provided by Office of Management and Budget (OMB) Circular A-21.
Recommendation	The institution should seek guidance from the cognizant agency (USDHHS) as to whether the institution is using CAS exemptions that meet the criteria for a "major project" or "unlike circumstances" as contemplated by the cognizant agency. Until such guidance is obtained, the institution should limit the amount of CAS exemptions approved to reduce the risk that such costs will be disallowed and required to be returned. Additionally, the institution should enhance its procedures to maintain documentation that clearly demonstrates that the specific CAS exemption category is above the routine level of support for the related department and meets the criteria as a "major project" or "unlike circumstances."
USF Response and Corrective Action Plan	USF has Cost Accounting Standards Procedures (CAS) in place, which include a CAS Exemption Form that is completed by the Principal Investigator (PI) to request an exception to the policies. Clarification of the policies have been made to establish a baseline and/or threshold for what constitutes a "major project" and/or "unlike circumstance" in respect to the circumstances that exist within the PI's department and supporting documentation to that effect will be required for modifications and new awards.
Estimated Corrective Action Date	December 1, 2010
USF Contact and Telephone Number	Pearl Bigfeather, Vice President of Research (813) 974-5555

Finding Number CFDA Number Program Title Compliance Requirement State Educational Entity Federal Grant/Contract Number and Grant Year Finding Type Prior Year Finding	FA 10-111 Various Research and Development Cluster (R&D) Allowable Costs/Cost Principles – Cost Transfers and Time-and-Effort University of Florida (UF) Various
	Noncompliance and Significant Deficiency Report No. 2010-165, Findings Nos. FA 09-110 and FA 09-115
Finding	The institution utilized cost transfers in the form of retroactive salary adjustments (retros) to move salary expenditures among grants, from non-Federal to Federal and between Federal grants. These retros were not always timely completed (within 90 days) or supported by adequate documentation. Additionally, retros made subsequent to employees' after-the-fact time-and-effort certifications resulted in certifications, and related effort reports, that did not always reflect actual time charged to grants.
Criteria	Office of Management and Budget <i>Circular A-21</i> , Sections C.4.b, <i>Basic Considerations, Allocable Costs</i> , and J.10c(2), <i>Compensation for Personal Services</i> ; U.S. Department of Health and Human Services <i>Grants Policy Statement</i> , Part II-43, <i>Cost Transfers, Overruns, and Accelerated and Delayed Expenditures</i> ; and the institution's directives and procedures.
Condition	As noted in our report No. 2010-165, findings Nos. FA 09-110 and FA 09-115, the institution did not always timely complete cost transfers and did not have a methodology to correct time-and-effort reports for cost transfers made after time-and-effort reporting was closed. During our current audit, we were advised by institution personnel that the final resolution of the U.S. Department of Health and Human Services (USDHHS), Office of Inspector General (OIG), Office of Audit Services audit was pending. On March 30, 2010, the institution's CFO announced the creation of a task force devoted to improving the accuracy and efficiency of time-and-effort reporting and grant accounting from award notification to closeout. The CFO announced, on June 10, 2010, that opportunities to improve and simplify certain sponsored research business processes, including time-and-effort reporting and cost transfers, have been identified. According to institution personnel, the institution, in July 2010, began requiring the completion of cost transfer forms for retros involving salary transfers to certain grant funds. Accordingly, the institution had not implemented new processes or procedures as of June 30, 2010.
	The audit by USDHHS OIG to determine the reliability of the institution's time-and-effort reporting system for grants and contracts, and to determine the amount of unsupported salaries and wages charged to USDHHS grants, is pending completion. The audit was temporarily suspended on August 12, 2010, and per our November 15, 2010, inquiry, institution management does not know when the audit will resume.
Cause	Controls were not adequate to ensure that all retros were timely completed (within 90 days) and adequately supported.
Effect	When time-and-effort reports do not agree with costs charged to Federal grants, costs may be disallowed and the institution may be required to repay those costs.
Recommendation	The institution should continue its efforts to improve controls over cost transfers and time-and-effort reporting.

UF Response and Corrective Action Plan	Effective July 1, 2010, the University implemented a cost transfer process that requires completion of cost transfer forms to ensure that all salary transfers are adequately documented including related time-and-effort reports.
Estimated Corrective Action Date	July 1, 2010
UF Contact and Telephone Number	Brad Staats, Assistant Vice President for Contracts and Grants (352) 273-3136

Finding Number CFDA Number	FA 10-112 47.050 and 93.866
Program Title	Research and Development Cluster (R&D) Geosciences (47.050) Aging Research (93.866)
Compliance Requirement	Allowable Costs/Cost Principles – Cost Transfers
State Educational Entity	University of South Florida (USF)
Federal Grant/Contract	CFDA No. 47.050
Number and Grant Year	OCE-741705, August 15, 2007 – July 31, 2011
	CFDA No. 93.866
	45P50AG025711-04, April 1, 2008 – March 31, 2009
Finding Type	Noncompliance and Significant Deficiency
Finding	The institution utilized cost transfers (retroactive salary adjustments (RET)) to transfer payroll (salary and benefits) and other expenditures from non-Federal sources to Federal grants. These transfers were not completed timely (within 90 days).
Criteria	Office of Management and Budget (OMB) Circular A-21, Section C.4.b., <i>Basic Considerations, Allocable Costs</i> and United States Department of Health and Human Services (USDHHS) Grants Policy Statement, Part II-43, <i>Cost Transfers, Overruns, and Accelerated and Delayed Expenditures</i>
Condition	For two of four grants tested, we noted the following:
	On January 26, 2010, a cost transfer for equipment charges totaling \$20,085 was originally made from non-Federal sources to Federal grant No. OCE-741705, on August 11, 2009. The institution discovered the incorrect charge on October 16, 2009, and the transfer was made 102 days after the date of discovery, which was 168 days after the original charge was made.
	On August 26, 2009, payroll charges totaling \$28,593.37 (\$22,939.58 salary and \$5,653.79 benefits) related to one employee for payroll periods from December 11, 2008, through April 2, 2009, were transferred from non-Federal sources to Federal grant No. 45P50AG025711-04. The institution discovered the incorrect charges on May 15, 2009, and the transfer was made 103 days after the date of discovery, which was 146 to 258 days after the original charges were made.
Cause	Controls over the processing of cost transfers were not adequate to ensure that these transfers were completed timely (within 90 days).
Effect	Untimely transfers raise questions about the propriety of the transfers themselves and the overall reliability of the institution's internal controls.
Recommendation	The institution should strengthen its procedures for approving transfers of expenditures into grants to ensure that costs are charged to the appropriate grant and that transfers are completed timely. As recommended in the USDHHS Grants Policy Statement, the reasons for transfers are generally to correct bookkeeping or clerical errors and, as a sound business practice, such transfers should generally be completed no later than 90 days following the occurrence of the error.
USF Response and Corrective Action Plan	USF has procedures to ensure that Federal grant cost expenditure transfers are monitored for proper approval and compliance with the cost principals prescribed in OMB Circular A-21. USF continually promotes compliance with federal, state and sponsor regulations through the regular issuance of Clarification or Change in Procedure (CCHIP) guidance. During fiscal year 2005-06, we issued a CCHIP

that provided guidance on the Timeline for Processing Cost Transfers on Sponsored Projects, which has since been revised and reissued.

Estimated Corrective Action Date July 1, 2010

USF Contact and Telephone Number Linda Peterson, Controller (813) 974-6061

THIS PAGE INTENTIONALLY LEFT BLANK.

Acronyms and abbreviations used in the State's Schedule of Expenditures of Federal Awards include the following:

CITRUS	Florida Department of Citrus
COURTS	State Courts System
FAHCA	Florida Agency for Health Care Administration
FAPD	Florida Agency for Person with Disabilities
FAWI	Florida Agency for Workforce Innovation
FDACS	Florida Department of Agriculture and Consumer Services
FDCA	Florida Department of Community Affairs
FDCFS	Florida Department of Children and Family Services
FDEP	Florida Department of Environmental Protection
FDFS	Florida Department of Financial Services
FDHSMV	Florida Department of Highway Safety and Motor Vehicles
FDJJ	Florida Department of Juvenile Justice
FDLA	Florida Department of Legal Affairs
FDLE	Florida Department of Law Enforcement
FDMA	Florida Department of Military Affairs
FDMS	Florida Department of Management Services
FDOC	Florida Department of Corrections
FDOE	Florida Department of Education
FDOEA	Florida Department of Elder Affairs
FDOH	Florida Department of Health (Includes County Health Departments)
FDOR	Florida Department of Revenue
FDOS	Florida Department of State
FDOT	Florida Department of Transportation
FDVA	Florida Department of Veterans' Affairs
FEOG	Florida Executive Office of the Governor (1)
FFWCC	Florida Fish and Wildlife Conservation Commission
FPC	Florida Parole Commission
FSDB	Florida School for the Deaf and the Blind
JAC	Justice Administrative Commission
SU	State Universities
SCC	State Community Colleges and Florida Colleges

(1) Includes amounts reported for Volunteer Florida

THIS PAGE INTENTIONALLY LEFT BLANK.

STATE OF FLORIDA

SCHEDULE OF EXPENDITURES OF FEDERAL AWARDS

FOR FISCAL YEAR ENDED JUNE 30, 2010

FEDERAL AWARDING AGENCY / PROGRAM NAME	ADMINISTERING AGENCY	CFDA #	2009-2010 EXPENDITURES	2009-2010 TRANSFERS TO SUBRECIPIENTS
Office of National Drug Control Policy				
Direct Programs - Not Clustered				
Other Federal Awards	FDLE	07.UNK	71,870	
Subtotal - Direct Programs - Not Clustered		-	\$71,870	
Indirect Programs - Not Clustered		-	. ,	
Other Federal Awards	FDLE	07.UNK	138,733	
Subtotal - Indirect Programs - Not Clustered		-	\$138,733	
Subtotal - Office of National Drug Control Policy			\$210,603	
U. S. Department of Agriculture		_	· · ·	
Direct Programs - Clustered				
Child Nutrition Cluster:				
School Breakfast Program (1)	FDOE/ FSDB	10.553	154,778,661	154,684,955
National School Lunch Program (1)	FDACS/ FDJJ/ FDOC/ FDOE/ FDOEA/ FSDB/ SU	10.555	626,667,381	561,002,852
Special Milk Program for Children	FDOE	10.556	33,231	33,231
Summer Food Service Program for Children	FDOE/ SCC/ SU	10.559	25,052,764	24,188,066
Emergency Food Assistance Cluster:	55400	40 500	0.005.404	
ARRA - Emergency Food Assistance Program (Administrative Costs)	FDACS	10.568	2,695,431	
Emergency Food Assistance Program (Administrative Costs)	FDACS FDACS	10.568 10.569	3,955,049	
Emergency Food Assistance Program (Food Commodities) (1) ARRA - Emergency Food Assistance Program (Food Commodities) (1)	FDACS	10.569	31,513,668 4,186,453	
Research & Development Cluster:	T DAGS	10.505	4,100,433	
Agricultural Research Basic and Applied Research	SU	10.001	2,444,137	53,869
Plant and Animal Disease, Pest Control, and Animal Care	SU	10.025	599,835	
Specialty Crop Block Grant Program - Farm Bill	SU	10.170	174,486	
Grants for Agricultural Research, Special Research Grants	SU	10.200	9,582,850	1,418,944
Cooperative Forestry Research	SU	10.202	235,417	
Payments to Agricultural Experiment Stations Under the Hatch Act	SU	10.203	4,425,499	
Payments to 1890 Land-Grant Colleges and Tuskegee University	SU	10.205	674,251	
Grants for Agricultural Research Competitive Research Grants	SU	10.206	3,432,275	308,960
Food and Agricultural Sciences National Needs Graduate Fellowship Grants	SU	10.210	82,751	
1890 Institution Capacity Building Grants	SU	10.216	382,693	
Higher Education Multicultural Scholars Program	SU	10.220	37,031	
Hispanic Serving Institutions Education Grants	SU	10.223	57,279	
Agricultural and Rural Economic Research	SU	10.250	18,181	
Consumer Data Initiative (CDI)	SU	10.256	7,036	
Integrated Programs	SU	10.303	574,032	116,225
International Science and Education Grants	SU	10.305	38,200	
Organic Agriculture Research and Extension Initiative	SU	10.307	43,707	15,289
Specialty Crop Research Initiative	SU	10.309	533,154	12,693
Agriculture and Food Research Initiative (AFRI)	SU	10.310	467,305	
Biomass Research and Development Initiative Competitive Grants Program (BRDI)	SU	10.312	472,069	167,891
Outreach and Assistance for Socially Disadvantaged Farmers and Ranchers	SU	10.443	26,942	
Crop Insurance	SU	10.450	125,363	
Partnership Agreements to Develop Non-Insurance Risk Management Tools for Producers (Farmers)	SU	10.456	244,153	
Food Safety Cooperative Agreements	SU	10.479	110,469	
Cooperative Extension Service	SU	10.500	2,310,160	
State Administrative Expenses for Child Nutrition	SU	10.560	31,524	
Forestry Research	SU	10.652	294,831	
Cooperative Forestry Assistance	SU	10.664	56,894	
Urban and Community Forestry Program	SU	10.675	36,708	
Forest Health Protection	SU	10.680	41,154	
ARRA - Recovery Act of 2009: Wildland Fire Management	SU	10.688	207	

FEDERAL AWARDING AGENCY / PROGRAM NAME	ADMINISTERING AGENCY	CFDA #	2009-2010 EXPENDITURES	2009-2010 TRANSFERS TO SUBRECIPIENTS
Scientific Cooperation and Research	SU	10.961	33,749	
Other Federal Awards	SU	10.UNK	1,137,883	147,068
Schools and Roads Cluster:				
Schools and Roads - Grants to States	FDFS	10.665	2,930,424	
SNAP Cluster:				
Supplemental Nutrition Assistance Program (1)	FDCFS/ SU	10.551	4,131,960,390	
ARRA - State Administrative Matching Grants for the Supplemental Nutrition Assistance Program	FDCFS	10.561	15,481,974	
State Administrative Matching Grants for the Supplemental Nutrition Assistance Program	FAWI/ FDCFS/ FDLE/ FDOE	10.561	93,937,107	6,810,257
Subtotal - Direct Programs - Clustered		_	\$5,121,924,758	\$748,960,300
Direct Programs - Not Clustered				
Agricultural Research Basic and Applied Research	SCC/ SU	10.001	66,921	
Plant and Animal Disease, Pest Control, and Animal Care	FDACS/ FFWCC/ SU	10.025	12,637,585	
Wildlife Services	FFWCC	10.028	61,470	
Wetlands Reserve Program	FDACS	10.072	6,326	
Aquaculture Grants Program (AGP)	FDACS	10.086	351,745	
Federal-State Marketing Improvement Program	FDACS	10.156	1,935	
Market Protection and Promotion	FDACS	10.163	1,811,137	
Specialty Crop Block Grant Program	FDACS	10.169	177,683	
Specialty Crop Block Grant Program - Farm Bill	FDACS	10.170	618,079	
Grants for Agricultural Research, Special Research Grants	SU	10.200	707,805	
Payments to 1890 Land-Grant Colleges and Tuskegee University	SU	10.205	598,810	
Food and Agricultural Sciences National Needs Graduate Fellowship Grants	SU	10.210	121,636	
Sustainable Agriculture Research and Education	SU	10.215	5,059	
1890 Institution Capacity Building Grants	SU	10.216	305,686	
Higher Education Challenge Grants	SU	10.217	438,754	62,533
Higher Education Multicultural Scholars Program	SU	10.220	61,982	02,000
Hispanic Serving Institutions Education Grants	SCC	10.223	9,710	
Community Food Projects	SU	10.225	558,706	
Secondary and Two-Year Postsecondary Agriculture Education Challenge	SCC	10.225	17,491	
Grants	500	10.220	17,431	
Integrated Programs	FDACS/ SU	10.303	439,755	31,094
Homeland Security Agricultural	FDACS/ SU	10.304	824,045	444,113
International Science and Education Grants	SU	10.305	26,779	
Specialty Crop Research Initiative	SU	10.309	44,160	2,188
Agriculture and Food Research Initiative (AFRI)	SU	10.310	26,653	
Beginning Farmer and Rancher Development Program	SU	10.311	32,001	3,766
State Mediation Grants	SU	10.435	9,387	
Outreach and Assistance for Socially Disadvantaged Farmers and Ranchers	SU	10.443	63,647	
Crop Insurance	SU	10.450	1,105	
Commodity Partnerships for Small Agricultural Risk Management Education Sessions	SU	10.459	9,900	
Cooperative Extension Service	SU	10.500	3,936,721	13,388
Special Supplemental Nutrition Program for Women, Infants, and Children (1)	FDOH/ SU	10.557	352,669,480	1,037,960
Child and Adult Care Food Program	FDLE/ FDOEA/ FDOH/ SCC	10.558	153,387,835	150,851,876
State Administrative Expenses for Child Nutrition	FDACS/ FDOE/ FDOEA/ FDOH/ SU	10.560	9,243,057	133,100
WIC Farmers Market Nutrition Program (FMNP)	FDACS	10.572	316,496	
Team Nutrition Grants	FDOE	10.574	27,714	
Senior Farmers Market Nutrition Program	FDOEA	10.576	90,880	
ARRA - Child Nutrition Discretionary Grants Limited Availability	FDJJ/ FDOC/ FDOE/ FSDB/ SU	10.579	5,166,978	5,005,314
Child Nutrition Discretionary Grants Limited Availability	FDOC	10.579	21,384	
Supplemental Nutrition Assistance Program, Outreach/Participation				
Program	FDCFS/ FDOEA	10.580	228,219	37,219

FEDERAL AWARDING AGENCY / PROGRAM NAME	ADMINISTERING AGENCY	CFDA #	2009-2010 EXPENDITURES	2009-2010 TRANSFERS TO SUBRECIPIENTS
Madat Assass Decemen		10.001	5 200 042	
Market Access Program	CITRUS	10.601	5,399,943	
Forestry Research	FDACS/ SU	10.652	416,551	
Cooperative Forestry Assistance	FDACS/ SU SU	10.664	5,245,228 1	
Urban and Community Forestry Program	SU	10.675		
International Forestry Programs ARRA - Recovery Act of 2009: Wildland Fire Management	FDACS	10.684 10.688	95,426 2,978,799	
Distance Learning and Telemedicine Loans and Grants	SCC	10.855	89,258	
1890 Land Grant Institutions Rural Entrepreneurial Outreach Program	SU	10.856	38,485	
Soil and Water Conservation	FFWCC/ SCC	10.902	424,339	
Technical Agricultural Assistance	SU	10.960	44,164	
Scientific Cooperation and Research	SU	10.961	28,166	
Cochran Fellowship Program-International Training-Foreign Participant	SU	10.962	95,016	
Other Federal Awards	SU	10.UNK	230,363	
Subtotal - Direct Programs - Not Clustered		=	\$562,981,517	\$160,393,613
Indirect Programs - Clustered		_		
Research & Development Cluster:				
Agricultural Research Basic and Applied Research	SU	10.001	11,524	
Specialty Crop Block Grant Program - Farm Bill	SU	10.170	127,163	
Grants for Agricultural Research, Special Research Grants	SU	10.200	503,503	36,130
Grants for Agricultural Research Competitive Research Grants	SU	10.206	214,272	
Small Business Innovation Research	SU	10.212	17,234	
Sustainable Agriculture Research and Education	SU	10.215	3,581	
1890 Institution Capacity Building Grants	SU	10.216	2,475	
Higher Education Challenge Grants	SU	10.217	30,959	
Integrated Programs	SU	10.303	148,112	
Specialty Crop Research Initiative	SU	10.309	219,883	
Agriculture and Food Research Initiative (AFRI)	SU	10.310	23,994	
Cooperative Extension Service	SU	10.500	108,059	
Forestry Research Other Federal Awards	SU SU	10.652 10.UNK	23,578 424,104	
	30	10.000	\$1,858,441	\$36,130
Subtotal - Indirect Programs - Clustered Indirect Programs - Not Clustered		-	φ1,650,441	\$30,130
Specialty Crop Block Grant Program - Farm Bill	SU	10.170	16,616	
Grants for Agricultural Research, Special Research Grants	SU	10.200	3,349	
Sustainable Agriculture Research and Education	SU	10.215	38,896	
Higher Education Challenge Grants	SU	10.217	23,288	
Integrated Programs	SU	10.303	165,035	
Specialty Crop Research Initiative	SU	10.309	18,681	
Cooperative Extension Service	SU	10.500	202,347	
Emerging Markets Program	SCC	10.603	82,545	
Other Federal Awards	SU	10.UNK	58,957	
Subtotal - Indirect Programs - Not Clustered		_	\$609,714	
Subtotal - U. S. Department of Agriculture		-	\$5,687,374,430	\$909,390,043
U. S. Department of Commerce				
Direct Programs - Clustered				
Public Works and Economic Development Cluster:				
Investments for Public Works and Economic Development Facilities	SCC	11.300	86,298	
Research & Development Cluster: Economic Development Technical Assistance	SU	11.303	105,577	
Sea Grant Support	SU	11.417	2,046,369	62,640
Coastal Zone Management Administration Awards	SU	11.419	262,910	1,250
Coastal Zone Management Estuarine Research Reserves	SU	11.420	131,605	.,200
Fisheries Development and Utilization Research and Development Grants	SU	11.427	110,132	
and Cooperative Agreements Program				
Undersea Research	SU	11.430	48	
Climate and Atmospheric Research	SU	11.431	1,356,189	35,539

FEDERAL AWARDING AGENCY / PROGRAM NAME	ADMINISTERING AGENCY	CFDA #	2009-2010 EXPENDITURES	2009-2010 TRANSFERS TO SUBRECIPIENTS
National Oceanic and Atmospheric Administration (NOAA) Cooperative Institutes	SU	11.432	274,416	153,638
Marine Fisheries Initiative	SU	11.433	238,765	
Southeast Area Monitoring and Assessment Program	SU	11.435	162,186	
Marine Mammal Data Program	SU	11.439	4,399	600
Environmental Sciences, Applications, Data, and Education	SU	11.440	251,759	
Regional Fishery Management Councils	SU	11.441	15,460	
Unallied Management Projects	SU	11.454	103,149	
Special Oceanic and Atmospheric Projects	SU	11.460	70,298	23,118
Hydrologic Research	SU	11.462	798	
Habitat Conservation	SU	11.463	24,492	
Applied Meteorological Research	SU	11.468	966,316	31,250
Coastal Services Center	SU	11.473	413,486	239,516
Center for Sponsored Coastal Ocean Research Coastal Ocean Program	SU	11.478	744,389	77,567
Educational Partnership Program	SU	11.481	2,213,036	938,823
Measurement and Engineering Research and Standards	SU	11.609	45,311	
Other Federal Awards	SU	11.UNK	191,389	
Subtotal - Direct Programs - Clustered		-	\$9,818,777	\$1,563,941
Direct Programs - Not Clustered		_	++,++,+++	+.,
Interjurisdictional Fisheries Act of 1986	FFWCC	11.407	139,206	
Sea Grant Support	FFWCC/ SU	11.417	219,565	61,488
Coastal Zone Management Administration Awards	FDCA/ FDEP/ FDOH/ FDOS/ FFWCC/ SU	11.419	3,241,151	369,361
Coastal Zone Management Estuarine Research Reserves	FDEP/ SU	11.420	4,704,925	124,623
Financial Assistance for National Centers for Coastal Ocean Science	FDEP	11.426	90,000	
Marine Sanctuary Program	FDEP/ FFWCC	11.429	1,264,924	
Marine Fisheries Initiative	FFWCC/ SU	11.433	272,646	19,820
Cooperative Fishery Statistics	FFWCC	11.434	65,933	,
Southeast Area Monitoring and Assessment Program	FFWCC	11.435	242,051	
Unallied Industry Projects	SU	11.452	95,294	
Unallied Management Projects	FDACS/ FFWCC/ SU	11.454	500,938	
Special Oceanic and Atmospheric Projects	SU	11.460	468,244	38,595
ARRA - Habitat Conservation	FFWCC	11.463	39,129	*
Habitat Conservation	FDACS/ FDEP/ FFWCC	11.463	569,385	
Applied Meteorological Research	SU	11,468	41,998	
Congressionally Identified Awards and Projects	FDEP	11.469	37,264	
Unallied Science Program	FFWCC	11.472	723,235	
Coastal Services Center	FDEP/ FFWCC/ SU	11.473	637,619	
Atlantic Coastal Fisheries Cooperative Management Act	FFWCC	11.474	343,678	
Center for Sponsored Coastal Ocean Research Coastal Ocean Program	FFWCC/ SU	11.478	1,104,140	
Educational Partnership Program	FFWCC/ SCC	11.481	86,774	
Public Telecommunications Facilities Planning and Construction	SCC/ SU	11.550	387,306	
·	FDCA	11.555	9,425,744	8,912,357
ARRA - State Broadband Data and Development Grant Program	FDMS	11.558	822,492	0,012,001
Measurement and Engineering Research and Standards	SCC/ SU	11.609	11,890	
Other Federal Awards	SU	11.UNK	46,812	
Subtotal - Direct Programs - Not Clustered		_	\$25,582,343	\$9,526,244
Indirect Programs - Clustered		_	\$20,002,040	\$9,520,24 <u>4</u>
Research & Development Cluster:	011	11 040	00.070	
Research and Evaluation Program	SU	11.312	23,973	
Sea Grant Support	SU	11.417	48,572	
Coastal Zone Management Administration Awards	SU	11.419	28,909	
Fisheries Development and Utilization Research and Development Grants and Cooperative Agreements Program Undersea Research	SU	11.427	6,885	
	SU	11.430	69,189	
Climate and Atmospheric Research	SU	11.431	106,195	
National Oceanic and Atmospheric Administration (NOAA) Cooperative Institutes	SU	11.432	724,325	
Marine Fisheries Initiative	SU	11.433	2,063	

FEDERAL AWARDING AGENCY / PROGRAM NAME	ADMINISTERING AGENCY	CFDA #	2009-2010 EXPENDITURES S	2009-2010 TRANSFERS TO SUBRECIPIENTS
Unallied Industry Projects	SU	11.452	20.480	
	SU		20,480	
Cooperative Science and Education Program		11.455	27,264	
ARRA - Habitat Conservation	SU	11.463	64,584	
Habitat Conservation	SU	11.463	14,148	
Meteorologic and Hydrologic Modernization Development	SU	11.467	17,526	
Unallied Science Program	SU	11.472	2,174	
Coastal Services Center	SU	11.473	315,585	
Center for Sponsored Coastal Ocean Research Coastal Ocean Program	SU	11.478	94,720	
Other Federal Awards	SU	11.UNK	366,295	
Subtotal - Indirect Programs - Clustered		_	\$1,932,887	
Indirect Programs - Not Clustered				
Economic Development Support for Planning Organizations	SU	11.302	22,393	
Sea Grant Support	SU	11.417	51,793	
Marine Sanctuary Program	SU	11.429	8,673	
National Oceanic and Atmospheric Administration (NOAA) Cooperative Institutes	SU	11.432	76,479	
Unallied Industry Projects	SU	11.452	6,862	
Habitat Conservation	FDEP	11.463	15,000	
Congressionally Identified Awards and Projects	SU	11.469	37,782	
Coastal Services Center	FDEP/ SU	11.473	195,384	
Educational Partnership Program	SU	11.481	1,561	
Other Federal Awards	SU	11.UNK	14,121	
Subtotal - Indirect Programs - Not Clustered		-	\$430,048	·
				¢11.000.105
Subtotal - U. S. Department of Commerce		-	\$37,764,055	\$11,090,185
U. S. Department of Defense				
Direct Programs - Clustered				
Research & Development Cluster:		10.000	77.400	
Procurement Technical Assistance For Business Firms	SU	12.002	77,483	
Collaborative Research and Development	SU	12.114	1,220,353	
Basic and Applied Scientific Research	SU	12.300	30,812,659	7,534,258
Basic Scientific Research - Combating Weapons of Mass Destruction	SU	12.351	2,285,145	138,531
Research on Chemical and Biological Defense	SU	12.360	77,367	
National Guard Military Operations and Maintenance (O&M) Projects	SU	12.401	117,765	
Military Medical Research and Development	SU	12.420	3,968,262	335,479
Basic Scientific Research	SU	12.431	8,732,529	1,609,559
Basic, Applied, and Advanced Research in Science and Engineering	SU	12.630	1,311,259	
Air Force Defense Research Sciences Program	SU	12.800	6,185,430	711,055
Mathematical Sciences Grants Program	SU	12.901	313,163	
Information Security Grant Program	SU	12.902	43,824	
Research and Technology Development	SU	12.910	6,040,380	1,402,456
Other Federal Awards	SU	12.UNK	22,623,047	2,206,761
Subtotal - Direct Programs - Clustered	00	-	\$83,808,666	\$13,938,099
Direct Programs - Not Clustered		-	400,000,000	φ10,000,000
Procurement Technical Assistance For Business Firms	SCC/ SU	12.002	722,528	332,253
	FFWCC	12.002	39,410	552,255
ARRA - Navigation Projects Navigation Projects				
	FFWCC	12.107	714,314 460,097	
State Memorandum of Agreement Program for the Reimbursement of Technical Services	FDEP	12.113		
State Memorandum of Agreement Program for the Reimbursement of Technical Services Basic and Applied Scientific Research	SU	12.300	167,208	
State Memorandum of Agreement Program for the Reimbursement of Technical Services Basic and Applied Scientific Research Military Construction, National Guard	SU FDMA	12.300 12.400	167,208 24,063,428	
State Memorandum of Agreement Program for the Reimbursement of Technical Services Basic and Applied Scientific Research Military Construction, National Guard ARRA - National Guard Military Operations and Maintenance (O&M) Projects	SU FDMA FDMA	12.300 12.400 12.401	167,208 24,063,428 3,748,149	
State Memorandum of Agreement Program for the Reimbursement of Technical Services Basic and Applied Scientific Research Military Construction, National Guard ARRA - National Guard Military Operations and Maintenance (O&M)	SU FDMA	12.300 12.400	167,208 24,063,428	
State Memorandum of Agreement Program for the Reimbursement of Technical Services Basic and Applied Scientific Research Military Construction, National Guard ARRA - National Guard Military Operations and Maintenance (O&M) Projects	SU FDMA FDMA	12.300 12.400 12.401	167,208 24,063,428 3,748,149	
State Memorandum of Agreement Program for the Reimbursement of Technical Services Basic and Applied Scientific Research Military Construction, National Guard ARRA - National Guard Military Operations and Maintenance (O&M) Projects National Guard Military Operations and Maintenance (O&M) Projects	SU FDMA FDMA FDMA	12.300 12.400 12.401 12.401	167,208 24,063,428 3,748,149 38,766,607	
State Memorandum of Agreement Program for the Reimbursement of Technical Services Basic and Applied Scientific Research Military Construction, National Guard ARRA - National Guard Military Operations and Maintenance (O&M) Projects National Guard Military Operations and Maintenance (O&M) Projects National Guard Civilian Youth Opportunities	SU FDMA FDMA FDMA FDMA	12.300 12.400 12.401 12.401 12.401	167,208 24,063,428 3,748,149 38,766,607 2,773,576	

FEDERAL AWARDING AGENCY / PROGRAM NAME	ADMINISTERING AGENCY	CFDA #	2009-2010 EXPENDITURES	2009-2010 TRANSFERS TO SUBRECIPIENTS
Mathematical Sciences Grants Program	SU SU	12.901	82,065	
Other Federal Awards	50	12.UNK	161,900	
Subtotal - Direct Programs - Not Clustered		=	\$72,634,971	\$332,253
Indirect Programs - Clustered				
Research & Development Cluster: Collaborative Research and Development	SU	12.114	86,984	
Department of Defense Appropriation Act of 2003	SU	12.116	1,273	
Basic and Applied Scientific Research	SU	12.300	1,790,216	
Basic Scientific Research - Combating Weapons of Mass Destruction	SU	12.351	118,452	
Military Medical Research and Development	SU	12.420	116,584	
Basic Scientific Research	SU	12.431	945,922	
Basic, Applied, and Advanced Research in Science and Engineering	SU	12.630	45,025	
Air Force Defense Research Sciences Program	SU	12.800	1,877,720	
Research and Technology Development	SU	12.910	507,008	117,000
Other Federal Awards	SU	12.UNK	6,709,645	148,976
Subtotal - Indirect Programs - Clustered		_	\$12,198,829	\$265,976
Indirect Programs - Not Clustered				
Basic and Applied Scientific Research	SU	12.300	73,513	
Military Medical Research and Development	SU	12.420	24,738	
Basic Scientific Research	SU	12.431	5,123	
National Security Education Program David L. Boren Scholarships	SU	12.551	64,825	
Basic, Applied, and Advanced Research in Science and Engineering	SU	12.630	2,432	
Air Force Defense Research Sciences Program	SU	12.800	1,135	
Other Federal Awards	SU	12.UNK	222,377	
Subtotal - Indirect Programs - Not Clustered		_	\$394,143	
Subtotal - U. S. Department of Defense		_	\$169,036,609	\$14,536,328
U. S. Department of Housing and Urban Development Direct Programs - Clustered CDBG - State-Administered Small Cities Program Cluster: ARRA - Community Development Block Grants/State s program and Non- Entitlement Grants in Hawaii	FDCA	14.228	80,098	80,098
Community Development Block Grants/State s program and Non- Entitlement Grants in Hawaii	FDCA	14.228	53,548,909	51,744,508
Research & Development Cluster: Other Federal Awards	SU	14.UNK	4,511	
Subtotal - Direct Programs - Clustered		_	\$53,633,518	\$51,824,606
Direct Programs - Not Clustered				
Emergency Shelter Grants Program	FDCFS	14.231	4,198,349	4,085,263
Housing Opportunities for Persons with AIDS	FDOH	14.241	4,725,576	4,610,836
Community Development Block Grants/Brownfields Economic Development Initiative	SCC	14.246	1,662	
Economic Development Initiative-Special Project, Neighborhood Initiative and Miscellaneous Grants	SCC/ SU	14.251	379,974	
Fair Housing Assistance Program State and Local	FDMS	14.401	647,261	
ARRA - Other Federal Awards	FDCFS	14.UNK	10,259,790	9,599,215
Other Federal Awards	SCC	14.UNK	14,553	
Subtotal - Direct Programs - Not Clustered		_	\$20,227,165	\$18,295,314
Indirect Programs - Clustered CDBG - Entitlement Grants Cluster:				
Community Development Block Grants/Entitlement Grants	FDOH	14.218	739,773	
Research & Development Cluster: Other Federal Awards	SU	14.UNK	65,546	
Subtotal - Indirect Programs - Clustered			\$805,319	
Indirect Programs - Not Clustered				
Housing Opportunities for Persons with AIDS	FDOH	14.241	24,050	
Moving to Work Demonstration Program	SU	14.881	43,549	
Other Federal Awards	SU	14.UNK	44,844	

FEDERAL AWARDING AGENCY / PROGRAM NAME	ADMINISTERING AGENCY	CFDA #	2009-2010 T EXPENDITURES S	2009-2010 RANSFERS TO UBRECIPIENTS
Subtotal - Indirect Programs - Not Clustered		_	\$112,443	
Subtotal - U. S. Department of Housing and Urban Development		_	\$74,778,445	\$70,119,920
U. S. Department of the Interior				
Direct Programs - Clustered				
Fish and Wildlife Cluster:				
Sport Fish Restoration Program	FDEP/ FFWCC/ SU	15.605	11,533,220	
Wildlife Restoration	FFWCC/ SU	15.611	1,466,090	
Research & Development Cluster:				
Cultural Resource Management	SU	15.224	6,693	
Recreation Resources Management	SU	15.524	17,974	
Fish and Wildlife Management Assistance	SU SU	15.608	59,431	
Cooperative Endangered Species Conservation Fund	SU	15.615 15.630	151,200 62,539	
Coastal Program Partners for Fish and Wildlife	SU	15.630	62,539 29,755	
State Wildlife Grants	SU	15.634	399,149	
Challenge Cost Share	SU	15.642	1,795	
Marine Turtle Conservation Fund	SU	15.645	10,384	
Research Grants (Generic)	SU	15.650	45,904	
Habitat Enhancement, Restoration and Improvement.	SU	15.656	2,069	
Endangered Species Conservation	SU	15.657	4,103	
Assistance to State Water Resources Research Institutes	SU	15.805	78,728	
ARRA - U.S. Geological Survey Research and Data Collection	SU	15.808	8,704	
U.S. Geological Survey Research and Data Collection	SU	15.808	2,621,203	88,929
National Cooperative Geologic Mapping Program	SU	15.810	10,895	,
Gap Analysis Program	SU	15.811	6	
Cooperative Research Units Program	SU	15.812	1,291,030	
Historic Preservation Fund Grants-In-Aid	SU	15.904	8,866	
Rivers, Trails and Conservation Assistance	SU	15.921	1	
Other Federal Awards	SU	15.UNK	650,982	
Subtotal - Direct Programs - Clustered		-	\$18,460,721	\$88,929
Direct Programs - Not Clustered				
National Fire Plan - Rural Fire Assistance	FDACS	15.242	210	
Coastal Wetlands Planning, Protection and Restoration Act	FDEP/ FFWCC	15.614	820,501	
Cooperative Endangered Species Conservation Fund	FDACS/ FDEP/ FFWCC/ SU	15.615	5,228,049	9,415
Clean Vessel Act	FDEP	15.616	1,362,489	1,042,180
Sportfishing and Boating Safety Act	FFWCC	15.622	81,535	
Firearm and Bow Hunter Education and Safety Program	FFWCC	15.626	240,014	
Coastal Program	FDEP/ FFWCC	15.630	81,262	
Partners for Fish and Wildlife	FFWCC	15.631	64,097	
State Wildlife Grants	FFWCC	15.634	1,512,288	
Neotropical Migratory Bird Conservation	FFWCC	15.635	10,647	
Wildlife Without Borders- Latin America and the Caribbean	SU	15.640	7,872	
Challenge Cost Share	FFWCC	15.642	32,367	0.000
Marine Turtle Conservation Fund	FFWCC	15.645	17,304	6,600
Migratory Bird Conservation	FFWCC SU	15.647 15.649	1,153	
Service Training and Technical Assistance (Generic Training) Research Grants (Generic)	FDEP/ SU	15.649 15.650	19,457 22,077	
Migratory Bird Monitoring, Assessment and Conservation	FFWCC	15.655		
Endangered Species Conservation	FFWCC	15.655	36,521 33,233	
U.S. Geological Survey Research and Data Collection	FDCA/ FDEP/ FDOR/	15.808	1,319,500	
National Cooperative Geologic Mapping Program	FFWCC/ SU FDEP	15.810	144,482	
National Geological and Geophysical Data Preservation Program	FDEP	15.814	40,722	
	FDOS	15.904	1,166,612	361,701
Historic Preservation Fund Grants-In-Aid			.,	
Historic Preservation Fund Grants-In-Aid Outdoor Recreation Acquisition, Development and Planning	FDEP/ FFWCC	15.916	2,148,036	2,027,435

FEDERAL AWARDING AGENCY / PROGRAM NAME	ADMINISTERING AGENCY	CFDA #	2009-2010 EXPENDITURES	2009-2010 TRANSFERS TO SUBRECIPIENTS
Other Federal Awards	FDEP/ FFWCC/ SU	15.UNK	726,505	
Subtotal - Direct Programs - Not Clustered		_	\$15,152,679	\$3,447,331
Indirect Programs - Clustered				
Fish and Wildlife Cluster: Sport Fish Restoration Program	SU	15.605	47,961	
Research & Development Cluster:	00	10.000	47,301	
Fish, Wildlife and Plant Conservation Resource Management	SU	15.231	27,042	
Minerals Management Service (MMS) Environmental Studies Program (ESP)	SU	15.423	1,919	
Fish and Wildlife Management Assistance	SU	15.608	30,015	
Other Federal Awards	SU	15.UNK	34,852	
Subtotal - Indirect Programs - Clustered		_	\$141,789	
Indirect Programs - Not Clustered				
Cultural Resource Management	SU	15.224	1,032	
Subtotal - Indirect Programs - Not Clustered		-	\$1,032	
Subtotal - U. S. Department of the Interior		-	\$33,756,221	\$3,536,260
U. S. Department of Justice				
Direct Programs - Clustered				
Research & Development Cluster:	SU	16.541	8,244	
Part E - Developing, Testing and Demonstrating Promising New Programs National Institute of Justice Research, Evaluation, and Development	SU	16.560	3,816,030	477,531
Project Grants National Institute of Justice W.E.B. DuBois Fellowship Program	SU	16.566	56,783	33,495
Crime Victim Assistance	SU	16.575	7,555	00,100
Corrections Research and Evaluation and Policy Formulation	SU	16.602	3,607	
Public Safety Partnership and Community Policing Grants	SU	16.710	6,269	
Other Federal Awards	SU	16.UNK	35,281	
Subtotal - Direct Programs - Clustered		_	\$3,933,769	\$511,026
Direct Programs - Not Clustered	50.44	10.001	000 445	
Law Enforcement Assistance Narcotics and Dangerous Drugs Training Sexual Assault Services Formula Program	FDMA FDOH	16.004 16.017	223,115 196,666	196,666
Comprehensive Approaches to Sex Offender Management Discretionary Grant (CASOM)	FDJJ/ FDLE	16.203	32,509	190,000
Juvenile Accountability Block Grants	COURTS/ FDJJ	16.523	1,391,643	
Legal Assistance for Victims	SU	16.524	101,331	25,000
Juvenile Justice and Delinquency Prevention Allocation to States	FDJJ/ JAC	16.540	2,176,753	
Youth Gang Prevention	FDJJ/ FEOG	16.544	405,394	353,274
Title V Delinquency Prevention Program	FDJJ	16.548	37,800	
State Justice Statistics Program for Statistical Analysis Centers	FDLE	16.550	30,776	105 025
National Criminal History Improvement Program (NCHIP) National Institute of Justice Research, Evaluation, and Development	FDJJ/ FDLE FDLE/ FDOC/ SU	16.554 16.560	574,364 1,340,501	185,035 259,956
Project Grants Crime Victim Assistance	FDHSMV/ FDLA/ FDOH/	16.575	19,609,664	16,440,579
	FPC/ JAC/ SU			10,440,575
Crime Victim Compensation Edward Byrne Memorial State and Local Law Enforcement Assistance	FDLA FDLA/ FDLE/ JAC/ SCC/	16.576 16.580	11,687,000 1,183,846	
Discretionary Grants Program Drug Court Discretionary Grant Program	SU JAC	16.585	114,410	
Violence Against Women Formula Grants	COURTS/ FDCFS/ JAC	16.588	6,897,502	2,349,864
ARRA - Violence Against Women Formula Grants	FDCFS/ JAC	16.588	4,931,865	2,043,004
The Community-Defined Solutions to Violence Against Women Grant Program	FDCFS	16.590	298,527	115,556
Residential Substance Abuse Treatment for State Prisoners	FDLE/ FDOC	16.593	533,966	258,416
State Criminal Alien Assistance Program	FDOC	16.606	16,640,552	
Bulletproof Vest Partnership Program	FDBPR/ FDEP/ FDLE	16.607	12,113	
Project Safe Neighborhoods	FDLE/ JAC	16.609	1,114,920	263,997
Public Safety Partnership and Community Policing Grants	FDLA/ FDLE/ FDOC/ SCC	16.710	602,147	

FEDERAL AWARDING AGENCY / PROGRAM NAME	ADMINISTERING AGENCY	CFDA #	2009-2010 EXPENDITURES	2009-2010 TRANSFERS TO SUBRECIPIENTS
Fafassian Underson Driebien Laws Drammer		40 707	500 400	574 400
Enforcing Underage Drinking Laws Program Protecting Inmates and Safeguarding Communities Discretionary Grant	FDLE/ FEOG FDOC	16.727 16.735	586,438 16,055	571,126
Program Edward Byrne Memorial Justice Assistance Grant Program	FDLE/ FDMA/ FDOC/	16.738	13,659,954	7,752,128
	SCC			
Statewide Automated Victim Information Notification (SAVIN) Program	FDOC	16.740	273,213	100,100
Forensic DNA Backlog Reduction Program	FDLE	16.741	3,863,093	126,422
Paul Coverdell Forensic Sciences Improvement Grant Program	FDFS/ FDLE	16.742	60,987	35,480
Edward Byrne Memorial Competitive Grant Program	JAC/ SCC	16.751	335,227	
Congressionally Recommended Awards	SCC	16.753	183,835	
Harold Rogers Prescription Drug Monitoring Program	FDOH	16.754	12,407	4 000 000
ARRA - State Victim Assistance Formula Grant Program	FDLA/ FDOH/ JAC/ SU	16.801	1,270,248	1,023,630
ARRA - State Victim Compensation Formula Grant Program Eward Byrne Memorial Justice Assistance Grant (JAG) Program/ Grants to States and Territories	FDLA SU	16.802 16.803	59,127 26,828	
ARRA - Eward Byrne Memorial Justice Assistance Grant (JAG) Program/ Grants to States and Territories	COURTS/ FDJJ/ FDLE/ FDOC/ JAC	16.803	27,999,889	22,886,481
ARRA - Edward Byrne Memorial Competitive Grant Program	JAC	16.808	752,754	
ARRA - Assistance to Rural Law Enforcement to Combat Crime and Drugs Competitive Grant Program	FFWCC	16.810	41,601	
Second Chance Act Prisoner Reentry Initiative	FDOC	16.812	28,041	
Other Federal Awards	FDLE/ FDOC/ SU	16.UNK	1,753,115	1,375,408
Subtotal - Direct Programs - Not Clustered		-	\$121,060,176	\$56,300,793
Indirect Programs - Clustered Research & Development Cluster: National Institute of Justice Research, Evaluation, and Development	SU	16.560	189,189	
Project Grants				
Other Federal Awards	SU	16.UNK	71,372	
Subtotal - Indirect Programs - Clustered		_	\$260,561	
Indirect Programs - Not Clustered				
Community Relations Service	SU	16.200	2,567	
Services for Trafficking Victims	SU	16.320	59,027	
Juvenile Justice and Delinquency Prevention Allocation to States	SU	16.540	14,077	
National Institute of Justice Research, Evaluation, and Development Project Grants	SU	16.560	77,799	
Edward Byrne Memorial Formula Grant Program	SU	16.579	1,213	
Edward Byrne Memorial State and Local Law Enforcement Assistance Discretionary Grants Program	JAC	16.580	194,213	
Juvenile Mentoring Program	SU	16.726	8,451	
Edward Byrne Memorial Justice Assistance Grant Program	JAC/ SU	16.738	257,152	
Criminal and Juvenile Justice and Mental Health Collaboration Program ARRA - Eward Byrne Memorial Justice Assistance Grant (JAG) Program/ Grants to States and Territories	SU JAC	16.745 16.803	6,812 136,831	
ARRA - Edward Byrne Memorial Competitive Grant Program	FDLE/ JAC	16.808	83,957	
Subtotal - Indirect Programs - Not Clustered		-	\$842,099	
Subtotal - U. S. Department of Justice		_	\$126,096,605	\$56,811,819
U. S. Department of Labor				
Direct Programs - Clustered				
Employment Service Cluster:				
ARRA - Employment Service/Wagner-Peyser Funded Activities	FAWI	17.207	16,526,519	5,093,589
Employment Service/Wagner-Peyser Funded Activities	FAWI/ FDOE	17.207	34,841,392	13,805,315
Disabled Veterans Outreach Program (DVOP)	FAWI	17.801	5,028,605	1,853,584
Local Veterans Employment Representative Program	FAWI	17.804	4,210,255	1,359,534
Research & Development Cluster:				
WIA Adult Program	SU	17.258	73,975	41,000
ARRA - Other Federal Awards	SU	17.UNK	104,099	
WIA Cluster:		17 050	7 444 040	6 604 004
ARRA - WIA Adult Program WIA Adult Program	FAWI FAWI/ FDOE/ SCC	17.258 17.258	7,114,342 25,092,920	6,624,894 23,711,631
	17W1/1 DOL/ 300	11.200	20,092,920	20,711,001

FEDERAL AWARDING AGENCY / PROGRAM NAME	ADMINISTERING AGENCY	CFDA #	2009-2010 EXPENDITURES	2009-2010 TRANSFERS TO SUBRECIPIENTS
ARRA - WIA Youth Activities	FAWI	17.259	28,473,594	27,394,350
WIA Youth Activities	FAWI/ FDOE	17.259	29,062,045	27,544,381
ARRA - WIA Dislocated Workers	FAWI	17.260	53,303,347	51,275,780
WIA Dislocated Workers	FAWI/ FDOE	17.260	62,170,965	59,444,343
Subtotal - Direct Programs - Clustered		_	\$266,002,058	\$218,148,401
Direct Programs - Not Clustered				
Labor Force Statistics	FAWI	17.002	3,374,758	
Compensation and Working Conditions	FDFS	17.005	267,937	
ARRA - Unemployment Insurance	FAWI	17.225	3,291,728,790	
Unemployment Insurance	FAWI/ FDOR	17.225	4,506,232,794	10,783,977
ARRA - Senior Community Service Employment Program	FDOEA	17.235	1,131,040	1,089,337
Senior Community Service Employment Program	FDOEA	17.235	7,393,335	6,019,178
Trade Adjustment Assistance	FAWI/ FDOE	17.245	2,375,851	1,906,976
WIA Pilots, Demonstrations, and Research Projects	SCC/ SU	17.261	622,922	/
National Farmworker Jobs Program	FDOE/ SCC	17.264	4,006,905	2,782,531
Work Incentive Grants	FAWI	17.266	913,999	845,696
Incentive Grants - WIA Section 503	SCC	17.267	32,093	
H-1B Job Training Grants	FAWI	17.268	4,058,374	4,021,967
Community Based Job Training Grants	SCC	17.269	5,011,267	
Reintegration of Ex-Offenders	FDOC	17.270	78,371	
Permanent Labor Certification for Foreign Workers	FAWI	17.272	244,360	0.500
Youthbuild	SCC	17.274	535,214	6,500
ARRA - Program of Competitive Grants for Worker Training and Placement in High Growth and Emerging Industry Sectors	FAWI/ SCC	17.275	118,346	
Occupational Safety and Health Susan Harwood Training Grants	SCC/ SU	17.502	135,522	
Consultation Agreements	SU	17.504	2,391,544	
Mine Health and Safety Grants	FDEP	17.600	202,915	
Disability Employment Policy Development	FAPD/ FAWI/ SU	17.720	205,976	140,083
Other Federal Awards	FDOE/ SCC/ SU	17.UNK	88,430	
Subtotal - Direct Programs - Not Clustered		_	\$7,831,150,743	\$27,596,245
Indirect Programs - Clustered Employment Service Cluster:				
Employment Service/Wagner-Peyser Funded Activities	SCC	17.207	58,790	
Research & Development Cluster:	011	47.050	F4 00F	
ARRA - WIA Adult Program	SU	17.258	51,995	
WIA Adult Program	SU	17.258	267,919	04.007
WIA Pilots, Demonstrations, and Research Projects WIA Cluster:	SU	17.261	74,453	24,967
ARRA - WIA Adult Program	SCC/ SU	17.258	488,755	
WIA Adult Program	SCC/ SU	17.258	1,495,586	144,668
ARRA - WIA Youth Activities	SCC	17.259	645,690	
WIA Youth Activities	SCC/ SU	17.259	546,370	
ARRA - WIA Dislocated Workers	SCC/ SU	17.260	1,346,479	
WIA Dislocated Workers	SCC/ SU	17.260	143,869	
Subtotal - Indirect Programs - Clustered		_	\$5,119,906	\$169,635
Indirect Programs - Not Clustered				
Unemployment Insurance	SCC	17.225	146,400	
WIA Pilots, Demonstrations, and Research Projects	SCC/SU	17.261	1,374,142	242,704
Permanent Labor Certification for Foreign Workers	SCC	17.272	19,038	
ARRA - Other Federal Awards	SCC/SU	17.UNK	117,362	
Other Federal Awards	SCC/ SU	17.UNK	563,470	15,000
Subtotal - Indirect Programs - Not Clustered		_	\$2,220,412	\$257,704
Subtotal - U. S. Department of Labor		-	\$8,104,493,119	\$246,171,985
U. S. Department of State				
Direct Programs - Clustered Research & Development Cluster:				

FEDERAL AWARDING AGENCY / PROGRAM NAME	ADMINISTERING AGENCY	CFDA #	2009-2010 EXPENDITURES	2009-2010 TRANSFERS TO SUBRECIPIENTS
Subtotal - Direct Programs - Clustered		-	\$234,111	
Direct Programs - Not Clustered				
One-Time International Exchange Grant Program	SU	19.014	10,654	
Academic Exchange Programs - Scholars Other Federal Awards	SU SU	19.401 19.UNK	92,515	
	30	19.0NK	138,384	
Subtotal - Direct Programs - Not Clustered		-	\$241,553	
Indirect Programs - Not Clustered	222	40.000	0.40 500	
Academic Exchange Programs - Undergraduate Programs	SCC	19.009	913,526	
Academic Exchange Programs - Scholars	SU	19.401	7,753	
Academic Exchange Programs - Teachers	SU	19.408	176,954	
Professional and Cultural Exchange Programs - Citizen Exchanges Other Federal Awards	SU SCC/ SU	19.415 19.UNK	21,176	120 574
	SCC/ S0	19.UNK	635,828	129,574
Subtotal - Indirect Programs - Not Clustered		_	\$1,755,237	\$129,574
Subtotal - U. S. Department of State		_	\$2,230,901	\$129,574
U. S. Department of Transportation				
Direct Programs - Clustered Federal Transit Cluster:				
Federal Transit Cluster: Federal Transit Capital Investment Grants	FDOT	20.500	1,684,378	
Highway Planning and Construction Cluster:	1001	20.000	1,004,070	
ARRA - Highway Planning and Construction	FDEP/ FDOT	20.205	370,355,404	26,273,351
Highway Planning and Construction	FDEP/ FDOS/ FDOT/ FFWCC/ SU	20.205	1,373,871,825	121,076,514
Recreational Trails Program	FDACS/ FDEP	20.219	1,016,647	704,583
Highway Safety Cluster:			,,-	,
State and Community Highway Safety	FDHSMV/ FDOH/ FDOT/ SCC/ SU	20.600	11,465,954	6,064,415
Alcohol Impaired Driving Countermeasures Incentive Grants I	FDLE/ FDOT/ SCC/ SU	20.601	6,020,224	2,931,605
Occupant Protection Incentive Grants	FDOH/ FDOT/ SCC	20.602	2,279,255	1,568,315
Safety Belt Performance Grants	FDHSMV	20.609	11,779	
State Traffic Safety Information System Improvement Grants	FDHSMV/ FDOH/ FDOT	20.610	767,675	
Incentive Grant Program to Increase Motorcyclist Safety	FDHSMV/ FDOH/ FDOT	20.612	241,652	
Research & Development Cluster:				
Aviation Research Grants	SU	20.108	500,056	
Air Transportation Centers of Excellence	SU	20.109	57,476	31,763
Highway Research and Development Program	SU	20.200	472,777	126,826
Highway Planning and Construction	SU	20.205	1,058,293	7,735
Commercial Driver s License Program Improvement Grant	SU	20.232	285,407	
Metropolitan Transportation Planning	SU	20.505	9,996	
Federal Transit Formula Grants	SU	20.507	20,870	
Public Transportation Research	SU	20.514	1,221,919	32,342
State Planning and Research	SU	20.515	21,756	
State and Community Highway Safety	SU	20.600	791,949	
Safety Belt Performance Grants	SU	20.609	8,453	
State Traffic Safety Information System Improvement Grants	SU	20.610	285,243	
University Transportation Centers Program	SU	20.701	1,649,124	
Other Federal Awards	SU	20.UNK	199,299	
Transit Services Programs Cluster:				
Capital Assistance Program for Elderly Persons and Persons with Disabilities	FDOT	20.513	9,220,720	9,220,720
Job Access Reverse Commute	FDOT	20.516	1,184,830	
New Freedom Program	FDOT/ SU	20.521	459,948	
Subtotal - Direct Programs - Clustered		-	\$1,785,162,909	\$168,038,169
Direct Programs - Not Clustered Airport Improvement Program	FDOT	20.106	896,580	896,579
Highway Research and Development Program	SCC	20.100	254,633	030,079
Highway Training and Education	SU	20.200	40,448	
National Motor Carrier Safety	FDOT	20.213	4,821,549	
Haushai motor barror ballety	1001	20.210	7,021,049	

FEDERAL AWARDING AGENCY / PROGRAM NAME	ADMINISTERING AGENCY	CFDA #	2009-2010 EXPENDITURES	2009-2010 TRANSFERS TO SUBRECIPIENTS
Transportation Infrastructure Finance and Innovation Act (TIFIA) Program	FDOT	20.223	13,063,212	
Commercial Driver s License Program Improvement Grant	FDHSMV	20.220	1,225,957	
Commercial Vehicle Information Systems and Networks	SU	20.232	18,621	
Fuel Tax Evasion-Intergovernmental Enforcement Effort	FDOR	20.207	7,252	
ARRA - High-Speed Rail Corridors and Intercity Passenger Rail Service	FDOT	20.319	968,105	
Capital Assistance Grants			,	
Metropolitan Transportation Planning	FDOT/ SU	20.505	5,772,470	
ARRA - Formula Grants for Other Than Urbanized Areas	FDOT/ SU	20.509	10,610,582	10,479,883
Formula Grants for Other Than Urbanized Areas	FDOT/ SU	20.509	9,969,795	
Public Transportation Research	SU	20.514	713,302	
State Planning and Research	FDOT	20.515	1,658,016	
Interagency Hazardous Materials Public Sector Training and Planning Grants	FDCA	20.703	690,422	598,318
Assistance to small and disadvantaged businesses	SCC	20.910	120,306	
Other Federal Awards	FDOT/ SU	20.UNK	54,650	
Subtotal - Direct Programs - Not Clustered		_	\$50,885,900	\$11,974,780
Indirect Programs - Clustered				
Federal Transit Cluster: Federal Transit Formula Grants	011	00 507	00.007	
	SU	20.507	29,967	
Highway Safety Cluster: State and Community Highway Safety	SU	20.600	21,714	
Research & Development Cluster:	30	20.000	21,714	
Aviation Research Grants	SU	20.108	20,507	
Highway Planning and Construction	SU	20.205	113,838	
Public Transportation Research	SU	20.514	171,398	
Incentive Grant Program to Increase Motorcyclist Safety	SU	20.612	81,431	
University Transportation Centers Program	SU	20.701	25,324	
Other Federal Awards	SU	20.UNK	344,147	34,207
Subtotal - Indirect Programs - Clustered		-	\$808,326	\$34,207
Indirect Programs - Not Clustered		-	\$000,020	\$01,201
Highway Research and Development Program	SU	20.200	25	
Public Transportation Research	FDOT/ SU	20.514	181,338	
University Transportation Centers Program	SU	20.701	583	
Subtotal - Indirect Programs - Not Clustered			\$181,946	
		_		\$100 017 150
Subtotal - U. S. Department of Transportation		-	\$1,837,039,081	\$180,047,156
U. S. Department of the Treasury				
Direct Programs - Not Clustered	011	04.000	000	
Community Development Financial Institutions Program	SU	21.020	689	
ARRA - Other Federal Awards	SU	21.UNK	47,829	
Subtotal - Direct Programs - Not Clustered		-	\$48,518	
Subtotal - U. S. Department of the Treasury		-	\$48,518	
U. S. Office of Personnel Management				
Direct Programs - Clustered				
Research & Development Cluster:				
Federal Civil Service Employment	SU	27.001	60,613	
Intergovernmental Personnel Act (IPA) Mobility Program	SU	27.011	104	
Subtotal - Direct Programs - Clustered		_	\$60,717	
Direct Programs - Not Clustered				
Federal Civil Service Employment	SU	27.001	609,242	
Intergovernmental Personnel Act (IPA) Mobility Program	SU	27.011	41,257	
Subtotal - Direct Programs - Not Clustered		_	\$650,499	
Indirect Programs - Not Clustered		=		
Federal Civil Service Employment	SU	27.001	117,142	
Federal Employment Assistance for Veterans	SU	27.001	12,652	
Subtotal - Indirect Programs - Not Clustered		_	\$129,794	

FEDERAL AWARDING AGENCY / PROGRAM NAME	ADMINISTERING AGENCY	CFDA #	2009-2010 EXPENDITURES	2009-2010 TRANSFERS TO SUBRECIPIENTS
Subtotal - U. S. Office of Personnel Management		_	\$841,010	
·		-	<i>\\</i> 011,010	
U. S. Equal Employment Opportunity Commission Direct Programs - Not Clustered				
Other Federal Awards	FDMS	30.UNK	431,507	
Subtotal - Direct Programs - Not Clustered		_	\$431,507	
Subtotal - U. S. Equal Employment Opportunity Commission		_	\$431,507	
U. S. General Services Administration				
Direct Programs - Clustered Research & Development Cluster: Donation of Federal Surplus Personal Property (1)	SU	39.003	24,925	
Subtotal - Direct Programs - Clustered		-	\$24,925	
Direct Programs - Not Clustered Donation of Federal Surplus Personal Property (1) Other Federal Awards	FDMS FDOS	39.003 39.UNK	2,187,403 237,559	
Subtotal - Direct Programs - Not Clustered	1000		\$2,424,962	
Subtotal - U. S. General Services Administration		_	\$2,449,887	
		-	\$2,449,007	
Library of Congress Direct Programs - Clustered Research & Development Cluster: Other Federal Awards	SU	42.UNK	105,364	
Subtotal - Direct Programs - Clustered	30	42.000	\$105,364	
Indirect Programs - Not Clustered		_	φ103,30 4	
Other Federal Awards	SU	42.UNK	6,194	
Subtotal - Indirect Programs - Not Clustered		-	\$6,194	
Subtotal - Library of Congress		_	\$111,558	
National Aeronautics and Space Administration				
Direct Programs - Clustered Research & Development Cluster: Aerospace Education Services Program Technology Transfer Other Federal Awards	SU SU SU	43.001 43.002 43.UNK	970,465 1,343,632 2,292,413	142,472 338,955 24,823
Subtotal - Direct Programs - Clustered		-	\$4,606,510	\$506,250
Direct Programs - Not Clustered		_	+ .,,	<u>++++++++++++++++++++++++++++++++</u>
Aerospace Education Services Program	SU	43.001	87,480	
Technology Transfer Other Federal Awards	FFWCC/ SU FFWCC	43.002 43.UNK	90,218 2,655	17,347
Subtotal - Direct Programs - Not Clustered		-	\$180,353	\$17,347
Indirect Programs - Clustered Research & Development Cluster:		_		<u> </u>
Aerospace Education Services Program	SU SU	43.001	218,758	
Technology Transfer ARRA - Other Federal Awards	SU	43.002 43.UNK	377,901 20,618	
Other Federal Awards	SU	43.UNK	1,882,127	445,818
Subtotal - Indirect Programs - Clustered		-	\$2,499,404	\$445,818
Indirect Programs - Not Clustered Aerospace Education Services Program Other Federal Awards	SU SU	43.001 43.UNK	12,000 182,836	
Subtotal - Indirect Programs - Not Clustered		_	\$194,836	
Subtotal - National Aeronautics and Space Administration		_	\$7,481,103	\$969,415
National Foundation on the Arts and the Humanities		_	,	,
Direct Programs - Clustered				

FEDERAL AWARDING AGENCY / PROGRAM NAME	ADMINISTERING AGENCY	CFDA #	2009-2010 EXPENDITURES	2009-2010 TRANSFERS TO SUBRECIPIENTS
Research & Development Cluster:	011	45.004	22 520	
Promotion of the Arts Grants to Organizations and Individuals Promotion of the Humanities Division of Preservation and Access	SU SU	45.024 45.149	33,538	
Promotion of the Humanities Fellowships and Stipends	SU	45.149	6,000 67,874	
Promotion of the Humanities Research	SU	45.160 45.161	20,054	
Conservation Project Support	SU	45.303	20,034	19,160
National Leadership Grants	SU	45.312	99,733	7,500
Laura Bush 21st Century Librarian Program	SU	45.313	335,516	30,423
Other Federal Awards	SU	45.UNK	7,822	50,425
Subtotal - Direct Programs - Clustered		-	\$597,576	\$57,083
Direct Programs - Not Clustered		_	¢001,010	
ARRA - Promotion of the Arts Grants to Organizations and Individuals	SCC/SU	45.024	100,011	
Promotion of the Arts Grants to Organizations and Individuals	FDOS/ SCC/ SU	45.024	223,146	
Promotion of the Arts Partnership Agreements	FDOS/ SCC/ SU	45.025	815,223	431,356
ARRA - Promotion of the Arts Partnership Agreements	FDOS	45.025	393,700	393,700
Promotion of the Humanities Federal/State Partnership	SCC	45.129	4,500	
Promotion of the Humanities Division of Preservation and Access	SU	45.149	392,127	
Promotion of the Humanities Fellowships and Stipends	SU	45.160	48,479	
Promotion of the Humanities Professional Development	SU	45.163	120,493	
Promotion of the Humanities Public Programs	SU	45.164	173,334	
Museums for America	SU	45.301	91,318	
21st Century Museum Professionals	SU	45.307	162,519	
Museum Grants for African American History and Culture	SU	45.309	50,217	
Grants to States	FDOS/ SU	45.310	9,145,273	3,070,029
National Leadership Grants	SCC/ SU	45.312	294,491	210,578
Laura Bush 21st Century Librarian Program	SU	45.313	194,586	19,800
Subtotal - Direct Programs - Not Clustered		-	\$12,209,417	\$4,125,463
Indirect Programs - Clustered		_		
Research & Development Cluster:				
Promotion of the Humanities Division of Preservation and Access	SU	45.149	1,461	
Grants to States	SU	45.310	23,228	
National Leadership Grants	SU	45.312	12,405	
Laura Bush 21st Century Librarian Program	SU	45.313	47,560	
Subtotal - Indirect Programs - Clustered		_	\$84,654	
Indirect Programs - Not Clustered	000	45.004	00.000	
Promotion of the Arts Grants to Organizations and Individuals	SCC	45.024	20,000	
Promotion of the Arts Partnership Agreements	SCC	45.025	6,313	
Promotion of the Humanities Federal/State Partnership	SCC	45.129	2,000	
Promotion of the Humanities Professional Development	SU	45.163	16,413	
Promotion of the Humanities Public Programs	SU	45.164	20,000	
Promotion of the Humanities We the People	SU	45.168	20,000	
Grants to States Other Federal Awards	SU SU	45.310 45.UNK	72,753 4,406	
Subtotal - Indirect Programs - Not Clustered		-	\$161,885	
Subtotal - National Foundation on the Arts and the Humanities		_	\$13,053,532	
		-	ψ10,000,002	ψ+,102,040
National Science Foundation				
Direct Programs - Clustered Research & Development Cluster:				
Research & Development Cluster: ARRA - Engineering Grants	SU	47.041	65,633	
Engineering Grants	SU	47.041	12,169,621	311,168
Mathematical and Physical Sciences	SU	47.049	47,679,630	5,239,456
Geosciences	SU	47.049	8,276,016	554,062
Computer and Information Science and Engineering	SU	47.070	10,250,710	410,538
ARRA - Biological Sciences	SU	47.074	76,734	10,000
Biological Sciences	SU	47.074	10,144,919	697,282
Social, Behavioral, and Economic Sciences	SU	47.075	2,966,609	147,965
	00	11.070	2,000,000	177,000

FEDERAL AWARDING AGENCY / PROGRAM NAME	ADMINISTERING AGENCY	CFDA #	2009-2010 EXPENDITURES	2009-2010 TRANSFERS TO SUBRECIPIENTS
Education and Human Resources	SU	47.076	11,248,358	734,671
Polar Programs	SU	47.078	843,742	43,013
-	SU	47.078		43,013
ARRA - Polar Programs International Science and Engineering (OISE)	SU	47.078	172,968 666,826	
			,	7 0 2 0
ARRA - Office of Cyberinfrastructure	SU	47.080	143,511	7,920
Office of Cyberinfrastructure	SU	47.080	376,845	90,426
ARRA - Trans-NSF Recovery Act Reasearch Support	SU	47.082	8,497,697	535,766
ARRA - Other Federal Awards	SU	47.UNK	20,416	04 504
Other Federal Awards Subtotal - Direct Programs - Clustered	SU	47.UNK	262,066 \$113,862,301	31,531 \$8,803,798
Direct Programs - Not Clustered		_	ψT13,002,301	40,000,730
Engineering Grants	SU	47.041	122,949	
ARRA - Engineering Grants	SU	47.041	36,692	
Mathematical and Physical Sciences	SU	47.049	166,266	
Geosciences	SU	47.050	62,524	
Computer and Information Science and Engineering	SCC/ SU	47.070	225.734	
Biological Sciences	SU	47.074	402,823	
Social, Behavioral, and Economic Sciences	SU	47.075	366,520	14,926
Education and Human Resources	SCC/SU	47.076	9,679,821	298,953
International Science and Engineering (OISE)	SU	47.079	93,039	11,660
Office of Cyberinfrastructure	SU	47.080	50,626	11,000
ARRA - Trans-NSF Recovery Act Reasearch Support	SU	47.080	213,710	
Subtotal - Direct Programs - Not Clustered	30	47.002	\$11,420,704	\$325,539
Indirect Programs - Clustered		-	<i>Q</i> 11,120,701	<i>\\\\\\\\\\\\\\\\\\\\\\\\\\\\\\\\\\\\\</i>
Research & Development Cluster:				
Engineering Grants	SU	47.041	1,390,784	
Mathematical and Physical Sciences	SU	47.049	2,506,143	
Geosciences	SU	47.050	240,791	
Computer and Information Science and Engineering	SU	47.070	603,655	
Biological Sciences	SU	47.074	1,035,856	
Education and Human Resources	SU	47.076	419,093	
Polar Programs	SU	47.078	94,599	
International Science and Engineering (OISE)	SU	47.079	165,748	
Office of Cyberinfrastructure	SU	47.080	75,542	
ARRA - Trans-NSF Recovery Act Reasearch Support	SU	47.082	156,131	
Trans-NSF Recovery Act Reasearch Support	SU	47.082	70,384	
Other Federal Awards	SU	47.UNK	593,603	
Subtotal - Indirect Programs - Clustered		_	\$7,352,329	
Indirect Programs - Not Clustered		_	+ , ,	
Engineering Grants	SU	47.041	7,189	
Mathematical and Physical Sciences	SU	47.049	11,941	
Geosciences	SU	47.050	35,096	
Computer and Information Science and Engineering	SU	47.070	85,343	
Biological Sciences	SU	47.074	1,833	
Education and Human Resources	SCC/ SU	47.076	44,324	
Subtotal - Indirect Programs - Not Clustered		_	\$185,726	
Subtotal - National Science Foundation		_	\$132,821,060	\$9,129,337
U. S. Small Business Administration				
Direct Programs - Clustered				
Research & Development Cluster:				
8(a) Business Development Program	SU	59.006	160,138	
Small Business Development Centers	SU	59.037	907,165	282,220
Other Federal Awards	SU	59.UNK	92,578	
Subtotal - Direct Programs - Clustered		-	\$1,159,881	\$282,220
Direct Programs - Not Clustered Small Business Development Centers	SCC/ SU	59.037	5,161,202	120,159
· .				,

FEDERAL AWARDING AGENCY / PROGRAM NAME	ADMINISTERING AGENCY	CFDA #	2009-2010 EXPENDITURES	2009-2010 TRANSFERS TO SUBRECIPIENTS
Veterans Business Development	SCC/ SU	59.044	152,879	
Other Federal Awards	CITRUS/ SCC/ SU	59.UNK	573,862	
Subtotal - Direct Programs - Not Clustered		_	\$5,887,943	\$120,159
Indirect Programs - Not Clustered Small Business Development Centers	SU	59.037	146,261	
Subtotal - Indirect Programs - Not Clustered		_	\$146,261	
Subtotal - U. S. Small Business Administration		-	\$7,194,085	\$402,379
U. S. Department of Veterans Affairs				
Direct Programs - Not Clustered				
ARRA - Grants to States for Construction of State Home Facilities	FDVA	64.005	1,093,256	
Grants to States for Construction of State Home Facilities	FDVA	64.005	15,242,700	
Veterans Medical Care Benefits	SU	64.009	11	
Veterans Prosthetic Appliances	SU	64.013	8,619	
Veterans State Domiciliary Care	FDVA	64.014	1,422,865	
Veterans State Nursing Home Care	FDVA	64.015	18,175,267	
Veterans State Hospital Care	SU	64.016	53,614	
Veterans Information and Assistance	SU	64.115	1,346	
Vocational Rehabilitation for Disabled Veterans	SU	64.116	53,890	
Survivors and Dependents Educational Assistance	SCC/ SU	64.117	1,142,712	
Other Federal Awards	SCC/ SU	64.UNK	1,931,133	17,000
Subtotal - Direct Programs - Not Clustered		_	\$39,125,413	\$17,000
Indirect Programs - Not Clustered Veterans State Hospital Care	SU	64.016	3,523	
Subtotal - Indirect Programs - Not Clustered		_	\$3,523	
Subtotal - U. S. Department of Veterans Affairs		_	\$39,128,936	\$17,000
U. S. Environmental Protection Agency				
Direct Programs - Clustered				
Research & Development Cluster:				
Surveys, Studies, Research, Investigations, Demonstrations, and Special Purpose Activities Relating to the Clean Air Act	SU	66.034	68,314	
Congressionally Mandated Projects	SU	66.202	86,590	
Water Pollution Control State, Interstate, and Tribal Program Support	SU	66.419	66,029	
Surveys, Studies, Investigations, Demonstrations, and Training Grants and Cooperative Agreements - Section 104(b)(3) of the Clean Water Act	SU	66.436	777,006	13,580
Water Quality Management Planning	SU	66.454	64,822	
National Estuary Program	SU	66.456	12,876	
Nonpoint Source Implementation Grants	SU	66.460	845,543	
Regional Wetland Program Development Grants	SU	66.461	171,282	
Water Quality Cooperative Agreements	SU	66.463	31,543	
Capitalization Grants for Drinking Water State Revolving Funds	SU	66.468	35,576	
Water Protection Grants to the States	SU	66.474	45,963	
Gulf of Mexico Program	SU	66.475	419,396	65,070
Science To Achieve Results (STAR) Research Program	SU	66.509	222,833	33,077
Office of Research and Development Consolidated Research/Training/Fellowships	SU	66.511	1,888	
Greater Research Opportunities (GRO) Fellowships For Undergraduate Environmental Study	SU	66.513	33,935	
Science To Achieve Results (STAR) Fellowship Program	SU	66.514	148	
P3 Award: National Student Design Competition for Sustainability	SU	66.516	34,515	
Research, Development, Monitoring, Public Education, Training, Demonstrations, and Studies	SU	66.716	94,752	
Source Reduction Assistance	SU	66.717	10,031	
Hazardous Waste Management State Program Support	SU	66.801	72,366	
Other Federal Awards	SU	66.UNK	52,474	
Subtotal - Direct Programs - Clustered		-	\$3,147,882	\$111,727
		-	÷0,1.1.,002	÷,.=/

FEDERAL AWARDING AGENCY / PROGRAM NAME	ADMINISTERING AGENCY	CFDA #	2009-2010 EXPENDITURES	2009-2010 TRANSFERS TO SUBRECIPIENTS
Air Pollution Control Program Support	FDEP/ FDOH	66.001	1,763,059	
State Indoor Radon Grants	FDOH	66.032	194,715	
Surveys, Studies, Research, Investigations, Demonstrations, and Special	FDEP/ FDOH	66.034	653,404	32,905
Purpose Activities Relating to the Clean Air Act	I DEI / I DOII	00.004	000,404	52,505
ARRA - State Clean Diesel Grant Program	FDEP/ FDOT	66.040	283,214	
State Clean Diesel Grant Program	FDEP	66.040	188,048	
Congressionally Mandated Projects	SU	66.202	768	
Water Pollution Control State, Interstate, and Tribal Program Support	FDEP/ SU	66.419	6,245,383	657,568
State Public Water System Supervision	FDEP	66.432	4,352,371	
State Underground Water Source Protection	FDEP	66.433	270,574	
Surveys, Studies, Investigations, Demonstrations, and Training Grants and Cooperative Agreements - Section 104(b)(3) of the Clean Water Act	FFWCC/ SU	66.436	296,305	50,000
ARRA - Water Quality Management Planning	FDEP	66.454	427,792	192,905
Water Quality Management Planning	FDEP/ FFWCC	66.454	569,535	228,467
ARRA - Capitalization Grants for Clean Water State Revolving Funds	FDEP	66.458	52,097,190	52,097,190
Capitalization Grants for Clean Water State Revolving Funds	FDEP	66.458	25,950,193	25,950,193
Nonpoint Source Implementation Grants	FDACS/ FDEP/ FDOH/ SCC/ SU	66.460	8,331,352	5,127,317
Regional Wetland Program Development Grants	FDEP	66.461	101,259	
Wastewater Operator Training Grant Program	SU	66.467	9,145	
Capitalization Grants for Drinking Water State Revolving Funds	FDEP	66.468	23,591,221	21,878,925
ARRA - Capitalization Grants for Drinking Water State Revolving Funds	FDEP	66.468	33,602,851	23,649,324
Beach Monitoring and Notification Program Implementation Grants	FDOH	66.472	561,852	
Water Protection Grants to the States	FDEP/ SU	66.474	226,908	
Gulf of Mexico Program	FDEP/ FFWCC/ SU	66.475	664,771	107,860
Science To Achieve Results (STAR) Fellowship Program	SU	66.514	11,959	
P3 Award: National Student Design Competition for Sustainability	SU	66.516	4,954	
Performance Partnership Grants	FDACS	66.605	1,030,655	
Environmental Information Exchange Network Grant Program and Related Assistance	FDEP	66.608	97,365	
TSCA Title IV State Lead Grants Certification of Lead-Based Paint Professionals	FDOH	66.707	49,995	
Pollution Prevention Grants Program	FDEP	66.708	108,479	
Hazardous Waste Management State Program Support	FDEP	66.801	2,867,296	
Superfund State, Political Subdivision, and Indian Tribe Site-Specific Cooperative Agreements	FDEP	66.802	727,161	
Underground Storage Tank Prevention, Detection and Compliance Program	FDEP	66.804	1,126,128	
ARRA - Leaking Underground Storage Tank Trust Fund Corrective Action Program	FDEP	66.805	2,002,057	
Leaking Underground Storage Tank Trust Fund Corrective Action Program	FDEP	66.805	1,499,843	
ARRA - Brownfield Job Training Cooperative Agreements	SCC	66.815	134,166	
State and Tribal Response Program Grants	FDEP	66.817	1,252,989	
Environmental Education Grants	SU	66.951	8,354	
Subtotal - Direct Programs - Not Clustered Indirect Programs - Clustered		-	\$171,303,311	\$129,972,654
Research & Development Cluster: Surveys, Studies, Investigations, Demonstrations, and Training Grants and Cooperative Agreements - Section 104(b)(3) of the Clean Water Act	SU	66.436	262,242	133,270
Targeted Watersheds Grants	SU	66.439	3,497	
National Estuary Program	SU	66.456	24,854	
Science To Achieve Results (STAR) Research Program	SU	66.509	78,475	
Surveys, Studies, Investigations and Special Purpose Grants within the Office of Research and Development	SU	66.510	34,506	
Other Federal Awards	SU	66.UNK	182,726	
Subtotal - Indirect Programs - Clustered		_	\$586,300	\$133,270
Indirect Programs - Not Clustered Surveys, Studies, Investigations, Demonstrations, and Training Grants and Cooperative Agreements - Section 104(b)(3) of the Clean Water Act	SU	66.436	87,525	

FEDERAL AWARDING AGENCY / PROGRAM NAME	ADMINISTERING AGENCY	CFDA #	2009-2010 EXPENDITURES	2009-2010 TRANSFERS TO SUBRECIPIENTS
National Estuary Program	SU	66.456	101,800	
Brownfields Assessment and Cleanup Cooperative Agreements	SU	66.818	3,886	
Other Federal Awards	SU	66.UNK	56,430	3,500
Subtotal - Indirect Programs - Not Clustered		-	\$249,641	\$3,500
Subtotal - U. S. Environmental Protection Agency		_	\$175,287,134	\$130,221,151
		_	ψ173,207,13 4	ψ130,221,131
U. S. Nuclear Regulatory Commission				
Direct Programs - Clustered				
Research & Development Cluster:	SU	77.006	74,780	
U. S. Nuclear Regulatory Commission Nuclear Education Grant Program U.S. Nuclear Regulatory Commission Scholarship and Fellowship	SU	77.008	,	
Program	30	77.008	173,187	
Subtotal - Direct Programs - Clustered		_	\$247,967	
Direct Programs - Not Clustered				
U. S. Nuclear Regulatory Commission Nuclear Education Grant Program	SCC	77.006	150,000	
U.S. Nuclear Regulatory Commission Scholarship and Fellowship Program	SCC	77.008	26,841	
Subtotal - Direct Programs - Not Clustered		_	\$176,841	
Subtotal - U. S. Nuclear Regulatory Commission		_	\$424,808	
U. S. Department of Energy				
Direct Programs - Clustered				
Research & Development Cluster:				
Inventions and Innovations	SU	81.036	80,259	
ARRA - State Energy Program	SU	81.041	165,445	
State Energy Program	SU	81.041	3,989	
ARRA - Weatherization Assistance for Low-Income Persons	SU	81.042	448,229	75,000
ARRA - Office of Science Financial Assistance Program	SU	81.049	628,867	
Office of Science Financial Assistance Program	SU	81.049	12,376,213	568,325
University Coal Research	SU	81.057	91,199	
Conservation Research and Development	SU	81.086	2,679,931	910,734
ARRA - Renewable Energy Research and Development	SU	81.087	807,804	
Renewable Energy Research and Development	SU	81.087	4,863,863	586,380
Fossil Energy Research and Development	SU	81.089	706,070	
Office of Environmental Waste Processing	SU	81.104	4,324,799	
Stewardship Science Grant Program	SU	81.112	398,174	
Defense Nuclear Nonproliferation Research	SU	81.113	185,766	
Energy Efficiency and Renewable Energy Information Dissemination, Outreach, Training and Technical Analysis/Assistance	SU	81.117	184,349	128,798
State Energy Program Special Projects	SU	81.119	188,767	
Nuclear Energy Research, Development and Demonstration	SU	81.121	149,426	
ARRA - Energy Efficiency and Conservation Block Grant Program	SU	81.128	122,913	
(EECBG) ARRA - Other Federal Awards	SU		1 111 205	770 959
Other Federal Awards	SU	81.UNK 81.UNK	1,144,385 1,092,346	770,858
Subtotal - Direct Programs - Clustered		_	\$30,642,794	\$3,040,095
Direct Programs - Not Clustered		-	. , ,	, , <u>, , _</u>
State Energy Program	FDEP/ FEOG/ SU	81.041	1,790,136	812,532
ARRA - State Energy Program	FEOG	81.041	14,336,649	14,094,474
ARRA - Weatherization Assistance for Low-Income Persons	FDCA	81.042	21,287,337	19,289,025
Weatherization Assistance for Low-Income Persons	FDCA	81.042	5,865,366	5,792,464
Regional Biomass Energy Programs	SU	81.079	126,031	
State Energy Program Special Projects	FEOG	81.119	0	
Nuclear Energy Research, Development and Demonstration	SU	81.121	10,000	
ARRA - Electricity Delivery and Energy Reliability, Research, Development and Analysis	FPSC	81.122	115,873	
ARRA - Energy Efficient Appliance Rebate Program (EEARP)	FEOG	81.127	2,327,055	2,327,055

FEDERAL AWARDING AGENCY / PROGRAM NAME	ADMINISTERING AGENCY	CFDA #	2009-2010 T EXPENDITURES S	2009-2010 RANSFERS TO UBRECIPIENTS
ARRA - Energy Efficiency and Conservation Block Grant Program (EECBG)	FEOG	81.128	147,792	46,990
Subtotal - Direct Programs - Not Clustered		_	\$46,006,239	\$42,362,540
Indirect Programs - Clustered		=		
Research & Development Cluster:				
Inventions and Innovations	SU	81.036	292,277	
ARRA - Office of Science Financial Assistance Program	SU	81.049	119,619	
Office of Science Financial Assistance Program	SU	81.049	1,131,655	23,446
University Coal Research	SU	81.057	36,973	
Renewable Energy Research and Development	SU	81.087	746,777	
Fossil Energy Research and Development	SU	81.089	176,135	
Stewardship Science Grant Program	SU	81.112	22,224	
Defense Nuclear Nonproliferation Research	SU	81.113	47,481	
Energy Efficiency and Renewable Energy Information Dissemination, Outreach, Training and Technical Analysis/Assistance	SU	81.117	143,880	5,000
Nuclear Energy Research, Development and Demonstration	SU	81.121	26,808	
ARRA - Industrial Carbon Capture and Storage (CCS) Application	SU	81.134	6,490	
Other Federal Awards	SU	81.UNK	2,305,849	54,646
ARRA - Other Federal Awards	SU	81.UNK	10,444	
Subtotal - Indirect Programs - Clustered Indirect Programs - Not Clustered		-	\$5,066,612	\$83,092
ARRA - Other Federal Awards	SU	81.UNK	8,949	
Other Federal Awards	SU	81.UNK	54,375	
Subtotal - Indirect Programs - Not Clustered		-	\$63,324	
Subiotal - Indirect Programs - Not Clustered		-	#03,324	
Subtotal - U. S. Department of Energy		-	\$81,778,969	\$45,485,727
U. S. Department of Education				
Direct Programs - Clustered				
Early Intervention Services Cluster:				
Special Education-Grants for Infants and Families	FDOE/ FDOH/ SU	84.181	26,324,018	16,557,380
ARRA - Special Education - Grants for Infants and Families	FDOH/ SCC/ SU	84.393	10,125,210	8,673,104
Education of Homeless Childer and Youth Cluster				
Education for Homeless Children and Youth	FDOE/ SU	84.196	3,331,716	3,157,052
ARRA - Education for Homeless Children and Youth	FDOE/ SU	84.387	1,702,111	1,700,663
Independent Living Services for Older Individuals Who Are Blind Cluster Rehabilitation Services Independent Living Services for Older Individuals Who are Blind	FDOE/ SCC	84.177	3,256,666	
ARRA - Independent Living Services for Older Individuals Who are Blind	FDOE	84.399	678,766	
Independent Living State Grants Cluster	TDOL	04.000	070,700	
Independent Living State Grants	FDOE	84.169	1,017,419	
ARRA - Independent Living State Grants	FDOE	84.398	476,734	
Research & Development Cluster:				
Adult Education - Basic Grants to States	SU	84.002	9,869	
ARRA - Adult Education - Basic Grants to States	SU	84.002	11,273	
Title I Grants to Local Educational Agencies	SU	84.010	53,256	36,958
National Resource Contars Program for Earsign Language and Area		84.015	360,380	
National Resource Centers Program for Foreign Language and Area Studies or Foreign Language and International Studies Program and Foreign Language and Area Studies Fellowship Program	SU	04.013	,	
Studies or Foreign Language and International Studies Program and Foreign Language and Area Studies Fellowship Program	SU	84.019	3,323	
Studies or Foreign Language and International Studies Program and				
Studies or Foreign Language and International Studies Program and Foreign Language and Area Studies Fellowship Program Overseas Programs - Faculty Research Abroad	SU	84.019	3,323	
Studies or Foreign Language and International Studies Program and Foreign Language and Area Studies Fellowship Program Overseas Programs - Faculty Research Abroad Overseas Programs - Doctoral Dissertation Research Abroad	SU SU	84.019 84.022	3,323 64,080	
Studies or Foreign Language and International Studies Program and Foreign Language and Area Studies Fellowship Program Overseas Programs - Faculty Research Abroad Overseas Programs - Doctoral Dissertation Research Abroad Special Education Grants to States	รบ รบ รบ	84.019 84.022 84.027	3,323 64,080 4,387,573	
Studies or Foreign Language and International Studies Program and Foreign Language and Area Studies Fellowship Program Overseas Programs - Faculty Research Abroad Overseas Programs - Doctoral Dissertation Research Abroad Special Education Grants to States Higher Education Institutional Aid	รบ รบ รบ รบ	84.019 84.022 84.027 84.031	3,323 64,080 4,387,573 75,306	72,356
Studies or Foreign Language and International Studies Program and Foreign Language and Area Studies Fellowship Program Overseas Programs - Faculty Research Abroad Overseas Programs - Doctoral Dissertation Research Abroad Special Education Grants to States Higher Education Institutional Aid TRIO Upward Bound	รบ รบ รบ รบ รบ	84.019 84.022 84.027 84.031 84.047	3,323 64,080 4,387,573 75,306 955,790	72,356
Studies or Foreign Language and International Studies Program and Foreign Language and Area Studies Fellowship Program Overseas Programs - Faculty Research Abroad Overseas Programs - Doctoral Dissertation Research Abroad Special Education Grants to States Higher Education Institutional Aid TRIO Upward Bound Fund for the Improvement of Postsecondary Education	รบ รบ รบ รบ รบ รบ	84.019 84.022 84.027 84.031 84.047 84.116	3,323 64,080 4,387,573 75,306 955,790 913,641	72,356
Studies or Foreign Language and International Studies Program and Foreign Language and Area Studies Fellowship Program Overseas Programs - Faculty Research Abroad Overseas Programs - Doctoral Dissertation Research Abroad Special Education Grants to States Higher Education Institutional Aid TRIO Upward Bound Fund for the Improvement of Postsecondary Education Minority Science and Engineering Improvement	รบ รบ รบ รบ รบ รบ รบ	84.019 84.022 84.027 84.031 84.047 84.116 84.120	3,323 64,080 4,387,573 75,306 955,790 913,641 166,705	72,356
Studies or Foreign Language and International Studies Program and Foreign Language and Area Studies Fellowship Program Overseas Programs - Faculty Research Abroad Overseas Programs - Doctoral Dissertation Research Abroad Special Education Grants to States Higher Education Institutional Aid TRIO Upward Bound Fund for the Improvement of Postsecondary Education Minority Science and Engineering Improvement Rehabilitation Long-Term Training	รบ รบ รบ รบ รบ รบ รบ	84.019 84.022 84.027 84.031 84.047 84.116 84.120 84.129	3,323 64,080 4,387,573 75,306 955,790 913,641 166,705 164,442	72,356

DERAL AWARDING AGENCY / PROGRAM NAME	ADMINISTERING AGENCY	CFDA #	2009-2010 EXPENDITURES	2009-2010 TRANSFERS SUBRECIPIEN
Safe and Drug-Free Schools and Communities National Programs	SU	84.184	25,699	
Safe and Drug-Free Schools and Communities State Grants	SU	84.186	256,907	
Graduate Assistance in Areas of National Need	SU	84.200	713,576	
Fund for the Improvement of Education	SU	84.215	22,065	
	SU		,	
TRIO McNair Post-Baccalaureate Achievement		84.217	210,547	
Centers for International Business Education	SU	84.220	342,887	
Twenty-First Century Community Learning Centers	SU	84.287	1,464,993	
Education Research, Development and Dissemination	SU	84.305	4,647,128	648,69
Education Technology State Grants	SU	84.318	7	
Special Education - State Personnel Development	SU	84.323	400,336	
Research in Special Education	SU	84.324	1,984,120	698,63
Special Education - Personnel Development to Improve Services and Results for Children with Disabilities	SU	84.325	3,559,813	
Comprehensive School Reform Demonstration	SU	84.332	401,215	214,88
International Education Technological Innovation and Cooperation for Foreign Information Access	SU	84.337	123,275	
Reading First State Grants	SU	84.357	683,428	506,95
Mathematics and Science Partnerships	SU	84.366	2,834,687	499,71
Improving Teacher Quality State Grants	SU	84.367	693,854	139,54
ARRA - State Fiscal Stabilization Fund (SFSF) - Education State Grants	SU	84.394	2,801,982	
ARRA - State Fiscal Stabilization Fund (SFSF) - Government Services	SU	84.397	7,748,050	406,28
ARRA - Other Federal Awards	SU	84.UNK	46,416	
School Improvement Grants Cluster	00	04.0141	40,410	
School Improvement Grants	FDOE	84.377	11,776,804	10,769,67
Special Education Cluster:	1 DOL	04.077	11,770,004	10,700,07
ARRA - Special Education Grants to States	SU	84.027	25,828	
Special Education Grants to States	FDOC/ FDOE/ FSDB/ SCC/ SU	84.027	599,873,653	571,165,58
Special Education Preschool Grants	FDOE/ FSDB/ SU	84.173	15,386,161	15,331,32
ARRA - Special Education Grants to States	FDOC/ FDOE/ FSDB/ SU	84.391	274,250,254	273,627,26
ARRA - Special Education - Preschool Grants	FDOE/ FSDB	84.392	7,611,241	7,606,42
State Fiscal Stabilization Fund Cluster: ARRA - State Fiscal Stabilization Fund (SFSF) - Education State Grants	FDOE/ SCC/ SU	84.394	1,099,974,120	891,716,66
ARRA - State Fiscal Stabilization Fund (SFSF) - Government Services	FAWI/ FDOE/ FSDB/ SCC/ SU	84.397	271,598,598	167,396,80
Statewide Data Systems Cluster				
Statewide Data Systems	FDOE	84.372	268,604	
Student Financial Aid Cluster:				
ARRA - Federal Supplemental Educational Opportunity Grants	SU	84.007	5,766	
Federal Supplemental Educational Opportunity Grants	SCC/ SU	84.007	16,959,520	
Federal Family Education Loans	SCC/ SU	84.032	901,034,847	
Federal Work-Study Program	SCC/ SU	84.033	24,348,856	
Federal Perkins Loan Program Federal Capital Contributions	SCC/ SU	84.038	88,916,516	
Federal Pell Grant Program	SCC/ SU	84.063	1,079,766,318	
Federal Direct Student Loans	SCC/ SU	84.268	891,022,843	
Academic Competitiveness Grants	SCC/ SU	84.375	23,674,303	
National Science and Mathematics Access to Retain Talent (SMART) Grants	SCC/ SU	84.376	17,653,105	
ARRA - Teacher Education Assistance for College and Higher Education Grants (TEACH Grants)	SCC	84.379	59,996	
Teacher Education Assistance for College and Higher Education Grants (TEACH Grants)	SCC/ SU	84.379	1,067,127	
Title I, Part A Cluster: ARRA - Title I Grants to Local Educational Agencies	SU	84.010	20,277	
Title I Grants to Local Educational Agencies	FDOC/ FDOE/ FSDB/ SU	84.010 84.010	619,866,366	612,035,06
-				
ARRA - Title I Grants to Local Educational Agencies	FDOE/ FSDB/ SU	84.389	198,930,515	198,660,75
TRIO Cluster:	800/011	04 040	6 000 404	
TRIO Student Support Services	SCC/ SU	84.042	6,022,161	
TRIO Talent Search	SCC/ SU	84.044	3,133,494	
TRIO Upward Bound	SCC/ SU	84.047	5,336,387	
TRIO Educational Opportunity Centers	SCC	84.066	1,264,981	

FEDERAL AWARDING AGENCY / PROGRAM NAME	ADMINISTERING AGENCY	CFDA #	2009-2010 EXPENDITURES	2009-2010 TRANSFERS TO SUBRECIPIENTS
TRIO McNair Post-Baccalaureate Achievement Vocational Rehabilitation Cluster:	SU	84.217	446,709	
Rehabilitation Services Vocational Rehabilitation Grants to States	FDOE/ SU	84.126	111,677,776	
ARRA - Rehabilitation Services-Vocational Rehabilitation Grants to States	FDOE	84.390	17,092,256	
Subtotal - Direct Programs - Clustered		-	\$6,374,699,109	\$2,781,621,792
Direct Programs - Not Clustered		_		
Adult Education - Basic Grants to States	FDOC/ FDOE/ SCC/ SU	84.002	32,421,797	24,408,538
Civil Rights Training and Advisory Services	SCC	84.004	5,671	
Migrant Education State Grant Program	FDOE/ SU	84.011	22,977,516	22,598,755
Title I Program for Neglected and Delinquent Children	FDOC/ FDOE	84.013	368,453	1,358
National Resource Centers Program for Foreign Language and Area Studies or Foreign Language and International Studies Program and Foreign Language and Area Studies Fellowship Program	SU	84.015	1,352,045	8,300
Overseas Programs - Faculty Research Abroad	SU	84.019	128,092	
Overseas Programs - Group Projects Abroad	SU	84.021	89,451	
Overseas Programs - Doctoral Dissertation Research Abroad	SU	84.022	104,700	
Higher Education Institutional Aid	SCC/ SU	84.031	20,763,785	
Federal Family Education Loans	FDOE	84.032	707,749,653	
Perkins Loan Cancellations	SCC/ SU	84.037	279,972	
Career and Technical Education Basic Grants to States	FDOC/ FDOE/ FSDB/ SCC/ SU	84.048	63,279,849	37,360,609
Career and Technical Education National Programs	FDOE/ SU	84.051	64,084	
Leveraging Educational Assistance Partnership	FDOE/ SCC	84.069	3,577,317	
Fund for the Improvement of Postsecondary Education	SCC/ SU	84.116	2,475,518	148,035
Minority Science and Engineering Improvement	SCC/ SU	84.120	356,298	
Rehabilitation Long-Term Training	SU	84.129	2,891	
National Institute on Disability and Rehabilitation Research	SU	84.133	437,452	34,200
Migrant Education High School Equivalency Program	SU	84.141	320,129	10.001
Migrant Education Coordination Program	FDOE	84.144	34,731	18,024
Migrant Education College Assistance Migrant Program	SU	84.149	215,924	
Business and International Education Projects	SU	84.153	54,989	
Javits Fellowships	SU FDOE/ SCC/ SU	84.170 84.184	21,426 1,188,024	
Safe and Drug-Free Schools and Communities National Programs Byrd Honors Scholarships	FDOE/ SCC/ SU	84.185	2,132,645	
Safe and Drug-Free Schools and Communities State Grants	FDLE/ FDOE/ FSDB/ SU	84.186	13,816,703	13,183,367
Supported Employment Services for Individuals with Significant Disabilities	FDOE	84.187	952.167	10,100,007
Graduate Assistance in Areas of National Need	SU	84.200	87,042	
Javits Gifted and Talented Students Education Grant Program	SU	84.206	206,300	
Even Start State Educational Agencies	FAWI/ FDOE/ SCC	84.213	3,464,042	2.907.940
Fund for the Improvement of Education	SU	84.215	11,790	_,,
Centers for International Business Education	SCC/ SU	84.220	346,290	
Assistive Technology	FDOE	84.224	915,254	
Rehabilitation Services Demonstration and Training Programs	SU	84.235	541	
Tech-Prep Education	FDOE/ SCC	84.243	3,125,248	2,803,041
Rehabilitation Training State Vocational Rehabilitation Unit In-Service Training	FDOE	84.265	176,716	
Charter Schools	FDOE/ SCC/ SU	84.282	17,358,688	16,648,287
Twenty-First Century Community Learning Centers	FDOE/ SCC/ SU	84.287	45,056,732	43,861,244
Education Research, Development and Dissemination	SU	84.305	667,458	164,966
Parental Information and Resource Centers	SU	84.310	732,189	74,908
Education Technology State Grants	FDOE/ FSDB/ SU	84.318	5,964,279	5,019,078
Special Education - State Personnel Development Research in Special Education	FDOE/ SCC/ SU SU	84.323 84.324	414,719 394,003	48,881
Special Education - Personnel Development to Improve Services and Results for Children with Disabilities	SU	84.325	4,126,362	440,400
Special Education Technical Assistance and Dissemination to Improve Services and Results for Children with Disabilities	SU	84.326	2,084,565	440,438
Grants to States for Workplace and Community Transition Training for Incarcerated Individuals	FDOC/ SCC	84.331	1,000,478	270 005
Gaining Early Awareness and Readiness for Undergraduate Programs	FDOE/ SCC/ SU	84.334	2,037,563	278,905

FEDERAL AWARDING AGENCY / PROGRAM NAME	ADMINISTERING AGENCY	CFDA #	2009-2010 EXPENDITURES	2009-2010 TRANSFERS TO SUBRECIPIENTS
	222/21/		070.004	
Child Care Access Means Parents in School	SCC/ SU	84.335	876,064	
International Education Technological Innovation and Cooperation for Foreign Information Access	SU	84.337	11,186	
Transition to Teaching	FDOE/ SCC/ SU	84.350	1,598,782	227,980
Reading First State Grants	FDOE/ SU	84.357	13,644,158	9,760,923
Rural Education	FDOE	84.358	2,972,115	2,871,190
Voluntary Public School Choice	FDOE/SU	84.361	2,112,858	1,899,516
English Language Acquisition Grants	FDOE	84.365	45,046,711	36,991,787
Mathematics and Science Partnerships	FDOE/ SU	84.366	4,791,425	1,894,552
Improving Teacher Quality State Grants	FDOC/ FDOE/ FSDB/ SU	84.367	128,965,037	125,046,609
Grants for State Assessments and Related Activities	FDOE/ SU	84.369	962,783	-,,
College Access Challenge Grant Program	FDOE/ SCC/ SU	84.378	3,038,376	
ARRA - Education Technology State Grants	FDOE/ SU	84.386	7,527,600	7,472,599
Other Federal Awards	FDOE/ SCC/ SU	84.UNK	3,398,026	8,513
ARRA - Other Federal Awards	SU	84.UNK	286,931	-,
Subtotal - Direct Programs - Not Clustered		_	\$1,178,573,593	\$356,182,543
Indirect Programs - Clustered		_	, , ,, ,, ,, ,, ,,	···· · · · · · · · · ·
Early Intervention Services Cluster:				
ARRA - Special Education-Grants for Infants and Families	SU	84.181	28,516	
Research & Development Cluster:				
Fund for the Improvement of Postsecondary Education	SU	84.116	42,357	
National Institute on Disability and Rehabilitation Research	SU	84.133	151,723	
Graduate Assistance in Areas of National Need	SU	84.200	23,993	
Fund for the Improvement of Education	SU	84.215	1,195,724	
Assistive Technology	SU	84.224	57,003	
Comprehensive Centers	SU	84.283	406,655	15,000
Education Research, Development and Dissemination	SU	84.305	305,430	
Research in Special Education	SU	84.324	639,932	
Arts in Education	SU	84.351	7,292	
English Language Acquisition Grants	SU	84.365	65,266	
Improving Teacher Quality State Grants	SU	84.367	5,006	
Other Federal Awards	SU	84.UNK	38,804	
Special Education Cluster:	011	04.007	00.050	
Special Education Grants to States	SU	84.027	86,259	
State Fiscal Stabilization Fund Cluster:	SCC	84,394	144 409	
ARRA - State Fiscal Stabilization Fund (SFSF) - Education State Grants	SCC/ SU		144,408 39.695	
ARRA - State Fiscal Stabilization Fund (SFSF) - Government Services	300/30	84.397	39,095	
Teacher Incentive Fund Cluster Teacher Incentive Fund	SU	84.374	184,346	
Title I, Part A Cluster:	00	04.074	104,040	
Title I Grants to Local Educational Agencies	SU	84.010	240	
Subtotal - Indirect Programs - Clustered		-	\$3,422,649	\$15,000
Indirect Programs - Not Clustered		_		
Adult Education - Basic Grants to States	SCC/ SU	84.002	339,105	
Higher Education Institutional Aid	SCC	84.031	150,358	
Career and Technical Education Basic Grants to States	SCC	84.048	57,842	
Fund for the Improvement of Postsecondary Education	SCC/ SU	84.116	15,311	
National Institute on Disability and Rehabilitation Research	SU	84.133	7,472	
Magnet Schools Assistance	SU	84.165	165,772	
Safe and Drug-Free Schools and Communities National Programs	SU	84.184	192,218	
Fund for the Improvement of Education	SCC/ SU	84.215	183,821	
Assistive Technology	SU	84.224	96,338	
Comprehensive Centers	SU	84.283	272,296	
Twenty-First Century Community Learning Centers	SU	84.287	65,027	
Ready-To-Learn Television	SU	84.295	45,627	
Civic Education - Cooperative Education Exchange Program	SCC/ SU	84.304	72,528	
Education Research, Development and Dissemination	SU	84.305	21,945	
Parental Information and Resource Centers	SU	84.310	69,311	
Education Technology State Grants	SU	84.318	4,917	

FEDERAL AWARDING AGENCY / PROGRAM NAME	ADMINISTERING AGENCY	CFDA #	2009-2010 EXPENDITURES	2009-2010 TRANSFERS TO SUBRECIPIENTS
Research in Special Education	SU	84.324	233,614	
Special Education Technical Assistance and Dissemination to Improve Services and Results for Children with Disabilities	SU	84.326	163,654	
Gaining Early Awareness and Readiness for Undergraduate Programs	SU	84.334	145,849	
Transition to Teaching	SCC	84.350	129,104	
Arts in Education	SU	84.351	107,373	
Voluntary Public School Choice	SU	84.361	323,960	
English Language Acquisition Grants	SU	84.365	19,053	
Mathematics and Science Partnerships	SU	84.366	126,573	
Improving Teacher Quality State Grants	SCC/SU	84.367	45,904	0.405
Other Federal Awards	SCC/ SU	84.UNK	396,645	6,185
Subtotal - Indirect Programs - Not Clustered		_	\$3,451,617	\$6,185
Subtotal - U. S. Department of Education		-	\$7,560,146,968	\$3,137,825,520
Scholarship Foundation				
Direct Programs - Clustered				
Research & Development Cluster: Other Federal Awards	SU	85.UNK	21	
Subtotal - Direct Programs - Clustered		_	\$21	
Subtotal - Scholarship Foundation		_	\$21	
National Archives and Records Administration		_		
Direct Programs - Not Clustered				
National Archives Reference Services Historical Research National Historical Publications and Records Grants	SU FDOS/ SU	89.001 89.003	296 38,980	
Subtotal - Direct Programs - Not Clustered		-	\$39,276	
Subtotal - National Archives and Records Administration		_	\$39,276	
Election Assistance Commission		_		
Direct Programs - Clustered				
Research & Development Cluster: Help America Vote College Program	SU	90.400	23,273	
Subtotal - Direct Programs - Clustered		-	\$23,273	
Direct Programs - Not Clustered Help America Vote Act Requirements Payments	FDLE/ FDOS	90.401	14,257,748	2,433,996
Subtotal - Direct Programs - Not Clustered		-	\$14,257,748	\$2,433,996
Subtotal - Election Assistance Commission		-	\$14,281,021	\$2,433,996
U. S. Department of Health and Human Services		_	····	· · · ·
Direct Programs - Clustered				
Aging Cluster:				
Special Programs for the Aging Title III, Part B Grants for Supportive Services and Senior Centers	FDOEA	93.044	30,593,864	28,294,147
Special Programs for the Aging Title III, Part C Nutrition Services	FDOEA	93.045	37,143,288	34,024,052
Nutrition Services Incentive Program	FDOEA	93.053	7,630,210	7,204,563
ARRA - Aging Home-Delivered Nutrition Services for States	FDOEA	93.705	1,336,564	1,336,564
ARRA - Aging Congregate Nutrition Services for States CCDF - Child Care Cluster:	FDOEA	93.707	2,408,591	2,408,591
Child Care and Development Block Grant	FAWI/ FDCFS/ FDOH/ SCC/ SU	93.575	253,241,145	237,222,997
Child Care Mandatory and Matching Funds of the Child Care and Development Fund	FAWI	93.596	121,238,012	121,238,012
ARRA - Child Care and Development Block Grant	FAWI/ SU	93.713	54,819,025	53,549,780
Child Care and Development Block Grant	SCC	93.713	58,232	, ,
CSBG Cluster: Community Services Block Grant	FDCA	93.569	15,340,788	14,565,956
ARRA - Community Services Block Grant	FDCA	93.509 93.710	10,395,083	10,394,810
Head Start Cluster:	. 20, (. 3,000,000	

DERAL AWARDING AGENCY / PROGRAM NAME	ADMINISTERING AGENCY	CFDA #	2009-2010 EXPENDITURES	2009-2010 TRANSFERS TO SUBRECIPIENTS
Head Start	SU	93.600	1,253,248	244,140
ARRA - Head Start	SU	93.708	34,534	18,150
Health Centers Cluster:	55.011			
Consolidated Health Centers (Community Health Centers, Migrant Health Centers, Health Care for the Homeless, Public Housing Primary Care, and School Based Health Centers)	FDOH	93.224	8,341,644	
ARRA - Grants to Health Center Programs	FDOH	93.703	2,642,977	
Immunization Cluster:			_,,	
Immunization Grants (1)	FDOH/ SU	93.268	206.451.298	
ARRA - Immunization	FDOH	93.712	1,161,151	
Medicaid Cluster:			, - , -	
State Medicaid Fraud Control Units	FDLA	93.775	11,882,793	
State Survey and Certification of Health Care Providers and Suppliers	FAHCA/ FDOH/ SU	93.777	19,200,743	
ARRA - Medical Assistance Program	FAHCA	93.778	2,083,957,493	
Medical Assistance Program	FAHCA/ FAPD/ FDCFS/	93.778	10,135,856,207	35,377,126
·	FDOEA/ FDOH/ SU	93.110	10,133,030,207	55,577,120
Research & Development Cluster:	611	02 015	44.005	
HIV Prevention Programs for Women	SU	93.015	44,905	
Special Programs for the Aging Title IV and Title II Discretionary Projects	SU	93.048	13,819	~~ ~ ~
Innovations in Applied Public Health Research	SU	93.061	561,185	80,942
Public Health Emergency Preparedness (1)	SU	93.069	134,467	
Environmental Public Health and Emergency Response	SU	93.070	62,469	
Healthy Marriage Promotion and Responsible Fatherhood Grants	SU	93.086	652,584	
Food and Drug Administration Research	SU	93.103	192,666	131,591
Maternal and Child Health Federal Consolidated Programs	SU	93.110	14,863	4,004
Environmental Health	SU	93.113	1,457,479	187,779
Oral Diseases and Disorders Research	SU	93.121	6,151,850	225,260
Nurse Anesthetist Traineeships	SU	93.124	17,816	
Injury Prevention and Control Research and State and Community Based Programs	SU	93.136	5,693	
NIEHS Superfund Hazardous Substances Basic Research and Education	SU	93.143	152,694	
Coordinated Services and Access to Research for Women, Infants, Children, and Youth	SU	93.153	466,760	102,750
Rural Health Research Centers	SU	93.155	79,817	
Health Program for Toxic Substances and Disease Registry	SU	93.161	62	
Human Genome Research	SU	93.172	325,918	82,596
Research Related to Deafness and Communication Disorders	SU	93.173	4,387,485	145,006
Research and Training in Complementary and Alternative Medicine	SU	93.213	169,445	1.10,000
Research on Healthcare Costs, Quality and Outcomes	SU	93.226	304,832	48,087
Grants for Dental Public Health Residency Training	SU	93.226	41,761	40,007
, ,	SU		8.645.330	1 200 600
Mental Health Research Grants Substance Abuse and Mental Health Services Projects of Regional and National Significance	SU	93.242 93.243	8,645,330 18,957	1,308,600
Advanced Nursing Education Grant Program	SU	93.247	161 000	
6			161,990	
Occupational Safety and Health Program	SU	93.262	64,590	
Nurse Faculty Loan Program (NFLP)	SU	93.264	143,208	
Alcohol National Research Service Awards for Research Training	SU	93.272	79,059	
Alcohol Research Programs	SU	93.273	6,051,293	186,887
ARRA - Drug Abuse and Addiction Research Programs	SU	93.279	164,904	
Drug Abuse and Addiction Research Programs	SU	93.279	5,803,420	123,390
Mental Health Research Career/Scientist Development Awards	SU	93.281	272,023	
Mental Health National Research Service Awards for Research Training	SU	93.282	4,602	
Centers for Disease Control and Prevention Investigations and Technical Assistance	SU	93.283	363,602	
Discovery and Applied Research for Technological Innovations to Improve Human Health	SU	93.286	1,981,418	39,917
Minority Health and Health Disparities Research	SU	93.307	4,022,669	610,833
Trans-NIH Research Support	SU	93.310	642,758	62,327
Advanced Nursing Education Traineeships	SU	93.358	131,707	*
			. , •••	
Nursing Research	SU	93.361	2,179,415	83,963

EDERAL AWARDING AGENCY / PROGRAM NAME	ADMINISTERING AGENCY	CFDA #	2009-2010 EXPENDITURES	2009-2010 TRANSFERS TO SUBRECIPIENTS
Cancer Cause and Prevention Research	SU	93.393	2,888,060	355,822
Cancer Detection and Diagnosis Research	SU	93.394	870,711	58,924
Cancer Treatment Research	SU	93.395	2,745,847	94,947
Cancer Biology Research	SU	93.396	1,087,619	
Cancer Research Manpower	SU	93.398	795,005	
Cancer Control	SU	93.399	1,550,863	44,250
ARRA - Public Health Traineeship Program	SU	93.405	11,267	
ARRA - Scholarships for Disadvantaged Students	SU	93.407	301,946	
Promoting Safe and Stable Families	SU	93.556	676	
Head Start	SU	93.600	183,579	
Social Services Research and Demonstration	SU	93.647	62,526	
Foster Care Title IV-E	SU	93.658	285,972	
Family Violence Prevention and Services/Grants for Battered Women s Shelters Grants to States and Indian Tribes	SU	93.671	306,167	
Trans-NIH Recovery Act Research Support	SU	93.701	46,136	
ARRA - Trans-NIH Recovery Act Research Support	SU	93.701	31,895,735	10,909,251
ARRA - Health Information Technology Regional Extension Centers Program	SU	93.718	31,903	
Children s Health Insurance Program	SU	93.767	552,777	
Medical Assistance Program	SU	93.778	1,517,348	47,424
ARRA - Cardiovascular Diseases Research	SU	93.837	365,305	
Cardiovascular Diseases Research	SU	93.837	10,929,259	922,325
Lung Diseases Research	SU	93.838	1,332,378	,
Blood Diseases and Resources Research	SU	93.839	4,343,140	12,870
Arthritis, Musculoskeletal and Skin Diseases Research	SU	93.846	3,841,060	353,786
Diabetes, Digestive, and Kidney Diseases Extramural Research	SU	93.847	14,912,948	5,586,907
Extramural Research Programs in the Neurosciences and Neurological	SU	93.853	14,394,294	1,399,235
Disorders				
Allergy, Immunology and Transplantation Research	SU	93.855	18,687,919	1,964,504
Microbiology and Infectious Diseases Research	SU	93.856	1,294,777	318,412
ARRA - Biomedical Research and Research Training	SU	93.859	48,018	
Biomedical Research and Research Training	SU	93.859	19,065,298	2,410,269
Child Health and Human Development Extramural Research	SU	93.865	8,192,001	576,348
Aging Research	SU	93.866	9,212,865	1,528,071
Vision Research	SU	93.867	6,401,668	357,385
Medical Library Assistance	SU	93.879	173,278	
Health Care and Other Facilities	SU	93.887	342,591	
Grants to States for Operation of Offices of Rural Health	SU	93.913	16,749	
Grants to Provide Outpatient Early Intervention Services with Respect to HIV Disease	SU	93.918	71,840	
Scholarships for Health Professions Students from Disadvantaged Backgrounds	SU	93.925	475,557	
ARRA - Scholarships for Health Professions Students from Disadvantaged Backgrounds	SU	93.925	115,814	
Block Grants for Community Mental Health Services	SU	93.958	40,144	
Public Health Traineeships	SU	93.964	18,780	
Preventive Health Services Sexually Transmitted Diseases Research, Demonstrations, and Public Information and Education Grants	SU	93.978	303	
International Research and Research Training	SU	93.989	79,613	55,962
Other Federal Awards	SU	93.UNK	46,891,640	22,454,903
Student Financial Aid Cluster: Health Professions Student Loans, Including Primary Care Loans/Loans	SU	93.342	4,892,399	
for Disadvantaged Students	000/01/	00.004	70.001	
Nursing Student Loans	SCC/SU	93.364	72,201	
Scholarships for Health Professions Students from Disadvantaged Backgrounds	SCC/ SU	93.925	3,205,982	
TANF Cluster:				
Temporary Assistance for Needy Families	FAWI/ FDCFS/ FDLE/ FDMA/ FDOE/ FDOH/ SU	93.558	434,454,760	314,275,280

FEDERAL AWARDING AGENCY / PROGRAM NAME	ADMINISTERING AGENCY	CFDA #	2009-2010 EXPENDITURES	2009-2010 TRANSFERS TO SUBRECIPIENTS
ARRA - Emergency Contingency Fund for Temporary Assistance for	FAWI/ FDCFS	93.714	44,437,386	10,682,081
Needy Families (TANF) State Program		_		
Subtotal - Direct Programs - Clustered		_	\$13,754,123,929	\$926,266,601
Direct Programs - Not Clustered				
Public Health and Social Services Emergency Fund	FDCFS	93.003	49,133	49,133
State and Territorial and Technical Assistance Capacity Development Minority HIV/AIDS Demonstration Program	FDOH	93.006	206,630	
Medical Reserve Corps Small Grant Program	FDOH	93.008	1,214	
Special Programs for the Aging Title VII, Chapter 3 Programs for Prevention of Elder Abuse, Neglect, and Exploitation	FDOEA	93.041	390,241	199,822
Special Programs for the Aging Title VII, Chapter 2 Long Term Care Ombudsman Services for Older Individuals	FDOEA	93.042	1,425,642	
Special Programs for the Aging Title III, Part D Disease Prevention and Health Promotion Services	FDOEA	93.043	1,547,134	1,188,146
Special Programs for the Aging Title IV and Title II Discretionary Projects	FDOEA/ SU	93.048	1,177,862	619,809
Alzheimer s Disease Demonstration Grants to States	FDOEA	93.051	197,452	
National Family Caregiver Support, Title III, Part E	FDOEA	93.052	11,382,185	9,266,891
Innovations in Applied Public Health Research	SU	93.061	18,358	
Public Health Emergency Preparedness (1)	FDOH/ SU	93.069	131,341,401	28,707,885
Environmental Public Health and Emergency Response	FDOH	93.070	88,343	
Medicare Enrollment Assistance Program	FDOEA	93.071	380,435	205,566
Emergency System for Advance Registration of Volunteer Health Professionals	FDOH	93.089	25,039	9,670
Food and Drug Administration Research	FDACS/ SU	93.103	609,353	
Comprehensive Community Mental Health Services for Children with Serious Emotional Disturbances (SED)	FDCFS	93.104	439,094	38,348
Area Health Education Centers Point of Service Maintenance and Enhancement Awards	SU	93.107	457,459	375,313
Maternal and Child Health Federal Consolidated Programs	FDOH/ SU	93.110	858,607	258,729
Environmental Health	SU	93.113	7,325	
Project Grants and Cooperative Agreements for Tuberculosis Control Programs	FDOH/ SU	93.116	8,191,790	
Oral Diseases and Disorders Research	SU	93.121	695,080	
Nurse Anesthetist Traineeships	SU	93.124	15,152	
Emergency Medical Services for Children	FDOH	93.127	112,274	
Cooperative Agreements to States/Territories for the Coordination and Development of Primary Care Offices	FDOH/ SU	93.130	251,894	
Centers for Research and Demonstration for Health Promotion and Disease Prevention	SU	93.135	891,737	117,107
Injury Prevention and Control Research and State and Community Based Programs	FDOH/ SU	93.136	2,240,848	1,128,181
AIDS Education and Training Centers	SU	93.145	2,393,532	755,338
Projects for Assistance in Transition from Homelessness (PATH)	FDCFS/ SU	93.150	3,831,089	3,584,082
Coordinated Services and Access to Research for Women, Infants, Children, and Youth	FDOH/ SU	93.153	2,478,745	709,796
Research Related to Deafness and Communication Disorders	SU	93.173	310,431	
Disabilities Prevention	FDOH/ SU	93.184	541,040	31,413
Patient Navigator and Chronic Disease Prevention Program	SU	93.191	991	
Childhood Lead Poisoning Prevention Projects State and Local Childhood Lead Poisoning Prevention and Surveillance of Blood Lead Levels in Children	FDOH	93.197	970,528	
Surveillance of Hazardous Substance Emergency Events	FDOH	93.204	24,668	
Family Planning Services	FDOH	93.217	11,241,375	58,970
Grants for Dental Public Health Residency Training	FDOH/ SU	93.236	295,032	5,000
Policy Research and Evaluation Grants	SU	93.239	24,500	
State Capacity Building	FDOH	93.240	500,656	
State Rural Hospital Flexibility Program	FDOH	93.241	575,392	135,546
Mental Health Research Grants	SU	93.242	1,070,237	
Substance Abuse and Mental Health Services Projects of Regional and National Significance	FDBPR/ FDCFS/ FDOH/ SCC/ SU	93.243	8,674,890	3,304,847
Advanced Nursing Education Grant Program	SU	93.247	2,407,120	

ERAL AWARDING AGENCY / PROGRAM NAME	ADMINISTERING AGENCY	CFDA #	2009-2010 EXPENDITURES	2009-2010 TRANSFERS T SUBRECIPIENT
Jniversal Newborn Hearing Screening	FDOH	93.251	330,635	
Poison Center Support and Enhancement Grant Program	SU	93.253	298,420	242,800
Rural Access to Emergency Devices Grant	FDOH	93.259	111,736	
Dccupational Safety and Health Program	SU	93.262	1,436,258	346
Nurse Faculty Loan Program (NFLP)	SU	93.264	283,848	
Substance Abuse and Mental Health Services-Access to Recovery	SU	93.275	220,988	72,329
Drug-Free Communities Support Program Grants	FDOH	93.276	82,006	
Drug Abuse and Addiction Research Programs	SU	93.279	146,309	
Mental Health National Research Service Awards for Research Training	SU	93.282	30,292	
Centers for Disease Control and Prevention Investigations and Technical	FDACS/ FDOH/ SU	93.283	11,022,954	443,546
National Health Service Corps Scholarship Program	FDACS	93.288	361,731	
Small Rural Hospital Improvement Grant Program	FDOH	93.301	151,622	
Ainority Health and Health Disparities Research	FDOH/ SU	93.307	17,471	
Advanced Nursing Education Traineeships	SU	93.358	449,885	
Nurse Education, Practice and Retention Grants	SU	93.359	252,045	
National Center for Research Resources	SU	93.389	,	88,487
Cancer Cause and Prevention Research	SU	93.369 93.393	1,472,261	00,407
			53,582	057.000
Cancer Research Manpower	SU	93.398	654,790	257,366
Cancer Control	SU	93.399	78,639	41,000
ARRA - Public Health Traineeship Program	SU	93.405	52,162	
ARRA - Scholarships for Disadvantaged Students	SCC/SU	93.407	1,259,260	
RRA - Nurse Faculty Loan Program	SU	93.408	22,592	
lurse Faculty Loan Program	SU	93.408	29,396	
ARRA - State Primary Care Offices	FDOH	93.414	5,840	
ARRA - Nursing Workforce Diversity	SCC	93.417	162,340	
Food Safety and Security Monitoring Project	FDACS	93.448	733,531	
Ruminant Feed Ban Support Project	FDACS	93.449	145,283	
Promoting Safe and Stable Families	FDCFS	93.556	14,674,313	14,610,94 <i>°</i>
Child Support Enforcement	COURTS/ FDOR/ JAC	93.563	157,862,907	25,317,715
ARRA - Child Support Enforcement	FDOR	93.563	77,932,557	
Child Support Enforcement Research	FDOR	93.564	59,665	
Refugee and Entrant Assistance State Administered Programs	FAHCA/ FDCFS/ FDOH/ SCC/ SU	93.566	87,206,634	23,433,672
ow-Income Home Energy Assistance	FDCA/ FDOEA	93.568	86,586,303	81,957,537
Community Services Block Grant Discretionary Awards	SU	93.570	1,130	
Refugee and Entrant Assistance Discretionary Grants	FDCFS/ FDOE/ FDOH/ SCC/ SU	93.576	19,545,326	17,428,769
J.S. Repatriation	FAWI/ FDCFS	93.579	5,207,923	
Refugee and Entrant Assistance Targeted Assistance Grants	FDCFS/ SCC	93.584	9,587,648	6,863,493
State Court Improvement Program	COURTS	93.586	1,341,769	
Community-Based Child Abuse Prevention Grants	FDCFS	93.590	1,419,990	831,737
Grants to States for Access and Visitation Programs	FDCFS	93.597	604,915	604,915
Chafee Education and Training Vouchers Program (ETV)	FDCFS	93.599	2,491,970	2,491,970
Adoption Incentive Payments	FDCFS	93.603	5,743,119	5,258,000
/oting Access for Individuals with Disabilities Grants to States	FDOS	93.617	26,973	26,973
Developmental Disabilities Basic Support and Advocacy Grants	SU	93.630	60	
Jniversity Centers for Excellence in Developmental Disabilities Education, Research, and Service	SU	93.632	529,648	
Children s Justice Grants to States	FDCFS/ SU	93.643	872,997	225,000
Child Welfare Services State Grants	FDCFS/ SU	93.645	15,251,085	10,906,884
ARRA - Foster Care Title IV-E	FDCFS/ SU	93.658	11,806,077	11,754,835
Foster Care Title IV-E	FDCFS/ FDJJ/ SU	93.658	187,511,998	156,002,745
ARA - Adoption Assistance	FDCFS	93.659	6,831,056	6,831,056
Adoption Assistance	FDCFS/ SU	93.659	76,329,801	70,402,215
Social Services Block Grant	FAHCA/ FAPD/ FAWI/ FDCFS/ FDJJ/ FDOEA/	93.667 93.667	172,991,027	57,275,215
	FDOH/ FEOG/ SU			

DERAL AWARDING AGENCY / PROGRAM NAME	ADMINISTERING AGENCY	CFDA #	2009-2010 EXPENDITURES	2009-2010 TRANSFERS SUBRECIPIEN
Family Violence Prevention and Services/Grants for Battered Women s Shelters Grants to States and Indian Tribes	FDCFS	93.671	4,489,303	4,401,19
Chafee Foster Care Independence Program	FDCFS	93.674	6,878,031	6,594,39
ARRA - Trans-NIH Recovery Act Research Support	SU	93.701	291,223	
ARRA - National Center for Research Resources, Recovery Act Construction Support	SU	93.702	961,700	
ARRA - Strengthening Communities Fund	SU	93.711	268,443	150,00
ARRA - Preventing Healthcare-Associated Infections	FDOH	93.717	132,565	
ARRA - Health Information Technology Regional Extension Centers Program	SU	93.718	32,715	
ARRA - State Grants to Promote Health Information Technology	FAHCA	93.719	108,313	
ARRA - Survey and Certification Ambulatory Surgical Center Healthcare- Associated Infection (ASC-HAI) Prevention Initiative	FAHCA	93.720	265,981	
ARRA - Health Information Technology Professionals in Health Care	SCC	93.721	5,373	
ARRA - Prevention and Wellness-State, Territories and Pacific Islands	FDOH	93.723	450,227	
ARRA - Prevention and Wellness Communities Putting Prevention to Work Funding Opportunities Announcement (FOA)	FDOH	93.724	328,904	
ARRA - Communities Putting Prevention to Work: Chronic Disease Self- Management Program	FDOEA	93.725	8,174	
Children s Health Insurance Program	FAHCA/ FDCFS/ FDOH/ SU	93.767	330,947,811	232,666,57
Medicaid Infrastructure Grants To Support the Competitive Employment of People with Disabilities	FAPD	93.768	673,565	
Centers for Medicare and Medicaid Services (CMS) Research, Demonstrations and Evaluations	FAPD/ FDOEA/ SU	93.779	4,022,148	1,789,22
Cardiovascular Diseases Research	SU	93.837	600,502	
Lung Diseases Research	SU	93.838	114,366	
Blood Diseases and Resources Research	SU	93.839	55,069	
Arthritis, Musculoskeletal and Skin Diseases Research	SU	93.846	134,901	
Diabetes, Digestive, and Kidney Diseases Extramural Research	SU	93.847	162,037	
Extramural Research Programs in the Neurosciences and Neurological Disorders	SU	93.853	242,814	
Allergy, Immunology and Transplantation Research	SU	93.855	282,341	
Microbiology and Infectious Diseases Research	SU	93.856	2,281	
Biomedical Research and Research Training	SCC/ SU	93.859	226,101	
Child Health and Human Development Extramural Research	SCC/ SU	93.865	736,412	5,00
Aging Research	SU	93.866	462,978	
Vision Research	SU	93.867	193,663	
Grants for Training in Primary Care Medicine and Dentistry	SU	93.884	9	
ARRA - Health Care and Other Facilities	SU	93.887	119,533	
Health Care and Other Facilities	FDOH/ SCC	93.887	571,060	
Specially Selected Health Projects	SCC/ SU	93.888	797,220	371,50
National Bioterrorism Hospital Preparedness Program	FDOH/ SU	93.889	27,306,522	568,15
Rural Health Care Services Outreach, Rural Health Network Development and Small Health Care Provider Quality Improvement Program	FDOH	93.912	293,502	000,10
Grants to States for Operation of Offices of Rural Health	FDOH	93.913	159,628	73,00
HIV Care Formula Grants	FDOC/ FDOH/ SU	93.917	142,579,485	28,925,32
Grants to Provide Outpatient Early Intervention Services with Respect to HIV Disease	FDOH/ SU	93.918	4,105,938	218,07
Cooperative Agreements for State-Based Comprehensive Breast and Cervical Cancer Early Detection Programs	FDOH	93.919	5,179,227	
Healthy Start Initiative	FDOH/ SU	93.926	1,127,238	13,13
Special Projects of National Significance	FDOH/ SU	93.928	100,031	
Native Hawaiian Health Systems	SU	93.932	71,691	46,70
Cooperative Agreements to Support Comprehensive School Health Programs to Prevent the Spread of HIV and Other Important Health Problems	FDOE/ FDOH/ SU	93.938	562,620	5,15
HIV Prevention Activities Health Department Based	FDOH/ SU	93.940	24,826,145	4,925,20
Human Immunodeficiency Virus (HIV)/Acquired Immunodeficiency Virus Syndrome (AIDS) Surveillance	FDOH	93.944	4,665,833	35,75
Cooperative Agreements to Support State-Based Safe Motherhood and Infant Health Initiative Programs	FDOH	93.946	131,404	

FEDERAL AWARDING AGENCY / PROGRAM NAME	ADMINISTERING AGENCY	CFDA #	2009-2010 EXPENDITURES	2009-2010 TRANSFERS TO SUBRECIPIENTS
Block Grants for Community Mental Health Services	FDCFS/ SU	93.958	35,823,496	34,326,866
Block Grants for Prevention and Treatment of Substance Abuse	FDCFS/ SU	93.959	98,913,900	93,176,755
Public Health Traineeships	SU	93.964	46,429	33,170,733
Geriatric Education Centers	SU	93.969 93.969	360,622	105,699
Preventive Health Services Sexually Transmitted Diseases Control Grants	FDOH	93.909 93.977	4,398,100	105,055
	FDOH/ SU	93.978	4,398,100	
Preventive Health Services Sexually Transmitted Diseases Research, Demonstrations, and Public Information and Education Grants	FDOH/ 30	93.970	546,705	
Mental Health Disaster Assistance and Emergency Mental Health	FDCFS	93.982	914,255	830.680
International Research and Research Training	SU	93.989	210,874	000,000
Preventive Health and Health Services Block Grant	FDOH	93.991	3,557,417	373,372
Maternal and Child Health Services Block Grant to the States	FDOH/ SU	93.994	14,908,499	7,052,280
Other Federal Awards	FDCFS/ SU	93.UNK	1,031,491	59,273
Subtotal - Direct Programs - Not Clustered		=	\$1,889,467,570	\$963,286,545
Indirect Programs - Clustered		_	+ .,, ,	+,,
Aging Cluster:				
Special Programs for the Aging Title III, Part C Nutrition Services CCDF - Child Care Cluster:	SU	93.045	1,337	
Child Care and Development Block Grant	FDOH/ SCC/ SU	93.575	206,783	
Head Start Cluster: Head Start	SU	93.600	202,017	
Medicaid Cluster:			,	
Medical Assistance Program	FDOH/ SU	93.778	1,805,706	3,537
Research & Development Cluster:				
Civil Rights and Privacy Rule Compliance Activities	SU	93.001	440	
Innovations in Applied Public Health Research	SU	93.061	17,044	
Food and Drug Administration Research	SU	93.103	78,450	
Comprehensive Community Mental Health Services for Children with Serious Emotional Disturbances (SED)	SU	93.104	182,740	
Maternal and Child Health Federal Consolidated Programs	SU	93.110	69,699	
Environmental Health	SU	93.113	111,501	
Oral Diseases and Disorders Research	SU	93.121	1,511,998	
AIDS Education and Training Centers	SU	93.145	384,154	
Research Related to Deafness and Communication Disorders	SU	93.173	440,586	2,740
Research and Training in Complementary and Alternative Medicine	SU	93.213	43,915	
Research on Healthcare Costs, Quality and Outcomes	SU	93.226	162,737	
Policy Research and Evaluation Grants	SU	93.239	14,193	
Mental Health Research Grants	SU	93.242	1,575,815	
Substance Abuse and Mental Health Services Projects of Regional and National Significance	SU	93.243	166,372	
Healthy Communities Access Program	SU	93.252	969	
State Health Access Program	SU	93.256	3,734,463	
Occupational Safety and Health Program	SU	93.262	11,184	
Alcohol Research Programs	SU	93.273	117,182	
Drug Abuse and Addiction Research Programs	SU	93.279	231,624	
Centers for Disease Control and Prevention Investigations and Technical Assistance	SU	93.283	37,244	
Discovery and Applied Research for Technological Innovations to Improve Human Health	SU	93.286	195,354	
Minority Health and Health Disparities Research	SU	93.307	117,747	
Trans-NIH Research Support	SU	93.310	10,807	
Nursing Research	SU	93.361	56,513	
National Center for Research Resources	SU	93.389	566,809	
Cancer Cause and Prevention Research	SU	93.393	147,170	
Cancer Detection and Diagnosis Research	SU	93.394	243,359	
Cancer Treatment Research	SU	93.395	2,580,409	
Cancer Biology Research	SU	93.396	149,803	
Cancer Centers Support Grants	SU	93.397	110,360	
Cancer Control	SU	93.399	67,430	
Head Start	SU	93.600	53,270	
Developmental Disabilities Basic Support and Advocacy Grants	SU	93.630	93,613	
			55,510	

FEDERAL AWARDING AGENCY / PROGRAM NAME	ADMINISTERING AGENCY	CFDA #	2009-2010 EXPENDITURES	2009-2010 TRANSFERS TO SUBRECIPIENTS
ARRA - Trans-NIH Recovery Act Research Support	SU	93.701	1,298,472	
ARRA - Cardiovascular Diseases Research	SU	93.837	1,486	
Cardiovascular Diseases Research	SU	93.837	998,194	
Lung Diseases Research	SU	93.838	540,100	
Blood Diseases and Resources Research	SU	93.839	409,073	
Arthritis, Musculoskeletal and Skin Diseases Research	SU	93.846	446,248	34,123
Diabetes, Digestive, and Kidney Diseases Extramural Research	SU	93.847	2,925,115	2,170,722
Extramural Research Programs in the Neurosciences and Neurological Disorders	SU	93.853	2,493,360	
Allergy, Immunology and Transplantation Research	SU	93.855	2,205,266	
Microbiology and Infectious Diseases Research	SU	93.856	438,793	
Biomedical Research and Research Training	SU	93.859	1,992,945	
Child Health and Human Development Extramural Research	SU	93.865	1,532,416	11,711
Aging Research	SU	93.866	1,717,709	
Vision Research	SU	93.867	2,154,670	78,652
Healthy Start Initiative	SU	93.926	97,435	
ARRA - Other Federal Awards	SU	93.UNK	24,338	
Other Federal Awards	SU	93.UNK	3,158,084	421
TANF Cluster:			, ,	
Temporary Assistance for Needy Families	FDOH/ SCC/ SU	93.558	1,466,136	
ARRA - Emergency Contingency Fund for Temporary Assistance for Needy Families (TANF) State Program	SCC	93.714	12,792	
Subtotal - Indirect Programs - Clustered		_	\$39,413,429	\$2,301,906
Indirect Programs - Not Clustered ARRA - Public Health and Social Services Emergency Fund	SU	93.003	62,623	
Special Programs for the Aging Title III, Part D Disease Prevention and Health Promotion Services	SU	93.043	142	
National Family Caregiver Support, Title III, Part E	SU	93.052	137,263	
Healthy Marriage Promotion and Responsible Fatherhood Grants	FDOH/ SU	93.086	58,064	
Health Disparities in Minority Health	FDOH	93.100	78,970	
Comprehensive Community Mental Health Services for Children with Serious Emotional Disturbances (SED)	FDOH/ SU	93.104	614,586	
Maternal and Child Health Federal Consolidated Programs	FDOH/ SU	93.110	104,733	
Injury Prevention and Control Research and State and Community Based Programs	SU	93.136	36,295	
Projects for Assistance in Transition from Homelessness (PATH)	SU	93.150	736,410	
Coordinated Services and Access to Research for Women, Infants, Children, and Youth	SU	93.153	295,969	
Nursing Workforce Diversity	SCC	93.178	1,796	
Clinical Research Loan Repayment Program for Individuals from Disadvantaged Backgrounds	SU	93.220	13,599	
Substance Abuse and Mental Health Services Projects of Regional and National Significance	SU	93.243	356,755	
Public Health Training Centers Grant Program	SU	93.249	5,056	
Occupational Safety and Health Program	SU	93.262	4,025	
Substance Abuse and Mental Health Services-Access to Recovery	SU	93.275	43,271	
Drug Abuse and Addiction Research Programs	SU	93.279	483,203	
Centers for Disease Control and Prevention Investigations and Technical Assistance	SU	93.283	20,583	
ARRA - Cancer Detection and Diagnosis Research	SU	93.394	21,543	
Cancer Detection and Diagnosis Research	SU	93.394	14,389	
Cancer Treatment Research	SU	93.395	59,594	
Cancer Control	SU	93.399	3,622	
Promoting Safe and Stable Families	SU	93.556	559,734	
Refugee and Entrant Assistance State Administered Programs	SU	93.566	31,837	
Community Services Block Grant Discretionary Awards	SU	93.570	4,757	
Community-Based Child Abuse Prevention Grants	FDOH	93.590	7,259	
Developmental Disabilities Basic Support and Advocacy Grants	SU	93.630	533,462	13,600
Children s Justice Grants to States	SU	93.643	43,817	
Adoption Opportunities	SU	93.652	223,995	

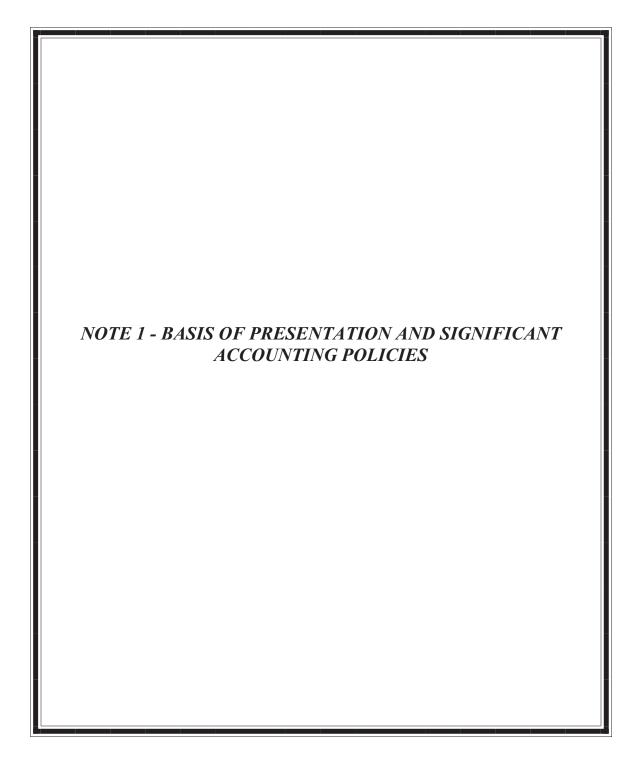
FEDERAL AWARDING AGENCY / PROGRAM NAME	ADMINISTERING AGENCY	CFDA #	2009-2010 EXPENDITURES	2009-2010 TRANSFERS TO SUBRECIPIENTS
Foster Care Title IV-E	SU	93.658	1	
Child Abuse and Neglect Discretionary Activities	FDCFS	93.670	112,189	
ARRA - Trans-NIH Recovery Act Research Support	FDOH/ SCC/ SU	93.701	191,238	
ARRA - Health Information Technology Professionals in Health Care	SCC	93.701	19,395	
Children s Health Insurance Program	SU	93.721		
•	SCC	93.859	148,373	
Biomedical Research and Research Training	SU	93.865 93.865	13,600	
Child Health and Human Development Extramural Research	SU	93.865 93.866	539,819	
Aging Research	SU	93.800 93.879	138,136	
Medical Library Assistance			2,983	
HIV Emergency Relief Project Grants	FDOH/ SU	93.914	7,787,000	
HIV Care Formula Grants	FDOH	93.917	278,246	
Grants to Provide Outpatient Early Intervention Services with Respect to HIV Disease	FDOH	93.918	165,307	
Ryan White HIV/AIDS Dental Reimbursements Community Based Dental Partnership	FDOH	93.924	2,706,016	
Healthy Start Initiative	FDOH/ SU	93.926	1,125,397	
HIV Prevention Activities Health Department Based	SU	93.940	1,909	
Block Grants for Prevention and Treatment of Substance Abuse	SU	93.959	39,459	
Geriatric Education Centers	SU	93.969	29,845	
Preventive Health and Health Services Block Grant	SU	93.991	10	
Maternal and Child Health Services Block Grant to the States	FDOH/ SU	93.994	2,806,142	
Other Federal Awards	SCC/ SU	93.UNK	339,268	
Subtotal - Indirect Programs - Not Clustered		_	\$21,001,685	\$13,600
Subtotal - U. S. Department of Health and Human Services		_	\$15,704,006,613	\$1,891,868,652
Foster Grandparent/Senior Companion Cluster:				
Senior Companion Program Research & Development Cluster: Learn and Serve America School and Community Based Programs	FDOEA SU	94.016 94.004	287,168 204,130	187,416
Research & Development Cluster: Learn and Serve America School and Community Based Programs			204,130	·
Research & Development Cluster: Learn and Serve America School and Community Based Programs Subtotal - Direct Programs - Clustered Direct Programs - Not Clustered	SU	94.004	204,130 \$491,298	·
Research & Development Cluster: Learn and Serve America School and Community Based Programs Subtotal - Direct Programs - Clustered Direct Programs - Not Clustered Retired and Senior Volunteer Program	SU	94.004 94.002	204,130 \$491,298 167,697	·
Research & Development Cluster: Learn and Serve America School and Community Based Programs Subtotal - Direct Programs - Clustered Direct Programs - Not Clustered Retired and Senior Volunteer Program State Commissions	SU SCC FEOG	94.004 94.002 94.003	204,130 \$491,298 167,697 902,103	\$187,416
Research & Development Cluster: Learn and Serve America School and Community Based Programs Subtotal - Direct Programs - Clustered Direct Programs - Not Clustered Retired and Senior Volunteer Program State Commissions Learn and Serve America School and Community Based Programs	SU SCC FEOG FDOE/ SU	94.004 94.002 94.003 94.004	204,130 \$491,298 167,697 902,103 967,243	·
Research & Development Cluster: Learn and Serve America School and Community Based Programs Subtotal - Direct Programs - Clustered Direct Programs - Not Clustered Retired and Senior Volunteer Program State Commissions Learn and Serve America School and Community Based Programs Learn and Serve America Higher Education	SU SCC FEOG FDOE/ SU SU	94.004 94.002 94.003 94.004 94.005	204,130 \$491,298 167,697 902,103 967,243 167,564	\$187,416 826,993
Research & Development Cluster: Learn and Serve America School and Community Based Programs Subtotal - Direct Programs - Clustered Direct Programs - Not Clustered Retired and Senior Volunteer Program State Commissions Learn and Serve America School and Community Based Programs Learn and Serve America Higher Education AmeriCorps	SU SCC FEOG FDOE/ SU SU FEOG/ SCC/ SU	94.004 94.002 94.003 94.004 94.005 94.006	204,130 \$491,298 167,697 902,103 967,243 167,564 6,366,197	\$187,416
Research & Development Cluster: Learn and Serve America School and Community Based Programs Subtotal - Direct Programs - Clustered Direct Programs - Not Clustered Retired and Senior Volunteer Program State Commissions Learn and Serve America School and Community Based Programs Learn and Serve America Higher Education AmeriCorps ARRA - AmeriCorps	SU SCC FEOG FDOE/ SU SU FEOG/ SCC/ SU FDEP/ SCC	94.004 94.002 94.003 94.004 94.005 94.006 94.006	204,130 \$491,298 167,697 902,103 967,243 167,564 6,366,197 190,507	\$187,416 826,993
Research & Development Cluster: Learn and Serve America School and Community Based Programs Subtotal - Direct Programs - Clustered Direct Programs - Not Clustered Retired and Senior Volunteer Program State Commissions Learn and Serve America School and Community Based Programs Learn and Serve America Higher Education AmeriCorps ARRA - AmeriCorps Program Development and Innovation Grants	SU SCC FEOG FDOE/ SU SU FEOG/ SCC/ SU FDEP/ SCC FEOG/ SCC	94.004 94.002 94.003 94.004 94.005 94.006 94.006 94.007	204,130 \$491,298 167,697 902,103 967,243 167,564 6,366,197 190,507 200,947	\$187,416 826,993
Research & Development Cluster: Learn and Serve America School and Community Based Programs Subtotal - Direct Programs - Clustered Direct Programs - Not Clustered Retired and Senior Volunteer Program State Commissions Learn and Serve America School and Community Based Programs Learn and Serve America Higher Education AmeriCorps ARRA - AmeriCorps Program Development and Innovation Grants Training and Technical Assistance	SU SCC FEOG FDOE/ SU SU FEOG/ SCC/ SU FDEP/ SCC FEOG/ SCC FEOG	94.002 94.002 94.003 94.004 94.005 94.006 94.006 94.007 94.009	204,130 \$491,298 167,697 902,103 967,243 167,564 6,366,197 190,507 200,947 217,607	\$187,416 826,993
Research & Development Cluster: Learn and Serve America School and Community Based Programs Subtotal - Direct Programs - Clustered Direct Programs - Not Clustered Retired and Senior Volunteer Program State Commissions Learn and Serve America School and Community Based Programs Learn and Serve America School and Community Based Programs Learn and Serve America Higher Education AmeriCorps ARRA - AmeriCorps Program Development and Innovation Grants Training and Technical Assistance ARRA - Volunteers in Service to America	SU SCC FEOG FDOE/SU SU FEOG/SCC/SU FEOG/SCC FEOG SU	94.002 94.002 94.003 94.004 94.005 94.006 94.006 94.007 94.009 94.013	204,130 \$491,298 167,697 902,103 967,243 167,564 6,366,197 190,507 200,947 217,607 10,988	\$187,416 826,993
Research & Development Cluster: Learn and Serve America School and Community Based Programs Subtotal - Direct Programs - Clustered Direct Programs - Not Clustered Retired and Senior Volunteer Program State Commissions Learn and Serve America School and Community Based Programs Learn and Serve America Higher Education AmeriCorps ARRA - AmeriCorps Program Development and Innovation Grants Training and Technical Assistance	SU SCC FEOG FDOE/ SU SU FEOG/ SCC/ SU FDEP/ SCC FEOG/ SCC FEOG	94.002 94.002 94.003 94.004 94.005 94.006 94.006 94.007 94.009	204,130 \$491,298 167,697 902,103 967,243 167,564 6,366,197 190,507 200,947 217,607	\$187,416 826,993
Research & Development Cluster: Learn and Serve America School and Community Based Programs Subtotal - Direct Programs - Clustered Direct Programs - Not Clustered Retired and Senior Volunteer Program State Commissions Learn and Serve America School and Community Based Programs Learn and Serve America Higher Education AmeriCorps ARRA - AmeriCorps Program Development and Innovation Grants Training and Technical Assistance ARRA - Volunteers in Service to America Volunteers in Service to America	SU SCC FEOG FDOE/SU SU FEOG/SCC/SU FEOG/SCC FEOG/SCC FEOG SU SU	94.002 94.002 94.003 94.004 94.005 94.006 94.006 94.007 94.009 94.013 94.013	204,130 \$491,298 167,697 902,103 967,243 167,564 6,366,197 190,507 200,947 217,607 10,988 49,539	\$187,416 826,993
Research & Development Cluster: Learn and Serve America School and Community Based Programs Subtotal - Direct Programs - Clustered Direct Programs - Not Clustered Retired and Senior Volunteer Program State Commissions Learn and Serve America School and Community Based Programs Learn and Serve America School and Community Based Programs ARRA - AmeriCorps Program Development and Innovation Grants Training and Technical Assistance ARRA - Volunteers in Service to America Volunteers in Service to America Other Federal Awards Subtotal - Direct Programs - Not Clustered Indirect Programs - Not Clustered	SU SCC FEOG FDOE/SU SU FEOG/SCC/SU FEOG/SCC FEOG SU SU FEOG	94.004 94.002 94.003 94.004 94.005 94.006 94.006 94.007 94.009 94.013 94.013 94.013 94.UNK	204,130 \$491,298 167,697 902,103 967,243 167,564 6,366,197 190,507 200,947 217,607 10,988 49,539 609,435 \$9,849,827	\$187,416 826,993 5,454,633
Research & Development Cluster: Learn and Serve America School and Community Based Programs Subtotal - Direct Programs - Clustered Direct Programs - Not Clustered Retired and Senior Volunteer Program State Commissions Learn and Serve America School and Community Based Programs Learn and Serve America Higher Education AmeriCorps ARRA - AmeriCorps Program Development and Innovation Grants Training and Technical Assistance ARRA - Volunteers in Service to America Volunteers in Service to America Other Federal Awards Subtotal - Direct Programs - Not Clustered	SU SCC FEOG FDOE/SU SU FEOG/SCC/SU FDEP/SCC FEOG SU SU FEOG SU SU FEOG	94.002 94.002 94.003 94.004 94.005 94.006 94.006 94.007 94.009 94.013 94.013	204,130 \$491,298 167,697 902,103 967,243 167,564 6,366,197 190,507 200,947 217,607 10,988 49,539 609,435	\$187,416 826,993 5,454,633
Research & Development Cluster: Learn and Serve America School and Community Based Programs Subtotal - Direct Programs - Clustered Direct Programs - Not Clustered Retired and Senior Volunteer Program State Commissions Learn and Serve America School and Community Based Programs Learn and Serve America Higher Education AmeriCorps ARRA - AmeriCorps Program Development and Innovation Grants Training and Technical Assistance ARRA - Volunteers in Service to America Volunteers in Service to America Other Federal Awards Subtotal - Direct Programs - Not Clustered Indirect Programs - Not Clustered Learn and Serve America School and Community Based Programs AmeriCorps	SU SCC FEOG FDOE/SU SU FEOG/SCC/SU FEOG/SCC FEOG SU SU FEOG	94.004 94.002 94.003 94.004 94.005 94.006 94.007 94.009 94.013 94.013 94.UNK 94.004 94.006	204,130 \$491,298 167,697 902,103 967,243 167,564 6,366,197 190,507 200,947 217,607 10,988 49,539 609,435 \$9,849,827 7,442 1,086,632	\$187,416 826,993 5,454,633 \$6,281,626
Research & Development Cluster: Learn and Serve America School and Community Based Programs Subtotal - Direct Programs - Clustered Direct Programs - Not Clustered Retired and Senior Volunteer Program State Commissions Learn and Serve America School and Community Based Programs Learn and Serve America School and Community Based Programs Learn and Serve America Higher Education AmeriCorps ARRA - AmeriCorps Program Development and Innovation Grants Training and Technical Assistance ARRA - Volunteers in Service to America Volunteers in Service to America Other Federal Awards Subtotal - Direct Programs - Not Clustered Indirect Programs - Not Clustered Learn and Serve America School and Community Based Programs	SU SCC FEOG FDOE/ SU SU FEOG/ SCC/ SU FEOG/ SCC FEOG SU SU FEOG SU SU FEOG	94.004 94.002 94.003 94.004 94.005 94.006 94.006 94.007 94.009 94.013 94.013 94.UNK 94.004	204,130 \$491,298 167,697 902,103 967,243 167,564 6,366,197 190,507 200,947 217,607 10,988 49,539 609,435 \$9,849,827 7,442	\$187,416 826,993 5,454,633 \$6,281,626 103,631
Research & Development Cluster: Learn and Serve America School and Community Based Programs Subtotal - Direct Programs - Clustered Direct Programs - Not Clustered Retired and Senior Volunteer Program State Commissions Learn and Serve America School and Community Based Programs Learn and Serve America School and Community Based Programs Learn and Serve America Higher Education AmeriCorps ARRA - AmeriCorps Program Development and Innovation Grants Training and Technical Assistance ARRA - Volunteers in Service to America Volunteers in Service to America Other Federal Awards Subtotal - Direct Programs - Not Clustered Indirect Programs - Not Clustered Learn and Serve America School and Community Based Programs AmeriCorps	SU SCC FEOG FDOE/ SU SU FEOG/ SCC/ SU FEOG/ SCC FEOG SU SU FEOG SU SU FEOG	94.004 94.002 94.003 94.004 94.005 94.006 94.007 94.009 94.013 94.013 94.UNK 94.004 94.006	204,130 \$491,298 167,697 902,103 967,243 167,564 6,366,197 190,507 200,947 217,607 10,988 49,539 609,435 \$9,849,827 7,442 1,086,632 1,229	\$187,416 826,993 5,454,633 \$6,281,626 103,631 \$103,631
Research & Development Cluster: Learn and Serve America School and Community Based Programs Subtotal - Direct Programs - Clustered Direct Programs - Not Clustered Retired and Senior Volunteer Program State Commissions Learn and Serve America School and Community Based Programs Learn and Serve America Higher Education AmeriCorps ARRA - AmeriCorps Program Development and Innovation Grants Training and Technical Assistance ARRA - Volunteers in Service to America Volunteers in Service to America Other Federal Awards Subtotal - Direct Programs - Not Clustered Indirect Programs - Not Clustered Learn and Serve America School and Community Based Programs AmeriCorps	SU SCC FEOG FDOE/ SU SU FEOG/ SCC/ SU FEOG/ SCC FEOG SU SU FEOG SU SU FEOG	94.004 94.002 94.003 94.004 94.005 94.006 94.007 94.009 94.013 94.013 94.UNK 94.004 94.006	204,130 \$491,298 167,697 902,103 967,243 167,564 6,366,197 190,507 200,947 217,607 10,988 49,539 609,435 \$9,849,827 7,442 1,086,632 1,229 \$1,095,303	\$187,416 826,993 5,454,633 \$6,281,626 103,631 \$103,631
Research & Development Cluster: Learn and Serve America School and Community Based Programs Subtotal - Direct Programs - Clustered Direct Programs - Not Clustered Retired and Senior Volunteer Program State Commissions Learn and Serve America School and Community Based Programs Learn and Serve America School and Community Based Programs Learn and Serve America School and Community Based Programs ARRA - AmeriCorps Program Development and Innovation Grants Training and Technical Assistance ARRA - Volunteers in Service to America Volunteers in Service to America Other Federal Awards Subtotal - Direct Programs - Not Clustered Indirect Programs - Not Clustered Learn and Serve America School and Community Based Programs AmeriCorps Program Development and Innovation Grants Subtotal - Indirect Programs - Not Clustered Subtotal - Indirect Programs - Not Clustered	SU SCC FEOG FDOE/ SU SU FEOG/ SCC/ SU FEOG/ SCC FEOG SU SU FEOG SU SU FEOG	94.004 94.002 94.003 94.004 94.005 94.006 94.007 94.009 94.013 94.013 94.UNK 94.004 94.006	204,130 \$491,298 167,697 902,103 967,243 167,564 6,366,197 190,507 200,947 217,607 10,988 49,539 609,435 \$9,849,827 7,442 1,086,632 1,229 \$1,095,303	\$187,416 826,993 5,454,633 \$6,281,626 103,631 \$103,631

EDERAL AWARDING AGENCY / PROGRAM NAME	ADMINISTERING AGENCY	CFDA #	2009-2010 EXPENDITURES	2009-2010 TRANSFERS TO SUBRECIPIENTS
Subtotal - Direct Programs - Clustered		-	\$121,921,551	
Subtotal - U. S. Social Security Administration		_	\$121,921,551	
U. S. Department of Homeland Security				
Direct Programs - Clustered Homeland Security Cluster:				
Homeland Security Grant Program	FDACS/ FDCA/ FDEP/ FDFS/ FDHSMV/ FDLE/ FDMS/ FDOE/ FDOH/ FDOT/ FEOG/ FFWCC/ SCC/ SU	97.067	61,344,731	44,131,347
Research & Development Cluster:				
Hazard Mitigation Grant	SU	97.039	390,676	202,939
Scholars and Fellows, and Educational Programs	SU	97.062	44,567	
ARRA - Other Federal Awards	SU	97.UNK	1,195	
Other Federal Awards	SU	97.UNK	728,464	
Subtotal - Direct Programs - Clustered		_	\$62,509,633	\$44,334,286
Direct Programs - Not Clustered		07.00		
Non-Profit Security Program	FDCA	97.008	6,248,910	5,929,108
Boating Safety Financial Assistance	FFWCC	97.012	8,729,648	
State Access to the Oil Spill Liability Trust Fund	FFWCC	97.013	4,507	00.007
Community Assistance Program State Support Services Element (CAP- SSSE)	FDCA	97.023	153,469	29,627
Flood Mitigation Assistance	FDCA	97.029	1,438,755	1,022,488
Crisis Counseling	FDCA/ FDCFS	97.032	256,679	220,590
Disaster Unemployment Assistance	FAWI	97.034	2,894	
Disaster Grants - Public Assistance (Presidentially Declared Disasters)	FDACS/ FDBPR/ FDCA/ FDEP/ FDMA/ FDOC/ FDOT/ SCC/ SU	97.036	303,331,622	285,747,626
Hazard Mitigation Grant	FDACS/ FDCA/ SCC/ SU	97.039	70,492,548	52,600,518
National Dam Safety Program	FDEP	97.041	42,754	
Emergency Management Performance Grants	FDCA/ FEOG/ SU	97.042	12,139,168	4,543,612
Assistance to Firefighters Grant	FDACS	97.044	12,849	
Fire Management Assistance Grant	FDCA	97.046	40,753	40,753
Pre-Disaster Mitigation	FDCA	97.047	6,763,454	5,327,437
Citizen Corps	FDCA	97.053	242,727	226,124
Interoperable Emergency Communications	FDCA	97.055	118,511	
ARRA - Port Security Grant Program	FFWCC	97.056	442,393	
Scholars and Fellows, and Educational Programs	SU	97.062	20,724	504 404
Metropolitan Medical Response System	FDCA	97.071	585,357	531,401
State Homeland Security Program (SHSP)	FDCA	97.073	53,956	004 000
Rail and Transit Security Grant Program Buffer Zone Protection Program (BZPP)	FDCA FDCA/ FDLE	97.075 97.078	994,000 2,322,475	994,000 1,715,484
Driver s License Security Grant Program	FDHSMV	97.078 97.089	2,804,357	1,713,404
Repetitive Flood Claims	FDCA	97.009 97.092	3,558,042	3,556,765
Severe Loss Repetitive Program	FDCA	97.110	690,495	690,495
Other Federal Awards	FDLE/ SCC	97.UNK	35,875	000,100
Subtotal - Direct Programs - Not Clustered		-	\$421,526,922	\$363,176,028
Indirect Programs - Clustered		-	. ,,.	, ,,,,,,,,,,,,,,,,,,,,,,,,,,,,,,,,,,,
Homeland Security Cluster:		07.007	00 FC-	
Homeland Security Grant Program	SCC	97.067	86,520	
Research & Development Cluster: Centers for Homeland Security	SU	97.061	44,988	
Homeland Security Research Testing, Evaluation, and Demonstration of	SU	97.001	14,915	
Technologies Related to Nuclear Detection Other Federal Awards	SU	97.UNK	188,654	60,711
Subtotal - Indirect Programs - Clustered		-	\$335,077	\$60,711
Indirect Programs - Not Clustered		_	<i>\\</i> 000,011	<i>400,111</i>
Indirect Programs - Not Clustered				

FEDERAL AWARDING AGENCY / PROGRAM NAME	ADMINISTERING AGENCY	CFDA #	2009-2010 EXPENDITURES	2009-2010 TRANSFERS TO SUBRECIPIENTS
Other Federal Awards	FDLE	97.UNK	948	
Subtotal - Indirect Programs - Not Clustered		_	\$11,470	
Subtotal - U. S. Department of Homeland Security		_	\$484,383,102	
		—	φ+0+,000,102	φ+07,071,020
U. S. Agency for International Development Direct Programs - Clustered				
Research & Development Cluster: USAID Foreign Assistance for Programs Overseas Other Federal Awards	SU SU	98.001 98.UNK	10,067,148 277,671	2,709,918
Subtotal - Direct Programs - Clustered		_	\$10,344,819	\$2,709,918
Direct Programs - Not Clustered USAID Foreign Assistance for Programs Overseas	SU	98.001	13,435	
Subtotal - Direct Programs - Not Clustered		_	\$13,435	
Indirect Programs - Clustered Research & Development Cluster: USAID Foreign Assistance for Programs Overseas USAID Development Partnerships for University Cooperation and	SU SU	98.001 98.012	147,065 160.145	
Development			,	
Subtotal - Indirect Programs - Clustered		_	\$307,210	
Indirect Programs - Not Clustered USAID Foreign Assistance for Programs Overseas Cooperative Development Program (CDP) John Ogonowski Farmer-to-Farmer Program	SU SU SU SCC/ SU	98.001 98.002 98.009	2,223 2,268 304,739	
USAID Development Partnerships for University Cooperation and Development Other Federal Awards	SCC/ SU	98.012 98.UNK	46,004 391,118	
Subtotal - Indirect Programs - Not Clustered		_	\$746,352	
Subtotal - U. S. Agency for International Development		_	\$11,411,816	\$2,709,918
Other Federal Grants				
Direct Programs - Clustered Research & Development Cluster: Other Federal Awards	SU	99.UNK	43,275	
Subtotal - Direct Programs - Clustered		_	\$43,275	
Indirect Programs - Clustered Research & Development Cluster: Other Federal Awards	SU	99.UNK	17,537	
Subtotal - Indirect Programs - Clustered		_	\$17,537	
Indirect Programs - Not Clustered Other Federal Awards ARRA - Other Federal Awards	SCC/ SU SCC	99.UNK 99.UNK	383,825 42,197	
Subtotal - Indirect Programs - Not Clustered		_	\$426,022	
Subtotal - Other Federal Grants		_	\$486,834	
Program Totals		_		
Direct Total Federal Awards Expenditures		\$40,3	325,175,107	\$7,127,162,670
Indirect Total Federal Awards Expenditures		\$1	116,770,699	\$4,059,939
Total Expenditures of Federal Awards		\$40	,441,945,806	\$7,131,222,609

The accompanying notes to the Schedule of Expenditures of Federal Awards are an integral part of this schedule.

(1) These items include non-cash assistance.



Note 1 - Basis of Presentation and Significant Accounting Policies

The Schedule of Expenditures of Federal Awards has been prepared in accordance with the United States Office of Management and Budget (OMB) Circular A-133 and presents Federal awards expended by the State of Florida. The Single Audit Act Amendments of 1996 (Public Law 104-156) and the OMB Circular A-133 define Federal awards as Federal financial assistance and Federal cost-reimbursement contracts that non-Federal entities receive directly from Federal awarding agencies or indirectly from pass-through entities. Federal financial assistance is defined as assistance that non-Federal entities receive or administer in the form of grants, loans, loan guarantees, property, cooperative agreements, interest subsidies, insurance, food commodities, direct appropriations, or other assistance.

The following summary of the State of Florida's significant accounting policies and related information is presented to assist the reader in interpreting the Schedule of Expenditures of Federal Awards and should be viewed as an integral part of the accompanying schedule.

• **Reporting Entity**

The reporting entity for the purposes of the accompanying schedule is the State of Florida primary government (i.e., legislative agencies, the Governor and Cabinet, departments and agencies, including Volunteer Florida, commissions, boards of the Executive Branch, and various offices relating to the Judicial Branch), the State Universities (SU), and the State Community Colleges (SCC), and Florida Colleges exclusive of any component units of the State Universities and Community Colleges.

• <u>Catalog of Federal Domestic Assistance</u>

The Catalog of Federal Domestic Assistance is a government-wide compendium of individual Federal programs. A five-digit program identification number (CFDA No.) is assigned to each program included in the catalog. Those programs that have not been assigned a CFDA number by the Federal Government and those programs for which CFDA numbers could not be identified are listed as CFDA No. XX.UNK entitled "Other Federal Awards" and are on the accompanying schedule. Note 5 further identifies these awards by a required agency-specific identifier.

• Expenditures

The column on the accompanying schedule captioned "2009-2010 Expenditures" includes amounts using different bases of accounting. The reporting entities also include transfers from other State agencies, universities, and community colleges in this column.

Amounts reported on the accompanying schedule consist of amounts expended from Federal programs by those entities determined in accordance with the accrual, modified accrual, and cash basis of accounting.

The State agencies reported expenditures in accordance with the modified accrual, accrual, and cash basis of accounting except for amounts reported for the Unemployment Insurance (UI) Program (CFDA No. 17.225) and the Federal Family Education Loans (FFEL) Program (CFDA No. 84.032). Expenditures for the UI Program and payments to lenders under the FFEL Program are reported using the accrual basis of accounting.

Expenditures reported for the majority of State Universities consist of amounts expended from Federal programs by the applicable institutions determined in accordance with the modified accrual and cash basis of accounting. The New College of Florida reported expenditures on the accrual basis of accounting.

Expenditures reported for the majority of State Community Colleges and Florida Colleges consist of amounts expended in accordance with the modified accrual basis of accounting. Indian River Community College, Polk State College, Seminole State College of Florida, and Daytona Beach Community College reported expenditures on the accrual basis of accounting.

Appropriate adjustments have been made to the expenditures reported on the accompanying schedule to preclude reporting both the transfers of Federal awards pursuant to subrecipient relationships between the various State agencies, universities, and community colleges, and the subsequent expenditures.

• <u>Transfers to Subrecipients Column</u>

The column on the accompanying schedule captioned "2009-2010 Transfers to Subrecipients" represents the amounts transferred by the State agencies, universities, and community colleges to subrecipients that are not included in the State's Schedule of Expenditures of Federal Awards. The amounts in this column are also included in the column captioned "2009-2010"

Expenditures". Transfers between the State agencies, universities, and community colleges pursuant to subrecipient relationships are not included in this column.

• <u>Administering Agency</u>

The agencies and institutions reported as the administering agencies on the accompanying schedule represent the entities that expended and/or administered the respective Federal awards programs.

<u>American Recovery and Reinvestment Act of 2009 (ARRA)</u>


On February 13, 2009 Congress passed the American Recovery and Reinvestment Act of 2009 (Public Law 111-5)(Recovery Act). The Recovery Act's three main goals are to create and save jobs, jump-start economic activity and invest in long-term economic growth, and promote accountability and transparency in government spending.

To maximize the transparency and accountability of funds authorized under the Recovery Act, recipients covered by the Single Audit Act Amendments of 1996 and OMB Circular A-133 must separately identify the expenditures for Federal awards under the Recovery Act on the Schedule of Expenditures of Federal Awards.

ARRA funds reported during Fiscal Year 2009-2010 are included within the accompanying schedule. Expenditures reported on the accompanying schedule for ARRA awards totaled \$8,243,875,387.

<u>Noncash Assistance</u>

The State participates in several Federal awards programs in which noncash benefits are provided through the State to eligible program participants. The programs that report noncash benefits [i.e., Supplemental Nutrition Assistance Program (CFDA No. 10.551), School Breakfast Program (CFDA No. 10.553), School Lunch Program (CFDA No. 10.555), Nutrition Program for Women, Infants, and Children (CFDA No. 10.557), Food Commodities (CFDA No. 10.569), Public Health Emergency Preparedness (CFDA No. 93.069), Immunization Grants (CFDA No. 93.268), and Surplus Property (CFDA No. 39.003)] are identified on the accompanying schedule by a (1) next to the applicable grantor/program. All programs identified with a (1) report 100% of their expenditures as noncash benefits with the exception of Immunization Grants (CFDA No. 93.268), Public Health Emergency Preparedness (CFDA No. 93.069), School Breakfast Program (CFDA No. 10.553), School Lunch Program (CFDA No. 10.555) and Nutrition Program for Women, Infants, and Children (CFDA No. 10.557). The State distributed vaccine, through the Immunization Grants, valued at \$193 million during the fiscal year. The State also distributed the Pan Flu vaccine, through Public Health Emergency Preparedness, valued at \$44 million during the fiscal year. The State distributed noncash benefits in the amount of \$6,407 through the School Breakfast Program, \$60,789,545 through the School Lunch Program and \$249,148,842 through the Nutrition Program for Women, Infants, and Children. The State uses the Electronic Benefit Transfer system to issue Supplemental Nutrition Assistance Program for Women, Infants, and Children. The State uses the Electronic Benefit Transfer system to issue Supplemental Nutrition Assistance Program benefits (CFDA No. 10.551) to eligible recipients.



NOTE 2 - LOANS AND LOAN GUARANTEES

The State of Florida participates in several Federal loan programs in which funds are provided through the State to eligible program participants.

• <u>Higher Education Loans</u>

The current year loan disbursements administered by the State Universities, State Community Colleges, and Florida Colleges for the loan programs Federal Family Education Loans (CFDA No. 84.032) and Federal Direct Student Loans (CFDA No. 84.268) are \$901,034,847 and \$891,022,843 respectively. Additionally, the SU and SCC reported having a value of loans outstanding for programs Federal Perkins Loan Program – Federal Capital Contributions (CFDA No. 84.038), Nurse Faculty Loan Program (CFDA No. 93.264), Health Professions Student Loans - Including Primary Care Loans/Loans for Disadvantaged Students (CFDA No. 93.342), and Nursing Student Loans (CFDA No. 93.364) in the amounts of \$88,916,516, \$427,056, \$4,892,399, and \$72,201, respectively.

• State Infrastructure Bank (CFDA No. 20.205)

The Federal State Infrastructure Bank (SIB) for the Highway Planning and Construction Program (CFDA No. 20.205) is an investment fund from which loans and other forms of credit assistance are provided for highway construction, transit capital, or other surface transportation projects. The Federal share (80 percent) of SIB disbursements made during the Fiscal Year 2009-10 totaled \$5,058,257. This amount is included on the accompanying schedule with other expenditures from the Highway Planning and Construction Program. The balance of SIB loans outstanding at June 30, 2010, totaled \$119,310,146.

• <u>Transportation Infrastructure Finance and Innovation Act (TIFIA) Loan (CFDA No. 20.223)</u>

The Transportation Infrastructure Finance and Innovation Act (TIFIA) Loan Program is a form of credit assistance for the Department up to the amount of \$270,000,000. The TIFIA Loan Agreement allows the Department to make draws on the Loans ("2005 RCF Loan" not to exceed \$100,000,000) to partially reimburse the State Transportation Trust Fund for amounts expended on "Eligible Project Costs" of the Miami Intermodal Center Rental Car Facility. The loan obligations are secured by and will be repaid by Miami-Dade County using Customer Facility Charges and, if necessary, Contingent Rent from the Rental Car Facility. Two draws have been made to date and were made on the 2005 RCF Loan totaling \$170,000,000. The first draw was made during Fiscal Year 2008-2009 in the amount of \$109,304,356. The second draw was made during Fiscal Year 2009-2010 in the amount of \$60,695,644.

• Capitalization Grants for Clean Water State Revolving Funds (CFDA No. 66.458)

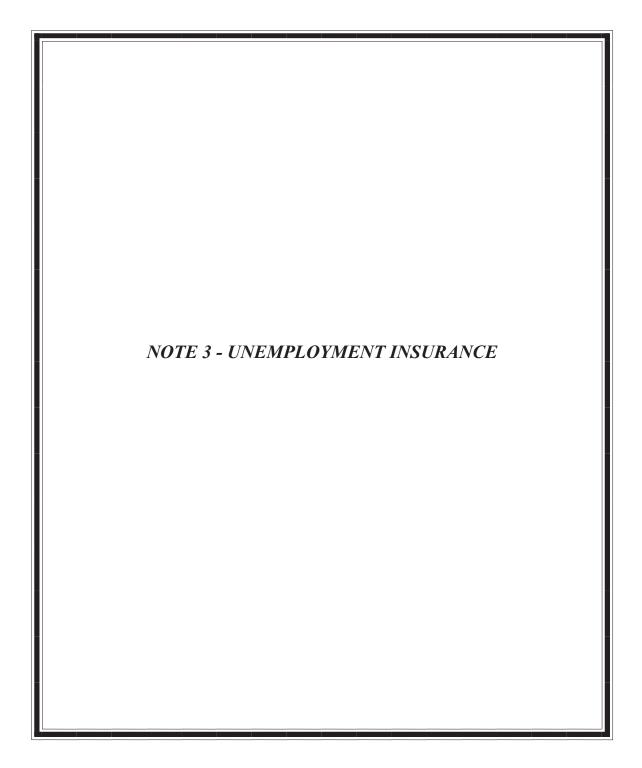
A revolving loan trust fund is used by the State to provide loans to eligible recipients for the construction of wastewater treatment facilities and implementation of other water quality management activities. The current year loan disbursements made during Fiscal Year 2009-2010 totaled \$242,177,609 (\$81,349,331 disbursed from the State bank and \$160,828,278 disbursed from the Florida Water Pollution Control Financing Corporation bank). The value of loans made in previous years but are still in the construction phase at June 30, 2010, totaled \$466,681,504, of which \$314,645,859 are pledged to the Florida Water Pollution Control Financing Orporation. The Corporation was created pursuant to State law for the purpose of financing or refinancing water pollution control projects and other activities in the State. The Corporation issued debt obligations that were secured by loan repayments and related interest from loans pledged to it from the revolving loan trust fund accounts. Currently, all loan disbursements are federally funded.

• Capitalization Grants for Drinking Water State Revolving Funds (CFDA No. 66.468)

A revolving loan trust fund is used by the State to provide loans to eligible recipients for infrastructure improvements to drinking water systems and for other eligible activities. The current year loan disbursements made during Fiscal Year 2009-2010 totaled \$39,637,441. The value of loans made in previous years but are still in the construction phase at June 30, 2010, totaled \$123,490,420. Currently, all loan disbursements are federally funded.

• Federal Family Education Loans – Guaranty Agency (CFDA No. 84.032)

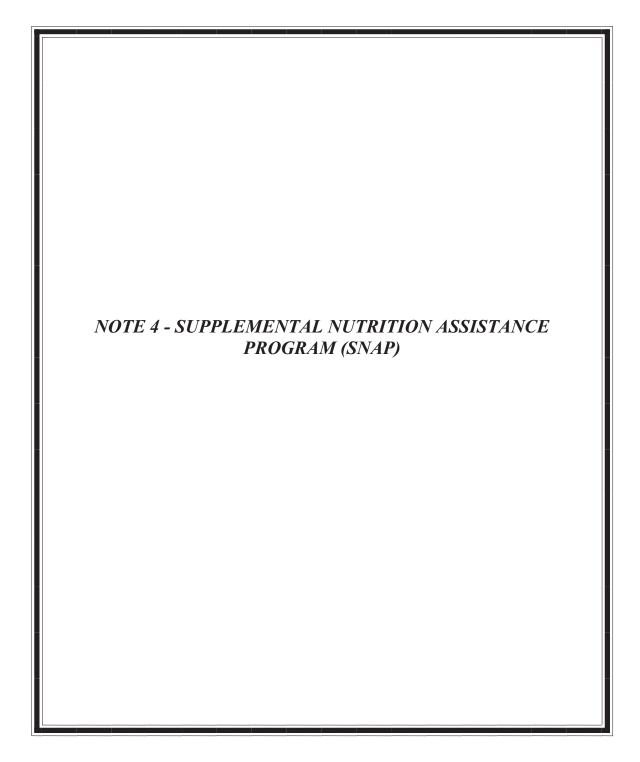
Under the Federal Family Education Loans (FFEL) Program, the U.S. Department of Education guarantees the repayment of loans made to students by participating financial institutions. The Florida Department of Education administers the FFEL Program (CFDA No. 84.032) for the State. During the Fiscal Year 2009-10, payments made to lenders to cover student loans in default totaled \$203,530,919 and the value of new net loan guarantees totaled \$504,218,734 and is shown on one line of the accompanying schedule. The value of net loan guarantees represents actual loans guaranteed during the Fiscal Year 2009-10. The value of outstanding loans guaranteed at June 30, 2010, totaled \$3,860,015,486.



Note 3 - Unemployment Insurance

The Unemployment Insurance (UI) Program (CFDA No. 17.225) is a unique Federal-State partnership, founded upon Federal law but implemented primarily through State law. Pursuant to this Program, unemployment benefits are paid to eligible unemployed workers for periods of involuntary unemployment. Benefits are paid from Federal funds and from State unemployment taxes that are deposited into the State's account in the Federal Unemployment Trust Fund (FUTF). State benefits were funded from State Taxes, Reed Act Distributions and advances from Federal Unemployment Trust Fund. The State's administrative expenditures incurred under this Program are funded by Federal grants. Expenditures reported on the accompanying schedule for the UI Program are identified in the following table.

Federal Administration	125,702,800
ARRA Federal Administration	34,853,011
ARRA Federal Benefits Additional	690,145,259
ARRA Federal Benefits Emergency	2,016,182,232
ARRA Federal Benefits Extended	550,548,288
Federal Benefits Ex Military/Federal Employees Federal Benefits Emergency Federal Benefits Additional	37,640,392 1,607,153,459 56,480,765
State Benefits funded by State Taxes State Benefits funded by Reed Act Distributions	658,886,663 407,868,715
State Benefits funded by Advances	1,612,500,000
2	_,,000,000
Total	7,797,961,584



NOTE 4 - SUPPLEMENTAL NUTRITION ASSISTANCE PROGRAM (SNAP)

The reported expenditures for benefits under the Supplemental Nutrition Assistance Program (SNAP) (CFDA No. 10.551) are supported by both regularly appropriated funds and incremental funding made available under section 101 of the American Recovery and Reinvestment Act of 2009. The portion of total expenditures for SNAP benefits that is supported by Recovery Act funds varies according to fluctuations in the cost of the Thrifty Food Plan, and to changes in participating households' income, deductions, and assets. This condition prevents USDA from obtaining the regular and Recovery Act components of SNAP benefits expenditures through normal program reporting processes. As an alternative, USDA has computed a weighted average percentage to be applied to the national aggregate SNAP benefits provided to households in order to allocate an appropriate portion thereof to Recovery Act funds. This methodology generates valid results at the national aggregate level but not at the individual State level. Therefore, we cannot validly disaggregate the regular and Recovery Act components of our reported expenditures for SNAP benefits. At the national aggregate level, however, Recovery Act funds account for approximately 16.38 percent of USDA's total expenditures for SNAP benefits in the Federal fiscal year ended September 30, 2010.

NOTE 5 - PASS-THROUGH AWARDS

In accordance with OMB Circular A-133, Section .310(b)(2), the following identifies in detail the expenditures relating to Federal awards provided by passthrough entities to State agencies, universities, state colleges, and community colleges. These amounts are included in the Schedule of Expenditures of Federal Awards under the amounts reported for indirect programs (clustered or not clustered) under the respective CFDA numbers.

FEDERAL AWARDING AGENCY / PASS-THROUGH GRANTOR NAME	PASS-THROUGH GRANTOR / NUMBER	ADMINISTERING AGENCY	CFDA NUMBER	2009-2010 EXPENDITURES
Office of National Drug Control Policy				
St. Johns County	I3PNFP501	FDLE	07.UNK	138,733
Total - Office of National Drug Control Policy				\$138,733
U. S. Department of Agriculture				
Agri-Starts	2007-33610-17963	SU	10.212	126
Alpha Scents, Inc.	00084930	SU	10.212	9,664
Auburn University	09-AGR-361467-UF/ 10-AGR-361482-	SU	10.200	99,388
Auburn University	UF 08-HHP-374648-0006/ 08-USDA- ARMY-UFL/ 09-HHP-374648-0034/ 10- ACES-378562-UF	SU	10.500	115,703
Colorado State University	G-1494-2	SU	10.206	12
Colorado State University	G-1495-1	SU	10.309	44,697
Cornell University	48228-7940/ 55705-8825	SU	10.303	43,591
Florida Blueberry Growers Association	00080111/ 00081385/ 00086609	SU	10.170	84,724
Florida Citrus Packers	00064982	SU	10.UNK	12,801
Florida Specialty Crop Foundation	00085980	SU	10.170	15,539
Florida Trail Association	167000524026437	SU	10.UNK	7,000
Gulf Citrus Growers Association	00086171	SU	10.170	21,637
Indian River Citrus League	08006/ 2010-02	SU	10.UNK	49,231
Iowa State University	416-40-22F	SU	10.200	20,547
Michigan State University	61-4684F	SU	10.001	5,000
Michigan State University	61-4244B	SU	10.206	21,465
Michigan State University	61-4259A	SU	10.310	658
Mississippi State University	00076253/ 00083240/ 2005-38500- 15815/ 2008-38500-19251/ 322218/322280	SU	10.200	83,338
Mississippi State University	18000-342842-06	SU	10.500	2,371
North Carolina Agricultural and Technical State University	240443D	SU	10.216	2,443
North Carolina State University	2009-0069-01	SU	10.001	6,524
North Carolina State University	2007-1634-06/ 2007-1634-07/ 2007- 1634-18/ 2007-1634-20/ 2007-1634-28		10.303	117,177
North Carolina State University	2008-0590-11/ 2008-1004-11	SU	10.500	37,656
North Walton County Mosquito Control	P100913340	SU	10.UNK	21,506
Northern Arizona University	ERI34FL01	SU	10.652	23,578
Ohio State University	744441	SU	10.200	14
Okaloosa County Mosquito Control	401009134	SU	10.UNK	17,367
Oregon State University	C0358A-E	SU	10.303	28,096
Purdue University	591-0770-01	SU	10.206	313
Purdue University	8000025883-AG	SU	10.217	23,288
Research Corporation of the University of Hawaii Rutgers State University	Z792686 00085427/ 2008-FL001ARSQA/ 2008- FL001BDP-GCREC/ 2009- FL001SORGHUM/ 2010- FL001BIOPEST	SU SU	10.303 10.200	24,395 64,384
Santa Rosa County Mosquito Control	5520015	SU	10.UNK	29,081
Southern United States Trade Association	E07MXMET01mdc/ E08MX-MET01mdc	SCC	10.603	82,545
Texas A & M University	450012/ 451005	SU	10.303	49,805
Texas A & M University	TCE 422010/ TCE 633002	SU	10.500	12,011
Texas A & M University	2859	SU	10.UNK	25,703
Texas AgriLife Extension Service	622220	SU	10.500	1,982
Universal Technology Corporation	08-S590-0004-02-C2/ F33615-02-D- 2299	SU	10.UNK	254,706
University of California	2009 12876-01	SU	10.170	6,567
University of California, Davis	200911201-FLOR2/ SA7464/ SA7505	SU	10.200	49,801
University of California, Davis	Sub07-000752-02	SU	10.206	19,403
University of California, Davis	09-001514-02	SU	10.303	5,240
University of California, Davis	00084482	SU	10.309	175,186
University of California, Davis	09-001929-03	SU	10.310	10,236
University of California, Davis	200912877-01	SU	10.UNK	39,821
University of California, Riverside	S-000400	SU	10.170	15,312
University of California, Riverside	S-0000233	SU	10.206	62,370

FEDERAL AWARDING AGENCY / PASS-THROUGH GRANTOR NAME	PASS-THROUGH GRANTOR NUMBER	ADMINISTERING AGENCY	CFDA NUMBER	2009-2010 EXPENDITURES
University of Georgia	RC293-334/3504778/ RD309- 067/3500968/ RD309-067/9822877	SU	10.200	41,941
University of Georgia	RC293-502/4691328	SU	10.206	11,312
University of Georgia	RD309-101/3842528/ RD309- 101/4689018/ RD309-101/4690608/ RD309-101/4690698/ RD309- 105/4692818/ RD309-105/4695668/ RE675-155/4690508	SU	10.215	29,637
University of Georgia	RF330-411/3843868/ RF332- 464/3503708/ RF332-464/3503738	SU	10.303	44,843
University of Georgia	RD309-105/4690108	SU	10.309	18,681
University of Georgia	RC293-365/4692028	SU	10.310	13,100
University of Georgia	2007-47001-03776/ RE675- 153/3842658/ RE675-153/3842668	SU	10.500	16,892
University of Georgia SARE/ACE	RD309-067/9822857/ RD309- 101/4688358	SU	10.200	127,757
University of Georgia SARE/ACE	RD 309-097/4688118/ RD309- 097/3841688/ RD309-105/4695338/ RE675-155/4690518	SU	10.215	12,840
University of Kentucky Research Foundation	3048 106543-10-122	SU	10.500	41,165
University of Maryland	Z510601	SU	10.206	17,747
University of Missouri	C00020062-2	SU	10.217	30,959
University of Montana	PG08-24791-01	SU	10.206	16,766
University of Nebraska	26-6365-0001-326	SU	10.500	12,677
University of Vermont	UFL08/ UFL09	SU	10.500	69,949
2	00066036	SU	10.300	
University of Virgin Islands				4,862
University of Wisconsin	X374356	SU	10.206	46,888
Vipmobile Virginia State University	SDR-PHI-STTR2009-001 CR20063882017536/ CR-2007-38820- 18574	- SU	10.212 10.UNK	7,444 25,845
Virginia Tech	CR-19300-428337	SU	10.200	14,820
West Virginia State University	CR-0455-0003	SU	10.216	32
West Virginia University	08-493-FIU	SU	10.206	17,996
Total - U. S. Department of Agriculture U. S. Department of Commerce				\$2,468,155
Consortium for Ocean Leadership	NA07SEC4690001/ P.O. 0L090117	SU	11.469	37,782
	Check #: 4896/ Ck. #7333/ CK. #8037		11.481	1,561
Consortium for Ocean Leadership		SU		,
Consortium for Ocean Leadership CSA International. Inc.	Check #64534		11.UNK	13,950
	CSA JOB#2245	SU	11.463	59,589
Dauphin Island Sea Lab	2303JD-FDEP OEE-01	FDEP	11.473	23,419
Duke University	08-SC-NOAA-1085	SU	11.478	46,572
Earth and Space Research	P.O. 08-89 2007-135	SU	11.473	4,662
Florida Atlantic University Foundation, Inc.	09-309	SU	11.427	6,885
Florida Institute of Technology	00084660	SU	11.419	28,173
Florida Sea Grant College	R/LR-Q-33/ UF#00078977/ UF09215	SU	11.417	89,888
Gulf & South Atlantic Fisheries Foundation, Inc.	91-03-73139/0	SU	11.452	6,862
Gulf of Mexico Fishery Management Council	NOAA CRCG 2004	SU	11.433	2,063
Gulf of Mexico Foundation	9005	FDEP	11.463	15,000
Louisiana State University	21633	SU	11.478	48,148
Mississippi State University	191001-363558-01	SU	11.432	536,074
Mississippi State University	015900 320528-01	SU	11.463	6,503
Mote Marine Laboratory	00071292/ 00077131	SU	11.472	2,174
National Fish and Wildlife Foundation	2006-0104008	SU	11.463	813
National Fish and Wildlife Foundation	2004-0012-009	SU	11.UNK	171
National Marine Sanctuary Foundation	Check #5880/ NOAA Workshop	SU	11.429	8,673
New England Aquarium	NEAQ CG #2571	SU	11.452	20,480
OAK Management	4300-005-06	SU	11.432	34,321
Old Dominion University	10-141-796431	SU	11.463	617
Saint Johns River Water Management District	25488	SU	11.463	4,995
-				
Science Applications International Corporation	P010018353/ P010031078	SU	11.UNK	111,025
South Carolina Sea Grant Consortium	Agreement S355/ S352	SU	11.417	8,971
	S451/ S452/ S551/ S552	SU	11.473	135,956
South Carolina Sea Grant Consortium		- ···		
South Carolina Sea Grant Consortium Southeastern Universities Research Association Southwest Florida Regional Planning Council	SURA-2008-004 20266	SU SU	11.473 11.302	10,929 22,393

EDERAL AWARDING AGENCY / ASS-THROUGH GRANTOR NAME	PASS-THROUGH GRANTOR NUMBER	ADMINISTERING AGENCY	CFDA NUMBER	2009-2010 EXPENDITURE
State of Mississippi Department of Marine Resources	S-08-FLDEP-GOMA-02	FDEP	11.473	7,600
Tampa Bay Estuary Program	6350a	SU	11.463	1,903
Texas A&M Research Foundation	S0080023	SU	11.473	22,235
Texas A&M University	#09-016	SU	11.473	150,020
The Nature Conservancy	1090083062	SU	11.419	736
The Nature Conservancy	FLIRLUCF110107	SU	11.463	4,312
University Corporation for Atmospheric Research	S07-66809	SU	11.467	17,526
University of California, Davis	07-002197-USFL	SU	11.431	106,086
•	SA7528082-U	SU	11.417	1,506
University of Maryland	CA 07-13/ CA 10-23/ CA 10-24	SU		
University of Maryland			11.473	135,987
University of Miami	P145893/ P152910	SU	11.432	153,700
University of Miami	6-6584N	SU	11.473	13,894
University of Miami	DOC/NA17RJ1226/P6970	SU	11.UNK	255,270
University of Michigan	3001105234/ 3001278128	SU	11.432	76,479
University of New Hampshire	SUBAWARD 10- 019/NA04NMF4550391	SU	11.455	27,264
University of North Carolina	5-56675/ UNC #5-46147	SU	11.430	38,182
University of North Carolina, Wilmington	2007-13 A/B/ 2007-14/ 2008-01-01-B	SU	11.430	31,00
University of North Carolina, Wilmington	UNC#: 515180-08-02	SU	11.473	6,26
University of Southern Mississippi	USM-GR02903-002	SU	11.432	22-
West Virginia University	08-681-FIU	SU	11.312	23,97
Woods Hole Oceanographic Institute	A100386	SU	11.431	10
al - U. S. Department of Commerce				\$2,362,93
S. Department of Defense				
Academy of Applied Science	09-113/ 09-29	SU	12.431	5,12
Academy of Applied Science	09-15/ 09-16/ 10-04	SU	12.UNK	3,94
Advanced Material Technology, Inc.	HTC 2004-2005	SU	12.431	24
Advanced Simulation Research	ASR01N09A021	SU	12.UNK	25,60
Agiltron, Inc.	PO 441663	SU	12.UNK	19,70
	W911QX-07-C-0044	SU	12.0116	1,27
Alakai Consulting & Engineering, Inc.				20,64
Alion Science and Technology Alion Science and Technology/Micro Analysis and Design Corporation	SUB1100628DP 800500X10/ DAAD1901C0065/ STM1196782/ SUB1183690/ SUB11805782L/ TO #2	SU SU	12.UNK 12.UNK	252,00
	SUB1183958SH / TO #2	011	10100	100.04
Anthrotronix, Inc.	1115001	SU	12.UNK	120,64
Apecor	AIR FORCE PHASE II	SU	12.800	18,21
Apecor	FPEC	SU	12.UNK	30,89
Applied Research Associates	S00042903	SU	12.UNK	87,57
APTIMA, Inc.	4501382	SU	12.UNK	159,97
ARCADIS U.S., Inc.	NL500005.0000	SU	12.UNK	18,97
Arete Associates	S54110035007/POAZ400	SU	12.300	144,09
Arizona State University	10-237/ 10-267	SU	12.300	113,38
BAE Systems	709372 SLIN 100	SU	12.910	21,38
BAE Systems	S12007FS38	SU	12.UNK	164,38
Ball Aerospace and Technologies Corporation	S10134C	SU	12.UNK	13,43
BBN Technologies	9500009293	SU	12.UNK	467,46
Bechtel National, Inc.	24914416HC4W00000005	SU	12.UNK	54,43
BEM Systems, Inc.	08-AZ178/04WERC32SWF	SU	12.UNK	11,26
		SU		
Blackbird Technologies, Inc.	Project Order #2		12.630	42,03
Boeing	N00019-03-D-0004	SU	12.800	3,67
Carnegie Mellon University	1040271-147995	SU	12.UNK	33,43
CG2, Inc.	S500110	SU	12.UNK	13,50
Chemimage Corporation	TSR-SHIELD PHASE-II	SU	12.114	86,98
CHI Systems, Inc.	10902001/ CHI08024001	SU	12.UNK	229,60
Clemson University	96975582012005000	SU	12.431	233,13
Combustion Research & Flow Technology	07-C-3710.001/C297	SU	12.800	17,36
Combustion Research & Flow Technology	08-C-0327/C350	SU	12.UNK	30,57
Convergent Modeling, Inc.	N6335-08-C-0348	SU	12.UNK	6,02
DSCI	DC-081201-001/ DC-081201-002	SU	12.UNK	106,95
DWA Aluminum Composites	FCAAP	SU	12.UNK	222,25
	UCFOMMS08001	SU	12.UNK	49,35
Lynamics Research Corporation		00	12.01411	-3,33
Dynamics Research Corporation Earth and Space Research	09-92 2007-140	SU	12.300	20,91

FEDERAL AWARDING AGENCY / PASS-THROUGH GRANTOR NAME	PASS-THROUGH GRANTOR A NUMBER	ADMINISTERING AGENCY	CFDA NUMBER	2009-2010 EXPENDITURES
Electrical Geodesics, Incorporated	0822-OPEN BAA-FP-131	SU	12.910	149,644
Electrodynamics Associates, Inc.	CO904p-1	SU	12.UNK	146,086
Elizabeth City State University	W912HN-07-C-0034	SU	12.UNK	20,432
Emory University	S367574	SU	12.300	121,246
Energia Technologies	TSA2009FSU/Energia	SU	12.UNK	18,132
EOIR Technologies	P4002060	SU	12.UNK	4,704
Fibertek, Inc.	FA8650-09-M-1597	SU	12.800	13,937
Fugro Pelagos, Inc.	C060815	SU	12.UNK	2,386
General Dynamics	DAAD19-01-2-0012	SU	12.300	536,472
General Dynamics	W911NF-10-2-0016	SU	12.630	2,995
General Dynamics	100005MC/ N00178-SC-0023/ W911NF1020016	SU	12.UNK	20,326
Georgia Aerospace Systems	217000524025848	SU	12.UNK	104,036
Georgia Institute of Technology	B-12-M06-S16/ R7473G1/ R7473-G3/ RA306-S11	SU	12.300	239,720
Georgia Institute of Technology	E-21-6RT-6/ RA752-G1	SU	12.431	19,892
Georgia Institute of Technology	RA231G1	SU	12.910	94,413
Georgia Tech Research Institute	D5847S1	SU	12.UNK	361,772
Harris Corporation	5819851/6823831	SU	12.UNK	53,433
HX5, LLC	217000524026555	SU	12.800	74,213
Innovative Automation Technologies, Inc.	08-00068614/ 09-00074278	SU	12.800	49,568
Institute for Human & Machine Cognition	00081574/ 00083902	SU	12.UNK	43,308
Institute of International Education, Inc.	U634003-USFL-PG/ U634005	SU	12.551	64,825
Intelligent Automation, Inc.	6801/ 689-2/ 7621	SU	12.UNK	162,326
Interdisciplinary Consulting Corporation	09-00071703	SU	12.800	331,981
International Technology Corporation	ITC	SU	12.800	7
ITT Advanced Engineering	332701	SU	12.UNK	29,993
James A. Haley Veterans Research and Education	W81XH-08-2-0065	SU	12.420	24,738
Johns Hopkins University	2000056592/ 2000056596/ 2000056661/ 2000061356/ 956101/ N00014-06-1-0991/ SUB#2000052710	SU	12.300	162,944
Johns Hopkins University	952551/ 956188	SU	12.910	121,345
Johns Hopkins University	957883	SU	12.UNK	234,771
Junior Engineering Technical Society	Award Letter, JETS UNITE 2008/ Award letter, JETS UNITE 2010	SU	12.431	12,828
Kent State University	444286P8061715	SU	12.800	346,073
Lockheed Martin	8100001649/ 88MVR1UCF	SU	12.UNK	484,124
Magnesium Elektron North Americas, Inc.	W911NF-07-2-0073	SU	12.UNK	1,591
Massachusetts Institute of Technology	5710002483	SU	12.431	21,495
Micro Analysis and Design, Inc.	DAAD19-01-2-0009	SU	12.UNK	537,569
Mirum Corporation	N68335-09-C-0342/ W91WAW-08-C- 0437/ W91WAW-09-C-0107	SU	12.UNK	67,242
MIS2000/Global Defense Electronics, Inc.	DSF-FI-002-00	SU	12.630	2,432
MWH Americas	DOS-84692-OF	SU	12.800	515
NACE International	N000140210024	SU	12.300	16,709
Nano CVD, Inc	W3194Q-07-P-0708/W31P4Q-08-C- 0387	SU	12.431	21,196
Nantero, Inc.	0600001561	SU	12.910	1
North Carolina A&T State University	280557A	SU	12.UNK	56,548
Northrop Gruman Corporation	7500071239/ 7500074768	SU	12.UNK	148,903
Northrop Grumman Corporation	2736917	SU	12.UNK	991
Novonics, Inc.	90235101	SU	12.UNK	28,582
Ohio State University	RF01065213	SU	12.800	107,919
Old Dominion University	10185282009	SU	12.UNK	104,177
Optigrate	FA9451-09-M-0039/ FA9451-10-C-0006	S SU	12.800	56,843
Optigrate	W911QX-10-P-0141	SU	12.UNK	2,012
Pennsylvania State University	S03-36 DTRA0017/ S03-36 ITO DTRA0003	SU	12.UNK	256,318
Pico Technologies	N6833508C0232	SU	12.300	138,869
Pico Technologies	FA8650-09-M-5605	SU	12.800	24,691
Praxis, Inc.	PO20081457	SU	12.UNK	14,118
Prime Research, LLC	ARM01203UCF01	SU	12.UNK	27,721
Propagation Research Associates	PRA-SC-08-001/ PRA-SC-09-001/ PRA-SC-09-002	SU	12.UNK	100,177
Purdue University	4104-18066	SU	12.800	34,531

SS-THROUGH GRANTOR NAME	PASS-THROUGH GRANTOR NUMBER	AGENCY	CFDA NUMBER	2009-2010 EXPENDITURI
Radiance Technologies, Inc.	05S-0921	SU	12.431	546
Raydiance, Inc.	NN00014-09-M-0284	SU	12.300	21,000
Rutgers State University	Rutgers Univ S378364	SU	12.UNK	-
SAIC	4400137548	SU	12.UNK	1,799
Savannah River Nuclear Solutions, LLC	AC 70096 O	SU	12.UNK	4,380
Science Applications International Corporation	4400157271	SU	12.910	10,017
Science Applications International Corporation	4400161621/4400161623	SU	12.UNK	202,67
Scientific Systems Company, Inc.	FA0651-09C-0184	SU	12.UNK	47,730
Sciperio	01062-USF	SU	12.800	1,13
Small Tree Communications	UF-2009-01	SU	12.UNK	103,710
Solutions-IES	1130-2	SU	12.UNK	100,11
Sonalysts, Inc.	910435	SU	12.UNK	117,96
-	SB08-005	SU	12.UNK	1,33
Spectral Energies, LLC				
SRI International	59-001377	SU	12.300	92,45
Stanford University	24407340-44793-D	SU	12.800	38,74
Stottler-Henke Associates, Inc.	AdaptiveTrainingEduardoSalas1	SU	12.UNK	25,00
SurfPlasma, Inc.	091	SU	12.800	12,60
System Dynamics International	00079735/ FA8651-09-C-0075	SU	12.UNK	47,12
Taylor Engineering, Inc.	W912EP-06-D-0012	SU	12.UNK	80,88
Team TACLAN	TACLAN-USF-07-16	SU	12.UNK	601,02
Fechnology Solutions	UCF-USACE 001	SU	12.UNK	141,95
Techsolve	P.O. # 988269	SU	12.UNK	19,38
Texas A & M University	A9821	SU	12.300	22,91
Texas A & M University	C09-00186	SU	12.800	25,36
The College of William & Mary	WILLIAM & MARY UF355	SU	12.300	
The Timken Company	VAATE DO-3	SU	12.800	8,76
The Virtual Reality Medical Center	W91CRB-08-C-0131	SU	12.UNK	23,54
Jniversal Technology Corporation	09-S568-062-01-C1	SU	12.UNK	31,43
Jniversity of Alabama	10-056	SU	12.800	9,84
Jniversity of Alabama, Birmingham	341952-017	SU	12.420	19,19
		SU		
University of Arkansas	SA1012023		12.800	71,58
Jniversity of California	0070SMA116/ SPO31608	SU	12.300	27,45
Jniversity of California	SA447132446	SU	12.UNK	4,55
Jniversity of California, Irvine	2009-2185	SU	12.910	93,39
Jniversity of Colorado	B3U506471	SU	12.300	53,05
Jniversity of Illinois	A2585	SU	12.800	27,42
Jniversity of Maryland	Z885903	SU	12.431	392,63
Iniversity of Maryland College	Z891901	SU	12.300	114,46
Jniversity of Miami	P768732/ P793774	SU	12.300	7,70
Jniversity of Miami	M109449	SU	12.420	57,62
Jniversity of Michigan	3000781177	SU	12.800	221,78
Jniversity of Mississippi	UM 08-01-064	SU	12.420	36,62
Jniversity of Nevada Las Vegas	05-655K-0000	SU	12.431	122,55
Jniversity of New Mexico	889236-873Y	SU	12.351	38,10
Jniversity of New Mexico	986016-873Y	SU	12.431	96,54
Jniversity of New Orleans	06-692-S1	SU	12.910	15,58
-			12.300	
Jniversity of Rhode Island	042009/0002110	SU		6,13
Jniversity of Texas, Arlington	W911NF-07-1-0283	SU	12.431	24,84
Jniversity of Washington	463080	SU	12.420	55
/anderbilt University	18131-S2	SU	12.800	330,49
/anderbilt University	17529-S1	SU	12.UNK	6,49
/COM3D	Award Letter 03152010	SU	12.UNK	6,85
/CRSPFT LLC	N68335-09-C-0342	SU	12.UNK	21,00
/escent Photonics, Inc.	FA9550-08-C-0071	SU	12.800	88
/irginia Commonwealth University	PT103939-SC101602	SU	12.351	80,35
/irginia Tech	430457-19300	SU	12.800	50,70
/irginia Tech University	430386-19030	SU	12.300	24,18
Norcester Polytechnic Institute	09-215060	SU	12.420	2,57
Zyberwear, Inc.	7102/ PO # 7502-1/ UCF4/ W911NF- 09-C-0138		12.UNK	100,46
Zyvex Corporation	N66001-08-C-2040	SU	12.UNK	168,24

-

FEDERAL AWARDING AGENCY / PASS-THROUGH GRANTOR NAME	PASS-THROUGH GRANTOR NUMBER	ADMINISTERING AGENCY	CFDA NUMBER	2009-2010 EXPENDITURES
U. S. Department of Housing and Urban Development				
Atlanta Housing Authority	2009-0011001	SU	14.881	43,549
City of Orlando	17244-000-OP	SU	14.UNK	43,551
Emergency Service & Homeless Coalition of Jacksonville, Inc.	FLO121B4H100800	SU	14.UNK	21,995
Gainesville Housing Authority	00057607/ 00076639/ 00084254	SU	14.UNK	44,844
Health Planning Council	CODU3-3	FDOH	14.241	12,482
Health Planning Council of South West Florida, Inc.	CODU3-6	FDOH	14.241	11,568
Miami Dade County	90034/ 90035	FDOH	14.218	739,773
Fotal - U. S. Department of Housing and Urban Development				\$917,762
J. S. Department of the Interior				
Cape Cod National Seashore	H5000070400	SU	15.UNK	602
Continental Shelf Associates, Inc.	CSA Job #2093	SU	15.423	1,919
Georgia Department of Natural Resources	00087493	SU	15.UNK	18,858
National Fish and Wildlife Foundation	2009-0037-001	SU	15.231	27,042
National Fish and Wildlife Foundation	2005-0281-000/ 2007-0017-000	SU	15.608	30,015
Owl Mountain Partnership	GEO001	SU	15.224	1,032
TDI-Brooks International, Inc.	091004524027378	SU	15.UNK	15,392
West Coast Inland Navigation District	021909	SU	15.605	47,961
Fotal - U. S. Department of the Interior				\$142,821
J. S. Department of Justice				
Bay Area Legal Services	DSR0001	SU	16.560	5,161
Broward County Sheriff	2007-CK-WX-0233	JAC	16.580	113,860
Center for Law Enforcement Technology, Training and Research, Inc.	LETTR	SU	16.560	14,828
Escambia County	2010-ARRC-ESCA-1-W7-008	JAC	16.580	56,998
Escambia County	2009-SB-B9-2630	JAC	16.803	91,786
Hillsborough County	08052015	SU	16.726	8,451
Hillsborough County	2006-DJ-BX-0495	JAC	16.738	43,524
Hillsborough County Board of County Commissioners	DPCL08052009	SU	16.738	192,261
Lee County	2009-SB-B9-3154	JAC	16.808	47,063
Lee County Sheriffs Office	2008-VT-BX-0011	SU	16.320	59,027
Midwest Research Institute	5091106302	SU	16.UNK	71,372
National Forensic Science Technology Center	FY08YSTR/ FY09YSTR	SU	16.560	184,692
Okaloosa County	2010-JAGC-OKAL-2-4X-129	JAC	16.738	21,367
Okaloosa County	2010-ARRC-OKAL-3-W7-029	JAC	16.803	45,045
Palm Beach Board of County Commissioners	R2010-0274	SU	16.745	6,812
Panhandle Area Educational Consortium	10-056	SU	16.540	14,077
Police Executive Research Forum	1012006	SU	16.560	4,497
Polk County Sheriffs Office	ICAC4, MOU	FDLE	16.808	36,894
Tampa Crossroads	Crossroads 10/2004	SU	16.579	1,213
The Miami Coalition	PSN-2007-PG-BX-0042	JAC	16.580	23,355
Thurston Group	Contract 12210052	SU	16.200	2,567
University of Illinois, Chicago	2008-DN-BX-0005	SU	16.560	57,810
otal - U. S. Department of Justice J. S. Department of Labor				\$1,102,660
Brevard Workforce Development Board	BW-09-045-006	SCC	17.UNK	57,390
Consortium of Florida Education Foundations	186000524027597/ 186000524027878		17.UNK 17.UNK	20,495
Economic Development Council Okaloosa County		SU SU		
Economic Development Council Okaloosa County Florida Great Northwest	WR154000660 220336/ WR154000660	SU	17.261 17.261	15,465 676,856
Florida Great Northwest	00078386/ 138000524026681/ 17.261/ 21260312/ 21260315/ WR-15400-06-6	/ SCC	17.261	318,209
Floridas Great Northwest	00078386/ 138000524026681/ 17.261/ 21260312/ 21260315/ WR-15400-06-6	/ SU	17.261	215,569
Floridas Great Northwest	21260319	SCC	17.272	19,038
Gulf Coast Workforce Development Board, Inc.	10-GCCC-WFC-WP	SCC	17.207	58,790
Gulf Coast Workforce Development Board, Inc.	10-GCCC-WFC-UC	SCC	17.225	146,400
Gulf Coast Workforce Development Board, Inc.	10-GCCC-WFC-ARRA-WIA/ 10- GCCC-WFC-WIA / 10-GCCC-WTC- ARRA-WIA / 10-GCCC-WTC-WIA	SCC	17.258	615,757

FEDERAL AWARDING AGENCY / PASS-THROUGH GRANTOR NAME	PASS-THROUGH GRANTOR NUMBER	ADMINISTERING AGENCY	CFDA NUMBER	2009-2010 EXPENDITURES
Gulf Coast Workforce Development Board, Inc.	10-GCCC-WFC-ARRA-WIA/ 10- GCCC-WFC-WIA/ 10-GCCC-WTC- ARRA-WIA / 10-GCCC-WTC-WIA	SCC	17.259	142,411
Gulf Coast Workforce Development Board, Inc.	10-GCCC-WFC-ARRA-WIA/ 10- GCCC-WFC-WIA/ 10-GCCC-WTC- ARRA-WIA / 10-GCCC-WTC-WIA	SCC	17.260	285,542
Gulf Coast Workforce Development Board, Inc.	10-GCCC-WTC-WIA	SCC	17.UNK	47,193
Heartland Workforce	C001000/ C001001/ C001003/ E0000126/ E0000127	SCC	17.258	79,947
Heartland Workforce	2009-1/ 2009-2/ C001000/ C001001/ C001003/ C001006/ C001008	SCC	17.259	544,478
Heartland Workforce	C001000/ C001001/ C001003/ E0000127	SCC	17.260	57,105
Hillsborough County	09-1319A	SU	17.UNK	45,466
KMK Consulting Company LLC	WR154000660	SU	17.261	249
Okaloosa County School Board	8-185	SU	17.258	34,990
Seminole Community Center	3-5-08P	SU	17.258	44,000
South Florida Workforce Investment Board	WDS-YS-FBC-PY'09-06-00	SCC	17.259	11,132
Southwest Florida Regional Planning Council	09WIA10/ 20289	SU	17.258	125,030
Southwest Florida Regional Planning Council	09WIA10	SU	17.259	5,350
Southwest Florida Regional Planning Council	09WIA10/ 20290	SU	17.260	231,527
Southwest Florida Workforce Development Board	WIDS10	SCC	17.260	816,124
Southwest Florida Workforce Development Board	#09WIA11/09WIA10	SCC	17.UNK	5,834
Southwest Florida Workforce Development Board	#09WIA11/09WIA10	SU	17.UNK	14,506
Suncoast Workforce Development Board	SGA/DFA PY 07-03	SCC	17.259	9,180
Workforce Alliance, Inc	S09-008	SCC	17.UNK	112,452
Workforce Central Florida	Agreement 03212010	SU	17.258	51,995
Workforce Florida, Inc.	#21260307-227602-7N/ #21277000- 227710-7N/ 162000523026745/ 17.258/ 186000524026671	SCC	17.258	558,551
Workforce Florida, Inc.	#21260307-227602-7N/ #21277000- 227710-7N/ 162000523026745/ 17.258/ 186000524026671	SU	17.258	579,683
Workforce Florida, Inc.	FCWD2009-06/ FCWD2010-06	SCC	17.259	262,838
Workforce Florida, Inc.	FIOG001	SU	17.261	222,247
Workforce Florida, Inc.	00082901/ 00082946/ CFS07012009	SU	17.UNK	185,553
Workforce Florida, Inc.	00082901/ 00082946/ CFS07012009	SCC	17.UNK	191,943
Workforce Solutions, Inc.	#09-001-FHI-IRSC/ #09-002-IRSC-CS1	r scc	17.258	176,293
Workforce Solutions, Inc.	#09-001-FHI-IRSC	SCC	17.259	216,671
Workforce Solutions, Inc.	#09-001-FHI-IRSC/ #09-002-IRSC-CST		17,260	100,050
WorkNet Pinellas	09-10	SU	17.258	38,009
Total - U. S. Department of Labor				\$7,340,318
U. S. Department of State				
Council for International Exchange of Scholars	236000524028127/ 236000524028387	' SU	19.401	7,753
Educational Development Center	05132	SU	19.UNK	530,795
Georgetown University	USF-RX2050-908-09-E	SU	19.415	21,176
Georgetown University	HCC-RX2050-899-09-E	SCC	19.UNK	7,065
Institute of International Education, Inc.	S-ECAAE-06-CA-022(CS)	SCC	19.UNK	73,469
International Research & Exchanges Board	S-ECAAS-09-CA-022	SU	19.408	176,954
Kirkwood Community College	S-ECAAS-07-CA-039(CS)/ S-ECAAS- 08-CA-207(SM)/ S-ECAAS-09-CA- 055(TG)/ S-ECAAS-10-CA-077(SM)	SCC	19.009	581,604
Kirkwood Community College	S-ECAAS-07-CA-039(CS)/ S-ECAAS- 08-CA-207(SM)	SCC	19.UNK	24,499
Kirkwood Community College/Community College for International Development	S-ECAAS-07-CA-039/ S-ECAAS-08- CA-105/ S-ECAAS-08-CA-207/ S- ECAAS-09-CA-055/ S-ECAAS-09-CA- 055(TG)/ S-ECAAS-10-CA-077	SCC	19.009	330,155
Northern Virginia Community College	S-ECAAS-10-CA-069(TG)	SCC	19.009	1,767
Total - U. S. Department of State				\$1,755,237
U. S. Department of Transportation				
Battelle Memorial Institute	Subcontract 216691	SU	20.514	108,025
Community Transit Association of America	5830-1228	SU	20.200	25
Easter Seals, Inc.	20.514	FDOT	20.514	5,000

EDERAL AWARDING AGENCY / PASS-THROUGH GRANTOR NAME	PASS-THROUGH GRANTOR NUMBER	ADMINISTERING AGENCY	CFDA NUMBER	2009-2010 EXPENDITURE
Emory Riddle University	PO 123895	SU	20.108	7,461
Florida Metro Planning & Organization Advisory Council	BDI54	SU	20.514	97,131
Hennepin County Minnesota Community Works	Contract No. A070805	SU	20.514	362
Institute of Police Technology and Management	PO# 20090156	SU	20.612	81,431
Martin County	00081599	SU	20.600	21,714
MCR Federal, LLC	1065.0.001.05	SU	20.108	13,046
Metro Plan Organization of Orlando	Fixed Price Agreement 06292009	SU	20.205	53,558
Miami-Dade Transit Authority	Task Order 2009-1	SU	20.507	29,967
Montana State University	G170-10-W2651	SU	20.514	62,258
National Academy of Sciences	HR 01-42A	SU	20.UNK	14,406
National Academy of Sciences - National Research Council	HR 3-85/ HR 3-87	SU	20.UNK	151,198
North Carolina Department of Transportation	MA200903	SU	20.UNK	158,637
Oregon State University	J1283A-E	SU	20.205	18,684
Southeastern Transportation Center	DTRT07-G-0004/ R01-1313-143	SU	20.514	45,526
Tindale-Oliver & Associates, Inc.	Work Order #25	SU	20.514	94
Transportation Research Board	NCHRP-128	SU	20.205	10,839
Transportation Research Board	TRANSIT-52	SU	20.514	55
Tulane University	Sub-Award 50037	SU	20.701	583
University of California, Davis	08-000821-04	SU	20.205	30,75
University of Tennessee	96-USF-R-S/ Task Order No. E1	SU	20.514	29,342
University of Tennessee Center for Transportation Research	07-UF-E1/ 07-UF-RG1	SU	20.701	25,324
University of Washington	633780	SU	20.UNK	19,90
Vanus, Inc.	Task Work Order 18/ Task Work Orde 19		20.514	4,44
tal - U. S. Department of Transportation				\$990,27
S. Office of Personnel Management				
James A. Haley Veterans Research and Education	6140100700/ 673-C00224/ VA248-P- 1182/ VA248-P-1183	SU	27.001	117,14
James A. Haley Veterans Research and Education	0900001070	SU	27.002	12,65
tal - U. S. Office of Personnel Management				\$129,79
brary of Congress				
Emory University	5-29915-C2	SU	42.UNK	6,194
otal - Library of Congress				\$6,19
ational Aeronautics and Space Administration				
Advanced Material Technology, Inc.	010000985	SU	43.002	12,64
Advanced Material Technology, Inc.	Signed Agreement	SU	43.UNK	8,412
ASRC Aerospace Corporation	KS50395/ UCFFY04/ UCF-FY-04/ UCF FY-04/LINE 48/ UCFFY04/Line 58/ UCFFY04/Line#18	- SU	43.UNK	583,06
ATK Launch Systems, Inc.	ATK-62836	SU	43.UNK	149,34
California Institute of Technology	1392415	SU	43.UNK	5,45
Cornell University	46834-8111	SU	43.00K 43.002	32,243
Florida Space Grant Consortium	UCF01-0000179827	SU	43.002	12,00
Georgia Institute of Technology	DD5521S1	SU	43.001	50,92
Georgia Institute of Technology	G-35-C56-G2	SU	43.001 43.UNK	50,92 84,73
		SU		
Hersh Acoustical Engineering	081003524026623	SU	43.002	12,77
Hersh Acoustical Engineering	081003524027710		43.UNK	23,71
Intelligent Automation, Inc.	NNX09CF65P	SU	43.001	18,43
Jet Propulsion Laboratory	1355712	SU / SU	43.001	26,448
Jet Propulsion Laboratory	1284244/ 1284245/ 1289132/ 1309297 1314284/ 1319154/ 1327221		43.UNK	864,49
Mnemonics, Inc.	4463/ 4470	SU	43.002	87,049
NEI Corporation	217000524024685	SU	43.UNK	3,384
North Carolina State University	2009-0747-03	SU	43.UNK	22,462
Optigrate	NNX09CF65P/ NNX10CD50P	SU	43.001	102,58
Polk County Public Schools	CSL001	SU	43.UNK	182,83
Roffers Ocean Fishing Forecasting Service	NNX08AL06G	SU	43.UNK	33,01
Seti Institute	NNX08AD76G08001	SU	43.001	20,36

FEDERAL AWARDING AGENCY / PASS-THROUGH GRANTOR NAME	PASS-THROUGH GRANTOR	ADMINISTERING AGENCY	CFDA NUMBER	2009-2010 EXPENDITURES
University of Alabama at Huntsville	SUB2006-226	SU	43.UNK	17,947
University of California	2009-2295	SU	43.UNK	15,671
University of Colorado	0000069040/ 1545299/ UCB 1543896		43.002	233,188
University of Florida	UFIFAS00072133/ UFIFAS00072134	SU	43.UNK	83,843
Total - National Aeronautics and Space Administration				\$2,694,240
National Foundation on the Arts and the Humanities				
Arts Midwest	59286	SCC	45.024	20,000
Drexel University	219035	SU	45.313	47,560
Florida Humanities Council	GR_0809_3541MG_2154	SCC	45.129	2,000
Florida Humanities Council	Grant # GR_0309_3493	SU	45.164	20,000
Florida Humanities Council	GR03093494	SU	45.168	20,000
Florida Humanities Council	GR_0808_3436_2071	SU	45.UNK	4,406
National Endowment for the Humanities	PA-24068-02	SU	45.149	1,461
Pasco County Government	139000524027737	SU	45.310	23,228
Princeton University	00001827	SU	45.163	16,413
Southern Arts Federation	3578/2010	SCC	45.025	6,313
Southwest Florida Library Network	09LSTAF-12	SU	45.310	72,753
University of Washington, Seattle	669474	SU	45.312	12,405
Total - National Foundation on the Arts and the Humanities				\$246,539
National Science Foundation				
Alabama A&M University	HRD-0420541	SU	47.076	4,205
Alabama State University	HRD-0734232/ P102039	SU	47.076	15,400
American Educational Research Association	00072842	SU	47.076	3,851
Arkansas State University	Sub Award Agreement 12052006/ Subcontract 02192010	SU	47.076	31,844
Association of Universities for Research in Astronomy, Inc.	AURA C10337A/ C10600N	SU	47.UNK	416,878
AVT Associates, Inc.	Basic Research Agreement 07022009	SU	47.070	42,438
Baptist Health Care, Inc.	CONTRACT-UWF ISG BETA	SU	47.070	15,564
BBN Technologies	1766	SU	47.082	24,289
BD Displays	IIP-0839588	SU	47.041	11,696
BD Displays	NSF	SU	47.UNK	85,715
Boston Applied Technologies	BATI-STTR-0801	SU	47.041	1,504
Brigham Young University	90289	SU	47.049	372
California Institute of Technology	42B-1084345	SU	47.041	4,209
California Institute of Technology	42B-1072368/75ADV-1085550	SU	47.049	791,681
California Institute of Technology	42B-1072469	SU	47.070	2,394
California Institute of Technology	75-1086713	SU	47.UNK	20,944
California State University	07-352908A/ F012210	SU	47.074	5,402
Carnegie Mellon University	1120824-210089	SU	47.041	25,154
Ceralink, Inc.	Ceralink agreement	SU	47.041	25,409
Clarkson University Colorado School of Mines	378-40612-3 4-42854/16150	SU SU	47.076 47.041	15,024 47,018
Colorado State University	G-3576-1	SU	47.041	75,154
Columbia University	5-24185	SU	47.076	7,035
Consortium for Ocean Leadership	P.O. No. T318A19	SU	47.070	19,939
Consortium for Ocean Leadership	00082780/ 00082781/ 00083954	SU	47.UNK	50,744
Convergent Engineering	CONVENG-001-2007	SU	47.041	17,377
Donald Danforth Plant Science Center	DDPSC-20713-B/ DDPSC-20920-A	SU	47.074	240,990
Education Training and Research Associates	GP29251	SU	47.076	41,768
Incorporated Elion Systems, Inc.	2007-0701	SU	47.041	2,982
Enpoint, LLC	00081930	SU	47.041	2,302
Florida Institute of Technology	P0040014/ PO032918	SU	47.041	1,584
Florida Institute of Technology	NSF DUE 0341601	SCC	47.076	1,838
Georgia Institute of Technology	R7634-G2	SU	47.041	11,572
Harvard University	123611	SU	47.049	21,630
Harvard University	DEB07-32903	SU	47.074	22,522
Illinois State University	04D35401	SU	47.074	18,808
Indiana University	IUB-4812439-UF	SU	47.080	41,768
Innovative Scheduling	Prime Awd # IIP-0450504	SU	47.041	78,783
Institute for Broadening Participation	GEO-0827110USF	SU	47.050	7,655

EDERAL AWARDING AGENCY / ASS-THROUGH GRANTOR NAME	PASS-THROUGH GRANTOR NUMBER	ADMINISTERING AGENCY	CFDA NUMBER	2009-2010 EXPENDITURES
Institute for Global Environmental Strategies	SUBCONTRACT #071016	SU	47.050	2,205
International START Secretariat	00051425	SU	47.UNK	130
lowa State University	420-21-84C	SU	47.076	23,875
Johns Hopkins University	2000091017/ 2000624977	SU	47.049	112,857
Johns Hopkins University	00066838	SU	47.074	56,299
Joint Oceanographic Institute	00055496/ 00055548/ 00055549/ 00063628/ T.O. NUMBER: T306A19	SU	47.050	4,366
Lehigh University	541279-8001	SU	47.049	20,148
Masscal Corporation	DEV-2007-7	SU	47.041	16,781
Miami Science Museum	DRL-0929731	SCC	47.076	8,412
Miami University	USF-NSFBretz-02	SU	47.076	11,792
Michigan State University	61-8337-1001	SU	47.UNK	5
Michigan Technological University	070215Z1	SU	47.041	52,126
Montana Tech of the University of Montana	CMS-055812	SU	47.041	2,096
Nanopharma Technologies, Inc.	1 R41 Al061901-01	SU	47.041	28,086
Nanoptics, Inc.	Nanoptics2009	SU	47.082	44,600
National Geographic Society	8328-07	SU	47.074	4,321
National Institute of Aerospace	C082638UCF	SU	47.041	33,227
New Span Opto-Technology	Agreement,-IIP-0450531	SU	47.041	66,539
New York Botanical Garden	NYBG-001	SU	47.074	133,845
New York University	F6109-02	SU	47.049	68,954
North Carolina State University	z2008-1015-02	SU	47.041	380,389
North Dakota State University	10915	SU	47.041	17,386
Northern Arizona University	B10325M-03	SU	47.074	236
Nova SouthEastern University	331539	SU	47.074	17,072
Nova SouthEastern Oniversity Novabone Products	IIP-0945068	SU	47.041	10,286
Ocean Leadership	BA-33	SU	47.050	29,703
Ocean Research and Conservation Association	SRA CONT #10-236	SU	47.050	34,382
Dcean Research and Conservation Association	04182006	SU	47.050	52
Ocean Research and Conservation Association Ohio State University Research Foundation	60018071	SU	47.074	1,597
Pennsylvania State University	3347-UF-NSF-8595	SU	47.074	199,334
Pennsylvania State University	00088102	SU	47.UNK	8,981
Princeton University	00001782	SU	47.0NK 47.070	20,058
-		SU		
Purdue University	410125418	SU	47.076	55,580
Rice University	R39864		47.079	33,874
Saint Xavier University	402570001 D 26	SCC SU	47.076 47.078	872
San Diego State University	53702A P1529 7804 211			30,511
Seattle University	DUE-0717392 00068984/ 0740718/ IIP-0839457	SU SU	47.076	27,632
Sol-gel Solutions			47.041	44,284
SRI International	53-000366/ 59-001582	SU	47.082	43,802
St. Cloud State University	127480	SU	47.074	366
State University of New York Stony Brook	1058582-2-41159	SU	47.074	45,360
Tuskegee University	3421530 056 62112/ 34-21530-038- 62112	SU	47.076	14,232
United States Civilian Research and Development Foundation	RUC1-2941-MO-09/ UKB22923KV07	SU	47.079	9,797
University Corporation for Atmospheric Research	Z10-75547	SU	47.082	9,075
University of Alabama Birmingham	329958-002	SU	47.041	2,783
University of Arizona	DBI-0923880/ Y553516	SU	47.074	49,746
University of Arizona	Y503196	SU	47.076	36,444
University of Arkansas	SA0810246	SU	47.041	42,395
University of California	2007-1900,DBET-0709085	SU	47.041	31,975
University of California	S0182425	SU	47.074	31,860
University of California, Davis	II-RR 014195-UFL	SU	47.074	167,351
University of California, Los Angeles	1000 G GB151/ 1000 G HE152	SU	47.049	1,058,095
University of California, Merced	DMR-0745786-FSU	SU	47.049	89,063
University of California, Riverside	S-000207	SU	47.074	32,125
University of California, Santa Barbara	KK9120	SU	47.041	5,280
University of California, Santa Barbara	KK8121	SU	47.049	24,303
University of Connecticut	6459 / FRS-524943/ PSA#4822 FSR# 523439	SU	47.070	36,501
University of Connecticut	5497	SU	47.074	5,458
University of Delaware	SUBAWARD 17899	SU	47.041	36,537

FEDERAL AWARDING AGENCY / PASS-THROUGH GRANTOR NAME	PASS-THROUGH GRANTOR	ADMINISTERING AGENCY	CFDA NUMBER	2009-2010 EXPENDITURES
University of Georgia	RR246-026/4688448	SU	47.076	3,845
University of Hawaii	Z812082-	SU	47.049	120,977
University of Houston	R08-0089	SU	47.049	3,883
University of Illinois	2006-02704-01	SU	47.050	4,772
University of Kansas Center for Research	FY2010-017	SU	47.074	4,997
University of Miami	66558T/ DOA - 9/18/2009/ P771049	SU	47.050	66,471
University of Minnesota	A528605611	SU	47.049	26,563
University of Minnesota	X4039076101	SU	47.076	25,685
University of Nebraska	25-0511-0057-002	SU	47.070	62,720
University of Nebraska	25-0550-0001-003/ 25-0550-0001-130/ 25-0550-0001-150	SU	47.078	64,088
University of Nevada	15BB146376/ P.O. # 19BP168852	SU	47.041	80,064
University of North Carolina	#2975-05-0520-USFL/ #2975-07-0580- USFL		47.070	80,640
University of North Carolina, Chapel Hill	5-54751	SU	47.050	24,263
University of North Carolina, Charlotte	20070580-18-FSU/ 2975-05-0520- FSU/ CNS-0540523	SU	47.070	69,779
University of Notre Dame	227000524026841/ 227000524027607/ PHY-0715396		47.049	35,494
University of Notre Dame	00080256	SU	47.UNK	10,206
University of Pittsburgh	9002153	SU	47.041	103,548
University of South Carolina	10-1726	SU	47.082	3,726
University of Southern California	140843	SU	47.041	1,909
University of Southern California	068834	SU	47.076	64,881
University of Southern Mississippi	GR02399-D10	SU	47.050	17,432
University of Texas	UFA08-397	SU	47.080	33,774
University of Texas, El Paso	26-1006-9254/ 26-1007-49-62	SU	47.070	81,483
University of Virginia	GA10543-124790	SU	47.050	35,879
University of Virginia	ZA10029-135112	SU	47.082	53,116
University of Washington	138109	SU	47.070	202,267
University of Washington	681799Z	SU	47.082	22,123
University of Wisconsin	647F253	SU	47.049	144,064
Virtual Reality Medical Center	IIP-0750551	SU	47.041	158,774
Washington State University	108344-G002300	SU	47.041	36,154
Washington University, St. Louis	29821P	SU	47.076	69,202
Wayne State University	WSU07078	SU	47.079	122,077
WiOptix, Inc.	WiOptix2009	SU	47.082	25,784
Woods Hole Oceanographic Institute	Agreement #: A100547	SU	47.050	13,534
Total - National Science Foundation				\$7,538,055
U. S. Small Business Administration				
Various Sources	SEE1424-1042	SU	59.037	146,261
Total - U. S. Small Business Administration				\$146,261
U. S. Department of Veterans Affairs				
James A. Haley Veterans Research and Education Total - U. S. Department of Veterans Affairs	V673P-5567/ V673P-5568	SU	64.016	3,523
U. S. Environmental Protection Agency				
Columbus State University	Subagreement	SU	66.439	3,497
Florida Stormwater Association Educational Foundation	DEP WM957	SU	66.510	34,506
Lockheed Martin	7100036575	SU	66.UNK	36,252
Osceola County	US EPA X7-96433105-1	SU	66.436	349,767
Pegasus Technical Services, Inc.	PEGSUB00010/ Purchase Order UCF - 0004		66.UNK	86,288
QORE , Inc.	68-0103-0-1-304	SU	66.818	3,886
RTI International	00084152/ 00084153	SU	66.UNK	47,885
Saint Johns River Water Management District	25176	SU	66.456	19,100
Sarasota Bay Esuary Program	CONTRACT SRH34	SU	66.456	5,754
Sol-gel Solutions	Sol-Gel / UF 2009-01	SU	66.UNK	9,855
St. Johns River Water Management District	SI415RA	SU	66.UNK	2,446
Tampa Bay Estuary Program	PO # 6480/ PO 6530	SU	66.456	101,800
Tampa Bay Estuary Program	IB001 was CFDA 66.114	SU	66.UNK	56,430
University of Cincinnati	005162/1005662	SU	66.509	65,880

FEDERAL AWARDING AGENCY / PASS-THROUGH GRANTOR NAME	PASS-THROUGH GRANTOR NUMBER	ADMINISTERING AGENCY	CFDA NUMBER	2009-2010 EXPENDITURES
University of Maryland	Z919104	SU	66.509	12,595
otal - U. S. Environmental Protection Agency				\$835,941
J. S. Department of Energy				
Argonne National Laboratory	0F-33542/9F-30421	SU	81.UNK	40,305
Battelle Energy Alliance, LLC	00091538	SU	81.049	87,610
Battelle Energy Alliance, LLC	00082769/ 00094725/ 00096394/	SU	81.UNK	158,288
	00096663/ 0082742/ 95398			
Battelle Memorial Institute	00091662	SU	81.049	69,698
Black Laboratories, LLC	218000540017212	SU	81.UNK	29
BP Solar International, Inc.	DEFC36007GO17049UCF	SU	81.087	80,363
Carnegie Institute of Washington	4-10114-04	SU	81.049	16,570
Carnegie Institute of Washington	4-3253-16,DE-FC52-08NA28554	SU	81.121	26,808
Clemson University	123475582192005000	SU	81.113	47,481
Dehlson Associates	PO 00104 COVERING TASKS 1&2	SU	81.087	9,941
Duke University	07-SC-NICCR-1059	SU	81.049	130,352
Duke University	7-SC-NICCR-1015	SU	81.UNK	3,383
EARTH University Foundation	00082759/ 00082760	SU	81.087	231,762
EcoAsset Solutions	00085917/ 00088995	SU	81.UNK	8,949
Enerfuel, Incorporated	DE-FC36-04G014225	SU	81.087	14,065
Fermi National Accelerator Lab	554581	SU	81.049	4,231
Fermi National Accelerator Lab	570362/ 586525/ 589175/ 590820	SU	81.UNK	215,710
Fermilab	563193/ 574983	SU	81.UNK	56,375
Florida Hydrogen Initiative, Inc.	200505	SU	81.087	3,995
General Electric Company	700147521	SU	81.UNK	3,791
Hunter College	47803-00-06 A	SU	81.049	38,404
ldaho National Engineering and Environmental Laboratory	62267/ 81977	SU	81.UNK	131,939
lonova Technologies, Inc.	216000524025586	SU	81.UNK	19,201
Lawrence Berkeley Laboratory	6877554	SU	81.UNK	22,422
Lawrence Livermore National Laboratory	B568621/ B573263	SU	81.UNK	42,304
Los Alamos National Laboratory	63471-001-08	SU	81.UNK	59,911
Louisiana State University	41854	SU	81.049	90,981
Muons, Inc.	20080908	SU	81.UNK	534
National Childhood Cancer Foundation	18274	SU	81.UNK	40,684
National Research Council	P280196	SU	81.UNK	25,575
New Mexico State University	Q01208	SU	81.117	143,880
Northern Arizona University	MPC35TY-A3	SU	81.049	240,961
Nove Photonics, Inc.	Basic Research Agreement 09242009		81.UNK	111,220
Oak Ridge Associated University	00083728/ 210000524021548	SU	81.UNK	51,867
Oklahoma State University	00074158/ 00074159	SU	81.049	36,957
Omega-P, Inc.	DEFG02-08ER86354	SU	81.049	8,791
Princeton University	00001730	SU	81.049	7,446
Purdue University	4105-31132	SU	81.049	31,406
Quintell of Ohio, LLC	2009-QUINTELL-001	SU	81.UNK	85,377
Sandia	00063912	SU	81.049	33,759
Sandia National Laboratories	971202	SU	81.049	8,399
Sandia National Laboratories	1013515/ 39595/ 881506/ 929136/ 943784/ 978219/ 987463,0/ PO 1006226/ PO765393/ DOC0847488	SU	81.UNK	203,660
Science Applications International Corporation	4400150160	SU	81.036	292,277
Sky Train Corporation	DE-FG02-08ER86370	SU	81.UNK	525
Solar Rating and Certification Corporation	DE-FG36-04G014281	SU	81.UNK	336,186
Supercon, Inc.	100817/ 101036	SU	81.UNK	79,046
SuperPower, Inc.	510573/ 511420	SU	81.UNK	76,371
Texas A&M University	09-024	SU	81.089	76,923
The Consortium for Plant Biotechnology Research, Inc.	00084394/ G012026-255/ G012026- 275/ GO12026-280/ GO120626-242/ GO1206-277	SU	81.087	246,943
Ultrahinet	UF-UHN-010709-001	SU	81.049	265
Universities Research Association	09-S-001	SU	81.UNK	20,233
University of California, Berkeley	SA5862-11880	SU	81.049	152,412
University of California, Santa Barbara	KK1005	SU	81.087	28,047
University of Connecticut	PSA# 6886 FRS#525446	SU	81.134	6,490

FEDERAL AWARDING AGENCY / PASS-THROUGH GRANTOR NAME	PASS-THROUGH GRANTOR NUMBER	ADMINISTERING AGENCY	CFDA NUMBER	2009-2010 EXPENDITURES
University of Maryland	Z707303	SU	81.049	124,146
University of Michigan	3001160599	SU	81.057	36,973
University of Michigan, Ann Arbor	3001381461	SU	81.112	22,224
University of Michigan, Ann Arbor	3001062066	SU	81.UNK	18,961
University of Minnesota	A0001107101	SU	81.049	4,256
University of Mississippi	07-11-036	SU	81.089	99,212
University of North Carolina	00084087/ 00084088	SU	81.049	82,662
University of Notre Dame	084009524027133	SU	81.UNK	23,826
University of Pittsburgh	0001229 Prj 404024-2	SU	81.049	81,968
UT-Battelle, LLC	400006057/4000057939/ 4000058800/4000060996/ 4000062415/4000069877/ 4000073383/4000082853/ 4000088447/4000089561	SU	81.UNK	542,945
Verenium Biofuels	DE-FC36-07GO17058	SU	81.087	131,661
Total - U. S. Department of Energy				\$5,129,936
U. S. Department of Education				
Adult and Community Education	975-1929A-9P101	SU	84.002	83
American Institutes for Research	00541-02794	SU	84.305	41,754
Bay County Public Schools	302000540018816	SU	84.UNK	82,291
Boys & Girls Club of Collier County	26512	SU	84.287	3,860
Brevard Public Schools	050-1619A-9CCP1	SCC	84.048	960
Center For Civic Education	00078565	SU	84.UNK	31,935
Chicago Arts Partnerships	SUBCONTRACT 10-247/ SUBCONTRACT#10-248	SU	84.287	30,490
Chicago Arts Partnerships	SUB-09-583	SU	84.351	7,292
Citrus County School District	422-1610A-0CP01	SCC	84.048	3,763
Clemson University	P116J080038	SU	84.116	4,723
Columbia County	00069109/ US DEPT OF EDUCA/COL	_ SU	84.215	15,274
Columbia County	00078864	SU	84.UNK	9,177
Columbia County School District	00072318/ 00083288	SU	84.215	120,811
Corporation for Public Broadcasting	11749	SU	84.295	45,627
Council for Aid to Education	098000524025380	SU	84.116	3,164
Council for Economic Education	TT-0901725	SU	84.215	2,093
Council for Economic Education	GLOBALIZATION WORSHOP 09-10	SU	84.304	1,266
Duval County Public Schools	P334A060164/ P334A080178A	SU	84.334	145,849
Duval County Public Schools	4509015547	SU	84.351	107,373
Duval County School Board	84.048	SCC	84.048	4,615
Educational Testing Service	S283B050087	SU	84.283	272,296
Embry-Riddle Aeronautical University	2299-01	SU	84.116	1,163
Escambia County School District	170-2259A-0C001	SU	84.367	27,716
Family Network on Disabilities of Florida	91-0204-0-1-501/ U310A060113	SU	84.310	69,311
Flagler County Schools	180-1610A-0CR01	SCC	84.048	36,504
Florida Alliance for Assistive Services and Technology, Inc.	09-ARDC/ 10-ARDC	SU	84.224	153,341
Georgia State University	GLC62-01/ SP000l3670-02	SU	84.324	310,358
Gulf Coast Academy of Science	2702986A9C001	SU	84.UNK	3,878
Heartland Educational Consortium	Q184A080165	SU	84.184	26,305
Hillsborough County School District	Q304C070025	SCC	84.304	12,860
Hillsborough County School District	U350A040011	SCC	84.350	61,264
JBL Associates, Inc.	08-SHOW-0015	SCC	84.UNK	13,665
Leon County School Board	29681	SU	84.010	240
Leon County School Board	558874/ 558875/ 565257/ LCS-9830- 1009		84.287	25,220
Leon County School Board	29799	SU	84.UNK	21,002
Levy County School District	422-1610A-0CP01	SCC	84.048	1,500
Manatee County School Board	228214-OH/ PO# 238865-OH	SU	84.027	67,028
Marion County Public Schools	420-2258A-8CH01	SU	84.367	5,006
•		SCC		
Marion County School District	422-1610A-0CP01		84.048	10,500
MDRC	233-03-0034	SU	84.215	1,040,901
Miami University	USF-USDOE07-01	SU	84.365	19,053
Miami University of Ohio	UCF-USDOE07-01	SU	84.365	65,266
Miami-Dade County Public Schools	Contract#019-2009-2010 PO#R02474173	SU	84.215	18,738

EDERAL AWARDING AGENCY / PASS-THROUGH GRANTOR NAME	PASS-THROUGH GRANTOR NUMBER	ADMINISTERING AGENCY	CFDA NUMBER	2009-2010 EXPENDITURES
Middle Tennessee State University	C08-0663/ C09-1212	SU	84.366	126,573
Mid-Florida College Reach-Out Consortium	00084089	SU	84.397	11,466
National Cued Speech Association	U215K080147	SU	84.215	24,142
National Writing Project	004-FL08/ 01-FL06/ 99-FL05	SU	84.UNK	247,752
North Dakota Department of Human Services	610-07919	SU	84.181	28,516
North East Florida Educational Consortium	741-09-001	SU	84.305	21,945
Northwestern University	00081925	SU	84.305	119,346
Northwestern University	164000524026751	SU	84.UNK	25,086
Ohio State University Research Foundation	RF01066987	SU	84.305	77,607
Orange County Public Schools	480-2240AOCT01	SCC	84.367	18,188
Oregon Health & Science University	GCDRC0139A B/ GCDRC0180	SU	84.133	27,604
Polk County School Board	530-5910S-0CZ01	SCC	84.394	144,408
Polk County School Board	530-5920S-0CZ01	SCC	84.397	5,429
Polk County Workforce Development Board, Inc.	PY-09-FBTW-20	SCC	84.397	22,800
Putnam County School Board	750-10-001-7509	SU	84.027	19,231
Putnam County School Board	758-09-001/758-10-001	SU	84.184	146,654
Research Triangle Institute International	P334A050047	SU	84.200	23,993
RMC Research Corporation	186000524024384/ 186000524026700		84.283	406,655
School District Hillsborough County	290-1910A-0CG01	SCC	84.002	339,022
School District of Palm Beach County	PO2010003919	SU	84.165	31,910
Shepherd Center	SHEPHERD CENTER	SU	84.133	11,815
Siskin Childrens Institute	00083036	SU	84.324	71,081
Southern Maine Community College	P116N0700XX	SCC	84.116	8,464
Southwest Educational Development	H133A080007	SU	84.133	106,580
Southwest Florida Workforce Development Board	20282/ 26509/ 26510/ 26511	SU	84.287	5,457
St. Thomas University	P031C080179	SCC	84.031	150,358
Texas A&M Research Foundation	S060053	SU	84.324	244,605
The School Board of Hillsborough County	#10-MSAP03/ 09-MSAP02	SU	84.165	133,862
The School Board of Hillsborough County	#10-MISAF 03/ 03-MISAF 02 #09-SLC02-A/ #09-SLC02-B/ #10- SLC03-A/ #10-SLC03-B	SU	84.215	135,608
The School Board of Hillsborough County	Q304C070025	SU	84.304	58,402
The School Board of Hillsborough County	#09-VPSCM01-B/ #10-VPSC03/ #10- VPSCM03-B/ 09-VPSC02/ Training - 10-07	SU	84.361	323,960
The School Board of Hillsborough County	#09-TIF02/ #10-TIF03/ Training 07-07	SU	84.374	184,346
The School Board of Miami-Dade County, Florida	R02397397/ R02435459	SCC	84.374 84.350	67,840
		SU		
The School District of Osceola County	5830-1264/ Q184L070130		84.184	19,259
The School District of Palm Beach County		SCC	84.215	21,978
The Urban Institute	07036-003-00-UFL-01	SU	84.UNK	663
University of Arkansas	SA0907007	SU	84.116	15,102
University of California, San Diego	10277539-003	SU	84.305	66,723
University of Massachusetts	6116343/RFS900253	SU	84.133	7,472
University of Oregon	222841A/ 223561B	SU	84.326	78,606
University of Pittsburgh	0001220	SU	84.133	5,724
University of Texas, El Paso	26-1507-5261	SU	84.116	22,928
Vanderbilt University	19231/ 19231-S1	SU	84.324	247,502
Vanderbilt University	19758-S1	SU	84.326	85,048
Various Sources	TAPS# 08A057	SU	84.318	4,917
Virginia Tech University	CR-19300-320803	SU	84.116	2,124
otal - U. S. Department of Education				\$6,874,266
*		-		
About Virtual Brands, LLC	00005246	SU	93.UNK	55
Above Fitness Products	00080689	SU	93.846	17,209
ACS Government Healthcare Solutions	156000524020125	SU	93.778	23,275
ADA Technologies, Inc.	06-0959S	SU	93.UNK	19,622
AFrame Digital, Inc.	AFD1016	SU	93.866	22,427
Alachua County Health Department	56401 GB 0057	SU	93.991	10
Albert Einstein College of Medicine	ALBERT EINSTEIN 9526	SU	93.001	440
Albert Einstein College of Medicine	9-526-3406	SU	93.866	16,527
All Childrens Research Institute	ACH PCRC PDA 2000	SU	93.110	104
Alpha-1 Foundation	00019012	SU	93.838	2,375

EDERAL AWARDING AGENCY / ASS-THROUGH GRANTOR NAME	PASS-THROUGH GRANTOR / NUMBER	ADMINISTERING AGENCY	G CFDA	2009-2010 EXPENDITURE
American College of Radiology	00001903/ 00017082/ 00017096/ 00017098/ 00049485/ 00058001/ 00059751/ 00061727/ 00073133/ 00075881/ 00078535/ 00084321	SU	93.UNK	36,701
American Institutes for Research	505.02731	SU	93.275	43,271
American Institutes for Research	00302-02279.001	SU	93.279	53,861
American Institutes for Research	90CO1044/01	SU	93.652	187,797
American Institutes for Research	SG-03-1830.001-02	SU	93.865	17
American Nurses Association	00057941	SU	93.UNK	2,164
American Psychological Association	333375,2T36GM08640-02A1	SU	93.859	426
Area Agency on Aging	IA009-9705	SU	93.052	20.667
Area Agency on Aging for Southwest Florida	OAA 333.07-HM107	SU	93.043	142
Area Agency on Aging for Southwest Florida	#OAA 333.10/ OAA 333.09/ OAA333.08		93.052	54,996
Arizona State University	07-727	SU	93.242	34,564
Arizona State University	08-900	SU	93.856	96,582
Association of American Medical Colleges	RMPHEC-GME 08-009	SU	93.283	4,732
Association of Schools of Public Health	S3583-24/25	SU	93.283	5,851
Barlow Scientific	00073471	SU	93.837	
Battelle Memorial Institute	215029	SU	93.037 93.UNK	13,498
Bay, Franklin, Gulf Healthy Start Coalition				46,032
	HSMOM	FDOH	93.778	7,584
Bay, Franklin, Gulf Healthy Start Coalition	BCHDA01	FDOH	93.994	612,244
Baylor University	PO 5600388266	SU	93.389	15,032
Beckman Research Institute/City of Hope	700-06a	SU	93.395	42,664
BetaStem Therapeutics, Inc.	00078209/ 00080945	SU	93.701	188,078
BetaStem Therapeutics, Inc.	00080384	SU	93.837	1,486
Boston Medical Center	0216503	SU	93.855	89,004
Boston University	3823-5	SU	93.701	4,872
Boston University	RA251127BAJ	SU	93.837	208,439
Boston University	3692-5	SU	93.846	50,926
Bowling Green State University	NCMR-SUBUF09	SU	93.239	14,193
Brandeis University	4-01202	SU	93.855	7
Brandeis University	4-01155	SU	93.859	95,624
Broward County Board of County Commissioners	08HCS8346RW	FDOH	93.914	4,153,417
Brown University	00085548	SU	93.701	31,996
Brown University	00000205	SU	93.866	72,144
Butler Hospital	9071-8343	SU	93.242	115,636
California Pacific Medical Center	00081172	SU	93.701	37,906
Capital Area Healthy Start Coalition	HSCNT	FDOH	93.778	8,652
Capital Area Healthy Start Coalition	HSCMD	FDOH	93.994	5,924
Case Western Reserve University	267038480301	SU	93.389	272,867
Case Western Reserve University	RESS04357	SU	93.837	29,247
Case Western Reserve University	N01-DK-6-2203	SU	93.859	143,697
CC Technology Systems, Inc.	2 R44 DA13055-02A1	SU	93.279	31,823
Cedars Sinai Medical Center	00070334/ 00084001/ 00084003	SU	93.837	184,269
Center for Research to Practice	1R01MH076158	SU	93.242	1,181
Central Healthy Start Coalition, Inc.	HSCNT/ M109-10/ M110-10	FDOH	93.778	193,015
Central Healthy Start Coalition, Inc.	HSCNT/ M108-10/ M110-10	FDOH	93.994	71,417
Chameleon Adaptiveware	00068774	SU	93.361	8,993
Child Abuse Council, Inc.	DSR0005	SU	93.778	6,710
Childrens Home Society	136000540015051	SU	93.652	36,198
Childrens Home Society of Florida	1U79SM058234	SU	93.243	111,338
Childrens Hospital Boston	00068690/ 00076731	SU	93.855	46,141
Childrens Hospital Philadelphia	5R03 CA130028 (CHOP)	SU	93.393	4,498
Childrens Services Council of Broward County	05-4105	SU	93.104	27
Childrens Services Council of Broward County	08-4103	SU	93.243	36,705
Childrens Services Council of Palm Beach	H49MC04394/ P-134	FDOH	93.926	359,389
Chipola Healthy Start Coalition	COSM3-R2-A3	FDOH	93.778	67,500
Chipola Regional Workforce Development Board	2010.18	SCC	93.714	12,792
Circle of Parents, Inc.	90FR0098	FDOH	93.086	30,040
City of Jacksonville	00087676/ AGR-2009-062; AGR-2009- 111; AGR-2010-053-A1/ AGR-2010- 053-A1; AGR-2010-0994		93.914	980,397
City of Jacksonville	00087676/ AGR-2009-062; AGR-2009- 111; AGR-2010-053-A1/ AGR-2010- 053-A1; AGR-2010-0994	SU	93.914	14,631

Clement University 1217-555-029-200696 SU 93.386 92.78 Calable Safe Aborg Free SP Personage SUM WS 30520 93.103 46.744 Calable Enhanced Healthcarr, Inc. SAMMSA1M755M056668 SU 93.243 28.652 Columbia University 00075977 SU 93.243 16.5210 Columbia University 0001611 SU 93.863 115.210 Columbia University 0000170 SU 93.865 7.7 Community Partnersity for Children D12.26-91.87-TRN SU 93.865 7.8 Community Partnersity for Children D12.66.91.87-TRN SU 93.865 7.8 Community Partnersity for Children D12.66.91.87-TRN SU 93.85 3.00 Community Partnersity for Children D12.66.91.92-TRN SU 93.85 3.00 Community Partnersity for Children D12.66.91.92-TRN SU 93.85 3.00 Community Partnersity for Children D12.66.91.92-TRN SU 93.85 3.00 Community Partnersity for Children D12.66.91.92-TRN <th>EDERAL AWARDING AGENCY / ASS-THROUGH GRANTOR NAME</th> <th>PASS-THROUGH GRANTOR NUMBER</th> <th>ADMINISTERING AGENCY</th> <th>CFDA NUMBER</th> <th>2009-2010 EXPENDITURES</th>	EDERAL AWARDING AGENCY / ASS-THROUGH GRANTOR NAME	PASS-THROUGH GRANTOR NUMBER	ADMINISTERING AGENCY	CFDA NUMBER	2009-2010 EXPENDITURES
Castal Equatorial Heathera, Inc. SAMHSA HYRSM05866 SU 93.103 28.02 Columbia University 00018913 SU 93.103 46.744 Columbia University 00018913 SU 93.853 1152.10 Columbia University 0.001813 SU 93.853 1153.210 Columbia University 0.000120 SU 93.855 7.7 Community Partnership for Children D12.09.USF-TRN SU 93.865 7.7 Community Partnership for Children D12.09.USF-TRN SU 93.863 9.30.00 Community Partnership for Children D12.09.USF-TRN SU 93.853 2.8.65 Community Partnership for Children D00775191 SU 93.323 2.8.03.00 Community Partnership for Children S184.54.620 SU 93.324 16.03.00 Community Partnership S184.54.620 SU 93.342 16.03.00 Community Partnership D00007151.97 SU 93.850 15.93.00 Dore University D0007751.97 SU 93.85	Clemson University	1221-7558-209-200656	SU	93.395	92,278
Columba University 00078997 SU 93.103 44.74 Columba University 0001613 SU 93.837 1.321 Columba University 0.000120 SU 93.865 1155.344 Columba University 0.000120 SU 93.865 175.344 Columba University 0.0007120 SU 93.855 30.0000120 Community Partneship for Children D12.08-UISF-TRN SU 93.855 30.00000000 Connell University FDP Subaward Agreement SU 93.855 2.89.85 Cornell University SUB-64620 SU 93.855 2.89.85 Dare Father Cancer Institute 1151601 SU 93.842 18.80 Disc University SUB-64620 SU 93.842 18.80 Disc University SUB-64620 SU 93.842 18.80 Disc University SUB-73.80 SU 93.842 18.85 Disc University SUB-73.9380 SU 93.842 18.85 Disc University SUB-73	Coalition Safe & Drug Free St Petersburg	Cont# 58200236 was CFDA 93.230) SU	93.UNK	3,550
Columba University 00078997 SU 93.137 44.74 Columba University 0016913 SU 93.837 1,327 Columba University 0083201 SU 93.865 175.734 Columba University 00007120 SU 93.865 77 Columba University 00007120 SU 93.865 170 Community Partnersity for Children D12-08-USF-TRN SU 93.865 300 Cornell University FDP Subaward Agreement SU 93.865 300 Cornell University 5046-5620 SU 93.865 300 Cornell University 5046-5620 SU 93.865 300 Dareal Entries Research Applied Behavior Science Pres 000-7007 SU 93.845 16.300 Dareal University 00071513 SU 93.342 84.84 Date University 00071402 SU 93.242 84.94 Date University 000715137 SU 93.245 16.301 Date University 000715137<	Coastal Behavioral Healthcare, Inc.	SAMHSA1H79SM058668	SU	93.243	28,625
Columbia University ONE (1) SU 0.33 (3) 115,210 Columbia University 00000120 SU 0.33 (5) 7.7 Community Partnensity for Children D12.08.U.SF.TRN SU 0.33 (5) 7.3 Community Partnensity for Children D12.08.U.SF.TRN SU 0.33 (5) 7.00 Community Partnensity for Children D12.08.U.SF.TRN SU 0.33 (5) 5.000 Comel University FDP Subaward Agreement SU 0.33 (5) 5.000 Comel University S104 54620 U 0.33 (2) 2.846 Dans Faber Cancer Institute 1151001 SU 0.33 (2) 18.100 Disc University 0000743 (2) (20062110 (0000000) U 0.33 (2) 16.101 Dake University 0000743 (2) (2006000) U 0.33 (2) 16.101 Dake University 0000743 (2) (200600) U 0.33 (2) 16.101 Dake University 0000743 (2) (2) (2) (2) (2) (2) (2) (2) (2) (2)		00078997			
Columbia University ONE (1) SU 0.33 (3) 115,210 Columbia University 00000120 SU 0.33 (5) 7.7 Community Partnensity for Children D12.08.U.SF.TRN SU 0.33 (5) 7.3 Community Partnensity for Children D12.08.U.SF.TRN SU 0.33 (5) 7.00 Community Partnensity for Children D12.08.U.SF.TRN SU 0.33 (5) 5.000 Comel University FDP Subaward Agreement SU 0.33 (5) 5.000 Comel University S104 54620 U 0.33 (2) 2.846 Dans Faber Cancer Institute 1151001 SU 0.33 (2) 18.100 Disc University 0000743 (2) (20062110 (0000000) U 0.33 (2) 16.101 Dake University 0000743 (2) (2006000) U 0.33 (2) 16.101 Dake University 0000743 (2) (200600) U 0.33 (2) 16.101 Dake University 0000743 (2) (2) (2) (2) (2) (2) (2) (2) (2) (2)		00018913	SU	93.837	,
Columbia University 5-3321 9U 9.365 115.345 Community Partnersing for Children D12.06.UISF-TRN SU 93.655 345.655 Community Partnersing for Children D12.06.UISF-TRN SU 93.255 35.055 Community Partnersing for Children D12.06.UISF-TRN SU 93.245 35.0306 Comel University 41880-6545 SU 93.355 25.8305 Comel University 5046-5822 SU 93.355 25.8305 Dans Farber Concer Institute 1151501 SU 93.355 25.8305 Disc Village, Inc. 10005/2007 SU 93.355 25.8305 Disc Village, Inc. 10005/2007 SU 93.355 25.8305 Disc Village, Inc. 100007/315187 SU 93.355 25.8305 Disc Village, Inc. 000027319187 SU 93.265 18.9305 Disk University 000027319187 SU 93.265 18.9305 Disk University 000027319187 SU 93.265 18.9305 <	5				,
Columba University 0000120 SU 99.865 7 Community Partnersity for Children D12-08-USF-TRN SU 93.150 34.6585 Community Partnersity for Children D12-08-USF-TRN SU 93.865 500 Connell University FDP Subaward Agreement SU 93.865 50.00 Connell University 5186 # 160 SU 93.865 28.855 Connell University 50045-8620 SU 93.865 28.855 Connell University 50045-8620 SU 93.865 28.856 Dane Fahor Cancer Instituta 1151601 SU 93.242 840 Disc University 223279-3860 SU 93.242 840 Dake University 0007533/2379-3860 SU 93.865 12.65.86 Dake University 0007531/2377-1122 SU 93.865 12.65.86 Dake University 0007531/23727-1122 SU 93.865 15.41.30 Dake University Medical Center 05.5C.NH-1064 SU 93.275 1.044	-		SU	93.856	
Cammunip Partnership for Children D12-09-USF-TRN SU 93.06 34.06 Cammunip Partnership for Children D12-08-USF-TRN SU 93.068 1 Convergent Engineering 00075191 SU 93.085 3.00 Convell University FPD Subward Agreement SU 93.085 2.237 Connell University 50045-4620 SU 93.385 16.100 Deschutes Research & Applied Behavior Science Press 0.901-2007 SU 93.385 16.100 Deschutes Research & Applied Behavior Science Press 0.901-2007 SU 93.385 16.610 Deschutes Research & Applied Behavior Science Press 0.901-2007 SU 93.086 16.511 Deschutes Research & Applied Behavior Science Press 0.9007/31/31 STE 1.22 SU 93.863 12.652 Date University 0.00783/31 0005239 SU 93.861 16.101 Date University Medical Conter 0.95-5C NH1-1015 SU 93.072 16.141 Date University Medical Conter 0.95-5C NH1-1015 SU 93.273 6.860					,
Cammunity Partnership for Children D12-88-USF-TRN SU 93.865 1 Convergent Enjoneering 00075191 SU 93.865 3000 Carnell University FDP Subward Agreement SU 93.865 29.875 Carnell University Stile # 160 SU 93.865 29.855 Daras Factor Institution 1151601 SU 93.865 29.855 Daras Factor Institution 1151601 SU 93.953 16,100 Disc Unitage, Inc. 156000524026857 SU 93.953 16,301 Disc University 00703733 (0002613) 0002613 SU 93.701 69.665 Disc University 0007373 ST					
Convergent Engineering 00075191 SU 93.65 300 Cornell University EPD Subward Agreement SU 93.242 23.483 Cornell University 5045-4620 SU 93.863 50.366 Dame Farber Cancer Institute 1115101 SU 93.365 16.100 Deschutes Research & Applied Behavior Science Press 0.901-2007 SU 93.863 22.624 Dick University 0.0075803/000824026897 SU 93.863 22.626.93 Dick University 0.0075803/0008230 SU 93.865 16.801 Dick University 0.0075803/0008231 SU 93.865 16.805 Dick University Medical Center 0.65-CNH+1015 SU 93.865 16.805 Dick University Medical Center 0.65-CNH+1015 SU 93.273 6.806 Dick University Medical Center 0.65-CNH+1015 SU 93.275 1.044 Eact Carolita University Medical Center 0.65-CNH+1015 SU 93.275 1.044 Eact Carolita University Medical Center 0.00056263	, ,				,
Cornal Luiversity FDP Subaward Agreement SU 93.242 24.433 Cornal Luiversity Site # 160 SU 93.863 50.365 Cornal Luiversity Site # 160 SU 93.863 50.365 Dara Ender Cancer Institute 11516001 SU 93.865 18.000 Deschutes Research & Applied Behavior Science Press 0.9901/2007 SU 93.242 16.501 Deschutes Research & Applied Behavior Science Press 0.9901/2007 SU 93.242 16.501 Dake University 0.0027833 00026130 SU 93.342 16.501 Dake University 0.0027833 00026130 SU 93.3453 122.663 Dake University Medical Center 0.85-CNH-1015 SU 93.866 10.548 David University Medical Center 0.85-CNH-1015 SU 93.273 6.860 David University Medical Center 0.85-CNH-1015 SU 93.275 1.044 East Carolina University DSN6003 SU 93.275 1.044 East Carolina University DSN60005					
Carnell University 41880-5845 SU 93.395 5.503 Carnell University 50945-6820 SU 93.865 29.855 Dama Farber Cances Institute 1151601 SU 93.365 29.855 Dama Farber Cances Institute 1151601 SU 93.342 640 Direck University 223279-3850 SU 93.242 6531 Direck University 0007513/SITE 132 SU 93.865 22.8530 Direck University 00077513/SITE 132 SU 93.865 5.1513 Direck University 00077513/SITE 132 SU 93.865 5.1513 Direck University 00002223 SU 93.875 20.8575 Direck University Medical Center 0.55C-NIH-1015 SU 93.275 20.8575 Direck University Medical Center 0.55C-NIH-1015 SU 93.275 20.8575 Direck University 209.0425J-FL SU 93.275 20.8575 Direck University 209.0425J-FL SU 93.275 20.8575	5 5 5				
Connell University Site # 160 SU 93.853 50.308 Connell University 50945.6820 SU 93.855 18.100 Deschutes Research & Applied Behavior Science Press 0.901-2007 SU 93.395 16.310 DEC Vitage, Inc. 156000524/028957 SU 93.3453 16.310 Drew University 0.0027533 (0028213 0008509 SU 93.853 2225.650 Duke University 0.0027513 /STE 132 SU 93.856 19.835 Duke University 0.0022823 SU 93.104 19.883 Duke University Medical Center 0.5-SC-NIH-1015 SU 93.866 15.138 Duke University Medical Center 0.5-SC-NIH-1015 SU 93.873 20.8675 10.844 Duke University Medical Center 0.5-SC-NIH-1015 SU 93.876 20.575 10.84 Duke University Medical Center 0.5-SC-NIH-1015 SU 93.876 20.875 20.675 Duke University Medical Center 0.5-SC-NIH-1015 SU 93.276 10.84 20.876		0			
Connel University 5044-5820 SU 93.855 29.865 Dens Fabre Concer Institute 1151601 SU 93.342 840 DES Village, in Summary 39.349 843 93.342 840 DES Village, in Viewsity 232373.350 SU 93.242 16.591 Dake University 0007513/31715 SU 93.865 12.833 22.5630 Dake University 00077513/31715 SU 93.866 54.113 0.93.866 54.113 Dake University 00072523 SU 93.266 56.3113 0.83.866 50.41.13 Dake University Medical Center 0.65.5C.NH-1015 SU 93.275 1.054 Dake University Medical Center 0.65.5C.NH-1015 SU 93.275 1.054 East Carolina University 200.90.253.471 SU 93.275 1.054 East Carolina University 0.90.425.471 93.275 1.054 1.054 East Carolina University 0.90.425.471 SU 93.275 1.054 Easteranonia University					
Dama Endre Carlier Institute 111101 SU 93.395 11.100 Deschutes Research & Applied Behavior Science Press 0.601/2007 SU 93.242 840 DISC Village, Inc. 2.32379-3850 SU 93.242 16.591 Dake University 0.0007533/00280213/0086033 SU 93.242 16.591 Dake University 0.00077514/ST6122 SU 93.865 15.8933 Dake University 0.00027513/ST6123 SU 93.10K 15.8933 Dake University 0.0002223 SU 93.10K 19.893 Dake University Medical Center 0.65-CN-H1-1015 SU 93.866 15.413 Dake University Medical Center 0.65-CN-H1-1015 SU 93.875 20.8675 David County School Readiness Coultion AGR 2010-055 FDOH 93.375 20.8675 East Carolina University DSR0003 SU 93.273 6.860 Dual Caunty School Readiness Coultion Maatsee Coultion Science Advises TREFY 10 SU 93.275 20.867 East Carolina University					
Deschules Research & Applied Behavior Science Press 0 001/2007 SU 93 242 840 DISC Village, Inc. 1560008240268967 SU 93 242 16.591 Dake University 000374313 V00265039 SU 93.865 16.891 Dake University 00077513 VSTE 132 SU 93.865 19.893 Dake University 00077513 VSTE 132 SU 93.866 19.893 Dake University 000072633 SU 93.866 19.893 Dake University 00002423 SU 93.866 10.648 Dake University Medical Center 0.65 SC-NHI-1015 SU 93.867 20.6575 Early Learning Coalition of Manatee County SR310 SCC 93.575 10.84 East Caralian University DSR0008444 SU 93.288 22.81 East Caralian University DSR000080444 SU 93.243 36.05 East Caralian University DSR000080444 SU 93.243 36.05 East Caralian University DSR0000805707 00005461400055707 00005					,
DISC Village, Inc. 15600624026957 SU 93.959 15.11 Drexel University 0.00374360 SU 93.742 16.591 Duke University 0.0075533 (0028213' 0026303) SU 93.865 1226560 Duke University 0.0077513' STE 122 SU 93.865 15.833 Duke University 0.0027513' STE 122 SU 93.866 54.113 Duke University Medical Center 0.65-CNHI-1054 SU 93.866 10.548 Duke University Medical Center 0.65-CNHI-1015 SU 93.866 10.548 Duke University Medical Center 0.65-CNHI-1015 SU 93.273 6.860 Duke University Medical Center 0.65-CNHI-1015 SU 93.275 10.544 East Carolina University DON40252/JFL SU 93.275 10.544 East Carolina University DSK0003 SU 93.150 28.975 10.54 East Carolina University DSK0003 SU 93.150 29.072 20.721 25.171 25.171 25.171 25.171					,
Decad University 232379-3850 SU 93.242 16.591 Duke University 000075337 0002613 00085039 SU 93.051 62.656 Duke University 000775337 00026213 00085039 SU 93.855 19.893 Duke University 000775137 STE F122 SU 93.866 54.113 Duke University 00026223 SU 93.866 10.543 Duke University Medical Center 0.55C-NIH-1054 SU 93.265 10.643 Duke University Medical Center 0.65C-NIH-1055 FDOH 93.575 10.643 Duke University Medical Center 0.65C-NIH-1055 SU 93.286 20.657 East Carolina University DDS 00043927 000444111 (000508447 SU 93.279 15.134 East Carolina University DS 000030927 00.00055444 (000557707 SU 93.286 20.81 East Carolina University USACCU420905 SU 93.243 33.07 East Carolina University USACCU420905 SU 93.243 34.17 East Carolina University USACCU420905					
Dake University 00081486 SU 93.701 66.968 Duke University 00075933 00085039 SU 93.885 225.630 Duke University 000771513 STIE 122 SU 93.886 19.893 Duke University 00072613 STIE 122 SU 93.886 19.843 Duke University Medical Center 06-SC-NIH-1015 SU 93.273 6.860 Duke University Medical Center 06-SC-NIH-1015 SU 93.275 2005.675 East Carolina University 2009-0253-UFL SU 93.275 10.84 East Carolina University DSR0003 SU 93.286 281 East Carolina University DSR0003 SU 93.285 291.81 East Carolina University DSR0003 SU 93.286 281 East Carolina University DSR0003 SU 93.285 291.81 Montresity DO00524202 00044111 00005444 SU 93.150 290.752 Easter Carolina University DSR0003 SU 93.283 21.498	-				
Dake University 00075033 00082613/ 00082039 SU 93.885 226.830 Duke University 00077513/ STE 132 SU 93.885 19.883 Duke University 00002823 SU 93.886 19.883 Duke University Medical Center 06.55.C.NIH-1054 SU 93.273 6.860 Duke University Medical Center 06.55.C.NIH-1015 SU 93.286 10.548 Duke University Medical Center 06.55.C.NIH-1015 SU 93.275 10.84 East Carolina University 2009-0253.UFL SU 93.275 10.84 East Carolina University DSR00003 SU 93.286 281 East Carolina University DSR0003 SU 93.286 281 East Carolina University DSR0003 SU 93.180 93.0752 East Carolina University DSR0003222 (ALCEG NOIDA/EEXPCO 93.180 93.0752 East Carolina University U338/CCU104/EEXPCO 93.283 21.488 Emory University U338/CCU2305 SU 93.830 62.42.03					
Duke University 00077513 SITE 132 SU 93.865 19.893 Duke University 10-NH-1020 SU 93.866 54.113 Duke University 0002223 SU 93.866 10.548 Duke University Medical Center 06-SC-NH-1015 SU 93.273 6.6860 Duke University Medical Center 06-SC-NH-1015 SU 93.275 10.64 Duke University Medical Center 06-SC-NH-1015 SU 93.275 10.64 East Carolina University 2009-0253.UFL SU 93.286 281 East Carolina University DSR003 SU 93.286 281 Eastern Cooperative Oncology Group 00035440 0005770/ 00035440 0005770/ 00035440 0005574/ 000577 SU 93.150 390.752 Eckerd Youth Alternatives, Inc. ECA-USF TR-FY10 SU 93.150 390.752 Ennes Corporation 00025636 SU 93.283 21.498 Ennory University U38CCL422095 SU 93.286 33.767 First Step of Sarosta, Inc. 5241990.701 SU					,
Duke University 10-NIH-1020 SU 93.866 54.113 Duke University 00002823 SU 93.UNK 1,961 Duke University Medical Center 06-SC-NIH-1015 SU 93.866 10.548 Duke University Medical Center 06-SC-NIH-1015 SU 93.866 10.548 Duke University Callion of Manatee County SR310 SCC 93.575 10.64 East Carolina University DSR0003 SU 93.286 281 East Carolina University DSR0003 SU 93.201 283 281 East Carolina University DSR0003 SU 93.101K 283 281 East Carolina University DSR0003 SU 93.101K 283 281 East Carolina University DSR0003 SU 93.150 390.752 East Carolina University USASCH22005555 SU 93.283 21.498 Emory University USASCH220055 SU 93.630 624.203 First Step OSarasota, Inc. SSU 1040201 <td< td=""><td>•</td><td></td><td></td><td></td><td></td></td<>	•				
Duke University 00002823 SU 93.UNK 1,81 Duke University Medical Center 05-SC-NIH-1054 SU 93.273 6,860 Duke University Medical Center 05-SC-NIH-1015 SU 93.267 10.548 Duval County School Readiness Coalition AGR 2010-055 FDDH 93.575 205.675 East Carolina University 2009-0253-UFL SU 93.286 281 East Carolina University DSR0003 SU 93.286 281 Easter Cooperative Oncology Group 00034022/0049411/00050844/ SU 93.10NK 28.918 Easter Cooperation 00034022/0049411/00050844/ SU 93.10NK 28.918 Easter Cooperation 000052480/00065770/ 00070522/CALSB 100104/ E2902/ SU 93.10NK 24.988 Enners Corporation 000052636 SU 93.10NK 14.488 Enners Corporation 00052636 SU 93.243 3 Eos Neuroscience R43 E7019201 SU 93.843 624.203 First Step of Sarasota, Inc. SS24IP03/ 574CD48/ 611CD05	Duke University	00077513/ SITE 132	SU	93.865	19,893
Duke University Medical Center 05-SC-NIH-1054 SU 93.273 6,860 Duke University Medical Center 06-SC-NIH-1015 SU 93.866 10,548 Dual Courty School Readiness Coalition AGR 2010-055 FDOH 93.575 10,64 East Caroline University DSR0003 SU 93.278 205.675 East Caroline University DSR0003 SU 93.284 281 East Caroline University DSR0003 SU 93.208 281 East Caroline University DSR0003 SU 93.10N 28.00 East Caroline University U38/CCU423095 SU 93.383 21.498 Emory University S4.1990-61 SU 93.384 24.203 First Step of Sarsata, Inc. SE201002 FDDC 51.7102007 716.717 75.77 <td>Duke University</td> <td>10-NIH-1020</td> <td>SU</td> <td>93.866</td> <td>54,113</td>	Duke University	10-NIH-1020	SU	93.866	54,113
Duke University Medical Center 06-SC-NIH-1015 SU 93.866 10.548 Duval County School Readiness Coalition AGR 2010-035 PDH 93.575 1.084 East Carolina University 2009-0253-UFL SU 93.279 15.134 East Carolina University DSR0003 SU 93.286 281 East Carolina University DSR0003 SU 93.208 281 East Carolina University DSR0003 SU 93.10NK 28.918 Baster Cooperative Oncology Group 0005480 0005440 0005740' SU 93.10NK 14. Easter Eckerd Youth Alternatives, Inc. ECA-USF-TR-FY10 SU 93.150 390.752 Emmes Corporation 0.0056360 SU 93.0NK 14. 14. Emory University Usa8/CCU423095 SU 93.283 14.948 Eos Neuroscience R43 EY019201 SU 93.867 54.178 First Step of Sarasota, Inc. S224004200 SU 93.630 624.203 Florida Developmental Disabilities Council	Duke University	00002823	SU	93.UNK	1,981
Duval County School Readiness Coalition AGR 2010-055 FDOH 93.575 205.675 Early Learning Coalition of Manatee County SR310 SCC 93.575 1,084 East Carolina University DSR0003 SU 93.266 281 East Carolina University DSR00049411 (0005544/ SU 93.266 281 East Carolina University DSR000746/ SU 93.150 390.752 Eckerd Youth Alternatives, Inc. ECA-USF-TR-FY10 SU 93.150 390.752 Ermes Corporation 000052836 SU 93.20K 144 Ermory University EA-41990-G1 SU 93.367 54.178 Erons University 54.1990-G1 SU 93.630 624.203 First Step of Sarsota, Inc. 5524/P03/574-CD048/ 611CD05C/ SU 93.630 624.203 Florida Developmental Disabilities Council 6524/P03/574-CD048/ 611CD05C/ SU 93.600 61.733 George Washington University 00075574/ 090-D11/ STRN0809-GNS6 SU 93.767 148.373 Florida Healthy Kids Corpor	Duke University Medical Center	05-SC-NIH-1054	SU	93.273	6,860
Early Learning Coalition of Manatee County SR310 SCC 93.575 1.084 East Carolina University DSR0003 SU 93.226 281 East Carolina University DSR0003 SU 93.286 281 East Carolina University 00034962/00048411/00050844/ SU 93.150 390.752 East Carolina CLe Bito for Leago2/ 00052636/00052636/00055770/ 00052636 SU 93.150 390.752 Enmes Corporation 00032636/00058263 SU 93.10NK 14 Emory University U38/CCU423095 SU 93.283 21.498 Emory University 5.41990-G1 SU 93.867 54.175 Eos Neuroscience R43 EY019201 SU 93.867 54.175 First Step of Sarasota, Inc. 5820104200 SU 93.630 624.203 Florida Developmental Disabilities Council BSR0006/749HCO94/761EN008/751EN080/751P0/773EM08/732EM1001/751P0/97 93.056 31.837 Florida Healthy Kids Corporation DSR0006 SU 93.767 148.373 Florida Healthy Kids Corporation DSR000	Duke University Medical Center	06-SC-NIH-1015	SU	93.866	10,548
East Carolina University 2009-0253-UFL SU 93.279 15.134 East Carolina University DSR0003 SU 93.286 281 Eastern Cooperative Oncology Group 00034082 (0005544/ 00055770' 00050844/ 00055770' 00070522/ CALCB100104/ E2902' 00070522/ CALCB100104/ E2902' 00070522/ CALCB100104/ E2902' PACT11 PSAUFLRM00 93.190 390.752 Eckerd Youth Alternatives, Inc. ECA-USF-TR-FY10 SU 93.283 21.489 Emmes Corporation 00052636 SU 93.283 21.498 Emory University U38/CCU423095 SU 93.283 21.498 Emosy University 5.41990-C11 SU 93.887 74.178 First Step of Sarasota, Inc. 5820104200 SU 93.630 624.203 Fiorida Developmental Disabilities Council 524/P03/574CD048/ 611CD05C/ SU 93.663 614.373 Florida Healthy Kids Corporation DSR0006 SU 93.767 148.373 Florida Healthy Kids Corporation DSR0006 SU 93.847 2.574.023 George Washington University 0007567/4 09-D11// ST1RN809-GN56 SU	Duval County School Readiness Coalition	AGR 2010-055	FDOH	93.575	205,675
East Carolina University DSR0003 SU 93.286 281 East Carolina University 0003492/ 00049411/ 000505770/ 00056544/ 00065770/ 00056544/ 00065770/ 000056544/ 00065770/ 000056544/ 00065770/ D00070522/ CALGB 101014/ E2902/ PACT1/ PSAUFLRM00 SU 93.150 390.752 Eckerd Youth Alternatives, Inc. ECA-USF-TR-FY10 SU 93.10NK 14 Emmes Corporation 000052636 SU 93.10NK 14 Emory University U38/CCU423095 SU 93.283 21,498 Emory University U38/CCU423095 SU 93.243 624.203 First Step of Sarasota, Inc. 5241902/01 SU 93.667 64.178 First Step of Sarasota, Inc. 5241902/702E049/ 701ED05/ 686CL07/ 700CD08/ 703EM08C/ 776HD009/ 725EU049/ 701ED08/ 776HD009/ 725EU049/ 701ED09/ 773EM09/ 725EM09/ 725EM09/ 773EM09/ 725EM09/ 725EM09/ 773EM09/ 725EM09/ 725EM09/ 773EM09/ 725EM09/ 725EM09/ 773EM09/ 725EM09/ 725EM09/ 773EM09/ 725EM09/ 735EM09/ 725EM09/ 735EM09/ 725EM09/ 735EM09/ 725EM09/ 735EM09/ 725EM09/ 735EM09/ 735EM09/ 735EM09/ 735EM09/ 735EM000/ 735EM09/ 735EM09/ 735EM09/ 735EM00/ 735EM09/ 7	Early Learning Coalition of Manatee County	SR310	SCC	93.575	1,084
Eastern Cooperative Oncology Group 00034092/0049411/ 00050544/ 0005704/ 00052480/ 000652480/ 00062384/ 00064745/ 00070522/ CALCB100104 (E2002) SU 93.UNK 28.918 Eckerd Youth Alternatives, Inc. ECA-USF-TR-FY10 SU 93.150 390.752 Emmes Corporation 00052636 SU 93.283 21.498 Emory University 541990-G1 SU 93.283 21.498 Eos Neuroscience R43 EY019201 SU 93.243 3 First Step of Sarasota, Inc. 5282104200 SU 93.630 624.203 Fiorida Developmental Disabilities Council 5241903/574CD048/ 611CD05C/ 7161P08/728ECU09/731HC08/ 773EM09/728EL009/731HC08/ 773EM09/728EL009/731HC08/ 773EM09/728EL009/731HC08 SU 93.630 624.203 Florida Healthy Kids Corporation DSR0006 SU 93.767 148.373 George Washington University 0007567/4 08-D11/s-TRN0809-GN58 SU 93.847 2.574.023 George Washington University 0007657/4 08-D11/s-TRN0809-GN58 SU 93.847 2.574.023 George Washington University 0007657/4 08-D11/s-TRN0809-GN58 SU 93.847 2.574.023	East Carolina University	2009-0253-UFL	SU	93.279	15,134
Eastern Cooperative Oncology Group 00034092/0049411/ 0050544/ 00052480/ 00055770/ 00056210/ 00062384/ 00056770/ 00070522/ CALCB 100104 (E2002) SU 93.UNK 28.918 Eckerd Youth Alternatives, Inc. ECA-USF-TR-FY10 SU 93.150 330.752 Emmes Corporation 00052636 SU 93.UNK 14 Emory University U38/CCU423095 SU 93.283 21,498 Emory University 5-41990-G1 SU 93.867 54,178 Eos Neuroscience R43 EY019201 SU 93.630 624,203 First Step of Sarasota, Inc. 5241903/574CD048/ 611CD05C/ 7161P08/178EC009/731HC08/ 773EM09/728CL09/731HC08/ 773EM09/728CL09/731HC08/ 773EM09/728CL09/731HC08/ 773EM09/728CL09/731HC08/ 773EM09/728CL09/731HC08/ 773EM09/728CL09/731HC08/ 773EM09/728CL09/731HC08/ 773EM09/728CL09/731HC08/ 773EM09/728CL09/731HC08/ 773EM09/728CL09/731HC08/ 773EM09/728CL09/73HC08/ 735EM09/728CL09/73HC08/ 735EM09/728CL09/73HC08/ 735EM09/728CL09/73HC08/ 735EM09/728CL09/73HC08/ 735EM09/728CL09/73HC08/ 735EM09/728CL09/73HC08/ 735EM09/728CL09/73HC08/ 735EM09/728CL09/73HC08/ 735EM09/728CL09/73HC08/ 735EM09/728CL09/73HC08/ 735EM09/728CL09/73HC08/ 735EM09/728CL09/73BE 93.767 148.373 Florida Healthy Kids Corporation DSR0006 SU 93.767 148.573 George Washington University 00075674/09-D11/ STRN0809-GN58	East Carolina University	DSR0003	SU	93.286	281
Emmes Corporation 00052636 SU 93.UNK 14 Emory University U38/CCU423095 SU 93.283 21.488 Emory University 5-41990-G1 SU 93.394 15,758 Eos Neuroscience R43 EY019201 SU 93.867 54,178 First Step of Sarasota, Inc. 5241P03/574CD04B/ 611CD05C/ SU 93.630 624,203 Fiorida Developmental Disabilities Council 5241P03/754CD04B/ 611CD09C/ 7161P08/728CL09/731HC08/ SU 93.767 148,373 Florida Healthy Kids Corporation DSR0006 SU 93.767 148,373 Florida Healthy Kids Corporation DSR0006 SU 93.767 148,373 George Washington University 20075674/09-D11/574CD04 SU 93.847 2.574.023 George Washington University 00074866 SU 93.701 98.383 26,574 Georgue Washington University 00074866 SU 93.243 28,422 36,030 66,573 36,030 66,576 32,242 56,516 46,323 36,000 66,576	Eastern Cooperative Oncology Group	00052480/ 00055544/ 00055770/ 00056100/ 00062384/ 00064745/ 00070522/ CALGB100104/ E2902/	SU	93.UNK	28,918
Emmes Corporation 00052636 SU 93.UNK 14 Emory University U38/CCU423095 SU 93.283 21.488 Emory University 5-41990-G1 SU 93.394 15,758 Eos Neuroscience R43 EY019201 SU 93.867 54,178 First Step of Sarasota, Inc. 5241P03/574CD04B/ 611CD05C/ SU 93.630 624,203 First Step of Sarasota, Inc. 5241P03/774CD04B/ 611CD05C/ SU 93.630 624,203 Fiorida Developmental Disabilities Council 5241P03/774CD04B/ 611CD05/ SU 93.630 624,203 Fiorida Healthy Kids Corporation DSR0006 SU 93.767 148,373 Florida Healthy Kids Corporation DSR0005 C16-CD-03A SU 93.847 2.574,023 George Washington University 2007567/4 092-D11/ S-TRN0809-GN58 SU 93.801 61,573 George Washington University 00074866 SU 93.801 61,573 George Washington University 00074866 SU 93.243 28,422 Goodwill-Suncoast Industries	Eckerd Youth Alternatives Inc		SU	93 150	390 752
Emory University U38/CCU423095 SU 93.283 21.498 Emory University 5-41990-G1 SU 93.394 15.758 Eos Neuroscience R43 EY019201 SU 93.867 54.178 First Step of Sarasota, Inc. 5520104200 SU 93.630 624.203 Florida Developmental Disabilities Council 5241P03/574CD04B/ 611CD05C/ 686CL07/701CD09/731HC08/ 773EM09D/765IP09/ 702D000 SU 93.767 148,373 Florida Health Kids Corporation DSR0006 SU 93.847 2,574.023 George Washington University 00075674/ 09-D11/ S-TRN0809-GN58 SU 93.701 98.385 George Mu University	,				,
Emory University 5-41990-G1 SU 93.394 15,758 Eos Neuroscience R43 EY019201 SU 93.867 54,178 First Step of Sarasota, Inc. 5820104200 SU 93.243 3 Florida Developmental Disabilities Council 524IP03/574CD04B/ 611CD05C/ 686CL07/ 700CD08/703EM08C/ 716IP08/728CL09/731HC08/ 773EM09/728EM10D/ FDDC 505EM03/ FDDC 516-CD-03A 93.677 148,373 Florida Healthy Kids Corporation DSR0006 SU 93.767 148,373 George Washington University 00075674/09-D11/S-TRN0809-GN58 SU 93.847 2,574.023 George Washington University 00075674/09-D11/S-TRN0809-GN58 SU 93.000 61,573 George Washington University 00075674/09-D11/S-TRN0809-GN58 SU 93.600 61,573 George Washington University 00074866 SU 93.001 61,573 George Washington University 00074866 SU 93.243 28,422 George University 00074866 SU 93.243 28,422 Guided Therapeutics, Inc. 1R43M10485474-01 SU 93.243 <t< td=""><td></td><td></td><td></td><td></td><td></td></t<>					
Eos Neuroscience R43 EY019201 SU 93.867 54,178 First Step of Sarasota, Inc. 5820104200 SU 93.243 3 Florida Developmental Disabilities Council 524IP03/574CD048/611CD05C/ 686CL07/700CD08/703EM08C/ 7161P08/728CL09/731HC08/ 773EM090/749HC09/751CL09/ 760HC09B/761EM09D/765IP09/ 773EM09/782EM100/FDDC 505EM03/FDDC 516-CD-03A 93.767 148,373 Florida Healthy Kids Corporation DSR0006 SU 93.767 148,373 Florida Immigrant Advocacy Center 154000524023700 SU 93.847 2,574,023 George Washington University 00075674/09-D11/S-TRN0809-GN58 SU 93.800 61,573 Georgetown University 00075674/09-D11/S-TRN0809-GN58 SU 93.600 61,573 Georgetown University 00074866 SU 93.701 98,385 Georgetown University 00074866 SU 93.243 28,422 Guided Therapeutics, Inc. 1R43MH085474-01 SU 93.847 46,323 Guided Charca Center 10-14922-99-04-66/10-1580-99-01- G1/2005-009 SU 93.393 25,551 H. Lee Moffitt Cancer Center 10					
First Step of Sarasota, Inc. 5820104200 SU 93.243 3 Florida Developmental Disabilities Council 524IP03/574CD04B/ 611CD05C/ 686CL07/ 700CD08/ 703EM08C/ 7161P08/732EL009/751CL09/ 7761P08/728CL09/751CL09/ 7761P08/7282EM00/751CL09/ 7761EM09/751CL09/ 7761EM09/751CL09/ 7761EM09/751CL09/ 773EM09/782EM10D/FDDC 505EM03/FDDC 516-CD-03A 93.767 148,373 Florida Healthy Kids Corporation DSR006 SU 93.767 148,373 Florida Healthy Kids Corporation DSR006 SU 93.847 2,574,023 George Washington University 00075674/ 09-D11/ S-TRN0809-GN58 SU 93.847 2,574,023 George Washington University 23301-2-CCLS20127A SU 93.000 61,573 Georgetown University 00074866 SU 93.701 98,385 Georgetown University 00074866 SU 93.243 28,422 Guided Therapeutics, Inc. 1R43MH085474-01 SU 93.846 65,516 Guided Chacre Center 10-14922-99-04-66/10-1580-99-01- 93.393 25,551 Guid Chacre Center 10-13847-99-02-G1/10-14025-04-05- SU 93.394 109,613 H. Lee Moff					
Florida Developmental Disabilities Council 524IP03/574CD04B/611CD05C/ 688CL07/700CD08/703EM08C/ 7161P08/703EM08C/ 733EM09C/749HC09/751CL09/ 760HC09B/761EM09D/765IP09/ 773EM09/782EM10D/FDDC 505EM03/FDDC 516-CD-03A SU 93.630 624,203 Florida Healthy Kids Corporation DSR0006 SU 93.767 148,373 Florida Immigrant Advocacy Center 15400052700 SU 93.847 2,574,023 George Washington University 00075674/09-D11/S-TRN0809-GN58 SU 93.847 2,674,023 George Washington University 2301-2-CCLS20127A SU 93.000 61,573 Georgetown University RX 4285-890 SU 93.243 28,422 Georgetown University 00074866 SU 93.243 28,422 Georgetown University 75-1362-0-1-550 SU 93.243 28,422 Guided Therapeutics, Inc. 1R43MH085474-01 SU 93.846 65,516 H. Lee Moffitt Cancer Center 10-14922-99-02-61/10-1680-99-01- SU 93.393 2,551 H. Lee Moffitt Cancer Center 10-13847-99-02-61/10-14025-04-05- SU 93.395 66,570 H. Lee M					
Florida Healthy Kids Corporation DSR0006 SU 93.767 148,373 Florida Immigrant Advocacy Center 154000524023700 SU 93.566 31,837 George Washington University 00075674/09-D11/ S-TRN0809-GN58 SU 93.847 2,574,023 George Washington University 23301-2-CCLS20127A SU 93.UNK 278,507 Georgetown University RX 4285-890 SU 93.600 61,573 Georgetown University 00074866 SU 93.701 98,385 Georgia Institute of Technology R7319-G2/ R8604-G1 SU 93.243 28,422 Guided Therapeutics, Inc. 1R43MH085474-01 SU 93.243 28,422 Guide Coast South Area Health Education Center 1S11AR47455-01A1 SU 93.393 25,551 G1/ Coast South Area Health Education Center 10-13847-99-02-G1/ 10-14025-04-05- SU 93.394 109,613 H. Lee Moffitt Cancer Center 1015346-99-01-G1/ 10-15847-99-01- SU 93.395 66,570 H. Lee Moffitt Cancer Center 1015346-99-01-G1/ 10-15847-99-01- SU 93.3		524IP03/ 574CD04B/ 611CD05C/ 686CL07/ 700CD08/ 703EM08C/ 7161P08/ 728CL09/ 731HC08/ 733EM09C/ 749HC09/ 751CL09/ 760HC09B/ 761EM09D/ 765IP09/ 773EM09/ 782EM10D/ FDDC			
Florida Immigrant Advocacy Center 154000524023700 SU 93.566 31,837 George Washington University 00075674/09-D11/S-TRN0809-GN58 SU 93.847 2,574,023 George Washington University 23301-2-CCLS20127A SU 93.UNK 278,507 Georgetown University RX 4285-890 SU 93.600 61,573 Georgetown University 00074866 SU 93.701 98,885 Georgia Institute of Technology R7319-G2/R8604-G1 SU 93.243 28,422 Guided Therapeutics, Inc. 1R43MH085474-01 SU 93.846 65,516 H. Lee Moffiit Cancer Center 10-14922-99-04-G6/10-15880-99-01- C1/10-16069-01-01-C1 SU 93.393 25,551 H. Lee Moffiit Cancer Center 10-13847-99-02-G1/10-14025-04-05- C1/10-16069-01-01-C1 SU 93.394 109,613 H. Lee Moffiit Cancer Center 1015346-99-01-G1/10-15847-99-01- G1/5 P01 CA118210-03 SU 93.395 66,570 H. Lee Moffiit Cancer Center 10-14352-04-05-C1 SU 93.396 2,986	Florida Healthy Kids Corporation		SU	93 767	148 373
George Washington University 00075674/09-D11/ S-TRN0809-GN58 SU 93.847 2,574,023 George Washington University 23301-2-CCLS20127A SU 93.UNK 278,507 Georgetown University RX 4285-890 SU 93.600 61,573 Georgetown University 00074866 SU 93.701 98,385 Georgia Institute of Technology R7319-G2/ R8604-G1 SU 93.243 28,422 Goodwill-Suncoast Industries 75-1362-0-1-550 SU 93.243 28,422 Guided Therapeutics, Inc. 1R43MH085474-01 SU 93.846 65,516 H. Lee Moffitt Cancer Center 10-14922-99-04-G6/ 10-15880-99-01- G1/ 2005-009 93.393 25,551 H. Lee Moffitt Cancer Center 10-13847-99-02-G1/ 10-14025-04-05- G1/ 2005-009 SU 93.394 109,613 H. Lee Moffitt Cancer Center 1015346-99-01-G1/ 10-15847-99-01- G1/ 5 P01 CA118210-03 SU 93.395 66,570 H. Lee Moffitt Cancer Center 10-14352-04-05-C1 SU 93.396 2,986					
George Washington University 23301-2-CCLS20127A SU 93.UNK 278,507 Georgetown University RX 4285-890 SU 93.600 61,573 Georgetown University 00074866 SU 93.701 98,385 Georgia Institute of Technology R7319-G2/ R8604-G1 SU 93.847 46,323 Goodwill-Suncoast Industries 75-1362-01-550 SU 93.243 28,422 Guided Therapeutics, Inc. 1R43MH085474-01 SU 93.846 65,516 H. Lee Moffitt Cancer Center 10-14922-99-04-G6/ 10-15880-99-01- G1/ 2005-009 SU 93.393 25,551 H. Lee Moffitt Cancer Center 10-13847-99-02-G1/ 10-14025-04-05- C1/ 10-16069-01-01-C1 SU 93.394 109,613 H. Lee Moffitt Cancer Center 1015346-99-01-G1/ 10-15847-99-01- G1/ 5 P01 CA118210-03 SU 93.395 66,570 H. Lee Moffitt Cancer Center 10-14352-04-05-C1 SU 93.396 2,986	5				
Georgetown University RX 4285-890 SU 93.600 61,573 Georgetown University 00074866 SU 93.701 98,385 Georgia Institute of Technology R7319-G2/ R8604-G1 SU 93.847 46,323 Goodwill-Suncoast Industries 75-1362-01-550 SU 93.243 28,422 Guided Therapeutics, Inc. 1R43MH085474-01 SU 93.846 65,516 Guif Coast South Area Health Education Center 1S11AR47455-01A1 SU 93.393 25,551 G1/ 2005-009 10-14922-99-04-G6/ 10-15880-99-01- G1/ 2005-009 SU 93.394 109,613 H. Lee Moffitt Cancer Center 10-13847-99-02-G1/ 10-14025-04-05- C1/ 10-16069-01-01-C1 SU 93.395 66,570 H. Lee Moffitt Cancer Center 1015346-99-01-G1/ 10-15847-99-01- G1/ 5 P01 CA118210-03 SU 93.395 66,570 H. Lee Moffitt Cancer Center 10-14352-04-05-C1 SU 93.396 2,986	· · ·				
Georgetown University 00074866 SU 93.701 98,385 Georgia Institute of Technology R7319-G2/ R8604-G1 SU 93.847 46,323 Goodwill-Suncoast Industries 75-1362-0-1-550 SU 93.243 28,422 Guided Therapeutics, Inc. 1R43MH085474-01 SU 93.846 65,516 Guif Coast South Area Health Education Center 1S11AR47455-01A1 SU 93.393 25,551 Gulf Coast South Area Health Education Center 10-14922-99-04-G6/ 10-15880-99-01- G1/2005-009 SU 93.393 25,551 H. Lee Moffitt Cancer Center 10-13847-99-02-G1/ 10-14025-04-05- C1/ 10-16069-01-01-C1 SU 93.394 109,613 H. Lee Moffitt Cancer Center 1015346-99-01-G1/ 10-15847-99-01- G1/5 P01 CA118210-03 SU 93.395 66,570 H. Lee Moffitt Cancer Center 10-14352-04-05-C1 SU 93.396 2,986	· · ·				
Georgia Institute of Technology R7319-G2/ R8604-G1 SU 93.847 46,323 Goodwill-Suncoast Industries 75-1362-0-1-550 SU 93.243 28,422 Guided Therapeutics, Inc. 1R43MH085474-01 SU 93.242 54,537 Gulf Coast South Area Health Education Center 1S11AR47455-01A1 SU 93.846 65,516 H. Lee Moffitt Cancer Center 10-14922-99-04-G6/ 10-15880-99-01- G1/ 2005-009 SU 93.393 25,551 H. Lee Moffitt Cancer Center 10-13847-99-02-G1/ 10-14025-04-05- C1/ 10-16069-01-01-C1 SU 93.394 109,613 H. Lee Moffitt Cancer Center 1015346-99-01-G1/ 10-15847-99-01- G1/ 5 P01 CA118210-03 SU 93.395 66,570 H. Lee Moffitt Cancer Center 10-14352-04-05-C1 SU 93.396 2,986	. .				
Goodwill-Suncoast Industries 75-1362-0-1-550 SU 93.243 28,422 Guided Therapeutics, Inc. 1R43MH085474-01 SU 93.242 54,537 Gulf Coast South Area Health Education Center 1S11AR47455-01A1 SU 93.846 65,516 H. Lee Moffitt Cancer Center 10-14922-99-04-G6/ 10-15880-99-01- G1/ 2005-009 SU 93.393 25,551 H. Lee Moffitt Cancer Center 10-13847-99-02-G1/ 10-14025-04-05- C1/ 10-16069-01-01-C1 SU 93.394 109,613 H. Lee Moffitt Cancer Center 1015346-99-01-G1/ 10-15847-99-01- G1/ 5 P01 CA118210-03 SU 93.395 66,570 H. Lee Moffitt Cancer Center 10-14352-04-05-C1 SU 93.396 2,986					
Guided Therapeutics, Inc. 1R43MH085474-01 SU 93.242 54,537 Gulf Coast South Area Health Education Center 1S11AR47455-01A1 SU 93.846 65,516 H. Lee Moffitt Cancer Center 10-14922-99-04-G6/ 10-15880-99-01- G1/ 2005-009 SU 93.393 25,551 H. Lee Moffitt Cancer Center 10-13847-99-02-G1/ 10-14025-04-05- C1/ 10-16069-01-01-C1 SU 93.394 109,613 H. Lee Moffitt Cancer Center 1015346-99-01-G1/ 10-15847-99-01- G1/ 5 P01 CA118210-03 SU 93.395 66,570 H. Lee Moffitt Cancer Center 10-14352-04-05-C1 SU 93.396 2,986	· · ·				
Gulf Coast South Area Health Education Center 1S11AR47455-01A1 SU 93.846 65,516 H. Lee Moffitt Cancer Center 10-14922-99-04-G6/ 10-15880-99-01- G1/ 2005-009 SU 93.393 25,551 H. Lee Moffitt Cancer Center 10-13847-99-02-G1/ 10-14025-04-05- C1/ 10-16069-01-01-C1 SU 93.394 109,613 H. Lee Moffitt Cancer Center 1015346-99-01-G1/ 10-15847-99-01- G1/ 5 P01 CA118210-03 SU 93.395 66,570 H. Lee Moffitt Cancer Center 10-14352-04-05-C1 SU 93.396 2,986					
H. Lee Moffitt Cancer Center 10-14922-99-04-G6/ 10-15880-99-01- G1/ 2005-009 SU 93.393 25,551 H. Lee Moffitt Cancer Center 10-13847-99-02-G1/ 10-14025-04-05- C1/ 10-16069-01-01-C1 SU 93.394 109,613 H. Lee Moffitt Cancer Center 1015346-99-01-G1/ 10-15847-99-01- G1/ 5 P01 CA118210-03 SU 93.395 66,570 H. Lee Moffitt Cancer Center 10-14352-04-05-C1 SU 93.396 2,986	•				
G1/ 2005-009 H. Lee Moffitt Cancer Center 10-13847-99-02-G1/ 10-14025-04-05- C1/ 10-16069-01-01-C1 SU 93.394 109,613 H. Lee Moffitt Cancer Center 1015346-99-01-G1/ 10-15847-99-01- G1/ 5 P01 CA118210-03 SU 93.395 66,570 H. Lee Moffitt Cancer Center 10-14352-04-05-C1 SU 93.396 2,986	Gulf Coast South Area Health Education Center	1S11AR47455-01A1	SU	93.846	65,516
C1/ 10-16069-01-01-C1 H. Lee Moffitt Cancer Center 1015346-99-01-G1/ 10-15847-99-01- G1/5 P01 CA118210-03 SU 93.395 66,570 H. Lee Moffitt Cancer Center 10-14352-04-05-C1 SU 93.396 2,986		G1/ 2005-009			
G1/5 P01 CA118210-03 H. Lee Moffitt Cancer Center 10-14352-04-05-C1 SU 93.396 2,986		C1/ 10-16069-01-01-C1			
		G1/ 5 P01 CA118210-03			
	H. Lee Moffitt Cancer Center H. Lee Moffitt Cancer Center	10-14352-04-05-C1 10-15048-03-07-C1	SU	93.396 93.397	2,986

DERAL AWARDING AGENCY / SS-THROUGH GRANTOR NAME	PASS-THROUGH GRANTOR A NUMBER	ADMINISTERING AGENCY	CFDA NUMBER	2009-2010 EXPENDITURE
H. Lee Moffitt Cancer Center	10-13512-99-01-G2/ 10-14057-04-01- G1/ 10-14057-05-01-G2	SU	93.399	25,719
H. Lee Moffitt Cancer Center	14-14057-05-09-G1/ 14-15881-01-01- G2	SU	93.701	19,136
H. Lee Moffitt Cancer Center	11-15474-99-01-G3/ 11-15474-99-01- G4	SU	93.855	4,436
Harvard Medical School	149048-0007	SU	93.855	5,308
Harvard University	00072079/ 00077656/ 00080095/ 00080096/ 00084693/ 00085029	SU	93.865	420,436
Health Planning Council	CODP5-4	FDOH	93.917	26,871
Health Planning Council of Northeast Florida	C09-05, C08-04, C09-04, C09-06, C10- 03, C10-04	FDOH	93.917	179,865
Health Planning Council of South West Florida, Inc.	CODX8-7/ CODX8H/ HPRWE	FDOH	93.917	64,665
Health Research, Inc.	3555-01	SU	93.286	53,695
Healthy Start Coalition	6 H76HA00590-10-01/ COSQ2/ COSQ3/ SRCHD03	FDOH	93.778	770,177
Healthy Start Coalition	5 H76HA00590-10-00/ COSQ4/ SRCHD03	FDOH	93.994	185,374
Healthy Start Coalition of Flagler & Volusia	HS-DS-09-10-01-02, HS-DS-09-10-02	FDOH	93.994	35,05
Healthy Start Coalition of Hardee, Highlands, & Polk Counties, Inc.	0910 HA-MW	FDOH	93.778	79,12
Healthy Start Coalition of Hardee, Highlands, & Polk Counties, Inc.	0910 HA/ 0910 HAGPNC	FDOH	93.994	15,45
Healthy Start Coalition of Hillsborough County, Inc.	HF-07-08-8	FDOH	93.994	25,39
Healthy Start Coalition of Jefferson/Madison/Taylor	COSL6-R3A 1/ COSL7R3A2/ COSL8R3A1/ HSCNT-COSL7R3A2/ HSCNT-COSL8R3A1	FDOH	93.778	66,55
Healthy Start Coalition of Jefferson/Madison/Taylor	COSL6-R3A 1/ COSL6R3A2/ HSCNT- COSL6R3A2	FDOH	93.994	55,67
Healthy Start Coalition of Miami-Dade, Inc.	HSHRN0910	FDOH	93.778	63,40
Healthy Start Coalition of Miami-Dade, Inc.	HSDMO0910/ HSHRN0910	FDOH	93.994	6,78
Healthy Start Coalition of North Central Florida, Inc.	HSCNT/ HSMCD	FDOH	93.778	6,23
Healthy Start Coalition of North Central Florida, Inc.	HSCNT	FDOH	93.994	38,75
Healthy Start Coalition of Pasco, Inc.	HSMCD	FDOH	93.778	162,56
Healthy Start Coalition of Pasco, Inc.	HSCNT	FDOH	93.926	541,54
Healthy Start Coalition of Pinellas County	1 H5MMC10873-01-00	SU	93.110	19,70
Healthy Start Coalition of Sarasota County Inc.	HSCNT	FDOH	93.778	68,82
Healthy Start Coalition of Sarasota County Inc.	HSCNT	FDOH	93.994	55,65
Healthy Start Coalition of Southwest Florida, Inc.	HSCNT	FDOH	93.778	75,27
Healthy Start Coalition of Southwest Florida, Inc.	HSCNT	FDOH	93.994	18,84
Healthy Start Coalition of the Florida Keys	MCHD 2009-2010	FDOH	93.778	72,18
Healthy Start Coalition of the Florida Keys	MCHD 2009-2010	FDOH	93.994	31,56
Healthy Start Coalition Southwest Florida, Inc.	COSL4-R3	FDOH	93.778	67,50
Healthy Start Coalition Southwest Florida, Inc.	COSL4-R3	FDOH	93.994	286,64
Healthy Start of North Central Florida, Inc.	HSCNT	FDOH	93.778	16,40
Healthy Start of North Central Florida, Inc.	00082547/ 00082549/ HSCNT	FDOH	93.994	51,69
Healthy Start of North Central Florida, Inc.	00082547/ 00082549/ HSCNT	SU	93.994	922,69
Hemophilia of Georgia	MCHB #2H30MC00011-19	SU	93.110	38,91
Hillsborough County	75-1537-0-1-506	SU	93.003	62,62
Hillsborough County Board of County Commissioners	0HC.08-0317/ H.C. 07-0260	SU	93.153	295,96
Hillsborough County Board of County Commissioners	06-1386/ Re: Substance Abuse	SU	93.243	44,60
Hillsborough County Commissioners	RW110/ RWMTO	FDOH	93.100	78,97
Hillsborough County Commissioners	H.C 07-0288	FDOH	93.924	2,706,01
Hillsborough County Health & Social Services Department	HS2908	FDOH	93.917	6,84
Hispanic Serving Health Professions School	325128-USF/GHCPH-01/ 325128- USF/GHCPH-02	SU	93.283	10,00
Indiana University	11012	SU	93.866	27,50
Indiana University	541375	SU	93.867	57,51
nformed Families	156000524026809/ 156000524026982	SU	93.959	22,42
nstitute for Clinical Research, Inc.	M22-TA-032-0907-3	SU	93.855	3,51
ntelligent Hearing Systems	5R44DC008022-03	SU	93.173	88,94
owa State University	430-17-02	SU	93.865	2,86
lxion Biotechnology, Inc.	00023476	SU	93.UNK	56
Jaeb Center for Health Research	00065088/ 00079082/ 00083738	SU	93.867	366,36
Jaeb Center for Health Research	00016423	SU	93.UNK	3,89

EDERAL AWARDING AGENCY / PASS-THROUGH GRANTOR NAME	PASS-THROUGH GRANTOR	ADMINISTERING AGENCY	CFDA NUMBER	2009-2010 EXPENDITURES
Jewish Family and Childrens Services	90FE0068	SU	93.086	28,024
Johnnie B. Byrd, Sr. Alzheimers Research Institution	621690	SU	93.866	5,610
Johns Hopkins University	JHU PO # 2000061399	SU	93.226	93,175
Johns Hopkins University	2000056563	SU	93.395	11,899
Johns Hopkins University	00079855	SU	93.397	96,284
Johns Hopkins University	00078726/ 00078727/ 2000772616	SU	93.838	413,458
Johns Hopkins University	U01EY014660-02/ U10EY008057	SU	93.867	125,543
Johns Hopkins University	00054555/ 00061107/ 00079920/ 2000483324/ 8403-23589-1	SU	93.UNK	100,707
Kids Central, Inc.	C0910P-D028/ CO8P-D028/ Kids CentralCapp0401	SU	93.556	559,734
Lakeview Center, Inc.	U79SP012362	SU	93.643	43,817
Lam Foundation	00069323/ 00069354	SU	93.389	57,289
Lifeline Technologies	R43AG028218	SU	93.UNK	8,304
Louisiana State University	LSUHSC FED SUBCONTR 12.11.07	SU	93.867	11,657
Lovelace Biomedical & Environmental Research Institute, Inc.	JK0700172	SU	93.853	232,667
MACRO International	35126-3S-545/ 35168-6S-757	SU	93.104	182,740
MACRO International	33430-8S-1239/ 35126-4S-626	SU	93.243	166,372
Magna Systems, Inc.	SAMHSACONT07-02 Was CFDA 93.230	SU	93.UNK	22,405
Massachusetts General Hospital	U01AT000613	SU	93.213	5,259
Massachusetts General Hospital	216288	SU	93.395	1,200
Massachusetts General Hospital	00060586/ 2004A004864/219314/ U01NS052592	SU	93.853	44,335
Massachusetts General Hospital	00076496/ 00076498/ 00083842/ 00083845/ 204803	SU	93.859	602,016
Massachusetts Institute of Technology	2-R01-EY016674-04A1	SU	93.701	82,616
Mayo Clinic	00065500/ 00073856/ 00076660	SU	93.853	1,545
Mayo Clinic and Foundation	5R01NS052741-02/ 5R01NS052741-03		93.853	43,256
Medical College of Georgia	23150-1/ 23150-2	SU	93.307	117,747
Medical College of Georgia	00059925/ 00084259/ 22234-1	SU	93.847	265,854
Medical College of Georgia	00020212	SU	93.865	104
Medical University of Ohio (University of Toledo)	NS 2005-067	SU	93.837	3,233
Medical University of South Carolina	MUSC08-074	SU	93.853	27,141
Menorah Park Center for the Aging	181000540007306	SU	93.866	29,558
Mental Health Care, Inc.	H79 T116630-01	SU	93.243	47,630
Metabolic Solutions	00054262/ BBT-02 & BBT-03	SU	93.UNK	62,225
Miami Dade County	591210485	SCC	93.UNK	268,590
Michigan State University	61-0834FSU	SU	93.242	17,077
Mid-Florida Center	DSR0002	SU	93.940	1,909
Minority Health Professions Foundation	U50/ATU473408-05	SU	93.283	8,930
Molecules for Health	001-2009	SU	93.837	34,337
Montana State University	GW196-10W2630	SU	93.242	93,090
Montana State University	G120-10-W2707	SU	93.855	188,152
Montefiore Medical Center	00076091/ 5R01 ES007912-10	SU	93.113	82,976
Morehouse School of Medicine	SA2-020447FAMU	SU	93.243	7,497
Mount Desert Island Biological Laboratory	00087463	SU	93.310	10,807
National Childhood Cancer Foundation	17436/ 19065/ 19076/ 19672/ 19875	SU	93.395	1,892,543
National Childhood Cancer Foundation	00081595	SU	93.701	31,198
National Childhood Cancer Foundation	00081879/ 17644/ 19069/ 19730	SU	93.UNK	193,310
National Collegiate Athletic Association	NYSPF 03-243	SU	93.570	1,511
National Development and Research Institutes, Inc.	00083510	SU	93.279	78,359
National Marrow Donor Program	00064659/ 00064665/ 00065316/ 00066006	SU	93.839	25,757
Natura Therapeutics, Inc.	Prime # 1R43AT00487	SU	93.213	38,616
Natura Therapeutics, Inc.	Prime # 1R43AG033417	SU	93.866	25,110
Neocytex Biopharma, Inc.	R41NS062531	SU	93.853	28,120
Neuroanalytics	00068927	SU	93.UNK	91,868
New York Blood Center	NIH000069	SU	93.855	80,607
North Broward Hospital District	08MAIHCS8346RW	FDOH	93.918	165,307
North Carolina State University	2008-0831-02	SU	93.395	98,654
North Carolina State University	2008-0213-01	SU	93.395 93.866	22,833
Northeast Florida Healthy Start Coalition, Inc.	2008-0213-01 2 H49 MC 00051 09 00/ AGR-2010-	FDOH	93.866 93.926	22,033 116,281
	2 H49 MC 00051 09 00/ AGR-2010- 054/ H49MC00051-09-00		90.920	110,201

DERAL AWARDING AGENCY / SS-THROUGH GRANTOR NAME	PASS-THROUGH GRANTOR NUMBER	ADMINISTERING AGENCY	CFDA NUMBER	2009-2010 EXPENDITURE
Northeast Florida Healthy Start Coalition, Inc.	2 H49 MC 00051 09 00/ AGR-2010- 054/ H49MC00051-09-00	SU	93.926	98,606
Northeast Florida Healthy Start Coalition, Inc.	AGR-2010-056	FDOH	93.994	368,590
Northern Speech Services & National Rehabilitation	182000524025276	SU	93.866	138,136
NorthShore University HealthSystem Research Institute	EH06-201-S16	SU	93.UNK	191,122
Oak Ridge Associated University	00069075	SU	93.UNK	907
Ohio State University Research	60014000	SU	93.395	20,802
Ohio State University Research	GRT00007380/60011063	SU	93.865	22,701
Ohio State University Research Foundation	60015098	SU	93.837	9,754
Ohio State University Research Foundation	60004425/ 60011698	SU	93.838	13,221
Okeechobee County Family Health/Healthy Start Coalition, Inc.	COSI8-R3A1	FDOH	93.778	50,721
Okeechobee County Family Health/Healthy Start Coalition, Inc.	COSI8-R3A1	FDOH	93.994	18,380
Old Dominion University	09-186-391071	SU	93.286	24,755
Operation PAR, INC.	1H79T1019787	SU	93.243	639
Drange County Commissioners	8J000	FDOH	93.914	865,282
Oregon Health Sciences University	ABIMO0132_9000612/ ABIMO0134_9000717/ GBIMO0127A(E	SU 3)	93.859	144,914
Oregon Research Institute	00081348	SU	93.701	72,947
Orlando Health	NIMH	SU	93.630	2,872
OtoMedicine, Inc.	00080279/ 00085438	SU	93.173	66,386
Ounce of Prevention Fund of Florida	HF-08-09-7/ HF-09-10-33/ HF-09-10- 40/ HF-09-10-7	FDOH	93.558	429,686
Ounce of Prevention Fund of Florida	HF-08-09-7/ HF-09-10-33/ HF-09-10- 40/ HF-09-10-7	SU	93.558	878,389
Ounce of Prevention Fund of Florida	HF-09-10-40	FDOH	93.590	7,259
Pacific Institute for Research	0352.01.01	SU	93.273	ç
Palm Beach Board Of County Commissioners	R2009 1265/ R2009-0838 / R2010 0993/ R2010 0996	FDOH	93.914	1,773,273
Palm Healthcare Foundation, Inc.	20060231	SCC	93.178	1,796
Panhandle Area Educational Consortium	10-082	SU	93.136	34,310
Pathfinder Therapeutics	00074345	SU	93.UNK	17,08
Pennsylvania State University	5 RO1 CA071976-13	SU	93.395	5,90
Pennsylvania State University	3057-USF-DHHS-1542	SU	93.865	3,958
Phase 5	00079646	SU	93.242	25,05
Phase 5	00078639	SU	93.273	43,99
Pinellas County Florida	75-1362-0-1-550-1	SU	93.243	46,070
Pitt Community College (Winterville, NC)	90CC0078/01	SCC	93.721	19,39
Public Health Foundation	CA2008-09	SU	93.UNK	11,128
Public Health Trust Miami-Dade	00048190	SU	93.252	969
Quantumbio	00066671/ 00082441	SU	93.859	231,52
REACH UP, Inc.	50400-100-2C-C3	SU	93.926	107,012
Reactive Innovations, LLC	DSR0004 Was CFDA 93.206	SU	93.UNK	9,00
Research Foundation for Mental Hygiene, Inc.	00078548/ 00081119	SU	93.242	26,228
Research Foundation of the State University of New York	R532537	SU	93.226	11,95
Research Foundation of the State University of New York	31569/33943/37368	SU	93.UNK	1,600
Rhode Island Hospital	00021199	SU	93.UNK	4,72
RTI International	2-312-0212294	SU	93.061	17,04
Rush University Medical Center	1R01 NS055143-02	SU	93.853	55,48
Sam Houston State University	321-20-C28A	SU	93.279	17,124
Sam Technology, Inc.	00053418	SU	93.866	629
Saneron CCEL Therapeutics	R41 AG031586-01	SU	93.866	31,108
Sanford-Burnham Medical Research Institute	00085244/ R01 Al066244	SU	93.855	103,74
Sarasota County Board of County Commissioners	2010-145	FDOH	93.104	389,54
Sarasota County Government	2010-145 2010-155/ Contract No 2007-277	SU	93.104	225,01
Science Applications International Corporation	PO10035958	SU	93.855	251,802
Senior Solutions of Southwest Florida	333.04	SU	93.035	1,33
Sloan-Kettering Institute For Cancer Research	00081932	SU	93.396	28,88
-	00087155/ 00087158	SU	93.396 93.701	20,000
Social & Scientific Systems				
Social & Scientific Systems	SSS CPCR2 23 11	SU SU	93.856 03 LINK	186,82
Somatocor Pharmaceuticals, Inc.	00050588		93.UNK	865
South Broward Hospital District b/b/a Memorial	H46MC04456	FDOH	93.110	46,11

=

FEDERAL AWARDING AGENCY / PASS-THROUGH GRANTOR NAME	PASS-THROUGH GRANTOR NUMBER	ADMINISTERING AGENCY	CFDA NUMBER	2009-2010 EXPENDITURES
South Florida Workforce Investment Board	WS-TS-PY'08-02-00/WS-TS-PY'09- 02-00	SCC	93.558	158,061
Southern Illinois University	08-10	SU	93.859	1,845
Southern Research Institute	S08-002	SU	93.395	10,834
St. Jude Childrens Research Hospital	111632010-7348230	SU	93.701	16,676
St. Jude Childrens Research Hospital	7245945	SU	93.855	161,966
Stanford University	21002350-30611A	SU	93.394	32,411
Stanford University	00078788	SU	93.UNK	89,572
Stereology Resource Center, Inc.	2R44MH076541-04	SU	93.242	29,542
Stoelting Company	00082941	SU	93.279	1,617
Sun Nuclear Corporation	00058198	SU	93.UNK	67
Supercon, Inc.	100325	SU	93.395	106,592
Syracuse University	23397-02170-S01	SU	93.865	32,590
Temple University	36-0915-197	SU	93.173	68,550
Temple University	36-1835151/CC0162889	SU	93.279	50,830
Temple University	P0022128/ Subaward No. 239022	SU	93.865	81,199
Texas A&M University	S090018	SU	93.242	150,602
Texas Health and Human Services Commission	529-07-0093-00001	SU	93.256	3,734,463
Texas Tech University	135000524023676	SU	93.213	40
The American Society for Cell Biology	2009 ASCB MAC Visiting Professor	SU	93.859	2,637
The Childrens Hospital of Philadelphia	00081490	SU	93.393	3,092
The Childrens Hospital of Philadelphia	00079424	SU	93.395	3,401
The Dawn Center	COH60	SU	93.136	1,985
The Federation of Families	1H79SM057980	SU	93.243	5,220
The University of Texas Medical Branch at Galveston	10-022	SU	93.865	361,647
The Wistar Institute	23684-03-307, prj. 3/ 23685-03-307 PJ 3	I SU	93.839	355,943
Thomas Jefferson University	080-19550-PY0101	SU	93.866	2,895
TKC Global	CDC-UF-TASK 134 1109	SU	93.UNK	36,176
TKC Integration Services	300819401-01/ PO300819701-01	SU	93.UNK	100,414
TransGenex Nanobiotech, Inc.	R41CA139785	SU	93.395	60,318
TransGenex Nanobiotech, Inc.	15757/ TGN-HL076964-01	SU	93.838	21,568
TransGenex Nanobiotech, Inc.	R43Al080431	SU	93.855	30,730
Treatment Research Institute	USF20346-01	SU	93.279	55
Universidad del Norte	AI075523	SU	93.855	15,169
University of Alabama	00080015/ 00081458/ 00086867	SU	93.121	634,772
University of Alabama, Birmingham	001	SU	93.121	28,923
University of Alabama, Birmingham	CASG 112	SU	93.220	13,599
University of Alabama, Birmingham	00077479	SU	93.226	32,769
University of Alabama, Birmingham	000330747-001	SU	93.242	1,279
University of Alabama, Birmingham	004	SU	93.394	9,693
University of Alabama, Birmingham	00081556	SU	93.701	170,004
University of Alabama, Birmingham	007/ T0506010028	SU	93.853	44,633
University of Alabama, Birmingham	000342391-005/ 007/ 074 TAN81 & 08		93.865	137,092
University of Alabama, Birmingham	00055290	SU	93.UNK	644
University of California	1R01 DE019444-01A-UF	SU	93.121	103,367
University of California, Irvine	2009-2121	SU	93.853	601
University of California, Los Angeles	2000 G KN666	SU	93.110	69,595
University of California, Los Angeles	1581 G JB151	SU	93.389	221,621
University of California, Los Angeles	0980 G GH894	SU	93.853	298,704
University of California, San Diego	10213659-004	SU	93.866	5,305
University of California, San Francisco	00081341	SU	93.701	19,192
University of California, San Francisco	00076177	SU	93.UNK	175
University of California, Santa Cruz	SUBAWARD# S0179367	SU	93.395	152,136
University of Chicago	00080153/ 00085894	SU	93.701	75,662
University of Cincinnati	20791 SAP1004877	SU	93.399	20,384
University of Cincinnati University of Cincinnati	00085168 004974/1005378/ 005695/ P021-040-	SU SU	93.701 93.853	21,265 42,406
	K663-1105	~	00.075	
University of Colorado	00076087/ FY06.083.007	SU	93.242	234,626
University of Colorado	FY09.505.001	SU	93.837	47,870
University of Colorado	FY04.121.004/ FY09.339.001	SU	93.UNK	4,874
University of Florida Jacksonville Healthcare, Inc.	UF09214	SU	93.701	16,875
University of Georgia	RC294-301/3842888	SU	93.103	31,706

EDERAL AWARDING AGENCY / ASS-THROUGH GRANTOR NAME	PASS-THROUGH GRANTOR NUMBER	ADMINISTERING AGENCY	CFDA NUMBER	2009-2010 EXPENDITURES
University of Georgia	RU166-761/4692428	SU	93.701	27,302
University of Georgia	RR166-732/4689078/ RR166- 732/4693638/ RR166-732/4693648/ RR166-732/4693668/ RR166- 737/4689088	SU	93.859	485,810
University of Georgia, Athens	RR274-333/3840488	SU	93.242	12,619
University of Idaho	AMK007_SB_001	SU	93.701	20,612
University of Illinois, Chicago	2008-03931	SU	93.866	242,082
University of Iowa	1000697305/ W000131394	SU	93.837	62,551
University of Iowa	4000519672	SU	93.UNK	583
University of Kansas	QN815456	SU	93.853	95,919
University of Kentucky	3048105180-09-432/ 3048106680-10- 262	SU	93.262	11,184
University of Kentucky	PJJ02, PJZ02	FDCFS	93.670	112,189
University of Kentucky Research Foundation	3048106680-10-360	SU	93.262	4,025
University of Louisville	00068032	SU	93.121	158,556
University of Louisville	05-0444	SU	93.853	34,585
University of Louisville	09-0472Z06/ 10-0673Z06	SU	93.UNK	29,872
University of Maryland	SR00000926	SU	93.113	28,184
University of Maryland	Z182802	SU	93.242	24,728
University of Maryland	00073962	SU	93.286	51,313
University of Maryland	00079635	SU	93.846	61,801
University of Maryland	Contract	SU	93.879	2,983
University of Maryland College	Z195301	SU	93.865	26,968
University of Maryland, Baltimore	SR00001012	SU	93.173	463
University of Massachusetts	6092346/RFS800125	SU	93.242	15.102
University of Medicine and Dentistry of New Jersey	00080774	SU	93.121	94,910
University of Medicine and Dentistry of New Jersey	GAFA064333PO#0461090	SU	93.395	28,231
University of Miami	P50ES12736	SU	93.113	341
University of Miami	M150839	SU	93.121	32,723
University of Miami	7R01MH0440859-21	SU	93.242	303,990
University of Miami	1RC2DA028973-01/AGR-2010-074/ 3R25GM050083-08S1	FDOH	93.701	51,025
University of Miami	1RC2DA028973-01/AGR-2010-074/ 3R25GM050083-08S1	SCC	93.701	121,077
University of Miami	5U01NS046295-02/ M112513	SU	93.853	8,843
University of Miami	2 R25GM050083-07/ 5 R25GM050083- 08	- SCC	93.859	13,600
University of Miami	HHSN275200800002C	SU	93.865	75,771
University of Miami	66475P/ 66604H	SU	93.866	285,291
University of Miami	00075626/ 00085221/ 66479M/ 66497R/ M151697/ M155622/ M155623/ M155624	SU	93.867	568,497
University of Miami	66474R	SU	93.959	723
University of Miami	PO-M153117 ACCT#66580W	SU	93.969	29,845
University of Michigan	3000924587/ 3001142011/ 3001488333	3 SU	93.173	207,142
University of Michigan	3001147088	SU	93.249	5,056
University of Michigan	3001094848	SU	93.286	64,458
University of Michigan	F011871	SU	93.396	14,205
University of Michigan	00088171	SU	93.701	10,700
University of Michigan	3000335217	SU	93.UNK	10,026
University of Minnesota	M6426130102	SU	93.173	9,101
University of Minnesota	B6376363109	SU	93.286	852
University of Minnesota	P66366001	SU	93.399	24,949
University of Minnesota	M6306102201/ N630610901	SU	93.837	78,175
University of Minnesota	N627626901	SU	93.853	521,475
University of Missouri	C00023743-1	SU	93.393	107,636
University of Missouri	C00015664-1	SU	93.867	23,518
University of Nebraska	34-5301-2054-301	SU	93.855	52,369
University of New Mexico	3R29H	SU	93.394	111,816
University of New Mexico	3R82F	SU	93.394 93.701	80,129
•	3K82F 5-51217/ 5-51221	SU	93.701 93.121	
University of North Carolina				381,402
University of North Carolina	09-0538.1	SU	93.226	24,840
University of North Carolina	5-51368	SU	93.393	6,393
University of North Carolina	5-30141	SU	93.837	44,028

EDERAL AWARDING AGENCY / ASS-THROUGH GRANTOR NAME	PASS-THROUGH GRANTOR NUMBER	ADMINISTERING AGENCY	CFDA NUMBER	2009-2010 EXPENDITURES
University of North Carolina	5-30467	SU	93.846	70,776
University of North Carolina	5-50683/ SERCEB 5-51554/ UNC-CH 5-50781	SU	93.855	499,762
University of North Carolina	00054093/W507982	SU	93.UNK	1,377
University of North Carolina, Wilmington	508280-06-01	SU	93.846	47
University of North Texas Health Science Center	71078-2007-001/ 71082-2005-01/ G71101-2009-001/ HS763-062565 G71084/ UNT 71087-2005-001	SU	93.866	484,806
University of Oklahoma	ARRA	SU	93.701	29,413
University of Oklahoma	RS20070334-01	SU	93.867	42,303
University of Pennsylvania	550306/ 552058/ 552243	SU	93.846	179,973
University of Pennsylvania	552021	SU	93.847	38,915
University of Pennsylvania	552934	SU	93.865	43,041
University of Pennsylvania	54367/ 552260 / PO 2304014	SU	93.866	280,395
University of Pennsylvania	549135/ 550797/ 551667 PO#:2366296/ 552692/ PO#2307605	SU	93.867	889,763
University of Pittsburgh	0008389	SU	93.242	77,773
University of Pittsburgh	Subaward No. 0005431,5R37AA011873-12	SU	93.273	66,322
University of Pittsburgh	0003967	SU	93.283	6,816
University of Pittsburgh	0000552	SU	93.701	21,872
University of Pittsburgh	0003074-117106-1/ 0004811/ 0006495 115237-1/ 108216-1	SU	93.837	84,977
University of Pittsburgh	0009889/ 1010/ 10712	SU	93.855	500,858
University of Pittsburgh	9000613	SU	93.859	84,352
University of Pittsburgh	0001032/ 0001190	SU	93.UNK	69,894
University of Rochester	414074-G/ P.O. 414336-G	SU	93.242	22,566
University of Rochester	100026-D	SU	93.701	47,643
University of Rochester	412852-G/ 414356-G/ 414530-G/ 414986	SU	93.853	274,925
University of Rochester	5-89845	SU	93.855	56,890
University of South Carolina	09-1668-11520-FA72/ 10-1767	SU	93.UNK	40,282
University of Texas	20289/98010420	SU	93.396	103,726
University of Texas	27127/98013894	SU	93.701	6,481
University of Texas	UTA07-407	SU	93.853	121,941
University of Texas	UTA09-000913	SU	93.859	27,302
University of Texas University of Texas Health Science Center, Houston	UTA07-250 0005718 K/ 0005718F	SU SU	93.867 93.837	15,328
				172,068
University of Texas Medical Branch	PO USSPC- 0000000428,7R01AG025533-04	SU	93.866	13,762
University of Texas, Houston	0005130 (Core A)	SU	93.865	250,649
University of Texas, MD Anderson Cancer Center	22128/98550607	SU	93.395	17,587
University of Toledo	NS 2006-091	SU SU	93.UNK	11 222.424
University of Vermont	20343-FSU		93.242	,
University of Virginia University of Virginia	GC11599-134361+ GC11893.133562	SU SU	93.395	7,696 172,801
University of Virginia	GC11729.131113	SU	93.859 93.UNK	18,617
University of Washington	666613	SU	93.121	77,345
University of Washington	612768/ 664596	SU	93.600	95,424
University of Washington	675149Z	SU	93.701	1,119
University of Washington	620400/ 684800	SU	93.865	26,931
University of Washington	655896	SU	93.866	50,687
Vanderbilt University	19247-S4	SU	93.600	98,290
Vanderbilt University	16997-S1	SU	93.865	24,584
Various Sources	NYSPF04-1147	SU	93.570	3,246
Various Sources	3 U01 HD424	SU	93.865	1,663
Virginia Commonwealth University	00075640	SU	93.701	28,490
Virginia Tech University	431567-19300	SU	93.855	29,866
Volunteer Florida Foundation	159000524025648	SU	93.UNK	652
Wake Forest University	06-001	SU	93.837	24,427
Wake Forest University	WFUHS10900	SU	93.866	34,372
Washington University, St. Louis	00065241	SU	93.701	27,434
Wayne State University	WSU08015	SU	93.361	47,520
West Central Florida Area Agency on Aging	2008 OAA Title III-E/ OAA 333.03/ OAA		93.052	61,600
	2009-USF/ OAA-2010-USF			

FEDERAL AWARDING AGENCY / PASS-THROUGH GRANTOR NAME	PASS-THROUGH GRANTOR NUMBER	ADMINISTERING AGENCY	CFDA NUMBER	2009-2010 EXPENDITURES
Westat, Inc.	00009301/00021158/00066884	SU	93.145	384,154
Westat, Inc.	7887-S001	SU	93.279	412,129
Westat, Inc.	8771-S01	SU	93.701	52,045
Westat, Inc.	8668-PO-001	SU	93.839	27,373
Westat, Inc.	8530-S041	SU	93.865	539,819
Westat, Inc.	00021145/ 00021149/ 00021150/ 00021151/ 00021152/ 00021153/ 00021151/ 00021155/ 00021156/ 00021157/ 00021155/ 00021156/ 00054638/ 00054641/ 00054642/ 00058147/ 00058963/ 00059378/ 00059830/ 00061479/ 00063987/ 00066874/ 00067548/ 00072377/ 8530 5038	SU	93.UNK	1,712,615
Western Kentucky University Research Foundation	544170-09-01	SU	93.575	24
Wright State University	5 R01 HL056683-12	SU	93.838	89,478
Xhale, Inc.	00085922/ 00085923	SU	93.242	72,274
Yale University	A07540/M09A10344	SU	93.279	53,895
Yale University	A06379/ A06760 (M-08-287)/ A07223 (M05A00383)/ A07223 (M09A10110)/ A07593 (M10A10558)/ A07593 (M10A10559)	SU	93.853	145,632
Yale University	A06466 (M07A00649)	SU	93.855	55,089
Total - U. S. Department of Health and Human Services				\$60,415,114
U. S. Corporation for National and Community Service				
Americops	AGR-2010-013	FDOH	94.006	180,238
Florida Commission on Community Service	08AC088050/ 09AC102506/ 2009/10 Standard Contract	FDEP	94.006	511,468
Florida Commission on Community Service	08AC088050/ 09AC102506/ 2009/10 Standard Contract	SU	94.006	102,053
HIPPY USA	95-2728-0-0-000/ 95-2728-0-0-000-1/ 95-2728-0-0-000-2	SU	94.006	70,321
Jumpstart	CFDA94.006JS-Site#30	SU	94.006	102,312
Leon County School Board	556474/ LCS-9830-1009	SU	94.004	7,442
Minnesota Campus Compact	lvey Lane Dream Center Project	SU	94.007	1,229
University of Maryland	08NDHMD0020010	FDOEA	94.006	120,240
Total - U. S. Corporation for National and Community Service				\$1,095,303
U. S. Department of Homeland Security				
American Association of Community Colleges	HSTS07-08-H-0012	SCC	97.075	10,522
City of Fort Pierce, Florida	#09-DS-12-10-66-02-420	SCC	97.067	86,520
Clearwater Police Department	MOU	FDLE	97.UNK	948
CogniTech Corporation	DHS-FSU-SUB-08-1	SU	97.UNK	139
Iowa State University	428-40-02	SU	97.077	14,915
Mount Sinai Medical Center	00056106	SU	97.UNK	1,616
Northwest Florida Water Management District	08-073	SU	97.UNK	119,468
Oak Ridge Institute for Science and Education	DEAC0506OR23100	SU	97.UNK	28,139
University of Guelph	000002048	SU	97.061	4,567
University of Maryland University of Maryland	Z930104 2008-TH-T8-K006	SU SU	97.061 97.UNK	40,421 39,292
Total - U. S. Department of Homeland Security				\$346,547
U. S. Agency for International Development				
American Council on Education/Higher Education for Development	AEG-A-00-05-00007-00	SCC	98.012	1,670
Georgetown University	USFRX205085208N6	SU	98.002	2,268
Georgetown University	HCC-RX2050-852-08-C	SCC	98.UNK	287,787
Higher Education for Development	00069948/ 523-A-00-06-00009-00 under AEG-A-00-05-00007-00	SU	98.012	115,711
Higher Education for Development	00078383	SU	98.UNK	103,331
Michigan State University	61-3886 A	SU	98.001	147,065
Ohio State University	60023182	SU	98.001	2,223
University of Georgia	RC710-025/3842088/ RC710- 025/3842098/ RC710-025/3842108	SU	98.012	88,768
Weidemann Associates	1071-20-401	SU	98.009	304,739

FEDERAL AWARDING AGENCY / PASS-THROUGH GRANTOR NAME	PASS-THROUGH GRANTOR NUMBER	ADMINISTERING AGENCY	CFDA NUMBER	2009-2010 EXPENDITURES
Total - U. S. Agency for International Development				\$1,053,562
Other Federal Grants				
Corporation for Public Broadcasting	055000524027940/ 056000524027944 157462	/ SCC	99.UNK	42,197
Corporation for Public Broadcasting	055000524027940/ 056000524027944 157462	/ SU	99.UNK	7,048
Georgetown University	FCCJ-RX2050-852-07-B/ FSCJ- RX2050-705-09-B	SCC	99.UNK	250,279
Higher Education for Development	00081203/ 00081283/ 00081284	SU	99.UNK	126,498
Institute Of International Education Brazil	00053754	SU	99.UNK	82
International Crops Research Institute for The Semi-Arid Tropics	00065081	SU	99.UNK	1,774
Research Corporation of the University of Hawaii	Z600929	SU	99.UNK	12,392
State of Israel - Agricultural Research Organization	M26-063	SU	99.UNK	3,289
Total - Other Federal Grants				\$443,559
Total Pass-Through Awards				\$116,770,699

NOTE 6 - OTHER FEDERAL AWARDS

In accordance with OMB Circular A-133, Section .310(b)(3), the following further identifies in detail the expenditures relating to direct and indirect Federal awards that do not have a CFDA number. These amounts are included in the Schedule of Expenditures of Federal Awards under the amounts reported as CFDA XX.UNK entitled "Other Federal Awards".

FEDERAL AWARDING AGENCY / AWARD NUMBER	ADMINISTERING AGENCY	CFDA NUMBER	2009-2010 EXPENDITURES
Office of National Drug Control Policy			
G09CF0002A	Florida Department of Law Enforcement	07.UNK	28,406
G09MI0006A	Florida Department of Law Enforcement	07.UNK	10,445
G10CF0002A	Florida Department of Law Enforcement	07.UNK	21,889
G10MI0006A	Florida Department of Law Enforcement	07.UNK	10,076
I3PNFP501	Florida Department of Law Enforcement	07.UNK	138,733
MOU	Florida Department of Law Enforcement	07.UNK	1,054
Total - Office of National Drug Control Policy	Fielda Department of Law Environment	orionat	\$210,603
U. S. Department of Agriculture			i
00006078	University of Florida	10.UNK	4
00034874	University of Florida	10.UNK	271,765
00037145	University of Florida	10.UNK	14,580
00057002	University of Florida	10.UNK	12,789
00058508	University of Florida	10.UNK	3,074
00058509	University of Florida	10.UNK	38,918
00063548	University of Florida	10.UNK	44,332
00063805	University of Florida	10.UNK	40,574
00063806	University of Florida	10.UNK	40,574
00064457	-	10.UNK	
	University of Florida		30,648
00064982	University of Florida	10.UNK	12,801
00066834	University of Florida	10.UNK	830
00067651	University of Florida	10.UNK	36,552
00071157	University of Florida	10.UNK	176,909
00073203	University of Florida	10.UNK	2,319
00075055	University of Florida	10.UNK	33,923
00080023	University of Florida	10.UNK	117,663
00080043	University of Florida	10.UNK	88,181
00082960	University of Florida	10.UNK	36,829
00083627	University of Florida	10.UNK	11,141
07-JV-11242300-146	Florida State University	10.UNK	8,614
08006	University of Florida	10.UNK	17,312
08-S590-0004-02-C2	Florida A & M University	10.UNK	249,115
09-PA-11080500-001	Florida State University	10.UNK	16,006
09-PA-11080500-030	Florida State University	10.UNK	5,036
10-1001-0457-CA	Florida A & M University	10.UNK	128,943
14577	University of Central Florida	10.UNK	14,180
15560	Florida A & M University	10.UNK	6,163
167000524026437	Florida State University	10.UNK	7,000
200912877-01	University of Florida	10.UNK	39,821
2010-02	University of Florida	10.UNK	31,919
2859	University of Florida	10.UNK	25,703
401009134	Florida A & M University	10.UNK	17,367
46000-0890509	Florida A & M University	10.UNK	6,969
5520015	Florida A & M University	10.UNK	29,081
68-3A75-9-174	Florida A & M University	10.UNK	15,752
685-1269A-9CS01	Florida A & M University	10.UNK	16,104
685-2229A-9CB01	Florida A & M University	10.UNK	1,867
AG428353428340010	Florida State University	10.UNK	26,868
AG-4283-D-09-0101	Florida State University	10.UNK	55,613
AG-6395-P-09-0898	Florida A & M University	10.UNK	4,031
CR20063882017536	Florida A & M University	10.UNK	3,624
CR-2007-38820-18574	Florida A & M University	10.UNK	22,221
F33615-02-D-2299	Florida A & M University	10.UNK	5,591
NRCS 68-4209-9-101	Florida A & M University	10.UNK	15,000
P100913340	Florida A & M University	10.UNK	21,506
RBS-09-26	Florida A & M University	10.UNK	70,471
Total - U. S. Department of Agriculture			\$1,851,307
U. S. Department of Commerce			
00005207	University of Florida	11.UNK	5,216
	· · · · · · · · · · · · · · · · · · ·	11.UNK	14

FEDERAL AWARDING AGENCY / AWARD NUMBER	ADMINISTERING AGENCY	CFDA NUMBER	2009-2010 EXPENDITURES
00067501	University of Florida	11.UNK	39,763
00076328	University of Florida	11.UNK	121,961
00084233	University of Florida	11.UNK	3,810
010-0201	Florida State University	11.UNK	46,812
2004-0012-009	University of Florida	11.UNK	171
Check #64534	University of South Florida	11.UNK	13,950
DG133E09SE4107	Florida State University	11.UNK	18,826
DOC/NA17RJ1226/P6970	University of Florida	11.UNK	255,270
GF133F09SE3285	Florida State University	11.UNK	1,799
P010018353	Florida State University	11.UNK	51,796
P010031078	Florida State University	11.UNK	59,229
Total - U. S. Department of Commerce			\$618,617
U. S. Department of Defense			
00029555	University of Florida	12.UNK	12
00048006	University of Florida	12.UNK	179,555
00055989	University of Florida	12.UNK	105,747
00056222	University of Florida	12.UNK	340,726
00056990	University of Florida	12.UNK	115,751
00056991	University of Florida	12.UNK	2,717
00059009	University of Florida	12.UNK	11,108
00065977	University of Florida	12.UNK	54
00068957	University of Florida	12.UNK	192,883
00072983	University of Florida	12.UNK	16,906
00072993	University of Florida	12.UNK	15,624
00073194	University of Florida	12.UNK	17,314
00073235	University of Florida	12.UNK	99,821
	-		
00073308	University of Florida	12.UNK	2,447
00073318	University of Florida	12.UNK	37,265
00073636	University of Florida	12.UNK	26,370
00073639	University of Florida	12.UNK	794
00074267	University of Florida	12.UNK	154,007
00074271	University of Florida	12.UNK	2,477
00074923	University of Florida	12.UNK	4,148
00075390	University of Florida	12.UNK	90,770
00076650	University of Florida	12.UNK	14,539
00078961	University of Florida	12.UNK	326,367
00079040	University of Florida	12.UNK	5,668
00079214	University of Florida	12.UNK	40,939
00079735	University of Florida	12.UNK	30,000
00079793	University of Florida	12.UNK	165,322
00080281	University of Florida	12.UNK	378,989
00081248	University of Florida	12.UNK	155,919
00081574	University of Florida	12.UNK	35,000
00082109	University of Florida	12.UNK	32,250
00083607	University of Florida	12.UNK	6,193
00083622	University of Florida	12.UNK	59,977
00083902	University of Florida	12.UNK	8,308
00085384	University of Florida	12.UNK	21,564
00086119	University of Florida	12.UNK	33,394
00086123	University of Florida	12.UNK	50,963
00088032	University of Florida	12.UNK	7,208
08-AZ178/04WERC32SWF	University of Florida	12.UNK	11,269
08-C-0327/C350	University of Florida	12.UNK	30,577
09-15	Florida State University	12.UNK	1,297
09-16	Florida State University	12.UNK	2,295
09-S568-062-01-C1	Florida State University	12.UNK	31,434
100005MC	University of Central Florida	12.UNK	15,538
10-04	Florida State University	12.UNK	353
	-		
10185282009	University of Central Florida	12.UNK	104,177
1040271-147995	University of Florida	12.UNK	33,439
10902001	University of Central Florida	12.UNK	213,006
1115001	University of Central Florida	12.UNK	120,648

FEDERAL AWARDING AGENCY / AWARD NUMBER	ADMINISTERING AGENCY	CFDA NUMBER	2009-2010 EXPENDITURES
1130-2	University of Florida	12.UNK	8
1209-1097-00-C/W911-SR09C0005	University of North Florida	12.UNK	34,972
17529-S1	University of Florida	12.UNK	6,497
217000524025848	Florida State University	12.UNK	104,036
24914416HC4W00000005	University of Florida	12.UNK	54,438
2736917	Florida State University	12.UNK	991
280557A	University of Central Florida	12.UNK	56,548
332701	University of Central Florida	12.UNK	29,993
4400137548	University of Central Florida	12.UNK	1,799
4400161621	University of West Florida	12.UNK	76,283
4400161623	Florida State University	12.UNK	126,388
4501382	University of Central Florida	12.UNK	159,977
5819851/6823831	University of Central Florida	12.UNK	53,433
651200 6801	University of Central Florida	12.UNK	27,156 105
689-2	University of Central Florida	12.UNK	
7102	University of Central Florida University of Central Florida	12.UNK 12.UNK	157,224
7500071239	University of Central Florida	12.UNK	10,827 87,535
7500074239	University of Central Florida	12.UNK	61,368
7621	University of Central Florida	12.UNK	4,997
800500X10	University of Central Florida	12.UNK	70,060
8100001649	University of Central Florida	12.UNK	69,946
88MVR1UCF	University of Central Florida	12.UNK	414,178
901361	University of Central Florida	12.UNK	73,891
90235101	University of Central Florida	12.UNK	28,582
910435	University of Central Florida	12.UNK	117,965
9500009293	University of Central Florida	12.UNK	467,464
957883	University of Central Florida	12.UNK	234,771
AC 70096 O	Florida State University	12.UNK	4,386
AdaptiveTrainingEduardoSalas1	University of Central Florida	12.UNK	25,000
ARM01203UCF01	University of Central Florida	12.UNK	27,721
ASR01N09A021	University of Central Florida	12.UNK	25,600
Award Letter 03152010	University of Central Florida	12.UNK	6,855
C060815	University of Florida	12.UNK	2,386
CHI08024001	University of Central Florida	12.UNK	16,598
CO904p-1	Florida State University	12.UNK	146,086
D5847S1	University of Central Florida	12.UNK	361,772
DAAD17-03-C-0001	Florida A & M University	12.UNK	129
DAAD19-01-2-0009	University of West Florida	12.UNK	537,569
DAAD1901C0065	University of Central Florida	12.UNK	8,465
DC-081201-001	University of Central Florida	12.UNK	106,933
DC-081201-002	University of Central Florida	12.UNK	23
FA0651-09C-0184	University of Central Florida	12.UNK	47,736
FA252106P0012 FA2521-07-P-0076	University of Central Florida	12.UNK	1,479
FA2521-07-P-0076 FA252108P0136	University of Central Florida University of Central Florida	12.UNK 12.UNK	73 621
FA2521-09-P-0005	Florida State University	12.UNK	28,799
FA2521-09-P-0092	University of Central Florida	12.UNK	32,647
FA2521-09-P-0142	Florida State University	12.UNK	49,501
FA2521-10-C-8004	Florida State University	12.UNK	38,842
FA2521-10-P0001	University of Central Florida	12.UNK	3,852
FA4819-08-C-0009	Florida A & M University	12.UNK	54,153
FA8650-08-C-6926	Florida A & M University	12.UNK	29,884
FA8650-09-C-5427	Florida A & M University	12.UNK	75,093
FA8651-09-C-0075	University of Florida	12.UNK	17,125
FA8651-09-M-0322	Florida State University	12.UNK	13,641
FA945110D0234	University of Central Florida	12.UNK	2,197
FCAAP	University of Central Florida	12.UNK	222,252
FPEC	University of Central Florida	12.UNK	30,899
HHM402-07-C-0079	University of Central Florida	12.UNK	15,495
HQ0006-05-C-0023	University of Central Florida	12.UNK	89,735
HU0001-08-1-TS14	Florida State University	12.UNK	174,759
IPA	University of Central Florida	12.UNK	541,470

-

FEDERAL AWARDING AGENCY / AWARD NUMBER	ADMINISTERING AGENCY	CFDA NUMBER	2009-2010 EXPENDITURES
LETTER AGREEMENT	University of Central Florida	12.UNK	32,106
M67854-10-C-8036	University of Central Florida	12.UNK	107,845
N0001408C0186	University of Central Florida	12.UNK	1,921,098
N00104-09-C-K957	Florida State University	12.UNK	275,408
N00178-SC-0023	Florida State University	12.UNK	197
N6133906D0011	University of Central Florida	12.UNK	80,001
N61339-06-D-011-0005	University of Central Florida	12.UNK	6,102
N6335-08-C-0348	University of Central Florida	12.UNK	6,028
N66001-08-C-2040	University of Central Florida	12.UNK	168,241
N6660409M1768	University of Central Florida	12.UNK	9,368
N6660409M3087	University of Central Florida	12.UNK	18,848
N68335-09-C-0342	University of Central Florida	12.UNK	55,528
NL500005.0000	Florida State University	12.UNK	18,973
NNG07EK01C	University of Central Florida	12.UNK	78,207
NNK06ED67A	University of Central Florida	12.UNK	477,630
P.O. # 988269	-	12.UNK	
	University of Florida		19,383
P4002060	University of Central Florida	12.UNK	4,704
P5320090115	University of West Florida	12.UNK	4,554
PO # 7502-1	University of Central Florida	12.UNK	19,574
PO 441663	University of South Florida	12.UNK	19,706
PO20081457	University of Central Florida	12.UNK	14,118
PRA-SC-08-001	University of Florida	12.UNK	42,540
PRA-SC-09-001	University of Florida	12.UNK	34,997
PRA-SC-09-002	University of Florida	12.UNK	22,640
Rutgers Univ S378364	University of Florida	12.UNK	7
S00042903	University of Central Florida	12.UNK	87,572
S03-36 DTRA0017	University of Florida	12.UNK	251,893
S03-36 ITO DTRA0003	University of Florida	12.UNK	4,425
S10134C	University of Central Florida	12.UNK	13,432
S12007FS38	Florida State University	12.UNK	164,389
S500110	University of Central Florida	12.UNK	13,500
SA447132446	University of Central Florida	12.UNK	4,553
SB08-005	Florida State University	12.UNK	1,335
STM1196782	University of Central Florida	12.UNK	124,119
SUB1100628DP	Florida State University	12.UNK	20,649
SUB1183690	University of Central Florida	12.UNK	13,724
SUB1183958SH / TO #2	-		
	University of Central Florida	12.UNK	35,638
TACLAN-USF-07-16	University of South Florida	12.UNK	601,021
TSA2009FSU/Energia	Florida State University	12.UNK	18,132
UCF4	University of Central Florida	12.UNK	55,178
UCFOMMS08001	University of Central Florida	12.UNK	49,353
UCF-USACE 001	University of Central Florida	12.UNK	141,951
UF-2009-01	University of Florida	12.UNK	103,716
W909MY-08-C-0044	University of North Florida	12.UNK	586,831
W909MY-08-C-0059	Florida A & M University	12.UNK	633,812
W909MY-09-C-0052	University of North Florida	12.UNK	554,674
W911NF-04-2-0016	Florida State University	12.UNK	2,049,552
W911NF-07-2-0073	University of Central Florida	12.UNK	1,591
W911NF-09-C-0138	University of Central Florida	12.UNK	14,885
W911NF1020016	University of Central Florida	12.UNK	4,591
W911QX-10-P-0141	University of Central Florida	12.UNK	2,012
W911QY-09-P-0258	Florida State University	12.UNK	42,579
W911SR-05-C-0020	University of South Florida	12.UNK	134,519
W911SR-07-C-0084	University of South Florida	12.UNK	2,850,485
W911SR-09-C-0005	University of South Florida	12.UNK	336,332
W911SR-09-C-0038	University of North Florida	12.UNK	758,365
W912EP-06-D-0012	University of Central Florida	12.UNK	80,881
W912EF-00-D-0012 W912HN-07-C-0034	University of North Florida	12.UNK	20,432
W912HQ-09-C-0010	Florida State University	12.UNK	413,664
W91CRB0800015	University of Central Florida	12.UNK	209,578
W91CRB-08-C-0131	University of Central Florida	12.UNK	23,540
W91CRB08D0015	University of Central Florida	12.UNK	6,276,575
W91CRB09C0026	University of Central Florida	12.UNK	386,506

W9107B81C0046 University of Central Florida 12,UNK 82,589 W9107B81C0046 University of Central Florida 12,UNK 169,584 W911WAV805C0268 University of Central Florida 12,UNK 169,584 W911WAV805C072 University of Central Florida 12,UNK 109,596 W91WAV805C072 University of Central Florida 12,UNK 109,596 W91WAV805C088 University of Central Florida 12,UNK 109,596 W91WAV805C088 University of Central Florida 12,UNK 20,892 V91WAV805C088 University of Florida 14,UNK 26,892 V91WAV805C088 University of Florida 14,UNK 26,892 V050F07 University of Florida 14,UNK 41,555 CPDA 14,237,956.MEL-0019 Parnacola State College 14,UNK 10,529,700 Florida 12,227,956.MEL-0019 Parnacola State College 14,UNK 42,551 CPDA 14,237,956.MEL-0019 Florida 14,UNK 10,229,700 10,389,244 V5.0partment of Housing and Urban Development 510,389,244 510,389,244 510,389,244	FEDERAL AWARDING AGENCY / AWARD NUMBER	ADMINISTERING AGENCY	CFDA NUMBER	2009-2010 EXPENDITURES
W910240050056 University of Central Florida 12.UNK 69.094 W910240050056 University of Central Florida 12.UNK 41.65.2 W91024005056 University of Central Florida 12.UNK 41.65.2 W91024005056 University of Central Florida 12.UNK 3.034 W91024005056 University of Central Florida 12.UNK 7.95.99 V91024005056 University of Central Florida 12.UNK 7.95.99 O0076520 University of Florida 14.UNK 2.56.20 O0076520 University of Florida 14.UNK 2.86.20 O0076520 University of Florida 14.UNK 4.19.00 O0076520 University of Florida 15.UNK 2.42.92 O0076521 University of Florida 15.UNK 2.42.92 O0076522 University of Florida 15.UNK 2	W91CRB-09-C-0504	University of Central Florida	12 UNK	82 551
W911WAV0620066 University of Central Florida 12.UNK 169.84 W911WAV062072 University of Central Florida 12.UNK 16.93 W911WAV062073 University of Central Florida 12.UNK 10.9366 W911WAV0502088 University of Central Florida 12.UNK 29.52 V911WAV05020088 University of Central Florida 12.UNK 29.52 V911WAV05020088 University of Florida 14.UNK 29.52 V911WAV05020088 University of Florida 14.UNK 29.52 V911WAV05020072 University of Florida 14.UNK 2.56 O0057667 University of Florida 14.UNK 4.551 O0076624 University of Florida 14.UNK 4.553 O0076630 University of Florida 14.UNK 4.553 O1012164103203 Perseacod State College 14.UNK 4.553 O1021264103203 University of Florida 15.UNK 4.254 O0030191 Florida Bartonica 15.UNK 4.254 O0030191 University of Florida 15.UNK <t< td=""><td></td><td>•</td><td></td><td>,</td></t<>		•		,
WHMAWR05C072 University of Central Florida 12.UNK 41,632 WHMAWR05C088 University of Central Florida 12.UNK 30,94 WHMAWR05C088 University of Central Florida 12.UNK 25,820 WHMAWR05C088 University of Central Florida 12.UNK 74,999 Coll - U. S. Department of Horsis \$20,716,660 \$20,716,660 \$20,716,660 Coll - U. S. Department of Florida 14.UNK 2,8620 \$20,716,660 Coll - U. S. Department of Florida 14.UNK 2,8620 \$20,716,660 Coll - U. S. Department of Florida 14.UNK 4,1600 \$20,716,860 Coll - U. S. Department of Housing and Urban Development Florida 14.U.NK 14,00K 4,10K CPG + 14,114,114,114 10,114 14,10K 14,10K 14,10K CPG + 14,114,114 11,115 14,10K 14,10K 14,10K 14,10K CPG + 14,114,114 11,115 14,10K 14		•		
W911WAW0-06-Cr647 University of Central Florida 12 UNK 3.0.94 W911WAW0-06-Cr017 University of Central Florida 12 UNK 2.8.620 W911WAW0-06-Cr017 University of Central Florida 12 UNK 2.8.620 V911WAW0-06-Cr017 University of Florida 12 UNK 2.8.620 V911WAW0-06-Cr017 University of Florida 14 UNK 2.8.620 O0057807 University of Florida 14 UNK 2.8.660 O0057807 University of Florida 14 UNK 4.5551 CFDA #14 243Y-06-IM-FL-0019 Penacola State College 14 UNK 10.527,000 FLO1218#114-00800 Florida A & M University of Florida 14 UNK 2.8.623 V0.14 U.S. Department of Housing and Utan Development 10.0004 15 UNK 2.8.573 O005191 University of Florida 15 UNK 2.8.233 O005191		-		
W91WAW0-0C-0107 University of Central Florida 12 UNK 10.396 W91WAW0-0C-0107 University of Central Florida 12 UNK 74.999 Total - U. S. Department of Dense 529.176.0 529.176.0 529.176.0 00077607 University of Florida 14 UNK 58 0007639 University of Florida 14 UNK 2.88 0007639 University of Florida 14 UNK 4.385 0007630 University of Florida 14 UNK 4.385 007044 UNK 14.385 10.0000 10.0000 00070420 Florida 14.0000 10.00000		•		
W911WAW09C9201 University of Central Florida 12.UNK 20.80 Otal - U. S. Department of Defense \$22.716,999 \$22.716,999 \$22.716,999 ODD57807 University of Florida 14.UNK 28.8 00076839 University of Florida 14.UNK 28.8 00076839 University of Florida 14.UNK 43.551 CPDA #14.237*-06.WFL-0019 Pensaonal State College 14.UNK 43.551 CPDA #14.237*-06.WFL-0019 Pensaonal State College 14.UNK 45.511 CPDA #14.237*-06.WFL-0019 Pensaonal State College 14.UNK 45.511 CPDA #14.237*-06.WFL-0019 University of Florida 15.UNK 21.932 CPDA #14.237*-06.WFL-0019 University of Florida 15.UNK 21.932 Colad-115 University of Florida 15.UNK 21.932 Oudo4119 University of Florida 15.UNK 24.23 O005682 University of Florida 15.UNK 24.33 O005682 University of Florida 15.UNK 24.33 O005682 University of Florida		•		
WH1WWW0PD(249 University of Central Florida 12 UNK 74.969 Total - U. S. Department of Defense 529.716.05 529.716.05 529.716.05 00076637 University of Florida 14 UNK 58 00076637 University of Florida 14 UNK 4.86 00076637 University of Florida 14 UNK 4.55 07244-00-0-P University of Florida 14 UNK 4.55 07204 fit2.37.905/NFL0019 Persacola State College 14 UNK 4.55 07204 fit2.37.905/NFL0019 Florida Department of Childra and Family Sarvice 14 UNK 4.51 Total - U. S. Department of Housing and Urban Development \$10.389.244 510.389.244 510.389.244 UNIVERSITY University of Florida 15 UNK 4.233 0005852 0004119 50.01K 3.29 0005812 University of Florida 15 UNK 2.423 0005852 0005852 0007163 15 UNK 2.327 0005812 University of Florida 15 UNK 2.838 0007235 0006414 001.014 15 UNK 2.84		•		
Total - U. S. Department of Desinsa 503.716.090 U.S. Department of Housing and Linhan Development 58 000778039 University of Florida 14.VINK 2.88 000424 University of Florida 14.VINK 4.285 000424 University of Florida 14.VINK 44.553 CFDA rit 4.287-06-M-FL-0019 Pensacola State College 14.VINK 10.289.700 FL012184/HU1038-06 Florida Department of Childran and Family Services 14.VINK 4.551 FL012184/HU1038-06 Florida A.& M University of Florida 15.VINK 2.095 MOLH1003800 University of Florida 15.VINK 3.05389.244 00069823 University of Florida 15.VINK 3.0579 00069824 University of Florida 15.VINK 3.6579 00069825 University of Florida 15.VINK 3.8579 0006844 University of Florida 15.VINK 3.8379 0006844 University of Florida 15.VINK 3.8379 0006844 University of Florida 15.VINK 3.8379 00		•		
00057607 University of Florida 14 UNK 58 00076829 University of Florida 14 UNK 2,866 0007429 University of Florida 14 UNK 41,900 1724-00-0P University of Florida 14 UNK 41,900 1724-00-0P University of Florida 14 UNK 41,900 1724-00-0P Florida Department of Children and Family Services 14 UNK 12,895 MULTIOS000 University of Florida 14 UNK 12,995 MULTIOS000 University of Florida 15 UNK 30,392,442 0005522 University of Florida 15 UNK 2,423 0005624 University of Florida 15 UNK 2,423 0006627 University of Florida 15 UNK 2,423 0006648 University of Florida 15 UNK 2,423 0006649 University of Florida 15 UNK 2,423 0006640 University of Florida 15 UNK 2,423 0006641 University of Florida 15 UNK 32 0006642 <t< td=""><td></td><td></td><td>12.0141</td><td></td></t<>			12.0141	
00076829 University of Florida 14.UNK 2,866 0008424 University of Florida 14.UNK 43,900 1724-4090-OP University of Florida 14.UNK 43,551 OFDA rit 4,247Y-06-MK-FL-0019 Penasocia State College 14.UNK 10,258,760 FL01218H-H103800 University of Florida A & M University 14.UNK 42,3955 MALH0138-05 Florida A & M University of Florida 15.UNK 4,511 Total S. Department of Housing and Urban Development \$10,389,244 10,1014 4,511 CS. Department of Housing and Urban Development University of Florida 15.UNK 3,629 00068120 University of Florida 15.UNK 2,433 0006827 University of Florida 15.UNK 2,431 00068410 University of Florida 15.UNK 2,317 00068425 University of Florida 15.UNK 2,681 0007305 University of Florida 15.UNK 4,698 0007326 University of Florida 15.UNK 46,532 0007326 <t< td=""><td>U. S. Department of Housing and Urban Dev</td><td>elopment</td><td></td><td><u>, , , , , , , , , , , , , , , , , </u></td></t<>	U. S. Department of Housing and Urban Dev	elopment		<u>, , , , , , , , , , , , , , , , , </u>
00984254 University of Florida 14.UNK 41,900 17244-000-OP University of Florida cast State College 14.UNK 14,553 CFDA 14.27 Y-OB-MFL-0019 Pensacola State College 14.UNK 14,553 CFDA 14.27 Y-OB-MFL-0019 Pensacola State College 14.UNK 14,253 Difference 14.UNK 4,511 10.280,700 FLO 1218H100800 University of Florida 14.UNK 4,511 Total - U. S. Department of Housing and Urban Davelopment \$10.380,244 \$10.380,244 00058524 University of Florida 15.UNK 3,827 00068426 University of Florida 15.UNK 3,827 0006846 University of Florida 15.UNK 3,23 0006846 University of Florida 15.UNK 3,23 0006847 University of Florida 15.UNK 3,22 0006848 University of Florida 15.UNK 4,688 0007255 University of Florida 15.UNK 4,698 0007254 University of Florida 15.UNK 4,698 <t< td=""><td>00057607</td><td>University of Florida</td><td>14.UNK</td><td>58</td></t<>	00057607	University of Florida	14.UNK	58
17244-000-OP University of Florida 14.UNK 43.551 CFDA 614.237 - S-08-DV-12-0001 Florida Department of Childron and Family Services 14.UNK 12.259.79 FLO121BAH100800 University of North Florida 14.UNK 21.995 MALH40139-05 FLO121BAH100800 University of North Florida 14.UNK 21.995 V.S. Department of Heatrier \$10.389.244 \$10.389.244 \$10.389.244 O0506322 University of Florida 15.UNK 2.423 0005824 University of Florida 15.UNK 2.2377 00068446 University of Florida 15.UNK 2.2377 00068446 University of Florida 15.UNK 2.2377 00068446 University of Florida 15.UNK 2.2681 00071591 University of Florida 15.UNK 4.938 00072305 University of Florida 15.UNK 18.986 00072353 University of Florida 15.UNK 41.938 0007236 University of Florida 15.UNK 16.9915 000824277 University of Flor	00076639	University of Florida	14.UNK	2,886
CFD Att 24:V-06://MFL-0019 Pensacolis State College 14. UNK 14.553 CFD Att 25:7: sol-90-V1:20:001 Florida Department of Childman and Family Services 14. UNK 12.956 NLHH0139-05 Florida A & M. University of Florida 14. UNK 42.511 Total - U. S. Department of Housing and Urban Development \$10.380,244 \$10.380,244 00049119 University of Florida 15. UNK 3.229 0004925 University of Florida 15. UNK 3.229 00069324 University of Florida 15. UNK 3.229 00069410 University of Florida 15. UNK 3.23 00069425 University of Florida 15. UNK 3.23 0006941 University of Florida 15. UNK 2.48 00071591 University of Florida 15. UNK 44.958 00072305 University of Florida <t< td=""><td>00084254</td><td>University of Florida</td><td>14.UNK</td><td>41,900</td></t<>	00084254	University of Florida	14.UNK	41,900
CFDA 14.257 - S-00-DV-12-0001 Florida Department of Children and Family Services 14.UNK 10.259.790 FL012184H100300 University of North Florida A & MUniversity 14.UNK 4.511 Total - U. S. Department of Housing and Urban Development \$10.389.244 \$10.389.244 Oode119 University of Florida 15.UNK 3.929 00058524 University of Florida 15.UNK 2.423 00058327 University of Florida 15.UNK 2.437 0006419 University of Florida 15.UNK 2.837 0006446 University of Florida 15.UNK 2.837 0007255 University of Florida 15.UNK 2.881 00071591 University of Florida 15.UNK 48.989 00072535 University of Florida 15.UNK 48.989 00087483 University of Florida 15.UNK 48.989 00072535 University of Florida 15.UNK 48.989 00072543 University of Florida 15.UNK 48.989 00087483 University of Florida 15.UNK	17244-000-OP	University of Florida	14.UNK	43,551
FLO 1218/H100800 University of North Florida 14,UNK 21,985 MALLHH0189.05 Florida A & M University 14,UNK 4,151 Total - U. S. Department of Housing and Urban Development \$10,0380,244 \$10,0380,244 00049119 University of Florida 15,UNK 3,029 00058524 University of Florida 15,UNK 2,423 000589022 University of Florida 15,UNK 2,423 00068827 University of Florida 15,UNK 2,431 00068446 University of Florida 15,UNK 2,881 0007205 University of Florida 15,UNK 44,983 00072305 University of Florida 15,UNK 44,983 00072305 University of Florida 15,UNK 48,983 00072305 University of Florida 15,UNK 18,498 00082864 University of Florida 15,UNK 18,498 00082706 University of Florida 15,UNK 18,498 00082706 University of Florida 15,UNK 18,403 00082	CFDA #14.243/Y-06-IM-FL-0019	Pensacola State College	14.UNK	14,553
MALHP139-05 Florida Å & M University 14,UNK 4,511 Total - U. S. Department of Housing and Urban Development \$10.386,244 U. S. Department of the Interior University of Florida 15,UNK 3,292 00068524 University of Florida 15,UNK 2,423 00058022 University of Florida 15,UNK 2,423 0006846 University of Florida 15,UNK 2,317 0006846 University of Florida 15,UNK 2,317 0006846 University of Florida 15,UNK 2,681 00071591 University of Florida 15,UNK 4,698 00072305 University of Florida 15,UNK 44,988 00072353 University of Florida 15,UNK 44,017 00082483 University of Florida 15,UNK 4,017 00082407 University of Florida 15,UNK 18,888 00087433 University of Florida 15,UNK 18,144 0088437 University of Florida 15,UNK 14,464 0088437 University	CFDA 14.257 - S-09-DY-12-0001	Florida Department of Children and Family Services	14.UNK	10,259,790
Total - U. S. Department of Housing and Urban Development \$10,389,244 U. S. Department of the Interior 00049119 University of Florida 15,UNK 3,029 00058524 University of Florida 15,UNK 2,423 00058527 University of Florida 15,UNK 2,423 00068627 University of Florida 15,UNK 2,431 00068446 University of Florida 15,UNK 2,317 00068941 University of Florida 15,UNK 2,881 0007305 University of Florida 15,UNK 44,983 00072305 University of Florida 15,UNK 44,983 00072305 University of Florida 15,UNK 44,983 00072305 University of Florida 15,UNK 40,917 00087433 University of Florida 15,UNK 40,917 00807906 University of Florida 15,UNK 18,889 00082920 University of Florida 15,UNK 40,917 00807433 University of Florida 15,UNK 18,480 00807906<	FLO121B4H100800	University of North Florida	14.UNK	21,995
Total - U. S. Department of Housing and Urban Development \$10.389.244 U.S. Department of the Interior 00449119 University of Florida 15.UNK 3.929 00058524 University of Florida 15.UNK 2.423 00058527 University of Florida 15.UNK 2.423 00068527 University of Florida 15.UNK 2.357 00064295 University of Florida 15.UNK 2.317 00068644 University of Florida 15.UNK 2.328 00071591 University of Florida 15.UNK 484.958 00072305 University of Florida 15.UNK 158.915 00072305 University of Florida 15.UNK 18.288 00072305 University of Florida 15.UNK 18.498 00072403 University of Florida 15.UNK 18.14 0088437 University of Florida 15.UNK 18.14 0089706 University of Conida 15.UNK 18.232 00812402027778 Florida Fish and Wildlife Conservation Commission 15.UNK 15.44	MALHH0139-05	Florida A & M University	14.UNK	4,511
00049119 University of Florida 15.UNK 3.929 00058524 University of Florida 15.UNK 2.423 00058627 University of Florida 15.UNK 1.243 000640295 University of Florida 15.UNK 2.423 00064295 University of Florida 15.UNK 2.317 0006446 University of Florida 15.UNK 3.2 00071591 University of Florida 15.UNK 44.958 00072305 University of Florida 15.UNK 44.958 0007531 University of Florida 15.UNK 44.953 00072305 University of Florida 15.UNK 44.953 0007433 University of Florida 15.UNK 48.958 000824027378 University of Florida 15.UNK 18.44 0088437 University of Corida 15.UNK 1.828 00897906 University of Corida 15.UNK 14.620 4018146123 Florida Fish and Wildlife Conservation Commission 15.UNK 14.461 401815003 <	Total - U. S. Department of Housing and Urban	Development		
0008824 University of Florida 15.UNK 2.423 00059022 University of Florida 15.UNK 3.8,579 00064295 University of Florida 15.UNK 2.3,879 00064405 University of Florida 15.UNK 2.3,210 00064405 University of Florida 15.UNK 2.3,220 00071991 University of Florida 15.UNK 44,858 00072305 University of Florida 15.UNK 44,99,915 00072305 University of Florida 15.UNK 44,99,915 00072305 University of Florida 15.UNK 44,99,915 00072305 University of Florida 15.UNK 40,523 00087433 University of Florida 15.UNK 40,879 0008437 University of Florida 15.UNK 18,486 0008437 University of Florida 15.UNK 14,460 0014524027378 Florida Fish and Wildlife Conservation Commission 15.UNK 14,462 401815G034 University of Central Florida 15.UNK 2,4624	U. S. Department of the Interior			
00059022 University of Florida 15,UNK 1,243 00053627 University of Florida 15,UNK 2,317 00064295 University of Florida 15,UNK 2,317 0006991 University of Florida 15,UNK 2,2681 00071991 University of Florida 15,UNK 4,863 00072305 University of Florida 15,UNK 84,958 00072333 University of Florida 15,UNK 44,953 00072305 University of Florida 15,UNK 40,523 00072330 University of Florida 15,UNK 40,523 00087906 University of Florida 15,UNK 40,623 0008437 University of Florida 15,UNK 18,858 0008437 University of Florida 15,UNK 18,4660 0018424027378 Florida Flah and Wildlife Conservation Commission 15,UNK 14,4600 401814035 Florida Flah and Wildlife Conservation Commission 15,UNK 24,424 4018156045 University of Central Florida 15,UNK 24,462 <td>00049119</td> <td>University of Florida</td> <td>15.UNK</td> <td>3,929</td>	00049119	University of Florida	15.UNK	3,929
00083627 University of Florida 15.UNK 38,579 00084295 University of Florida 15.UNK 2,317 00086446 University of Florida 15.UNK 2,317 00071591 University of Florida 15.UNK 2,861 00072305 University of Florida 15.UNK 49,953 00072305 University of Florida 15.UNK 49,953 00072305 University of Florida 15.UNK 40,9523 00072305 University of Florida 15.UNK 40,9523 00087493 University of Florida 15.UNK 40,9523 00087906 University of Florida 15.UNK 4,9131 0008427 University of Florida 15.UNK 4,9141 0008437 University of Clorida 15.UNK 4,9141 0008430 Florida Fish and Wildlife Conservation Commission 15.UNK 14,860 401814/035 Florida Fish and Wildlife Conservation Commission 15.UNK 24,624 401815C044 University of Central Florida 15.UNK 37,79	00058524	University of Florida	15.UNK	2,423
00084295 University of Florida 15.UNK 2.317 00086446 University of Florida 15.UNK 3.2 00072505 University of Florida 15.UNK 13.283 00072535 University of Florida 15.UNK 84.958 00072535 University of Florida 15.UNK 84.958 00072535 University of Florida 15.UNK 40.523 00083258 University of Florida 15.UNK 40.523 00087493 University of Florida 15.UNK 41.8.585 00087493 University of Florida 15.UNK 1.8.485 00084295 University of Florida 15.UNK 1.8.492 0008437 University of Florida 15.UNK 1.8.02 40181428 Florida Flsh and Wildlife Conservation Commission 15.UNK 12.4624 401814503 Florida Flsh and Wildlife Conservation Commission 15.UNK 2.4624 401815045 University of Central Florida 15.UNK 3.6420 401816034 University of Central Florida 15.UNK 3.6420	00059022	University of Florida	15.UNK	1,243
00066446 University of Florida 15,UNK 32 00069941 University of Florida 15,UNK 2,681 00072305 University of Florida 15,UNK 13,283 00072305 University of Florida 15,UNK 44,958 00072305 University of Florida 15,UNK 44,958 00072305 University of Florida 15,UNK 40,523 00083258 University of Florida 15,UNK 40,523 00087493 University of Florida 15,UNK 18,858 00087493 University of Conservation Commission 15,UNK 18,020 2339129 builet proof Florida Fish and Wildlife Conservation Commission 15,UNK 14,660 401814503 Florida Ish and Wildlife Conservation Commission 15,UNK 2,941 401815004 University of Central Florida 15,UNK <td< td=""><td>00063627</td><td>University of Florida</td><td>15.UNK</td><td>38,579</td></td<>	00063627	University of Florida	15.UNK	38,579
00069941 University of Florida 15,UNK 2,681 00071591 University of Florida 15,UNK 413,283 00072535 University of Florida 15,UNK 84,958 00072535 University of Florida 15,UNK 40,623 00083258 University of Florida 15,UNK 40,623 00087906 University of Florida 15,UNK 40,523 00083258 University of Florida 15,UNK 40,523 00087906 University of Florida 15,UNK 40,17 091004524027378 Florida State University 15,UNK 40,17 091004524027378 Florida Flish and Wildlife Conservation Commission 15,UNK 11,802 401814128 Florida Flish and Wildlife Conservation Commission 15,UNK 124,624 4018150034 University of Central Florida 15,UNK 20,999 401816026 University of Central Florida 15,UNK 37,988 401815008 University of Central Florida 15,UNK 5,441 401816026 University of Central Florida <td< td=""><td>00064295</td><td>University of Florida</td><td>15.UNK</td><td>2,317</td></td<>	00064295	University of Florida	15.UNK	2,317
00071591 University of Florida 15.UNK 113.283 00072305 University of Florida 15.UNK 84,958 00072305 University of Florida 15.UNK 159,915 00083258 University of Florida 15.UNK 169,915 00087493 University of Florida 15.UNK 18,858 00087906 University of Florida 15.UNK 1,814 001808437 University of Florida 15.UNK 1,814 001804524027378 Florida State University 15.UNK 1,802 2339129 builet proof Florida Flish and Wildlife Conservation Commission 15.UNK 114,602 401814/035 Florida Flish and Wildlife Conservation Commission 15.UNK 14,660 401814/035 Florida Isha MVIIdlife Conservation Commission 15.UNK 2,999 401814/035 Florida Isha MVIIdlife Conservation Commission 15.UNK 2,999 4018150045 University of Central Florida 15.UNK 3,6420 4018150045 University of Central Florida 15.UNK 3,6420 4018160026	00066446		15.UNK	32
00072305 University of Florida 15.UNK 84,958 00072305 University of Florida 15.UNK 40,523 00087493 University of Florida 15.UNK 40,523 00087906 University of Florida 15.UNK 18,858 00087907 University of Florida 15.UNK 4,017 0004524027378 Florida State University 15.UNK 4,017 091004524027378 Florida State University 15.UNK 14,860 40181428 Florida Flish and Wildlife Conservation Commission 15.UNK 14,660 40181428 Florida Flish and Wildlife Conservation Commission 15.UNK 124,624 4018156034 University of Central Florida 15.UNK 14,660 4018156034 University of Central Florida 15.UNK 24,824 4018156035 University of Central Florida 15.UNK 36,420 4018156036 University of Central Florida 15.UNK 5,441 4018156037 University of Central Florida 15.UNK 5,440 4018156038 University of Central Fl	00069941	University of Florida	15.UNK	2,681
00072535 University of Florida 15.UNK 159,915 00083258 University of Florida 15.UNK 40,523 00087906 University of Florida 15.UNK 18,858 00087906 University of Florida 15.UNK 18,858 00087906 University of Florida 15.UNK 18,144 00088437 University of Florida 15.UNK 18,192 2339129 bullet proof Florida Fish and Wildlife Conservation Commission 15.UNK 11,802 401814/035 Florida Fish and Wildlife Conservation Commission 15.UNK 14,660 4018156034 University of Central Florida 15.UNK 12,4624 4018156034 University of Central Florida 15.UNK 14,660 4018156034 University of Central Florida 15.UNK 20,999 4018156036 University of Central Florida 15.UNK 37 4018150033 Florida Florida 15.UNK 34,420 401815003 University of Central Florida 15.UNK 34,420 401816026 University of Central Florida	00071591	University of Florida	15.UNK	113,283
00083258 University of Florida 15.UNK 40,523 00087493 University of Florida 15.UNK 18,858 00087906 University of Florida 15.UNK 18,144 00088437 University of Florida 15.UNK 40,017 0010452027378 Florida State University 15.UNK 40,017 0239129 bullet proof Florida Fish and Wildlife Conservation Commission 15.UNK 14,660 4018140128 Florida Fish and Wildlife Conservation Commission 15.UNK 124,624 4018156034 University of Central Florida 15.UNK 22,999 4018156034 University of Central Florida 15.UNK 20,999 4018156034 University of Central Florida 15.UNK 24,404 4018156034 University of Central Florida 15.UNK 36,400 4018156035 University of Central Florida 15.UNK 36,400 4018150036 University of Central Florida 15.UNK 36,400 4018150036 University of Central Florida 15.UNK 36,401 4018150036 <t< td=""><td>00072305</td><td>University of Florida</td><td>15.UNK</td><td>84,958</td></t<>	00072305	University of Florida	15.UNK	84,958
00087493 University of Florida 15.UNK 18,858 00087906 University of Florida 15.UNK 1,814 00088437 University of Florida 15.UNK 4,017 091004524027378 Florida State University 15.UNK 15,392 2339129 bullet proof Florida Fish and Wildlife Conservation Commission 15.UNK 11,802 401814G128 Florida Fish and Wildlife Conservation Commission 15.UNK 12,464 401815034 University of Central Florida 15.UNK 12,464 401815034 University of Central Florida 15.UNK 5,241 401816026 University of Central Florida 15.UNK 36,420 401816026 University of Central Florida 15.UNK 36,420 401816026 University of Central Florida 15.UNK 36,420 401816026 University of Central Florida 15.UNK 5,441 4018190553 University of Central Florida 15.UNK 5,441 4018190563 University of Central Florida 15.UNK 5,460 E-7-19 Flo	00072535	University of Florida	15.UNK	159,915
00087906 University of Florida 15.UNK 1,814 00088437 University of Florida 15.UNK 4,017 091004524027378 Florida State University 15.UNK 15,392 2339129 bullet proof Florida Fish and Wildlife Conservation Commission 15.UNK 11,802 4018146128 Florida Fish and Wildlife Conservation Commission 15.UNK 12,4624 4018156034 University of Central Florida 15.UNK 5,241 4018156034 University of Central Florida 15.UNK 5,241 4018156036 University of Central Florida 15.UNK 5,241 4018156036 University of Central Florida 15.UNK 36,420 4018156026 University of Central Florida 15.UNK 37 401816023 Florida Department of Environmental Protection 15.UNK 5,441 401817.063 Florida Florida Midlife Conservation Commission 15.UNK 5,441 401817.063 Florida Florida Midlife Conservation Commission 15.UNK 5,441 401817.063 University of Central Florida 15.UNK 5,441 </td <td>00083258</td> <td>University of Florida</td> <td>15.UNK</td> <td>40,523</td>	00083258	University of Florida	15.UNK	40,523
00088437University of Florida15.UNK4.017091004524027378Florida State University15.UNK15.3922339129 bullet proofFlorida Fish and Wildlife Conservation Commission15.UNK11.802401814G128Florida Fish and Wildlife Conservation Commission15.UNK124.624401814J035Florida Fish and Wildlife Conservation Commission15.UNK124.624401815G034University of Central Florida15.UNK20.999401815G045University of Vest Florida15.UNK36.420401816G026University of Central Florida15.UNK37401816J033Florida Department of Environmental Protection15.UNK114.401401817J163Florida Department of Environmental Protection15.UNK5.441401819G553University of Central Florida15.UNK5.441401819G553University of Central Florida15.UNK5.441401819G553University of Central Florida15.UNK5.441401819G553University of Central Florida15.UNK5.44140500070400University of Central Florida15.UNK324,960610PX01068University of Central Florida15.UNK4.542H5000070400University of Central Florida15.UNK4.542H5000070400University of Central Florida15.UNK6.668H5000070400University of Central Florida15.UNK6.668H5000070400University of Central Florida15.UNK6.664H5284053069Flori	00087493	University of Florida	15.UNK	18,858
091004524027378Florida State University15.UNK15.3922339129 bullet proofFlorida Fish and Wildlife Conservation Commission15.UNK11.802401814G128Florida Fish and Wildlife Conservation Commission15.UNK14.660401814J035Florida Fish and Wildlife Conservation Commission15.UNK14.624401815G034University of Central Florida15.UNK124.624401815G045University of Central Florida15.UNK20.999401815G068University of Central Florida15.UNK36.420401816G026University of Central Florida15.UNK37401816J033Florida International University15.UNK441401817J163Florida Department of Environmental Protection15.UNK5.441401819G553University of Central Florida15.UNK5.640E-7-19Florida Fish and Wildlife Conservation Commission15.UNK32.960G10PX01068University of Central Florida15.UNK32.960G10PX01068University of Central Florida15.UNK4.542H5000070400University of Central Florida15.UNK4.542H5000045040Florida Fish and Wildlife Conservation Commission15.UNK4.542H5000070400University of Central Florida15.UNK4.542H5000070400University of Central Florida15.UNK602H524053069Florida Fish and Wildlife Conservation Commission15.UNK6.504H-1-1Florida Fish and Wildlife Conservation Commission	00087906	University of Florida	15.UNK	1,814
2339129 bullet proofFlorida Fish and Wildlife Conservation Commission15.UNK11,802401814G128Florida Fish and Wildlife Conservation Commission15.UNK14,660401814J035Florida Fish and Wildlife Conservation Commission15.UNK124,624401815G034University of Central Florida15.UNK20,999401815G045University of Central Florida15.UNK36,420401816G026University of Central Florida15.UNK37401815J93Florida International University15.UNK37401816J93Florida Department of Environmental Protection15.UNK5,441401817J163Florida Department of Environmental Protection15.UNK5,441401819G553University of Central Florida15.UNK5,441401819G553University of Central Florida15.UNK5,441401819G553University of Central Florida15.UNK5,441401819G553University of Central Florida15.UNK324,960G10PX01060University of Central Florida15.UNK324,960G10PX01068University of Central Florida15.UNK4,542H5000070400University of Central Florida15.UNK4,542H5000070400	00088437	University of Florida	15.UNK	4,017
401814G128Florida Fish and Wildlife Conservation Commission15.UNK14.660401814J035Florida Fish and Wildlife Conservation Commission15.UNK124.6244018156034University of Central Florida15.UNK20.9994018156045University of West Florida15.UNK20.9994018166045University of Central Florida15.UNK36.4204018166026University of Central Florida15.UNK37.401816026401816023Florida International University15.UNK5.4414018196533Florida Department of Environmental Protection15.UNK5.4414018196553University of Central Florida15.UNK5.4414018196553University of Central Florida15.UNK8.642610PX01060Florida Fish and Wildlife Conservation Commission15.UNK4.54245000045040Florida Fish and Wildlife Conservation Commission15.UNK6.6024524053069Florida Fish and Wildlife Conservation Commission15.UNK6.6044524053069Florida Fish and Wildlife Conservation Commission15.UNK4.4	091004524027378	Florida State University	15.UNK	15,392
401814J035 Florida Fish and Wildlife Conservation Commission 15.UNK 124,624 4018156034 University of Central Florida 15.UNK 5,241 4018156045 University of West Florida 15.UNK 20,999 4018156068 University of Central Florida 15.UNK 36,420 401816026 University of Central Florida 15.UNK 37 401817J163 Florida Department of Environmental Protection 15.UNK 5,441 401819653 University of Central Florida 15.UNK 5,441 401817J163 Florida Department of Environmental Protection 15.UNK 5,640 CESU H5000070400 University of Central Florida 15.UNK 5,640 E-7-19 Florida Fish and Wildlife Conservation Commission 15.UNK 18,244 F-66-20 Florida Fish and Wildlife Conservation Commission 15.UNK 4,542 H5000045040 Florida A & M University 15.UNK 4,542 H5000050400 University of Central Florida 15.UNK 46,504 H524053069 Florida State University 15.UNK 6,504 <td>2339129 bullet proof</td> <td>Florida Fish and Wildlife Conservation Commission</td> <td>15.UNK</td> <td></td>	2339129 bullet proof	Florida Fish and Wildlife Conservation Commission	15.UNK	
401815G034University of Central Florida15.UNK5.241401815G045University of West Florida15.UNK20,999401815G068University of Central Florida15.UNK36,420401816G026University of Central Florida15.UNK37401816J093Florida International University15.UNK114,401401817J163Florida Department of Environmental Protection15.UNK5,441401819G553University of Central Florida15.UNK5,441401819G553University of Central Florida15.UNK5,4416E-7-19Florida Fish and Wildlife Conservation Commission15.UNK18,244F-66-20Florida Fish and Wildlife Conservation Commission15.UNK324,960G10PX01068University of Central Florida15.UNK4,542H5000070400University of Central Florida15.UNK602H524053069Florida Fish and Wildlife Conservation Commission15.UNK8,272H5890060192Florida State University15.UNK6,504L1-1Florida Fish and Wildlife Conservation Commission15.UNK44,970L2-1Florida Fish and Wildlife Conservation Commission15.UNK <td>401814G128</td> <td>Florida Fish and Wildlife Conservation Commission</td> <td>15.UNK</td> <td>14,660</td>	401814G128	Florida Fish and Wildlife Conservation Commission	15.UNK	14,660
401815G034 University of Central Florida 15.UNK 5,241 401815G045 University of West Florida 15.UNK 20,999 401815G068 University of Central Florida 15.UNK 36,420 401816G026 University of Central Florida 15.UNK 37 401816J093 Florida International University 15.UNK 114,401 401817J163 Florida Department of Environmental Protection 15.UNK 5,441 401819G553 University of Central Florida 15.UNK 7,988 CESU H5000070400 University of Central Florida 15.UNK 5,441 47.66-20 Florida Fish and Wildlife Conservation Commission 15.UNK 18,244 F-66-20 Florida A & M University 15.UNK 4,542 H5000070400 University of Central Florida 15.UNK 4,542 H5000070400 University of Central Florida 15.UNK 4,542 H5000070400 University of Central Florida 15.UNK 6,668 H520005069 Florida State University 15.UNK 8,672 H580060192	401814J035	Florida Fish and Wildlife Conservation Commission		
401815G045 University of West Florida 15.UNK 20,999 401815G068 University of Central Florida 15.UNK 36,420 401816G026 University of Central Florida 15.UNK 37 401816J093 Florida International University 15.UNK 114,401 401819G553 University of Central Florida 15.UNK 7,988 CESU H5000070400 University of Central Florida 15.UNK 7,988 CESU H5000070400 University of Central Florida 15.UNK 8,244 F-66-20 Florida Fish and Wildlife Conservation Commission 15.UNK 18,244 F-66-20 Florida A & M University of Central Florida 15.UNK 4,542 H5000045040 Florida A & M University of Central Florida 15.UNK 4,542 H5000070400 University of Central Florida 15.UNK 4,542 H5000070400 University of Central Florida 15.UNK 8,272 H5890060192 Florida Fish and Wildlife Conservation Commission 15.UNK 6,504 L1-1 Florida Fish and Wildlife Conservation Commission 15.UNK <	401815G034	University of Central Florida	15.UNK	5,241
401815G068University of Central Florida15.UNK36,420401816G026University of Central Florida15.UNK37401816J093Florida International University15.UNK114,401401817J163Florida Department of Environmental Protection15.UNK5,441401819G553University of Central Florida15.UNK5,640E-7-19Florida Fish and Wildlife Conservation Commission15.UNK18,244F-66-20Florida Fish and Wildlife Conservation Commission15.UNK324,960G10PX01068University of Central Florida15.UNK4,542H5000045040Florida A & M University15.UNK26,688H5000045040University of Central Florida15.UNK602H5284053069Florida A & M University15.UNK8,272H5890060192Florida Fish and Wildlife Conservation Commission15.UNK44,970H2-1Florida Fish and Wildlife Conservation Commission15.UNK6,504H1-1Florida A & M University15.UNK8,272H5890060192Florida Fish and Wildlife Conservation Commission15.UNK44,970H2-1Florida Fish and Wildlife Conservation Commission15.UNK44,970H2-1Florida Fish and Wildlife Conservation Commission15.UNK9,693Total - U. S. Department of the Interior\$1,412,339\$1,412,339University of Florida16.UNK35,28100065142University of Florida16.UNK35,281		•	15.UNK	
401816G026University of Central Florida15.UNK37401816J093Florida International University15.UNK114,401401817J163Florida Department of Environmental Protection15.UNK5,441401819G553University of Central Florida15.UNK5,640E-7.19Florida Fish and Wildlife Conservation Commission15.UNK8,244F-66-20Florida Fish and Wildlife Conservation Commission15.UNK324,960G10PX01068University of Central Florida15.UNK4,542H5000045040Florida A & M University15.UNK26,688H500045040Gottaral Florida A & M University15.UNK8,272H5890060192Florida Fish and Wildlife Conservation Commission15.UNK8,272H5890060192Florida Fish and Wildlife Conservation Commission15.UNK8,272H5890060192Florida Fish and Wildlife Conservation Commission15.UNK44,970I-2-1Florida Fish and Wildlife Conservation Commission15.UNK44,970I-2-1Florida Fish and Wildlife Conservation Commission15.UNK8,972H5890060192Florida Fish and Wildlife Conservation Commission15.UNK44,970I-2-1Florida Fish and Wildlife Conservation Commission15.UNK9,693Total - U. S. Department of the Interior\$1,412,339\$1,412,339University of Florida State University15.UNK9,693O0065142University of Florida16.UNK35,281	401815G068	University of Central Florida		
401816J093Florida International University15.UNK114,401401817J163Florida Department of Environmental Protection15.UNK5,441401819G553University of Central Florida15.UNK7,988CESU H5000070400University of Central Florida15.UNK5,640E-7-19Florida Fish and Wildlife Conservation Commission15.UNK18,244F-66-20Florida Fish and Wildlife Conservation Commission15.UNK324,960G10PX01068University of Central Florida15.UNK26,688H5000070400University of Central Florida15.UNK26,688H5000070400University of Central Florida15.UNK26,688H5000070400University of Central Florida15.UNK602H5284053069Florida A & M University15.UNK6,504L1-1Florida Fish and Wildlife Conservation Commission15.UNK4,4970L2-1Florida Fish and Wildlife Conservation Commission15.UNK4,963Total - U. S. Department of the Interior\$1,412,339\$1,412,339 U. S. Department of the Interior University of Florida16.UNK35,281		•		
401817J163Florida Department of Environmental Protection15.UNK5,441401819G553University of Central Florida15.UNK7,988CESU H5000070400University of Central Florida15.UNK5,640E-7-19Florida Fish and Wildlife Conservation Commission15.UNK18,244F-66-20Florida Fish and Wildlife Conservation Commission15.UNK324,960G10PX01068University of Central Florida15.UNK4,542H5000070400University of Central Florida15.UNK26,688H5000070400University of Central Florida15.UNK602H5284053069Florida State University15.UNK602H5890060192Florida Fish and Wildlife Conservation Commission15.UNK6,504I-1Florida Fish and Wildlife Conservation Commission15.UNK44,970I-2.1Florida Fish and Wildlife Conservation Commission15.UNK44,970I-2.1Florida Fish and Wildlife Conservation Commission15.UNK40,647L09PX00906Florida Fish and Wildlife Conservation Commission15.UNK9,693Total - U. S. Department of the Interior\$1,412,339\$1,412,339U. S. Department of Justice00065142University of Florida16.UNK35,281				
401819G553University of Central Florida15.UNK7,988CESU H5000070400University of Central Florida15.UNK5,640E-7-19Florida Fish and Wildlife Conservation Commission15.UNK18,244F-66-20Florida Fish and Wildlife Conservation Commission15.UNK324,960G10PX01068University of Central Florida15.UNK4,542H5000045040Florida A & M University15.UNK26,688H5000070400University of Central Florida15.UNK602H5284053069Florida State University15.UNK8,272H5890060192Florida Fish and Wildlife Conservation Commission15.UNK6,504I-1Florida Fish and Wildlife Conservation Commission15.UNK6,504I-2.1Florida Fish and Wildlife Conservation Commission15.UNK44,970I-2.1Florida Fish and Wildlife Conservation Commission15.UNK9,693Total - U. S. Department of the Interior\$1,412,339\$1,412,339U. S. Department of JusticeUniversity of Florida16.UNK35,281		-		
CESU H5000070400University of Central Florida15.UNK5,640E-7-19Florida Fish and Wildlife Conservation Commission15.UNK18,244F-66-20Florida Fish and Wildlife Conservation Commission15.UNK324,960G10PX01068University of Central Florida15.UNK4,542H5000045040Florida A & M University15.UNK26,688H5000070400University of Central Florida15.UNK602H5284053069Florida State University15.UNK8,272H5890060192Florida Fish and Wildlife Conservation Commission15.UNK6,504I-1-1Florida Fish and Wildlife Conservation Commission15.UNK44,970I-2-1Florida Fish and Wildlife Conservation Commission15.UNK44,970I-2-1Florida Fish and Wildlife Conservation Commission15.UNK9,693Total - U. S. Department of the Interior\$1,412,339\$1,412,339U. S. Department of Justice00065142University of Florida16.UNK35,281				
E-7-19Florida Fish and Wildlife Conservation Commission15.UNK18,244F-66-20Florida Fish and Wildlife Conservation Commission15.UNK324,960G10PX01068University of Central Florida15.UNK4,542H5000045040Florida A & M University15.UNK26,688H5000070400University of Central Florida15.UNK602H5284053069Florida State University15.UNK8,272H5890060192Florida Fish and Wildlife Conservation Commission15.UNK6,504I-1-1Florida Fish and Wildlife Conservation Commission15.UNK44,970I-2-1Florida Fish and Wildlife Conservation Commission15.UNK9,693Total - U. S. Department of the Interior\$1,412,339\$1,412,339U. S. Department of Justice00065142University of Florida16.UNK35,281		•		
F-66-20 Florida Fish and Wildlife Conservation Commission 15.UNK 324,960 G10PX01068 University of Central Florida 15.UNK 4,542 H5000045040 Florida A & M University 15.UNK 26,688 H5000070400 University of Central Florida 15.UNK 26,688 H5000070400 University of Central Florida 15.UNK 602 H5284053069 Florida State University 15.UNK 8,272 H5890060192 Florida Fish and Wildlife Conservation Commission 15.UNK 6,504 I-1-1 Florida Fish and Wildlife Conservation Commission 15.UNK 44,970 I-2-1 Florida Fish and Wildlife Conservation Commission 15.UNK 44,970 L09PX00906 Florida State University 15.UNK 9,693 Total - U. S. Department of the Interior \$1,412,339 \$1,412,339 U. S. Department of Justice University of Florida 16.UNK 35,281		•		
G10PX01068 University of Central Florida 15.UNK 4,542 H5000045040 Florida A & M University 15.UNK 26,688 H5000070400 University of Central Florida 15.UNK 602 H5284053069 Florida State University 15.UNK 8,272 H5890060192 Florida State University 15.UNK 6,504 I-1-1 Florida Fish and Wildlife Conservation Commission 15.UNK 44,970 I-2-1 Florida Fish and Wildlife Conservation Commission 15.UNK 9,693 Total - U. S. Department of the Interior \$1,412,339 \$1,412,339 U.S. Department of Justice 00065142 University of Florida 16.UNK 35,281				
H500045040 Florida A & M University 15.UNK 26,688 H5000070400 University of Central Florida 15.UNK 602 H5284053069 Florida State University 15.UNK 8,272 H5890060192 Florida State University 15.UNK 6,504 I-1-1 Florida Fish and Wildlife Conservation Commission 15.UNK 44,970 I-2-1 Florida Fish and Wildlife Conservation Commission 15.UNK 9,693 Total - U. S. Department of the Interior \$1,412,339 \$1,412,339 U.S. Department of Justice 00065142 University of Florida 16.UNK 35,281				,
H5000070400 University of Central Florida 15.UNK 602 H5284053069 Florida State University 15.UNK 8,272 H5890060192 Florida State University 15.UNK 6,504 I-1-1 Florida Fish and Wildlife Conservation Commission 15.UNK 44,970 I-2-1 Florida Fish and Wildlife Conservation Commission 15.UNK 130,647 L09PX00906 Florida State University 15.UNK 9,693 Total - U. S. Department of the Interior \$1,412,339 \$1,412,339 U. S. Department of Justice University of Florida 16.UNK 35,281		-		
H5284053069 Florida State University 15.UNK 8,272 H5890060192 Florida State University 15.UNK 6,504 I-1-1 Florida Fish and Wildlife Conservation Commission 15.UNK 44,970 I-2-1 Florida Fish and Wildlife Conservation Commission 15.UNK 130,647 L09PX00906 Florida State University 15.UNK 9,693 Total - U. S. Department of the Interior \$1,412,339 \$1,412,339 U. S. Department of Justice University of Florida 16.UNK 35,281				
H5890060192 Florida State University 15.UNK 6,504 I-1-1 Florida Fish and Wildlife Conservation Commission 15.UNK 44,970 I-2-1 Florida Fish and Wildlife Conservation Commission 15.UNK 130,647 L09PX00906 Florida State University 15.UNK 9,693 Total - U. S. Department of the Interior \$1,412,339 \$1,412,339 U. S. Department of Justice University of Florida 16.UNK 35,281		•		
I-1-1Florida Fish and Wildlife Conservation Commission15.UNK44,970I-2-1Florida Fish and Wildlife Conservation Commission15.UNK130,647L09PX00906Florida State University15.UNK9,693Total - U. S. Department of the Interior\$1,412,339\$1,412,339U. S. Department of Justice00065142University of Florida16.UNK35,281		5		
I-2-1 Florida Fish and Wildlife Conservation Commission 15.UNK 130,647 L09PX00906 Florida State University 15.UNK 9,693 Total - U. S. Department of the Interior \$1,412,339 \$1,412,339 U. S. Department of Justice University of Florida 16.UNK 35,281				
L09PX00906 Florida State University 15.UNK 9,693 Total - U. S. Department of the Interior \$1,412,339 \$1,412,339 U. S. Department of Justice University of Florida 16.UNK 35,281				
Total - U. S. Department of the Interior \$1,412,339 U. S. Department of Justice 00065142 University of Florida 16.UNK 35,281				
U. S. Department of Justice		i ionda State University	IJ.UNIX	·
	U. S. Department of Justice			
	00065142	University of Florida	16 UNK	35 281
		-		

FEDERAL AWARDING AGENCY /

FEDERAL AWARDING AGENCY / AWARD NUMBER	ADMINISTERING AGENCY	CFDA NUMBER	2009-2010 EXPENDITURES
09-TAM-499-AFAA	Florida Department of Law Enforcement	16.UNK	10,605
09-TAM-515-ATF	Florida Department of Law Enforcement	16.UNK	1,700
16.744cfda#, 2006-PG-BX-0038	Florida Department of Law Enforcement	16.UNK	3,252
16.744cfda#, 2006-PG-BX-0085	Florida Department of Law Enforcement	16.UNK	65,630
16.744cfda#, 2006-PG-BX-0100	Florida Department of Law Enforcement	16.UNK	1,123,549
16.744cfda#, 2007-PG-BX-0004	Florida Department of Law Enforcement	16.UNK	8,893
16.744cfda#, 2007-PG-BX-0010	Florida Department of Law Enforcement	16.UNK	197,283
2006-F1161-FL-RE	Florida Department of Corrections	16.UNK	72,984
2007-RE-CX-0024	Florida Department of Corrections	16.UNK	154,102
5091106302	University of Central Florida	16.UNK	71,372
FC/FLM/0842	Florida Department of Law Enforcement	16.UNK	106
FC/FLN/0242	Florida Department of Law Enforcement	16.UNK	7,231
FC/FLN-0260	Florida Department of Law Enforcement	16.UNK	517
FC/FLS/1431	Florida Department of Law Enforcement	16.UNK	869
FC/FLS/1622	Florida Department of Law Enforcement	16.UNK	3,271
FC/FLS/1672	Florida Department of Law Enforcement	16.UNK	302
FC/FLS/1690	Florida Department of Law Enforcement	16.UNK	3,491
FC/FLS/1720	Florida Department of Law Enforcement	16.UNK	2,248
FC/FLS/1722	Florida Department of Law Enforcement	16.UNK	4,337
MOU	Florida Department of Law Enforcement	16.UNK	88,732
Total - U. S. Department of Justice			\$1,859,768
U. S. Department of Labor			
#09WIA11	Indian River State College	17.UNK	5,834
00076617	University of Florida	17.UNK	60,601
00076618	University of Florida	17.UNK	43,498
00082901	University of Florida	17.UNK	49,520
00082946	University of Florida	17.UNK	136,033
09-1319A	University of South Florida	17.UNK	45,466
09WIA10	University of South Florida	17.UNK	14,506
10-GCCC-WTC-WIA	Gulf Coast Community College	17.UNK	47,193
186000524027597	Florida State University	17.UNK	4,941
186000524027878	Florida State University	17.UNK	15,554
220708	Chipola College	17.UNK	41,609
220709	Gulf Coast Community College	17.UNK	4,193
673-D07076	University of South Florida	17.UNK	4,672
BW-09-045-006	Brevard Community College	17.UNK	57,390
CFS07012009	Santa Fe College	17.UNK	191,943
M8004	Florida Department of Education	17.UNK	433
S09-008	Palm Beach State College	17.UNK	112,452
UF06115	Florida State College at Jacksonville	17.UNK	37,523
Total - U. S. Department of Labor			\$873,361
U. S. Department of State			
00080938	University of Florida	19.UNK	92,800
00080939	University of Florida	19.UNK	45,584
05132	Florida State University	19.UNK	530,795
HCC-RX2050-899-09-E	Hillsborough Community College	19.UNK	7,065
S-ECAAE-06-CA-022(CS)	Miami Dade College	19.UNK	73,469
S-ECAAS-07-CA-039(CS)	Daytona State College	19.UNK	4,033
S-ECAAS-08-CA-207(SM)	Daytona State College	19.UNK	20,466
S-ECAAS-08-GR-183(JY was CFDA 19.430 Total - U. S. Department of State	University of South Florida	19.UNK	234,111 \$1,008,323
U. S. Department of Transportation			φ1,000,323
03CNEUCF	University of Central Florida	20.UNK	856
20.312	Florida Department of Transportation	20.UNK	33,330
633780	University of Florida	20.UNK	19,906
BDG59	Florida State University	20.UNK	45,522
BDK78	University of Central Florida	20.UNK	132,610
DDEHBC-08-X-00104	Florida A & M University	20.UNK	400
DDEHBC-09-X-001048	Florida A & M University	20.UNK	6,420
DDEHBC-09-X-00104A	Florida A & M University	20.UNK	7,500

FEDERAL AWARDING AGENCY / AWARD NUMBER	ADMINISTERING AGENCY	CFDA NUMBER	2009-2010 EXPENDITURES
DDEHBC-09-X-00104C	Florida A & M University	20.UNK	7,000
DTFH61-10-C-00012	Florida State University	20.UNK	20,311
HR 01-42A	University of Florida	20.UNK	14,406
HR 3-85	University of Florida	20.UNK	87,315
HR 3-87	University of Florida	20.UNK	63,883
MA200903	University of Central Florida	20.UNK	158,637
Total - U. S. Department of Transportation			\$598,096
U. S. Department of the Treasury			
COBRA	University of Central Florida	21.UNK	47,829
Total - U. S. Department of the Treasury			\$47,829
U. S. Equal Employment Opportunity Commission			
EECCN080022	Florida Department of Management Services	30.UNK	431,507
Total - U. S. Equal Employment Opportunity Commission			\$431,507
U. S. General Services Administration			
Title 1, Section 101 and Section 102	Florida Department of State	39.UNK	237,559
Total - U. S. General Services Administration			\$237,559
Library of Congress			
00081440	University of Florida	42.UNK	62,792
5-29915-C2	Florida State University	42.UNK	6,194
COOP AGREEMENT	University of Central Florida	42.UNK	42,572
Total - Library of Congress			\$111,558
National Aeronautics and Space Administration			
00079522	University of Florida	43.UNK	449
081003524027710	Florida State University	43.UNK	23,719
1284244	University of Central Florida	43.UNK	131,523
1284245 1289132	Florida State University	43.UNK	501,041
1309297	University of Central Florida Florida State University	43.UNK 43.UNK	34,671 26,081
1314284	University of Central Florida	43.UNK	80,423
1319154	Florida State University	43.UNK	43,633
1327221	University of Central Florida	43.UNK	47,121
1392415	University of South Florida	43.UNK	5,459
169426	Florida State University	43.UNK	31,159
2009-0747-03	University of South Florida	43.UNK	22,462
2009-2295	University of South Florida	43.UNK	15,671
217000524024685	Florida State University	43.UNK	3,384
3222010	University of South Florida	43.UNK	12,765
ATK-62836	Florida State University	43.UNK	149,343
CSL001	University of South Florida	43.UNK	182,836
DAAD1702C0097	University of Central Florida	43.UNK	419
G-35-C56-G2	Florida State University	43.UNK	84,738
IPA KS50395	University of Central Florida	43.UNK	69,796
NS00395 NNG04GQ75H	University of Central Florida Florida State University	43.UNK 43.UNK	112,196 810
NNG05GK00H	University of North Florida	43.UNK	8,308
NNG05GR54G	Florida State University	43.UNK	3,734
NNG06GF50G	Florida State University	43.UNK	27,913
NNG06GI94G	University of Central Florida	43.UNK	47,446
NNG06GJ38G	Florida State University	43.UNK	16,027
NNJ05HB56G	Florida State University	43.UNK	101,363
NNX07AB82A	Florida State University	43.UNK	65,627
NNX07AB91A	Florida State University	43.UNK	58,500
NNX07AD39G	Florida State University	43.UNK	75,574
NNX07AD63G	Florida State University	43.UNK	142,452
NNX07AE58G9001	University of Central Florida	43.UNK	7,200
NNX07AF81G	Florida State University	43.UNK	115,333
NNX07AI94G	Florida State University	43.UNK	19,970
NNX07AK43H	Florida State University	43.UNK	27,921

FEDERAL AWARDING AGENCY / AWARD NUMBER	ADMINISTERING AGENCY	CFDA NUMBER	2009-2010 EXPENDITURES
NNX07AQ79G	Florida State University	43.UNK	122,233
NNX08AC76A	Florida State University	43.UNK	48,632
NNX08AF37G	Florida State University	43.UNK	5,600
NNX08AH72G	Florida State University	43.UNK	138,741
NNX08AK18H	University of Central Florida	43.UNK	23,487
NNX08AL06G	University of South Florida	43.UNK	33,011
NNX08AZ24H	University of Central Florida	43.UNK	24,640
NNX09AB44G	University of Central Florida	43.UNK	37,065
NNX09AB85G	University of Central Florida	43.UNK	84,557
NNX09AC37G	Florida State University	43.UNK	105,916
NNX09AC43G	Florida State University	43.UNK	107,113
NNX09AC62G	Florida State University	43.UNK	37,936
NNX09AD91G	University of Central Florida	43.UNK	79,004
NNX09AG87G	Florida State University	43.UNK	99,739
NNX09AI78G	Florida State University	43.UNK	25,009
NNX09AJ15H	Florida State University	43.UNK	33,862
NNX09AJ49G	Florida State University	43.UNK	53,399
NNX09AL41H	Florida State University	43.UNK	28,710
NNX09AN84H	Florida State University	43.UNK	24,153
NNX09AR60G	Florida A & M University	43.UNK	73,287
NNX09AT44G	University of Central Florida	43.UNK	56,699
NNX09AT48G	University of South Florida	43.UNK	118,006
NNX09AT50G	University of South Florida	43.UNK	8,332
NNX09AT59G	Florida Fish and Wildlife Conservation Commission	43.UNK	2,655
NNX09AU67G	University of Central Florida	43.UNK	40,600
NNX09AV24G	University of South Florida	43.UNK	7,837
NNX09AV56G	University of South Florida	43.UNK	1,884
NNX10AB18G	University of South Florida	43.UNK	22,364
NNX10AC26A	University of Central Florida	43.UNK	2,766
NNX10AE77G	University of Central Florida	43.UNK	14,421
NNX10AF20G	University of Central Florida	43.UNK	4,514
NNX10AG76G	Florida State University	43.UNK	4,220
Signed Agreement	University of South Florida	43.UNK	8,412
SUB2006-226	University of Central Florida	43.UNK	17,947
UCF01-0000157916	Florida State University	43.UNK	2,646
UCF01-0000178937	Florida State University	43.UNK	20,000
UCFFY04	University of Central Florida	43.UNK	446,309
UCF-FY-04	University of Central Florida	43.UNK	5,000
UCF-FY-04/LINE 48	University of Central Florida	43.UNK	3,616
UCFFY04/Line 58	University of Central Florida	43.UNK	20,618
UCFFY04/Line#18	University of Central Florida	43.UNK 43.UNK	4,799
UFIFAS00072133	University of Central Florida	43.UNK	
UFIFAS00072133	•	43.UNK 43.UNK	45,452
Total - National Aeronautics and Space Administration	University of Central Florida	45.0NK	38,391 \$4,380,649
National Foundation on the Arts and the Humanities			
00041854	University of Florida	45.UNK	7,822
GR_0808_3436_2071	Florida State University	45.UNK	4,406
Total - National Foundation on the Arts and the Humanities			\$12,228
National Science Foundation			
00031639	University of Florida	47.UNK	152,578
00048272	University of Florida	47.UNK	54,520
00051425	University of Florida	47.UNK	130
00066582	University of Florida	47.UNK	41
00074643	University of Florida	47.UNK	1,894
00078765	University of Florida	47.UNK	20,416
00080256	University of Florida	47.UNK	10,206
00082780	University of Florida	47.UNK 47.UNK	34,420
	-		
00082781	University of Florida	47.UNK	6,753
00083954	University of Florida	47.UNK	9,571
00088102	University of Florida	47.UNK	8,981
00088120	University of Florida	47.UNK	20,198

FEDERAL AWARDING AGENCY / ADMINISTERING **CFDA** 2009-2010 AWARD NUMBER NUMBER **EXPENDITURES** AGENCY 166000520028052 Florida State University 47.UNK 629 61-8337-1001 Florida State University 47.UNK 5 75-1086713 University of Florida 47.UNK 20.944 AURA C10337A University of Florida 47.UNK 349,052 C10600N University of Florida 47.UNK 67,826 IPA University of Central Florida 47.UNK 32,206 NSF 47.UNK University of Central Florida 85,715 Total - National Science Foundation \$876,085 **U. S. Small Business Administration** HQ-09-I-0019 59.UNK 298,257 Florida Department of Citrus SBAHQ-06-I-0058 College of Central Florida 59.UNK 167 SBAHQ-08-1-0020 University of West Florida 59.UNK 216,136 SBAHQ-09-I-0003 Florida Atlantic University 59.UNK 92,578 SBAHQ-09-I-0139 University of West Florida 59.UNK 23,440 SBAHQ-09-I-0141 College of Central Florida 59.UNK 35,862 Total - U. S. Small Business Administration \$666,440 **U. S. Department of Veterans Affairs** 1905 Florida State College at Jacksonville 64.UNK 6,686 DL0090, DLPH90 Miami Dade College 64.UNK 1,482,945 VA248-P-1132 University of South Florida 64.UNK 184,280 VA248-P-1326 University of South Florida 64.UNK 257,222 Total - U. S. Department of Veterans Affairs \$1,931,133 **U. S. Environmental Protection Agency** 00069532 University of Florida 66.UNK 17,360 00081557 14,808 University of Florida 66.UNK 00084152 University of Florida 66.UNK 1,306 00084153 University of Florida 66.UNK 46,579 7100036575 University of Florida 66 UNK 36,252 EP-D-06-111 Was CFDA 66.515 University of South Florida 66.UNK 9,754 IB001 was CFDA 66.114 University of South Florida 66.UNK 56,430 NE95402308-0 University of Central Florida 66.UNK 10,552 PEGSUB00010 University of Central Florida 66.UNK 29.733 Purchase Order UCF - 0004 66.UNK 56 555 University of Central Florida SI415RA University of Florida 66.UNK 2,446 Sol-Gel / UF 2009-01 University of Florida 66.UNK 9,855 Total - U. S. Environmental Protection Agency \$291,630 **U.S. Department of Energy** 00003490 University of Florida 81.UNK 17 00005883 University of Florida 81.UNK 165,720 00028407 University of Florida 81.UNK 7 00040907 Florida State University 81.UNK 74,429 00057101 University of Florida 81.UNK 60,603 00058645 University of Florida 81.UNK 121,863 00058646 University of Florida 81.UNK 35,104 00058656 University of Florida 81.UNK 34,686 87,845 00063115 University of Florida 81.UNK 00074387 University of Florida 81.UNK 196,287 00076922 University of Florida 81.UNK 124,592 00082769 Florida State University 81.UNK 36.370 00083728 University of Florida 81.UNK 3,913 00085917 University of Florida 81.UNK 5,494 00088995 University of Florida 81.UNK 3,455 25,607 00094725 Florida State University 81.UNK 00096394 81.UNK 21.382 Florida State University 00096663 Florida State University 81.UNK 9,597 0082742 Florida State University 81.UNK 52,870 084009524027133 Florida State University 81.UNK 23,826

Florida State University

Florida State University

81 UNK

81.UNK

20 233

10,444

09-S-001

0F-33542

EDERAL AWARDING AGENCY / WARD NUMBER	ADMINISTERING AGENCY	CFDA NUMBER	2009-2010 EXPENDITURE
1000925	University of Central Florida	81.UNK	37,987
100173	University of Central Florida	81.UNK	43,121
100817	Florida State University	81.UNK	1
100925	University of Central Florida	81.UNK	3,815
101036	Florida State University	81.UNK	79,045
1013515	University of Florida	81.UNK	27,658
18274	University of Florida	81.UNK	40,684
20080908	Florida State University	81.UNK	534
2009-QUINTELL-001	University of Florida	81.UNK	85,377
210000524021548	Florida State University	81.UNK	47,954
216000524025586	Florida State University	81.UNK	19,201
218000540017212	Florida State University	81.UNK	29
3001062066	Florida State University	81.UNK	18,96
39595	Florida State University	81.UNK	1,132
400006057	Florida State University	81.UNK	11,13
4000057939	University of Florida	81.UNK	82,77
4000058800	Florida State University		
	,	81.UNK	57,73
1000060996 1000062415	Florida State University	81.UNK	195,67
	Florida State University	81.UNK	9,30
000069877	Florida State University	81.UNK	82,25
000073383	University of Central Florida	81.UNK	57,70
000082853	University of Florida	81.UNK	17,71
000088447	Florida State University	81.UNK	15,88
000089561	Florida State University	81.UNK	12,74
10573	Florida State University	81.UNK	45,13
11420	Florida State University	81.UNK	31,23
63193	University of Florida	81.UNK	31,95
70362	Florida State University	81.UNK	48,57
74983	University of Florida	81.UNK	24,42
86525	Florida State University	81.UNK	97,47
589175	Florida State University	81.UNK	315,35
90820	Florida State University	81.UNK	5,37
2267	University of Central Florida	81.UNK	41,31
3471-001-08	Florida State University	81.UNK	59,91
877554	Florida State University	81.UNK	22,42
700147521	University of Florida	81.UNK	3,79
65019	University of Central Florida	81.UNK	20,04
-SC-NICCR-1015	University of Florida	81.UNK	3,38
1977	University of Central Florida	81.UNK	90,62
29202	University of Central Florida	81.UNK	893,31
81506	University of Florida	81.UNK	33,07
85775	University of Central Florida	81.UNK	15,05
129136	University of Florida	81.UNK	,
			23,99
043784 040644	University of Florida	81.UNK	17,38
49641	University of Central Florida	81.UNK	10,00
5398	University of Central Florida	81.UNK	12,46
78219	Florida State University	81.UNK	20,79
87463,0	University of Florida	81.UNK	34,26
95506	University of Central Florida	81.UNK	36,29
F-30421	University of Florida	81.UNK	29,86
568621	University of Florida	81.UNK	5,08
573263	University of Florida	81.UNK	37,22
asic Research Agreement 09242009	University of Central Florida	81.UNK	111,22
EEE0003088	University of Central Florida	81.UNK	6,79
DE-FG02-08ER86370	University of Central Florida	81.UNK	52
E-FG36-04G014281	University of Central Florida	81.UNK	336,18
lo. 156445	University of South Florida	81.UNK	3,33
280196	Florida State University	81.UNK	25,57
PO 1006226	University of Florida	81.UNK	5,28
PO# 868772	University of Central Florida	81.UNK	14,75
20765393/ DOC0847488	University of Florida	81.UNK	40,07
tal - U. S. Department of Energy		01.0111	10,01

FEDERAL AWARDING AGENCY / AWARD NUMBER	ADMINISTERING AGENCY	CFDA NUMBER	2009-2010 EXPENDITURES
U. S. Department of Education			
00007786	University of Florida	84.UNK	22,880
00068994	University of Florida	84.UNK	235,350
00078565	University of Florida	84.UNK	31,935
00078864	University of Florida	84.UNK	9,177
00084203	University of Florida	84.UNK	27,119
00084648	University of Florida	84.UNK	43,405
00084691	University of Florida	84.UNK	31,733
00086278	University of Florida	84.UNK	24,096
004-FL08	Florida State University	84.UNK	87,968
01-FL06	Florida Gulf Coast University	84.UNK	58,771
07036-003-00-UFL-01	University of Florida	84.UNK	663
08-SHOW-0015	Miami Dade College	84.UNK	13,665
164000524026751	Florida State University	84.UNK	25,086
238015712	Florida State University	84.UNK	1,820,000
2702986A9C001	University of Central Florida	84.UNK	3,878
291-11210-1CS01 Was CFDA 84.298	University of South Florida	84.UNK	29,200
291-11211-00001 Was CFDA 84.298	University of South Florida	84.UNK	27,559
291-1220S-0CY01	University of South Florida	84.UNK	15,307
29799	Florida State University	84.UNK	21,002
302000540018816	Florida State University	84.UNK	82,291
376-5920S-0CZA3	-	84.UNK	
	Florida A & M University		89,942
4815920S0C001	University of Central Florida	84.UNK	37,605
4815920S0CZ01	University of Central Florida	84.UNK	52,755
481-5920S-0CZ05	University of Central Florida	84.UNK	8,811
4815920S0CZ70	University of Central Florida	84.UNK	2,574
99-FL05	University of South Florida	84.UNK	101,013
AEG-A-00-05-00007-00	Florida A & M University	84.UNK	32,836
AWARD#T195N070177	Florida Atlantic University	84.UNK	285,439
ED99C990031	Florida Department of Education	84.UNK	161,491
HousingLns	University of Florida	84.UNK	60,000
Memorandum of Agreement	Florida Department of Education	84.UNK	214,413
P176A020010	Florida Department of Education	84.UNK	11,843
P339Z000006	University of South Florida	84.UNK	102,149
P342A010028	University of South Florida	84.UNK	3,205
S298A070010	Florida Department of Education	84.UNK	8,513
T195N070102-09	Miami Dade College	84.UNK	268,458
V353A050015	Polk State College	84.UNK	114,690
Total - U. S. Department of Education			\$4,166,822
Scholarship Foundation			
00068505 Total - Scholarship Foundation	University of Florida	85.UNK	21 \$21
U. S. Department of Health and Human Services			φ21
*		00 110 11/	005
00001903	University of Florida	93.UNK	385
00002329	University of Florida	93.UNK	141,902
00002823	University of Florida	93.UNK	1,981
00004839	University of Florida	93.UNK	590,962
00005246	University of Florida	93.UNK	55
0001032	University of Florida	93.UNK	61,816
0001190	University of Florida	93.UNK	8,078
00016423	University of Florida	93.UNK	3,894
00017082	University of Florida	93.UNK	150
00017096	University of Florida	93.UNK	688
00017098	University of Florida	93.UNK	419
00018145	University of Florida	93.UNK	232,719
00021145	University of Florida	93.UNK	445,362
	University of Florida	93.UNK	22,943
00021149	ennerely en rienaa		
00021149 00021150	University of Florida	93.UNK	1,910
	-	93.UNK 93.UNK	1,910 3,030

FEDERAL AWARDING AGENCY / AWARD NUMBER	ADMINISTERING AGENCY	CFDA NUMBER	2009-2010 EXPENDITURES
00021153	University of Florida	93.UNK	2,926
00021154	University of Florida	93.UNK	578
00021155	University of Florida	93.UNK	14,833
00021156	University of Florida	93.UNK	1,000
00021157	University of Florida	93.UNK	15,005
00021161	University of Florida	93.UNK	5,459
00021199	University of Florida	93.UNK	4,720
00023476	University of Florida	93.UNK	562
00034092	University of Florida	93.UNK	3,234
00042258	University of Florida	93.UNK	9,615
00042890	University of Florida	93.UNK	13,773
00042901	University of Florida	93.UNK	74,221
00049055	University of Florida	93.UNK	56,535
00049064	University of Florida	93.UNK	68,041
00049327	University of Florida	93.UNK	8,645
00049411	University of Florida	93.UNK	399
00049485	University of Florida	93.UNK	85
00050583	University of Florida	93.UNK	30,477
00050588	University of Florida	93.UNK	865
00050844		93.UNK	31
	University of Florida		
00052070	University of Florida	93.UNK	330,544
00052101	University of Florida	93.UNK	8,201
00052299	University of Florida	93.UNK	305,183
00052480	University of Florida	93.UNK	10
00052636	University of Florida	93.UNK	14
00054093	University of Florida	93.UNK	1,294
00054262	University of Florida	93.UNK	18,641
00054555	University of Florida	93.UNK	3,925
00054638	University of Florida	93.UNK	4,753
00054641	University of Florida	93.UNK	5,286
00054642	University of Florida	93.UNK	3,615
00055290	University of Florida	93.UNK	644
00055544	University of Florida	93.UNK	16
00055770	University of Florida	93.UNK	63
00056100	University of Florida	93.UNK	41
00056320	University of Florida	93.UNK	81,007
00056345	University of Florida	93.UNK	206,914
00056952	University of Florida	93.UNK	449,933
00057605	University of Florida	93.UNK	50,780
00057715	University of Florida	93.UNK	261,534
00057841	University of Florida	93.UNK	142,890
00057842	University of Florida	93.UNK	16,485
00057941	University of Florida	93.UNK	2,164
00058001	University of Florida	93.UNK	362
00058147	University of Florida	93.UNK	1,207
00058175	University of Florida	93.UNK	13,151
00058198	-		
	University of Florida	93.UNK	67
00058963	University of Florida	93.UNK	2,385
00059378	University of Florida	93.UNK	11,613
00059751	University of Florida	93.UNK	1,629
00059830	University of Florida	93.UNK	392
00060421	University of Florida	93.UNK	204,840
00060422	University of Florida	93.UNK	5,341
00060934	University of Florida	93.UNK	245,221
00060935	University of Florida	93.UNK	16,029
00061107	University of Florida	93.UNK	116
00061479	University of Florida	93.UNK	300
00061727	University of Florida	93.UNK	94
00062384	University of Florida	93.UNK	8,321
00063077	University of Florida	93.UNK	96,550
00063386	University of Florida	93.UNK	984
	University of Florida	93.UNK	1,943
00063987	Ullive site of Florida		1.94.5

EDERAL AWARDING AGENCY / AWARD NUMBER	ADMINISTERING AGENCY	CFDA NUMBER	2009-2010 EXPENDITURES
00064745	University of Florida	93.UNK	8
00066544	University of Florida	93.UNK	192,546
00066874	University of Florida	93.UNK	275,109
00066950	University of Florida	93.UNK	14,167
00067423	University of Florida	93.UNK	251
00067452	University of Florida	93.UNK	1,161
00067521	University of Florida	93.UNK	57,063
00067548	University of Florida	93.UNK	2,968
00068514	University of Florida	93.UNK	162,647
00068927	University of Florida	93.UNK	91,868
00069075	University of Florida	93.UNK	907
00070522	University of Florida	93.UNK	8,939
00070982	University of Florida	93.UNK	21,074
00070983	University of Florida	93.UNK	4,434
00070984	University of Florida	93.UNK	2,179
00070985 00072377	University of Florida	93.UNK 93.UNK	1,117
00073066	University of Florida University of Florida	93.UNK 93.UNK	7,845 100,356
00073067	University of Florida	93.UNK 93.UNK	209,770
00073133	University of Florida	93.UNK	2,700
00073554	University of Florida	93.UNK	70,631
00074345	University of Florida	93.UNK	17,081
00074621	University of Florida	93.UNK	236,866
00075416	University of Florida	93.UNK	282,482
00075433	University of Florida	93.UNK	486
00075694	University of Florida	93.UNK	9,717
00075881	University of Florida	93.UNK	2,204
00075958	University of Florida	93.UNK	63,233
00076177	University of Florida	93.UNK	175
00078360	University of Florida	93.UNK	76,971
00078362	University of Florida	93.UNK	4,165
00078535	University of Florida	93.UNK	25,080
00078788	University of Florida	93.UNK	89,572
00079202	University of Florida	93.UNK	23
00079659	University of Florida	93.UNK	5,696
00079920	University of Florida	93.UNK	71,354
00080787	University of Florida	93.UNK	66,803
00081047	University of Florida	93.UNK	61,815
00081879	University of Florida	93.UNK	24,338
00081899	University of Florida	93.UNK	179,943
00081972	University of Florida	93.UNK	161,965
00082246	University of Florida	93.UNK	191,459
00082285	University of Florida	93.UNK	228,328
00082964	University of Florida	93.UNK	206,875
00083725	University of Florida	93.UNK	38,410
00084268	University of Florida	93.UNK	16,948
00084321	University of Florida	93.UNK	2,905
00085569	University of Florida	93.UNK	74,314
00086031	University of Florida	93.UNK	87,236
06-0959S	University of Florida	93.UNK	19,622
09-0472Z06	University of Florida	93.UNK	8,809
09-1668-11520-FA72	University of Florida	93.UNK	31,487
09IPA907597	University of North Florida	93.UNK	9,521
1 KD1 TI12834-02 was CFDA 93.230 10-0673Z06	University of South Florida	93.UNK	520 21.063
10-1767	University of Florida	93.UNK 93.UNK	21,063 8,795
	University of Florida		652
159000524025648 17644	Florida State University	93.UNK 93.UNK	43,246
17644 19069	University of Florida		
19730	University of Florida University of Florida	93.UNK 93.UNK	118,782 6 944
19730 1R15EY017995-01A1	•		6,944 35 139
1R15E1017995-01A1 1R15HL093710-01A1	Florida Atlantic University Florida A & M University	93.UNK 93.UNK	35,139 101,889
1R15NS066339-01	Florida Atlantic University	93.UNK 93.UNK	95,043

FEDERAL AWARDING AGENCY / AWARD NUMBER	ADMINISTERING AGENCY	CFDA NUMBER	2009-2010 EXPENDITURES
1U01TS000108-01	Florida A & M University	93.UNK	29,855
2000483324	University of Florida	93.UNK	820
215029	University of Florida	93.UNK	46,032
23301-2-CCLS20127A	University of Florida	93.UNK	278,507
3000335217	University of Florida	93.UNK	10,026
300819401-01	University of Florida	93.UNK	26,520
31569/33943/37368	University of Florida	93.UNK	1,600
4000519672	University of Florida	93.UNK	583
591210485	Miami Dade College	93.UNK	268,590
7P41GM07957-04	Florida Atlantic University	93.UNK	250,363
8403-23589-1	University of Florida	93.UNK	24,492
8530-5038	University of Florida	93.UNK	871,055
A074BD	Florida State University	93.UNK	518
BBT-02 & BBT-03	University of Florida	93.UNK	43,584
CA2008-09	Florida A & M University	93.UNK	11,128
CALGB100104	University of Florida	93.UNK	5,480
CDC-UF-TASK 134 1109	University of Florida	93.UNK	36,176
CFDA 93.230	Florida Department of Children and Family Services	93.UNK	20,030
Cont# 58200236 was CFDA 93.230	University of South Florida	93.UNK	3,550
DSR0004 Was CFDA 93.206	University of South Florida	93.UNK	9,007
E2902	University of Florida	93.UNK	225
EH06-201-S16	University of North Florida	93.UNK	191,122
F31DA027300	Florida State University	93.UNK	27,915
FY04.121.004	University of Florida	93.UNK	4,774
FY09.339.001	Florida State University	93.UNK	100
GC11729.131113	Florida State University	93.UNK	18,617
HHSN253200800022C	University of South Florida	93.UNK	378,627
HHSN267200700014C	University of South Florida	93.UNK	10,871,793
HHSN267200800019C	University of South Florida	93.UNK	28,361,634
HHSN276200800478P	Florida A & M University	93.UNK	2,386
K99DK078779	Florida State University	93.UNK	8,782
LJ818	Florida International University	93.UNK	845,349
MZ601333	Florida A & M University	93.UNK	4,972
NNX09AV37G	Florida A & M University	93.UNK	137,741
NS 2006-091	University of Florida	93.UNK	11
PACT1	University of Florida	93.UNK	124
PO300819701-01	University of Florida	93.UNK	73,894
PSAUFLRM00	University of Florida	93.UNK	2,027
R43AG028218	University of Florida	93.UNK	8,304
SAMHSACONT07-02 Was CFDA 93.230	University of South Florida	93.UNK	22,405
W507982	University of Florida	93.UNK	83
Total - U. S. Department of Health and Human Services			\$51,444,821
U. S. Corporation for National and Community Service	e Florida Executive Office of the Governor		600.425
63100085/63100084 Total - U. S. Corporation for National and Community Servi		94.UNK	609,435 \$609,435
U. S. Department of Homeland Security			
00056106	University of Florida	97.UNK	1,616
00081516	University of Florida	97.UNK	1,195
00082856	University of Florida	97.UNK	14,227
08-073	University of Central Florida	97.UNK	119,468
2005-GT-T5-K011	Florida State University	97.UNK	707,381
2008-TH-T8-K006	University of North Florida	97.UNK	39,292
A01359	Florida State University	97.UNK	1,356
A0B97B	Florida State University	97.UNK	5,500
DEAC0506OR23100	Florida A & M University	97.UNK	28,139
DHS-FSU-SUB-08-1	Florida State University	97.UNK	139
EMA-2007-PC-0002	Gulf Coast Community College	97.UNK	14,063
MOU	Florida Department of Law Enforcement	97.UNK	22,760
Total - U. S. Department of Homeland Security			

U. S. Agency for International Development

FEDERAL AWARDING AGENCY / AWARD NUMBER	ADMINISTERING AGENCY	CFDA NUMBER	2009-2010 EXPENDITURES
00077173	University of Florida	98.UNK	277,671
00078383	University of Florida	98.UNK	103,331
HCC-RX2050-852-08-C	Hillsborough Community College	98.UNK	287,787
Total - U. S. Agency for International Development			\$668,789
Other Federal Grants			
00053754	University of Florida	99.UNK	82
00065081	University of Florida	99.UNK	1,774
00081203	University of Florida	99.UNK	91,656
00081283	University of Florida	99.UNK	24,310
00081284	University of Florida	99.UNK	10,532
055000524027940	Florida State University	99.UNK	3,739
056000524027944	Florida State University	99.UNK	3,309
075000520027086	Florida State University	99.UNK	23,275
157462	Brevard Community College	99.UNK	42,197
2008-0657212-000	Florida A & M University	99.UNK	20,000
FCCJ-RX2050-852-07-B	Florida State College at Jacksonville	99.UNK	7,363
FSCJ-RX2050-705-09-B	Florida State College at Jacksonville	99.UNK	242,916
M26-063	University of Florida	99.UNK	3,289
Z600929	University of Florida	99.UNK	12,392
Total - Other Federal Grants			\$486,834
Total Other Federal Awards			\$120,473,451

NOTE 7 - RESEARCH AND DEVELOPMENT

In accordance with OMB Circular A-133, Section .310(b)(1), the following further identifies in detail the expenditures relating to direct and indirect Federal awards that involve Research and Development. These amounts are included in the Schedule of Expenditures of Federal Awards under the Research and Development cluster.

FEDERAL AWARDING AGENCY / AWARD NUMBER	ADMINISTERING AGENCY	CFDA NUMBER	2009-2010 EXPENDITURES
U. S. Department of Agriculture			
00053416	University of Florida	10.001	44,635
00057710	University of Florida	10.001	86,074
00058029	University of Florida	10.001	52,156
00061894	University of Florida	10.001	1,069
00064136	University of Florida	10.001	46,732
00068932	University of Florida	10.001	42,923
00068983	University of Florida	10.001	8,672
00069841	University of Florida	10.001	51,109
00070115	University of Florida	10.001	6,147
00070293	University of Florida	10.001	35,503
00070417	University of Florida	10.001	151
00071086	University of Florida	10.001	26,652
00072820	University of Florida	10.001	5,520
00073251	University of Florida	10.001	31,646
00073452	University of Florida	10.001	8,112
00073503	University of Florida	10.001	43,208
00074299	University of Florida	10.001	116,995
00075388	University of Florida	10.001	49,289
00076727	University of Florida	10.001	4,470
00076779	University of Florida	10.001	92,789
00076843	University of Florida	10.001	52,664
00076939	University of Florida	10.001	78,362
00077282	University of Florida	10.001	20,702
00080493	University of Florida	10.001	1,457
00081549	University of Florida	10.001	13,949
00082218	University of Florida	10.001	136,922
00082496	University of Florida	10.001	1,232
00082648	University of Florida	10.001	14,405
00082880	University of Florida	10.001	116,544
00083019	University of Florida	10.001	19,526
00083284	University of Florida	10.001	62,807
00084061	University of Florida	10.001	30,219
00087644	University of Florida	10.001	1,273
08-41510-08905	Florida A & M University	10.001	39,021
2005-38814-16434	Florida A & M University	10.001	15,612
2009-0069-01	University of Florida	10.001	6,524
38820-18564-07	Florida A & M University	10.001	61,446
58-3148-7-095	Florida A & M University	10.001	4,546
5836117610	University of Central Florida	10.001	324,076
58-6225-8-027	Florida Atlantic University	10.001	577,969
58-6615-6-213	Florida A & M University	10.001	117,553
61-4684F	University of Florida	10.001	5,000
00074750	University of Florida	10.025	2
00075632	University of Florida	10.025	7,230
00077175	University of Florida	10.025	4,880
00077202	University of Florida	10.025	18,863
00079619	University of Florida	10.025	19,981
00082266	University of Florida	10.025	29,036
00082322	University of Florida	10.025	133,440
00082580	University of Florida	10.025	40,848
00082811	University of Florida	10.025	12,139
00083438	University of Florida	10.025	29,252
00083720	University of Florida	10.025	29,699
00084527	University of Florida	10.025	3,468
00084830	University of Florida	10.025	18,339
06-8100 0755-CA	Florida A & M University	10.025	148
07-8100 0755-CA	Florida A & M University	10.025	80
0796120637GR	Florida A & M University	10.025	45
0881000755CA	Florida A & M University	10.025	56,038
08-9612-0637CA	Florida A & M University	10.025	12,490
09-8100-0755-CA	Florida A & M University	10.025	131,145
09-9612-0637CA	Florida A & M University	10.025	52,712
00080111	University of Florida	10.170	34,002
00081385	University of Florida	10.170	12,532
00084673	University of Florida	10.170	121,541
00084773	University of Florida	10.170	33,255
00086171	University of Florida	10.170	21,637

FEDERAL AWARDING AGENCY / AWARD NUMBER	ADMINISTERING AGENCY	CFDA NUMBER	2009-2010 EXPENDITURES
00086299	University of Florida	10.170	322
00086301	University of Florida	10.170	669
00086302	University of Florida	10.170	18,699
00086609	University of Florida	10.170	38,190
2009 12876-01	University of Florida	10.170	5,490
S-000400	University of Florida	10.170	15,312
00038339	University of Florida	10.200	531
00050721	University of Florida	10.200	320
00061548	University of Florida	10.200	20,820
00062169	University of Florida	10.200	3,160
00062205	University of Florida	10.200	17,563
00062472	University of Florida	10.200	6,705
00062506	University of Florida	10.200	28,698
00062616	University of Florida	10.200	9,509
00062757	University of Florida	10.200	59,947
00063098	University of Florida	10.200	8,122
00063221	University of Florida	10.200	4,603
00063309	University of Florida	10.200	13,303
00063554	University of Florida	10.200	19,081
00063647	University of Florida	10.200	20,845
00063925	University of Florida	10.200	22,205
00064057	University of Florida	10.200	18,877
			,
00064092	University of Florida	10.200	64,171
00064096	University of Florida	10.200	40,071
00064111	University of Florida	10.200	18,970
00064123	University of Florida	10.200	9,296
00064237	University of Florida	10.200	3,745
00064320	University of Florida	10.200	13,800
00064342	University of Florida	10.200	21,373
00064623	University of Florida	10.200	41
00064995	Florida Atlantic University	10.200	544
00065578	University of Florida	10.200	26,495
00065931	University of Florida	10.200	16,370
00066036	University of Florida	10.200	4,862
00068613	University of Florida	10.200	4,558
00068769	University of Florida	10.200	4,753
00072522	University of Florida	10.200	16,715
00072525	University of Florida	10.200	12,677
00072527	University of Florida	10.200	559
00073118	University of Florida	10.200	40
00073402	University of Florida	10.200	3,026
00073403	University of Florida	10.200	9
00073404	University of Florida	10.200	9,719
00073407	University of Florida	10.200	30,827
00073560	University of Florida	10.200	385,106
00073708	University of Florida	10.200	29,030
00074867	University of Florida	10.200	52,856
00074914	University of Florida	10.200	188,661
00075337	University of Florida	10.200	40,802
00075593	University of Florida	10.200	168,389
00076113	University of Florida	10.200	109,309
00076114	University of Florida	10.200	899
00076115	University of Florida	10.200	7,544
00076119	University of Florida	10.200	6,099
00076120	University of Florida	10.200	10,250
00076127	University of Florida	10.200	73
00077201	University of Florida	10.200	509,918
00077426	University of Florida	10.200	334,035
00077755	University of Florida	10.200	45,650
00077756	University of Florida	10.200	43,621
00077757	University of Florida	10.200	41,234
00077758	University of Florida	10.200	
			9,753
00077759	University of Florida	10.200	13,011
00077760	University of Florida	10.200	17,194
00077761	University of Florida	10.200	56,052
00077763	University of Florida	10.200	76,329
00077765	University of Florida	10.200	41,511
00077766			
00077767	University of Florida University of Florida	10.200 10.200	20,186 29,376

0007777b University of Florida 12.20 61.5 0007777 University of Florida 12.20 63.6 0007777 University of Florida 12.20 63.6 0007777 University of Florida 12.20 63.6 00077776 University of Florida 12.20 15.0 00077776 University of Florida 12.20 15.0 00077778 University of Florida 12.20 15.0 0007778 University of Florida 12.20 16.0 0007778 University of Florida 12.20 16.0 0007783 University of Florida 12.20 16.0 00077933 University of Florida 12.20 25.5 0007645 Florida Altantic University 12.20 25.5 0007645 Florida Altantic University 12.20 25.5 0007645 Florida Altantic University of Florida 12.20 25.5 0007645 Florida Altantic University of Florida 12.20 25.5 0007645 University of Florida	FEDERAL AWARDING AGENCY / AWARD NUMBER	ADMINISTERING AGENCY	CFDA NUMBER	2009-2010 EXPENDITURES
00077776 University of Printia 12.20 61.5 00077771 University of Printia 12.20 63.6 00077773 University of Printia 12.20 63.6 00077774 University of Printia 12.20 63.6 00077775 University of Printia 12.20 63.6 00077776 University of Printia 12.20 63.6 00077776 University of Printia 12.20 63.6 00077778 University of Printia 12.20 63.6 00077784 University of Printia 12.20 63.6 00077783 University of Printia 12.20 63.6 0007733 University of Printia 12.20 63.6 0007733 University of Printia 12.20 63.6 0007733 University of Printia 12.20 63.6 00077134 University of Printia 12.20 63.6 00077135 University of Printia 12.20 63.6 00077136 University of Printia 12.20 63.	00077768	University of Florida	10.200	53,530
0007772 University of Florida 12.00 94.4 0007772 University of Florida 12.00 45.5 0007773 University of Florida 12.00 45.5 0007774 University of Florida 12.00 45.5 00077775 University of Florida 12.00 45.5 00077776 University of Florida 12.00 45.6 00077778 University of Florida 12.00 45.6 00077783 University of Florida 12.00 45.6 00077832 University of Florida 12.00 45.6 00077831 University of Florida 12.00 45.6 00077832 University of Florida 12.00 45.6 0007784 University of Florida 12.00 45.6 00077816 University of Florida 12.00 45.6<		5		61,522
0007772 University of Florida 10.200 62.3 0007775 University of Florida 10.200 36.3 0007776 University of Florida 10.200 36.3 00077776 University of Florida 10.200 36.4 00077776 University of Florida 10.200 36.4 00077774 University of Florida 10.200 36.4 00077773 University of Florida 10.200 46.6 00077730 University of Florida 10.200 46.6 00077331 University of Florida 10.200 45.6 00077333 University of Florida 10.200 35.5 0007734 University of Florida 10.200 35.5 0007735 University of Florida 10.200 35.5 00077184 University of Florida 10.200 35.5 00077185 University of Florida 10.200 45.5 00077186 University of Florida 10.200 45.5 00077186 University of Florida 10.200				54,401
00077773 University of Florida 10.200 24.5 0007775 University of Florida 10.200 45.6 0007776 University of Florida 10.200 36.8 00077776 University of Florida 10.200 36.8 00077776 University of Florida 10.200 36.8 00077784 University of Florida 10.200 36.8 00077739 University of Florida 10.200 46.8 0007739 University of Florida 10.200 45.8 0007739 University of Florida 10.200 45.8 0007739 University of Florida 10.200 35.3 0007739 University of Florida 10.200 35.3 0007739 University of Florida 10.200 35.3 0007718 University of Florida 10.200 35.3 0007718 University of Florida 10.200 45.6 0007718 University of Florida 10.200 45.6 0007718 University of Florida 10.200				63,672
00077774 University of Florida 10.200 45.5 00077776 University of Florida 10.200 36.8 00077777 University of Florida 10.200 36.8 00077778 University of Florida 10.200 36.8 0007778 University of Florida 10.200 16.0 0007783 University of Florida 10.200 46.8 00077931 University of Florida 10.200 45.6 00077932 University of Florida 10.200 45.6 00077934 University of Florida 10.200 45.6 00077934 University of Florida 10.200 35.0 00071911 University of Florida 10.200 45.6 00071913 University of Florida 10.200 45.6 00071914 University of Florida 10.200 45.6 00071915 University of Florida 10.200 45.6 00071916 University of Florida 10.200 45.9 00071917 University of Florida 10.200 <td>00077773</td> <td></td> <td></td> <td>24,243</td>	00077773			24,243
00077776 University of Florida 10.200 45.8 00077776 University of Florida 10.200 35.4 00077778 University of Florida 10.200 15.7 00077784 University of Florida 10.200 16.6 00077782 University of Florida 10.200 6.4 00077783 University of Florida 10.200 6.4 00077784 University of Florida 10.200 4.8 00077933 University of Florida 10.200 4.8 00077934 University of Florida 10.200 3.5 0007614 University of Florida 10.200 3.5 0007615 University of Florida 10.200 3.5 0007615 University of Florida 10.200 3.6 0007615 University of Florida 10.200 3.6 0007615 University of Florida 10.200 7.6 0007616 University of Florida 10.200 7.6 0007616 University of Florida 10.200 7.				5,658
00077776 University of Florida 10.200 36.8 00077777 University of Florida 10.200 16.5 00077784 University of Florida 10.200 16.6 000777832 University of Florida 10.200 46.4 00077832 University of Florida 10.200 46.8 00077832 University of Florida 10.200 45.8 00077832 University of Florida 10.200 45.8 00077832 University of Florida 10.200 45.8 0007845 Florida Attaric Chrenetity 10.200 45.8 0007816 University of Florida 10.200 45.8 0007816 University of Florida 10.200 45.4 0007816 University of Florida 10.200 45.4 0007816 University of Florida 10.200 45.8 0007816 University of Florida 10.200 45.8 0007816 University of Florida 10.200 45.8 0007816 University of Florida 10.200 <td></td> <td></td> <td></td> <td>45,913</td>				45,913
0007777 University of Florida 10.200 35.4 00077784 University of Florida 10.200 18.7 0007782 University of Florida 10.200 6.4 00077830 University of Florida 10.200 4.8 00077331 University of Florida 10.200 4.8 00077332 University of Florida 10.200 4.8 00077333 University of Florida 10.200 3.0 00077344 University of Florida 10.200 3.0 00071445 Florida 10.200 3.0 00071450 University of Florida 10.200 3.6 00071451 University of Florida 10.200 4.6 00071450 University of Florida 10.200 4.6 00071451 University of Florida 10.200 4.6 00071516 University of Florida 10.200 4.6 00071516 University of Florida 10.200 4.5 00071516 University of Florida 10.200 4.5	00077776	University of Florida	10.200	30,803
00077784 University of Florida 10.200 18.7 00077832 University of Florida 10.200 8.8 00077931 University of Florida 10.200 18.8 00077932 University of Florida 10.200 18.5 00077933 University of Florida 10.200 3.3 00077934 University of Florida 10.200 3.3 00077934 University of Florida 10.200 3.3 00071934 University of Florida 10.200 3.3 00071816 University of Florida 10.200 3.5 00071816 University of Florida 10.200 4.5 00071816 University of Florida 10.200 6.6 00071816 University of Florida 10.200 6.7 00071816 University of Florida 10.200	00077777		10.200	35,429
00077784 University of Florida 10.200 18.7 00077832 University of Florida 10.200 8.8 00077931 University of Florida 10.200 18.8 00077932 University of Florida 10.200 18.5 00077933 University of Florida 10.200 3.3 00077934 University of Florida 10.200 3.3 00077934 University of Florida 10.200 3.3 00071934 University of Florida 10.200 3.3 00071816 University of Florida 10.200 3.5 00071816 University of Florida 10.200 4.5 00071816 University of Florida 10.200 6.6 00071816 University of Florida 10.200 6.7 00071816 University of Florida 10.200				16,062
00077382 University of Florida 10.200 6.8 00077391 University of Florida 10.200 4.8 00077392 University of Florida 10.200 4.8 00077393 University of Florida 10.200 1.5 00077934 University of Florida 10.200 3.3 0007845 Florida Altantic University of Florida 10.200 3.5 0007184 University of Florida 10.200 4.5 0007184 University of Florida 10.200 4.5 0007184 University of Florida 10.200 3.3 0007186 University of Florida 10.200 3.4 0007187 University of Florida 10.200 3.6 0007180 University of Florida 10.200 6.6 0007181 University of Florida 10.200 6.6 0007181 University of Florida 10.200 6.6 0007181 University of Florida 10.200 6.6 0007821 University of Florida 10.200	00077784			18,791
00077930 University of Florida 10.200 8.8 00077931 University of Florida 10.200 1.5 00077933 University of Florida 10.200 3.3 0007045 Florida Altatic University of Florida 10.200 3.3 0007141 University of Florida 10.200 3.3 0007145 Florida Altatic University of Florida 10.200 4.5 0007146 University of Florida 10.200 4.5 0007141 University of Florida 10.200 16.3 00071410 University of Florida 10.200 7.8 00071411 University of Florida 10.200 7.8 00071412 University of Florida 10.200 7.8 00071413 University of Florida 10.200 7.8 00071415 University of Florida 10.200 7.8 00071416 University of Florida 10.200 6.0 00071417 University of Florida 10.200 6.0 00073421 University of Florida				6,448
00077391 University of Florida 10.200 48.8 00077932 University of Florida 10.200 15.6 00077934 University of Florida 10.200 33.3 0007045 Florida Altantic University of Florida 10.200 33.3 00078141 University of Florida 10.200 43.5 0007159 University of Florida 10.200 43.2 0007159 University of Florida 10.200 43.2 00071519 University of Florida 10.200 43.2 00071519 University of Florida 10.200 43.2 00071510 University of Florida 10.200 63.3 00071512 University of Florida 10.200 63.3 00071514 University of Florida 10.200 63.5 00071515 University of Florida 10.200 63.5 00071516 University of Florida 10.200 63.5 0007162 University of Florida 10.200 63.5 00077851 University of Florida	00077930			9,836
00077932 University of Florida 10.200 11.5. 00077933 University of Florida 10.200 33.5 0007845 Florida Xinii Cuniversity 10.200 25.5 0007810 University of Florida 10.200 25.5 00078141 University of Florida 10.200 43.5 00078158 University of Florida 10.200 13.3 00078160 University of Florida 10.200 13.4 00078161 University of Florida 10.200 76.8 00078162 University of Florida 10.200 77.8 00078163 University of Florida 10.200 78.8 00078164 University of Florida 10.200 45.3 00078165 University of Florida 10.200 45.3 00078167 University of Florida 10.200 60.7 00078167 University of Florida 10.200 60.7 00078173 University of Florida 10.200 60.0 0007882 University of Florida 10.200				45,884
00077833 University of Florida 10.200 18.6 00078045 Florida Atlantic University 10.200 33.3 00078141 University of Florida 10.200 42.6 00078183 University of Florida 10.200 43.2 00078160 University of Florida 10.200 33.4 00078161 University of Florida 10.200 34.2 00078162 University of Florida 10.200 56.4 00078163 University of Florida 10.200 66.3 00078164 University of Florida 10.200 78.8 00078165 University of Florida 10.200 78.8 00078166 University of Florida 10.200 78.8 00078167 University of Florida 10.200 78.9 00078168 University of Florida 10.200 78.9 00078169 University of Florida 10.200 68.3 00078169 University of Florida 10.200 68.0 00079821 University of Florida 10				1,230
00077894 University of Florida 10.200 33.5 0007810 University of Florida 10.200 2.5. 00078140 University of Florida 10.200 2.5. 00078141 University of Florida 10.200 13.3. 00078142 University of Florida 10.200 13.4. 00078163 University of Florida 10.200 13.4. 00078164 University of Florida 10.200 76.6. 00078163 University of Florida 10.200 76.8. 00078164 University of Florida 10.200 76.9. 00078165 University of Florida 10.200 76.9. 00078166 University of Florida 10.200 76.9. 00078167 University of Florida 10.200 76.9. 000798170 University of Florida				15,689
00078045 Florida Atlantic University of Florida 10.200 33.5 00078110 University of Florida 10.200 40.5 00078159 University of Florida 10.200 31.3 00078160 University of Florida 10.200 33.4 00078161 University of Florida 10.200 34.2 00078162 University of Florida 10.200 65.3 00078163 University of Florida 10.200 67.8 00078164 University of Florida 10.200 78.8 00078165 University of Florida 10.200 78.8 00078166 University of Florida 10.200 78.9 00078167 University of Florida 10.200 8.8 0007980 University of Florida 10.200 8.8 000798167 University of Florida 10.200 8.8 000798169 University of Florida 10.200 8.8 000798169 University of Florida 10.200 2.8 0000798161 University of Florida		-		343
00078110 University of Florida 10.200 2.5 00078141 University of Florida 10.200 40.5 00078159 University of Florida 10.200 3.42 00078160 University of Florida 10.200 3.42 00078161 University of Florida 10.200 564 00078162 University of Florida 10.200 663 00078163 University of Florida 10.200 678 00078164 University of Florida 10.200 678 00078165 University of Florida 10.200 678 00078165 University of Florida 10.200 653 00078167 University of Florida 10.200 653 00078167 University of Florida 10.200 653 00078167 University of Florida 10.200 653 00079819 University of Florida 10.200 652 00079819 University of Florida 10.200 626 00079819 University of Florida 10.200				33,516
00078141 University of Florida 10.200 40.5 00078158 University of Florida 10.200 34.2 00078160 University of Florida 10.200 34.2 00078161 University of Florida 10.200 55.4 00078162 University of Florida 10.200 76.8 00078163 University of Florida 10.200 76.8 00078164 University of Florida 10.200 76.3 00078165 University of Florida 10.200 76.3 00078166 University of Florida 10.200 76.3 00078167 University of Florida 10.200 45.3 00078167 University of Florida 10.200 6.6 00079807 University of Florida 10.200 2.6 00079816 University of Florida 10.200				2,500
00078158 University of Florida 10.200 34.2 00078160 University of Florida 10.200 34.2 00078161 University of Florida 10.200 56.4 00078162 University of Florida 10.200 56.4 00078163 University of Florida 10.200 76.8 00078164 University of Florida 10.200 7.8 00078165 University of Florida 10.200 7.8 00078166 University of Florida 10.200 5.1 00078167 University of Florida 10.200 6.0 00078167 University of Florida 10.200 6.0 0007880 University of Florida 10.200 6.0 00079879 University of Florida 10.200 2.6 00079813 University of Florida 10.200 2.6 0007982 University of Florida 10.200 2.6 00079831 University of Florida 10.200 2.6 00079814 University of Florida 10.200				
00078199 University of Florida 10.200 34.2 00078160 University of Florida 10.200 15.1 00078161 University of Florida 10.200 76.8 00078162 University of Florida 10.200 77.8 00078163 University of Florida 10.200 47.9 00078164 University of Florida 10.200 47.9 00078165 University of Florida 10.200 47.3 00078166 University of Florida 10.200 45.3 00078167 University of Florida 10.200 45.1 00078167 University of Florida 10.200 6.1 00078167 University of Florida 10.200 6.2 00078167 University of Florida 10.200 8.0 00078167 University of Florida 10.200 8.0 00079801 University of Florida 10.200 2.6 00079815 University of Florida 10.200 2.6 00079812 University of Florida 10.200				
00078160 University of Florida 10.200 18.4 00078161 University of Florida 10.200 76.8 00078163 University of Florida 10.200 76.8 00078164 University of Florida 10.200 76.9 00078165 University of Florida 10.200 77.9 00078165 University of Florida 10.200 75.9 00078167 University of Florida 10.200 51.9 00078167 University of Florida 10.200 66.0 0007821 University of Florida 10.200 6.0 00079802 University of Florida 10.200 6.0 00079813 University of Florida 10.200 2.6 00079814 University of Florida 10.200 2.6 00079813 University of Florida 10.200 2.6 000798149 University of Florida 10.200 2.4 00080418 University of Florida 10.200 2.4 00080419 University of Florida 10.200				
00078161 University of Florida 10.200 654. 00078162 University of Florida 10.200 673. 00078163 University of Florida 10.200 673. 00078164 University of Florida 10.200 673. 00078165 University of Florida 10.200 78.8 00078167 University of Florida 10.200 643. 00078821 University of Florida 10.200 63. 00078800 University of Florida 10.200 63. 00079801 University of Florida 10.200 63. 00079802 University of Florida 10.200 63. 00079803 University of Florida 10.200 64. 00079804 University of Florida 10.200 64. 00079802 University of Florida 10.200 64. 00079803 University of Florida 10.200 64. 00080149 University of Florida 10.200 64. 00080149 University of Florida 10.200				
00078162 University of Florida 10.200 70.8 00078163 University of Florida 10.200 63.3 00078164 University of Florida 10.200 78.3 00078165 University of Florida 10.200 78.3 00078166 University of Florida 10.200 65.3 00078167 University of Florida 10.200 68.3 00078900 University of Florida 10.200 68.3 00078911 University of Florida 10.200 66.0 00079822 University of Florida 10.200 68.3 00079831 University of Florida 10.200 28.4 00079842 University of Florida 10.200 20.2 00079832 University of Florida 10.200 20.2 00080448 University of Florida 10.200 20.2 00080448 University of Florida 10.200 44.4 00080418 University of Florida 10.200 44.6 00080420 University of Florida 10.200 </td <td></td> <td></td> <td></td> <td></td>				
00078163 University of Florida 10.200 663.3 00078165 University of Florida 10.200 78 00078166 University of Florida 10.200 78 00078167 University of Florida 10.200 78 00078167 University of Florida 10.200 18.8 00078821 University of Florida 10.200 6.0 00079879 University of Florida 10.200 6.0 00079880 University of Florida 10.200 2.6 00079881 University of Florida 10.200 2.6 00079882 University of Florida 10.200 24.9 00079831 University of Florida 10.200 24.9 00080419 University of Florida 10.200 28.9 0008042 University of Florida 10.200 48.6 0008043 University of Florida 10.200 48.9 00080440 University of Florida 10.200 48.9 00080430 University of Florida 10.200				
00078164 University of Florida 10.200 47.9 00078165 University of Florida 10.200 57.8 00078167 University of Florida 10.200 45.3 00078167 University of Florida 10.200 45.3 00078521 University of Florida 10.200 6.1 00079879 University of Florida 10.200 6.1 00079881 University of Florida 10.200 6.2 00079882 University of Florida 10.200 2.6 00079881 University of Florida 10.200 2.8 00079832 University of Florida 10.200 4.8 00080448 University of Florida 10.200 4.8 00080480 University of Florida 10.200 4.9 00080481 University of Florida 10.200				
00078166 University of Florida 10.200 7.8 00078167 University of Florida 10.200 15.9 00078521 University of Florida 10.200 15.3 00079869 University of Florida 10.200 15.1 00079879 University of Florida 10.200 6.0 00079880 University of Florida 10.200 2.6 00079881 University of Florida 10.200 2.6 00079882 University of Florida 10.200 2.6 00079881 University of Florida 10.200 2.4 00079882 University of Florida 10.200 2.0 00079931 University of Florida 10.200 2.6 00080418 University of Florida 10.200 4.6 0008042 University of Florida 10.200 4.6 00080431 University of Florida 10.200 1.4/0.2 00080432 University of Florida 10.200 1.4/0.2 00081325 University of Florida 10.200				
00078166 University of Florida 10.200 45.3 00078621 University of Florida 10.200 45.3 00078521 University of Florida 10.200 6.0 00079800 University of Florida 10.200 6.0 00079879 University of Florida 10.200 8.7 00079881 University of Florida 10.200 2.6 000798932 University of Florida 10.200 2.6 00079881 University of Florida 10.200 2.6 00079932 University of Florida 10.200 2.9 00080419 University of Florida 10.200 68.8 0008042 University of Florida 10.200 49.4 00080431 University of Florida 10.200 40.4 0008042 University of Florida 10.200 40.4 00080431 University of Florida 10.200 40.4 00080432 University of Florida 10.200 42.9 00080432 University of Florida 10.200				
00078167 University of Florida 10.200 45.3 00078521 University of Florida 10.200 5.1 00079879 University of Florida 10.200 6.0 00079880 University of Florida 10.200 6.7 00079881 University of Florida 10.200 6.7 00079882 University of Florida 10.200 2.6 00079831 University of Florida 10.200 2.6 00079932 University of Florida 10.200 2.4 00080149 University of Florida 10.200 2.4 00080419 University of Florida 10.200 4.4 00080480 University of Florida 10.200 4.4 00080481 University of Florida 10.200 4.4 00080481 University of Florida 10.200 4.6 00080481 University of Florida 10.200 4.6 00080481 University of Florida 10.200 4.6 00081382 University of Florida 10.200 <t< td=""><td></td><td></td><td></td><td>7,890</td></t<>				7,890
00078521 University of Florida 10.200 19.8 00079320 University of Florida 10.200 6.0 00079880 University of Florida 10.200 8.7 00079881 University of Florida 10.200 8.2 00079882 University of Florida 10.200 2.6 00079932 University of Florida 10.200 2.4 00080149 University of Florida 10.200 2.6 00080418 University of Florida 10.200 6.8 00080481 University of Florida 10.200 4.6 00080482 University of Florida 10.200 4.9 00080492 University of Florida 10.200 1.401.2 0008131 University of Florida 10.200 1.401.2 00081382 University of Florida 10.200 1.84 00081433 University of Florida 10.200 1.20.0 00081566 University of Florida 10.200 2.0 00081636 University of Florida 10.200				51,925
00079321 University of Florida 10.200 5.1 00079879 University of Florida 10.200 6.0 00079880 University of Florida 10.200 2.6 00079881 University of Florida 10.200 2.6 00079882 University of Florida 10.200 24.9 00079931 University of Florida 10.200 24.9 00080419 University of Florida 10.200 24.9 00080419 University of Florida 10.200 66.8 00080419 University of Florida 10.200 40.4 0008042 University of Florida 10.200 40.4 00080431 University of Florida 10.200 1.40.2 00081278 University of Florida 10.200 1.40.2 00081381 University of Florida 10.200 1.84.9 00081433 University of Florida 10.200 1.9 00081432 University of Florida 10.200 1.9 00081566 University of Florida 10.200 <td></td> <td></td> <td></td> <td>45,356</td>				45,356
00079879 University of Florida 10.200 6.0 00079880 University of Florida 10.200 8.7 00079881 University of Florida 10.200 19.2 00079882 University of Florida 10.200 19.2 00079932 University of Florida 10.200 24.9 00079932 University of Florida 10.200 20.2 00080419 University of Florida 10.200 68.8 00080481 University of Florida 10.200 49.4 00080482 University of Florida 10.200 49.6 00080481 University of Florida 10.200 49.6 00080482 University of Florida 10.200 1.40.2 00081381 University of Florida 10.200 1.84 00081382 University of Florida 10.200 18.4 00081433 University of Florida 10.200 12.8 00081566 University of Florida 10.200 2.0 00081636 University of Florida 10.200 <td></td> <td></td> <td></td> <td>19,807</td>				19,807
00079880 University of Florida 10.200 8.7 00079881 University of Florida 10.200 2.9 00079882 University of Florida 10.200 24.9 00079931 University of Florida 10.200 24.9 00080419 University of Florida 10.200 26.2 00080418 University of Florida 10.200 68.8 00080480 University of Florida 10.200 49.6 00080481 University of Florida 10.200 49.6 00080482 University of Florida 10.200 49.6 00080482 University of Florida 10.200 14.01.2 00081780 University of Florida 10.200 14.401.2 00081781 University of Florida 10.200 14.401.2 00081782 University of Florida 10.200 14.401.2 00081783 University of Florida 10.200 14.401.2 00081782 University of Florida 10.200 14.401.2 00081633 University of Florida				5,178
00079881 University of Florida 10.200 2.6 00079822 University of Florida 10.200 19.2 00079931 University of Florida 10.200 24.9 00079932 University of Florida 10.200 24.9 00080418 University of Florida 10.200 20.0 00080480 University of Florida 10.200 40.4 00080481 University of Florida 10.200 49.6 00080482 University of Florida 10.200 49.6 00080482 University of Florida 10.200 14.41.2 00081381 University of Florida 10.200 18.4 00081382 University of Florida 10.200 18.9 00081433 University of Florida 10.200 12.0 00081566 University of Florida 10.200 12.0 00081566 University of Florida 10.200 2.0 00081636 University of Florida 10.200 2.0 00081636 University of Florida 10.200 </td <td></td> <td></td> <td></td> <td>6,039</td>				6,039
00079882 University of Florida 10.200 19.2 00079931 University of Florida 10.200 24.9 00080149 University of Florida 10.200 20.2 00080141 University of Florida 10.200 68.8 00080480 University of Florida 10.200 40.4 00080481 University of Florida 10.200 40.4 00080482 University of Florida 10.200 49.6 00080790 University of Florida 10.200 49.6 00080728 University of Florida 10.200 14.01.2 00081278 University of Florida 10.200 18.9 00081382 University of Florida 10.200 12.80 00081383 University of Florida 10.200 12.60 00081517 University of Florida 10.200 12.60 00081636 University of Florida 10.200 7.1 00081636 University of Florida 10.200 7.1 00082507 University of Florida 10.2				8,736
00079931 University of Florida 10.200 24.9 00079932 University of Florida 10.200 20.2 00080418 University of Florida 10.200 68.8 00080480 University of Florida 10.200 49.6 00080481 University of Florida 10.200 49.6 00080482 University of Florida 10.200 49.6 00080482 University of Florida 10.200 49.6 00080482 University of Florida 10.200 14.01.2 00081381 University of Florida 10.200 19.4 00081382 University of Florida 10.200 19.4 00081433 University of Florida 10.200 126.0 00081566 University of Florida 10.200 126.0 00081566 University of Florida 10.200 20.0 00081636 University of Florida 10.200 21.1 00081636 University of Florida 10.200 7.1 00082507 University of Florida 10.2				2,612
00079932 University of Florida 10.200 20.2 00080149 University of Florida 10.200 68.8 00080480 University of Florida 10.200 40.4 00080481 University of Florida 10.200 40.4 00080482 University of Florida 10.200 40.4 00080790 University of Florida 10.200 14.01.2 00081278 University of Florida 10.200 18.4 00081381 University of Florida 10.200 19.4 00081382 University of Florida 10.200 19.4 00081433 University of Florida 10.200 2.0 00081566 University of Florida 10.200 2.0 00081636 University of Florida 10.200 7.1 00082702 University of Florida 10.200 </td <td>00079882</td> <td>University of Florida</td> <td>10.200</td> <td>19,212</td>	00079882	University of Florida	10.200	19,212
00080149 University of Florida 10.200 00080418 University of Florida 10.200 68.8 00080480 University of Florida 10.200 40.4 00080481 University of Florida 10.200 49.6 00080482 University of Florida 10.200 22 00080790 University of Florida 10.200 14.01.2 00081278 University of Florida 10.200 18.4 00081381 University of Florida 10.200 18.4 00081432 University of Florida 10.200 18.4 00081381 University of Florida 10.200 12.60 00081433 University of Florida 10.200 12.60 00081566 University of Florida 10.200 2.0 00081636 University of Florida 10.200 2.0 00081636 University of Florida 10.200 7.1 00082507 University of Florida 10.200 7.1 0008303 University of Florida 10.200 4.4	00079931			24,969
00080418 University of Florida 10.200 68.8 00080480 University of Florida 10.200 40.4 00080481 University of Florida 10.200 49.6 00080790 University of Florida 10.200 14.41.2 0008178 University of Florida 10.200 14.41.2 00081381 University of Florida 10.200 18.4 00081382 University of Florida 10.200 19.4 00081383 University of Florida 10.200 19.4 00081382 University of Florida 10.200 19.4 0008156 University of Florida 10.200 2.6 00081517 University of Florida 10.200 2.6 00081636 University of Florida 10.200 2.6 00081636 University of Florida 10.200 2.6 00081636 University of Florida 10.200 7.1 00082507 University of Florida 10.200 7.1 00083260 University of Florida 10.200 <td>00079932</td> <td>University of Florida</td> <td>10.200</td> <td>20,249</td>	00079932	University of Florida	10.200	20,249
00080480 University of Florida 10.200 40,4 00080481 University of Florida 10.200 22 00080790 University of Florida 10.200 1,401,2 00081278 University of Florida 10.200 18,9 00081381 University of Florida 10.200 18,9 00081432 University of Florida 10.200 18,9 00081433 University of Florida 10.200 126,0 00081566 University of Florida 10.200 2,0 00081666 University of Florida 10.200 2,0 00081656 University of Florida 10.200 2,0 00081656 University of Florida 10.200 2,0 00081656 University of Florida 10.200 4,4 00082507 University of Florida 10.200 4,4 0008303 University of Florida 10.200 1,1 00082507 University of Florida 10.200 1,1 0008303 University of Florida 10.200	00080149		10.200	8
00080481 University of Florida 10.200 49.6 00080422 University of Florida 10.200 2 000801278 University of Florida 10.200 1,401.2 00081381 University of Florida 10.200 19.4 00081381 University of Florida 10.200 18.9 00081382 University of Florida 10.200 19.4 00081517 University of Florida 10.200 19.4 00081531 University of Florida 10.200 19.4 00081631 University of Florida 10.200 126.0 00081636 University of Florida 10.200 2.0 00081636 University of Florida 10.200 2.0 00081636 University of Florida 10.200 60.9 00081636 University of Florida 10.200 7.1 0008207 University of Florida 10.200 7.1 00082136 University of Florida 10.200 4.4 0008303 University of Florida 10.200	00080418	University of Florida	10.200	68,881
00080482 University of Florida 10.200 22 00080790 University of Florida 10.200 1,401,2 00081278 University of Florida 10.200 19,4 00081381 University of Florida 10.200 88,9 00081332 University of Florida 10.200 19,4 00081433 University of Florida 10.200 126,0 00081517 University of Florida 10.200 2,0 00081636 University of Florida 10.200 66,8 00081636 University of Florida 10.200 4,4 00081336 University of Florida 10.200 1,1 00082507 University of Florida 10.200 1,1 00083033 University of Florida 10.200 4,4 00083240 University of Florida 10.200	00080480	University of Florida	10.200	40,409
00080790 University of Florida 10.200 1,401,2 00081278 University of Florida 10.200 19,4 00081381 University of Florida 10.200 188,9 00081382 University of Florida 10.200 184,4 00081533 University of Florida 10.200 126,0 00081517 University of Florida 10.200 126,0 00081631 University of Florida 10.200 20,0 00081636 University of Florida 10.200 26,8 00081636 University of Florida 10.200 26,8 00081636 University of Florida 10.200 4,4 00081636 University of Florida 10.200 4,4 00081836 University of Florida 10.200 7,1 00082507 University of Florida 10.200 1,1 00083035 University of Florida 10.200 4,0 00083035 University of Florida 10.200 4,0 00083240 University of Florida 10.200<	00080481	University of Florida	10.200	49,682
00081278 University of Florida 10.200 19,4 00081381 University of Florida 10.200 88,9 00081382 University of Florida 10.200 19,4 00081433 University of Florida 10.200 126,0 00081517 University of Florida 10.200 126,0 00081666 University of Florida 10.200 2,0 00081636 University of Florida 10.200 2,0 00081636 University of Florida 10.200 2,0 00081636 University of Florida 10.200 2,6 00081636 University of Florida 10.200 2,6 00081636 University of Florida 10.200 4,4 00081636 University of Florida 10.200 2,1,1 00082507 University of Florida 10.200 2,1,1 00083035 University of Florida 10.200 4,4 00083240 University of Florida 10.200 4,6 00083240 University of Florida 10.200	00080482	University of Florida	10.200	205
00081381 University of Florida 10.200 88.9 00081382 University of Florida 10.200 19.4 00081433 University of Florida 10.200 19.4 00081433 University of Florida 10.200 126.0 00081517 University of Florida 10.200 2.0 00081636 University of Florida 10.200 2.6 00081636 University of Florida 10.200 4.4 00081636 University of Florida 10.200 7.1 00082507 University of Florida 10.200 4.0 0008303 University of Florida 10.200 4.0 0008303 University of Florida 10.200 4.0 0008303 University of Florida 10.200 4.0 00083240 University of Florida 10.200 <	00080790	University of Florida	10.200	1,401,217
00081382 University of Florida 10.200 19.4 00081433 University of Florida 10.200 126.0 00081517 University of Florida 10.200 1,9 00081566 University of Florida 10.200 2,0 00081631 University of Florida 10.200 26.8 00081636 University of Florida 10.200 50.9 00081636 University of Florida 10.200 4.4 00081636 University of Florida 10.200 7,1 00082507 University of Florida 10.200 7,1 00083033 University of Florida 10.200 1,1 00083035 University of Florida 10.200 4,4 00083035 University of Florida 10.200 4,0 00083032 University of Florida 10.200 4,0 00083240 University of Florida 10.200 4,0 00083241 University of Florida 10.200 7,3 00083441 University of Florida 10.200	00081278	University of Florida	10.200	19,478
00081433 University of Florida 10.200 126,0 00081517 University of Florida 10.200 1,9 00081566 University of Florida 10.200 2,0 00081631 University of Florida 10.200 26,8 00081636 University of Florida 10.200 26,8 00081636 University of Florida 10.200 50,9 00081636 University of Florida 10.200 4,4 00081636 University of Florida 10.200 7,1 00082507 University of Florida 10.200 21,1 00083033 University of Florida 10.200 1,1 00083035 University of Florida 10.200 4,0 00083035 University of Florida 10.200 4,0 00083035 University of Florida 10.200 4,0 00083382 University of Florida 10.200 7,3 00083441 University of Florida 10.200 7,3 00083455 University of Florida 10.200	00081381	University of Florida	10.200	88,927
00081517 University of Florida 10.200 1,9 00081566 University of Florida 10.200 2,0 00081631 University of Florida 10.200 26,8 00081636 University of Florida 10.200 26,8 00081636 University of Florida 10.200 50,9 00081656 University of Florida 10.200 7,1 00082507 University of Florida 10.200 21,1 00083033 University of Florida 10.200 21,1 00083033 University of Florida 10.200 73,1 00083035 University of Florida 10.200 4,0 00083382 University of Florida 10.200 68,7 00083382 University of Florida 10.200 68,8 00083455 University of Florida 10.200 7,3 00083620 University of Florida 10.200 48,8 00083722 University of Florida 10.200 16,6 00083893 University of Florida 10.200	00081382	University of Florida	10.200	19,487
00081566 University of Florida 10.200 2,0 00081631 University of Florida 10.200 26,8 00081636 University of Florida 10.200 50,9 00081656 University of Florida 10.200 4,4 00081836 University of Florida 10.200 7,1 00082507 University of Florida 10.200 21,1 00083033 University of Florida 10.200 1,1 00083033 University of Florida 10.200 4,4 00083240 University of Florida 10.200 4,0 00083241 University of Florida 10.200 4,0 00083242 University of Florida 10.200 4,0 00083242 University of Florida 10.200 68,7 00083455 University of Florida 10.200 7,3 00083620 University of Florida 10.200 48,8 00083722 University of Florida 10.200 17,5 00083893 University of Florida 10.200	00081433	University of Florida	10.200	126,024
00081631 University of Florida 10.200 26,8 00081636 University of Florida 10.200 50,9 00081656 University of Florida 10.200 4,4 00081336 University of Florida 10.200 7,1 00082507 University of Florida 10.200 21,1 00082702 University of Florida 10.200 1,1 00083033 University of Florida 10.200 59,8 00083035 University of Florida 10.200 4,0 00083035 University of Florida 10.200 4,0 00083035 University of Florida 10.200 4,0 00083240 University of Florida 10.200 4,0 00083382 University of Florida 10.200 7,3 00083441 University of Florida 10.200 9,8 00083620 University of Florida 10.200 4,8 0008372 University of Florida 10.200 17,5 00083893 University of Florida 10.200	00081517	University of Florida	10.200	1,922
00081631 University of Florida 10.200 26,8 00081636 University of Florida 10.200 50,9 00081656 University of Florida 10.200 4,4 00081336 University of Florida 10.200 7,1 00082507 University of Florida 10.200 21,1 00082702 University of Florida 10.200 21,1 00083033 University of Florida 10.200 59,8 00083035 University of Florida 10.200 59,8 00083035 University of Florida 10.200 4,0 00083240 University of Florida 10.200 4,0 00083382 University of Florida 10.200 4,0 00083441 University of Florida 10.200 7,3 00083455 University of Florida 10.200 9,8 00083722 University of Florida 10.200 18,6 00083892 University of Florida 10.200 17,5 00083893 University of Florida 10.200	00081566	University of Florida	10.200	2,000
00081636 University of Florida 10.200 50.9 00081656 University of Florida 10.200 4,4 00081836 University of Florida 10.200 7,1 00082507 University of Florida 10.200 21,1 0008303 University of Florida 10.200 1,1 00083035 University of Florida 10.200 4,4 00083035 University of Florida 10.200 1,1 00083035 University of Florida 10.200 4,4 00083035 University of Florida 10.200 4,0 00083240 University of Florida 10.200 4,0 00083382 University of Florida 10.200 4,0 00083441 University of Florida 10.200 7,3 00083455 University of Florida 10.200 9,8 00083722 University of Florida 10.200 48,8 00083892 University of Florida 10.200 17,5 00083893 University of Florida 10.200	00081631	-	10.200	26,833
00081656 University of Florida 10.200 4,4 00081836 University of Florida 10.200 7,1 00082507 University of Florida 10.200 21,1 00082702 University of Florida 10.200 1,1 00083033 University of Florida 10.200 59,8 00083035 University of Florida 10.200 4,0 00083240 University of Florida 10.200 4,0 00083382 University of Florida 10.200 68,7 00083441 University of Florida 10.200 7,3 00083455 University of Florida 10.200 9,8 00083620 University of Florida 10.200 48,8 00083722 University of Florida 10.200 18,6 00083892 University of Florida 10.200 17,5 00083893 University of Florida 10.200 5,5 00083894 University of Florida 10.200 5,5		•		50,968
00081836 University of Florida 10.200 7,1 00082507 University of Florida 10.200 21,1 00082702 University of Florida 10.200 1,1 00083033 University of Florida 10.200 59,8 00083035 University of Florida 10.200 4 00083240 University of Florida 10.200 4,0 0008382 University of Florida 10.200 68,7 00083441 University of Florida 10.200 7,3 00083455 University of Florida 10.200 9,8 00083620 University of Florida 10.200 48,8 00083722 University of Florida 10.200 18,6 00083892 University of Florida 10.200 17,5 00083893 University of Florida 10.200 5,5 00083894 University of Florida 10.200 5,5		-		4,482
00082507 University of Florida 10.200 21,1 00082702 University of Florida 10.200 1,1 00083033 University of Florida 10.200 59,8 00083035 University of Florida 10.200 4 00083240 University of Florida 10.200 4,0 0008382 University of Florida 10.200 4,0 0008341 University of Florida 10.200 68,7 00083455 University of Florida 10.200 7,3 00083452 University of Florida 10.200 9,8 00083452 University of Florida 10.200 48,8 00083420 University of Florida 10.200 18,6 00083722 University of Florida 10.200 17,5 00083893 University of Florida 10.200 5,5 00083894 University of Florida 10.200 6,0				7,187
00082702 University of Florida 10.200 1,1 00083033 University of Florida 10.200 59,8 00083035 University of Florida 10.200 4 00083240 University of Florida 10.200 4,0 00083382 University of Florida 10.200 68,7 00083441 University of Florida 10.200 7,3 00083455 University of Florida 10.200 9,8 00083620 University of Florida 10.200 9,8 00083620 University of Florida 10.200 18,6 00083722 University of Florida 10.200 17,5 00083893 University of Florida 10.200 5,5 00083894 University of Florida 10.200 5,5				21,152
00083033 University of Florida 10.200 59,8 00083035 University of Florida 10.200 4 00083240 University of Florida 10.200 4,0 00083382 University of Florida 10.200 68,7 00083441 University of Florida 10.200 7,3 00083455 University of Florida 10.200 9,8 00083620 University of Florida 10.200 9,8 00083722 University of Florida 10.200 18,6 00083892 University of Florida 10.200 17,5 00083893 University of Florida 10.200 5,5 00083894 University of Florida 10.200 5,5		•		1,184
00083035 University of Florida 10.200 4 00083240 University of Florida 10.200 4,0 00083382 University of Florida 10.200 68,7 00083441 University of Florida 10.200 7,3 00083455 University of Florida 10.200 9,8 00083620 University of Florida 10.200 9,8 00083722 University of Florida 10.200 18,6 00083892 University of Florida 10.200 17,5 00083893 University of Florida 10.200 5,5 00083894 University of Florida 10.200 5,5		-		59,855
00083240 University of Florida 10.200 4,0 00083382 University of Florida 10.200 68,7 00083441 University of Florida 10.200 7,3 00083455 University of Florida 10.200 9,8 00083620 University of Florida 10.200 9,8 00083722 University of Florida 10.200 18,6 00083892 University of Florida 10.200 17,5 00083893 University of Florida 10.200 5,5 00083894 University of Florida 10.200 6,0				409
00083382 University of Florida 10.200 68,7 00083441 University of Florida 10.200 7,3 00083455 University of Florida 10.200 9,8 00083620 University of Florida 10.200 48,8 00083722 University of Florida 10.200 18,6 00083892 University of Florida 10.200 17,5 00083893 University of Florida 10.200 5,5 00083894 University of Florida 10.200 6,0				4,000
00083441 University of Florida 10.200 7,3 00083455 University of Florida 10.200 9,8 00083620 University of Florida 10.200 48,8 00083722 University of Florida 10.200 18,6 00083892 University of Florida 10.200 17,5 00083893 University of Florida 10.200 5,5 00083894 University of Florida 10.200 6,0		•		
00083455 University of Florida 10.200 9,8 00083620 University of Florida 10.200 48,8 00083722 University of Florida 10.200 18,6 00083892 University of Florida 10.200 17,5 00083893 University of Florida 10.200 5,5 00083894 University of Florida 10.200 6,0		-		
00083620 University of Florida 10.200 48,8 00083722 University of Florida 10.200 18,6 00083892 University of Florida 10.200 17,5 00083893 University of Florida 10.200 5,5 00083894 University of Florida 10.200 6,0				
00083722 University of Florida 10.200 18,6 00083892 University of Florida 10.200 17,5 00083893 University of Florida 10.200 5,5 00083894 University of Florida 10.200 6,0				9,835
00083892 University of Florida 10.200 17,5 00083893 University of Florida 10.200 5,5 00083894 University of Florida 10.200 6,0		-		48,842
00083893 University of Florida 10.200 5,5 00083894 University of Florida 10.200 6,0		-		18,654
00083894 University of Florida 10.200 6,0				17,567
				5,534
				6,000
	00083895	University of Florida	10.200	2,647
00083896 University of Florida 10.200 25,1	00083896	University of Florida	10.200	25,118

FEDERAL AWARDING AGENCY / AWARD NUMBER	ADMINISTERING AGENCY	CFDA NUMBER	2009-2010 EXPENDITURES
00083897	University of Florida	10.200	1,648
00084124	University of Florida	10.200	27,048
00084576	University of Florida	10.200	392
00084577	University of Florida	10.200	10,443
00084882	University of Florida	10.200	2,371
00084908	University of Florida	10.200	20,658
00085375	University of Florida	10.200	8,983
00085427	University of Florida	10.200	25,000
00085437	University of Florida	10.200	61,705
00086206	•		
	University of Florida	10.200	9,043
00086620	University of Florida	10.200	20,000
00087345	University of Florida	10.200	4,099
00087350	University of Florida	10.200	23,371
00087546	University of Florida	10.200	7,903
00087548	University of Florida	10.200	4,171
00088807	University of Florida	10.200	16,450
00088809	University of Florida	10.200	3,241
00088811	University of Florida	10.200	1,883
00088814	University of Florida	10.200	3,046
00088817	University of Florida	10.200	4,877
00088823	University of Florida	10.200	925
09-AGR-361467-UF	University of Florida	10.200	95,723
1000019154	Florida A & M University	10.200	481
10-AGR-361482-UF	University of Florida	10.200	3,665
2005-38500-15815	University of Florida	10.200	8,940
2006-38890-03568	Florida State University	10.200	178,065
2008-38500-19251	University of Florida	10.200	20,316
2008-38890-19013	Florida State University	10.200	1,115,211
2008-56690-19013 2008-FL001ARSQA	University of Florida	10.200	13,341
	,		
2008-FL001BDP-GCREC	University of Florida	10.200	490
2009-38890-19911	Florida State University	10.200	93,233
2009-39200-19972	University of Central Florida	10.200	22,282
2009-FL001SORGHUM	University of Florida	10.200	14,248
2010-FL001BIOPEST	University of Florida	10.200	11,305
322218/322280	University of Florida	10.200	47,500
33100-08905-07	Florida A & M University	10.200	73
33100-08905-08	Florida A & M University	10.200	34,071
33100-08905-09	Florida A & M University	10.200	974,438
416-40-22F	University of Florida	10.200	20,547
5866185249	Florida A & M University	10.200	833,722
744441	University of Florida	10.200	14
CR-19300-428337	University of Florida	10.200	14,820
RC293-334/3504778	University of Florida	10.200	17,821
RD309-067/3500968	University of Florida	10.200	399
RD309-067/9822857	University of Florida	10.200	46,367
RD309-067/9822877	University of Florida	10.200	23,721
RD309-101/4688358	University of Florida	10.200	81,147
SA7464	University of Florida	10.200	48,401
SA7505	University of Florida	10.200	876
UF09218	Florida Atlantic University	10.200	161
UF-IFAS 00077789	Florida A & M University	10.200	26,762
McintireStennis	University of Florida	10.202	235,417
Hatch	University of Florida	10.203	3,791,121
Hatch-Multistate	University of Florida	10.203	634,378
33100-08905-08	Florida A & M University	10.205	674,251
00003807	University of Florida	10.206	7
00056227	University of Florida	10.206	649
00059237	University of Florida	10.206	140,892
00063014	University of Florida	10.206	62,026
00063172	University of Florida	10.206	139,731
00063400	University of Florida	10.206	53,760
00064930	University of Florida	10.206	61,865
00065210	University of Florida	10.206	39,998
00068085	University of Florida	10.206	57,271
00068650	University of Florida	10.206	150,132
00068707	University of Florida	10.206	137,285
00068827	University of Florida	10.206	114,998
00069196	University of Florida	10.206	12,965
00069325	University of Florida	10.206	78,153
		10.200	70,100

FEDERAL AWARDING AGENCY / AWARD NUMBER	ADMINISTERING AGENCY	CFDA NUMBER	2009-2010 EXPENDITURES
00069579	University of Florida	10.206	95,406
00070968	University of Florida	10.206	163,576
00071251	University of Florida	10.206	104,554
00072211	University of Florida	10.206	48,926
00072235	University of Florida	10.206	3,011
00072517	University of Florida	10.206	127,921
00072569	University of Florida	10.206	89,227
00072739	University of Florida	10.206	104,317
00072978	University of Florida	10.206	94,477
00073322	University of Florida	10.206	94,101
00074143 00074236	University of Florida University of Florida	10.206 10.206	36,006 36,738
00074855	University of Florida	10.200	46,515
00075215	University of Florida	10.206	75,867
00076095	University of Florida	10.206	5,732
00076246	University of Florida	10.206	83,569
00076813	University of Florida	10.206	32,183
00081927	University of Florida	10.206	29,132
00082276	University of Florida	10.206	111,620
00083417	University of Florida	10.206	27,137
08-493-FIU	Florida International University	10.206	17,996
20007	Florida Gulf Coast University	10.206	30
2001-35302-10881	University of South Florida	10.206	11
2005-35200-17053	Florida State University	10.206	34,250
2005-35302-16311	Florida State University	10.206	28,731
2006-35101-18822	University of South Florida	10.206	147,245
2006-35204-17407	Florida State University	10.206	63,494
2006-35215-16714 2006-35503-17229	Florida State University Florida State University	10.206 10.206	234,553 45,823
2007-35102-18111	Florida A & M University	10.200	4,569
2007-35302-18106	Florida State University	10.200	28,580
2008-35112-18796	Florida A & M University	10.206	95,767
20083532004574	University of Central Florida	10.206	83,746
2008-35320-04574	University of North Florida	10.206	47,281
2009-35102-05043	University of South Florida	10.206	64,853
2009-35200-05000	Florida State University	10.206	72,978
2009-35503-05185	Florida State University	10.206	20,617
591-0770-01	University of Florida	10.206	313
61-4244B	University of Florida	10.206	21,465
G-1494-2	University of Florida	10.206	12
PG08-24791-01	University of Florida	10.206	16,766
RC293-502/4691328	University of Florida	10.206	11,312
S-0000233 Sub07-000752-02	University of Florida University of Florida	10.206 10.206	62,370 19,403
X374356	University of Florida	10.206	46,888
Z510601	University of Florida	10.200	17,747
00056775	University of Florida	10.210	6,326
00072513	University of Florida	10.210	76,425
00084930	University of Florida	10.212	9,664
2007-33610-17963	University of Florida	10.212	126
SDR-PHI-STTR2009-001	Florida International University	10.212	7,444
RD 309-097/4688118	University of Florida	10.215	3,024
RD309-101/4690698	University of Florida	10.215	71
RD309-105/4695338	University of Florida	10.215	226
RD309-105/4695668	University of Florida	10.215	260
2004-38820-15164	Florida A & M University	10.216	60,134
2005-38814-16439	Florida A & M University	10.216	54,367
2007-38814-18497	Florida A & M University	10.216	57,280
2008-38814-04725	Florida A & M University	10.216	41,930
2008-38814-04739 240443D	Florida A & M University University of Florida	10.216 10.216	142,273 2,443
38814-13953-03	Florida A & M University	10.216	2,443 3,375
68-3A75-3-110	Florida A & M University	10.216	23,334
CR-0455-0003	Florida A & M University	10.216	32
C00020062-2	University of South Florida	10.217	30,959
2007-38413-17816	Florida International University	10.220	20,488
2009-38413-05236	Florida International University	10.220	16,543
2008-38422-19209	Florida International University	10.223	57,279
00064630	University of Florida	10.250	1,425
	-		

-

FEDERAL AWARDING AGENCY / AWARD NUMBER	ADMINISTERING AGENCY	CFDA NUMBER	2009-2010 EXPENDITURES
00069672	University of Florida	10.250	16,756
00072992	University of Florida	10.256	7,036
00036698	University of Florida	10.303	10,147
00038816	University of Florida	10.303	19,616
00038868	University of Florida	10.303	354
00056714	University of Florida	10.303	9,460
00057852	University of Florida	10.303	20,379
00062852	University of Florida	10.303	64,901
00064265	University of Florida	10.303	10,580
00068981	University of Florida	10.303	125,906
00069937	University of Florida	10.303	2,419
00069956	University of Florida	10.303	25,875
00073570	University of Florida	10.303	133,023
00082564	University of Florida	10.303	72,416
00083735	University of Florida	10.303	22,680
09-001514-02	University of Florida	10.303	5,240
2004-51130-03114	Florida A & M University	10.303	8,987
2007-1634-06	University of Florida	10.303	9,741
2007-1634-18	University of Florida	10.303	21,480
55705-8825	University of Florida	10.303	43,404
8000021085-AG	Florida A & M University	10.303	47,289
RF330-411/3843868	University of Florida	10.303	39,215
RF332-464/3503708	University of Florida	10.303	4,637
Z792686	University of Florida	10.303	24,395
00076038	University of Florida	10.305	1,140
2006-51160-03409	Florida International University	10.305	9,014
2008-51160-04356	Florida International University	10.305	28,046
00063170	University of Florida	10.307	43,707
00077938	University of Florida	10.309	1,363
00079433	University of Florida	10.309	19,508
00079928	University of Florida	10.309	42,277
00080376	University of Florida	10.309	79,693
00080532	University of Florida	10.309	9,154
00080580	University of Florida	10.309	30,446
00080581	University of Florida	10.309	386
00081615	University of Florida	10.309	114,400
00082120	University of Florida	10.309	19,449
00082121	University of Florida	10.309	20,768
00082122	University of Florida	10.309	93,096
00084482	University of Florida	10.309	175,186
00085425	University of Florida	10.309	64,910
00088797	University of Florida	10.309	3,256
00088799	University of Florida	10.309	21,981
00088801	University of Florida	10.309	12,467
G-1495-1	University of Florida	10.309	44,697
00079505	University of Florida	10.310	144,587
00080303	University of Florida	10.310	73,577
00080357	University of Florida	10.310	45,497
00080616	University of Florida	10.310	36,526
00085015	University of Florida	10.310	1,168
00085270	University of Florida	10.310	5,761
00086060	University of Florida	10.310	18,951
00086631	University of Florida	10.310	15,348
00086725	University of Florida	10.310	16,610
00086976	University of Florida	10.310	2,674
00087495	University of Florida	10.310	12,125
00087501	University of Florida	10.310	12,313
09-001929-03	University of Florida	10.310	10,236
2009-65503-05797	Florida State University	10.310	26,238
2010-65108-20582	Florida State University	10.310	10,804
2010-65206-20617	University of North Florida	10.310	45,126
61-4259A	University of Florida	10.310	43,120
RC293-365/4692028	University of Florida	10.310	13,100
00061188	University of Florida	10.312	202,174
00075788	University of Florida	10.312	181,440
00075789	University of Florida	10.312	54,072
	University of Florida	10.312	34,383
00075791			
00075791 51200-03503-06	Florida A & M University	10.443	26,942

FEDERAL AWARDING AGENCY / AWARD NUMBER	ADMINISTERING AGENCY	CFDA NUMBER	2009-2010 EXPENDITURES
00067410	University of Florida	10.450	15,379
02081352-1-1	Florida State University	10.450	68,015
00058627	University of Florida	10.456	35,635
00065560	University of Florida	10.456	77,713
00073895	University of Florida	10.456	130,805
2007-35201-18398	Florida A & M University	10.479	110,469
00062920	University of Florida	10.500	5,087
2008-0590-11	University of Florida	10.500	29,253
2008-1004-11	University of Florida	10.500	8,403
2008-45200-04421 2009-41520-05565	Florida A & M University	10.500	291,373
45100-08905-07	Florida A & M University Florida A & M University	10.500 10.500	58,820 25
45100-08905-08	Florida A & M University	10.500	7,590
45100-08905-10	Florida A & M University	10.500	903,727
45200-01772-03	Florida A & M University	10.500	444,073
98-EF98-1-8905	Florida A & M University	10.500	599,465
RE675-153/3842658	Florida A & M University	10.500	8,549
RE675-153/3842668	University of Florida	10.500	6,323
TCE 422010	University of Florida	10.500	7,855
TCE 633002	University of Florida	10.500	2,588
UFL08	University of Florida	10.500	45,088
371-3048A-9D001	Florida State University	10.560	31,524
00064259	University of Florida	10.652	4,620
00067888	University of Florida	10.652	20,316
00075699	University of Florida	10.652	16,644
00075813	University of Florida	10.652	8,276
00079211	University of Florida	10.652	5,516
00082191 00082301	University of Florida	10.652 10.652	30,963
00082563	University of Florida University of Florida	10.652	3,366 26,201
00082859	University of Florida	10.652	30,955
00083003	University of Florida	10.652	13,928
ERI34FL01	University of Central Florida	10.652	23,578
SRS06CA 11330150-155	Florida A & M University	10.652	2,046
SRS07DG11330135136	Florida A & M University	10.652	26,003
SRS09DG11330101060	Florida A & M University	10.652	10,359
SRS09-DG-11330101130	Florida A & M University	10.652	15,923
SRS09DG11330135116	Florida A & M University	10.652	79,715
00077235	University of Florida	10.664	5,820
00078792	University of Florida	10.664	15,767
00083266	University of Florida	10.664	5,107
00085885	University of Florida	10.664	30,200
00082703	University of Florida	10.675	31,994
00085847 00068063	University of Florida	10.675 10.680	4,714
00083280	University of Florida University of Florida	10.680	4,049 37,105
00086846	University of Florida	10.688	207
00065643	University of Florida	10.961	207
00074195	University of Florida	10.961	2,124
00077718	University of Florida	10.961	3,884
00083190	University of Florida	10.961	12,011
5831488175	University of Central Florida	10.961	10,042
AGR#58-3148-7-175	Florida Atlantic University	10.961	5,686
00034874	University of Florida	10.UNK	271,765
00037145	University of Florida	10.UNK	14,580
00057002	University of Florida	10.UNK	12,789
00058508	University of Florida	10.UNK	3,074
00058509	University of Florida	10.UNK	38,918
00063548	University of Florida	10.UNK	44,332
00063805 00064982	University of Florida University of Florida	10.UNK 10.UNK	40,574 12,801
00066834	University of Florida	10.UNK	830
00067651	University of Florida	10.UNK	36,552
00071157	University of Florida	10.UNK	176,909
00073203	University of Florida	10.UNK	2,319
00075055	University of Florida	10.UNK	33,923
00080023	University of Florida	10.UNK	117,663
00080043	University of Florida	10.UNK	88,181
00082960	University of Florida	10.UNK	36,829

FEDERAL AWARDING AGENCY / AWARD NUMBER	ADMINISTERING AGENCY	CFDA NUMBER	2009-2010 EXPENDITURES
00083627	University of Florida	10.UNK	11,141
07-JV-11242300-146	Florida State University	10.UNK	8,614
08006	University of Florida	10.UNK	17,312
08-S590-0004-02-C2	Florida A & M University	10.UNK	249,115
09-PA-11080500-001	Florida State University	10.UNK	16,006
14577	University of Central Florida	10.UNK	14,180
200912877-01 2010-02	University of Florida	10.UNK	39,821
401009134	University of Florida Florida A & M University	10.UNK 10.UNK	31,510 17,367
5520015	Florida A & M University	10.UNK	29,081
68-3A75-9-174	Florida A & M University	10.UNK	15,752
AG428353428340010	Florida State University	10.UNK	26,868
AG-4283-D-09-0101	Florida State University	10.UNK	55,613
F33615-02-D-2299	Florida A & M University	10.UNK	5,591
P100913340	Florida A & M University	10.UNK	21,506
RBS-09-26	Florida A & M University	10.UNK	70,471
Total - U. S. Department of Agriculture		-	\$30,590,666
U. S. Department of Commerce			
00074114	University of Florida	11.303	667
00083865	University of Florida	11.303	104,910
08-681-FIU 00060630	Florida International University	11.312 11.417	23,973
00060630/NA06OAR4170014	University of Florida University of West Florida	11.417	62,641 42,663
00060854	University of Florida	11.417	26,657
00060855	University of Florida	11.417	89,220
00060856	University of Florida	11.417	391,528
00060857	University of Florida	11.417	247,710
00060858	University of Florida	11.417	93,106
00060868	University of Florida	11.417	33,300
00063720	University of Florida	11.417	89,956
00063735	University of Florida	11.417	113,651
00069817	University of Florida	11.417	3,639
00072660	University of Florida	11.417	64,065
00073974	University of Florida	11.417	37,122
00073975 00074154	University of Florida University of Florida	11.417 11.417	38,997 72,126
00075362	University of Florida	11.417	14,369
00079933	University of Florida	11.417	2,204
00080399	University of Florida	11.417	1,433
00082368	University of Florida	11.417	4,992
00083296	University of Florida	11.417	24,978
00085674	University of Florida	11.417	5,052
00086816	University of Florida	11.417	2,131
00086818	University of Florida	11.417	5,000
00087199	University of Florida	11.417	2,546
00087200 00087202	University of Florida University of Florida	11.417 11.417	6,443 779
00087204	University of Florida	11.417	35,321
Agreement S355	University of South Florida	11.417	409
PD-09-09,NA06OA4170014	Florida International University	11.417	5,000
R/LR-Q-32 (UF00075829)	University of West Florida	11.417	128,636
R/LR-Q-33	University of South Florida	11.417	38,095
S352	University of South Florida	11.417	8,562
SA7528082-U	University of Florida	11.417	1,506
UF08029,NA06OAR4170014	Florida International University	11.417	46,341
UF08030	Florida Atlantic University	11.417	28,427
UF08033	Florida Atlantic University	11.417	16,770
	Florida Atlantic University	11.417	72,010
UF08037,NA06OAR4170014	Florida International University	11.417	82,917
UF08040,NA060AR4170014 UF10010/FSG PD-10-03	Florida International University Florida Atlantic University	11.417 11.417	85,861 3,410
UF10010/F3G PD-10-03	Florida State University	11.417	709
UF10023	Florida State University	11.417	208
UF8035	Florida Atlantic University	11.417	64,451
00080485	University of Florida	11.419	30,764
00082009	University of Florida	11.419	14,904
00000157	University of Florida	11.419	8,637
00082457	Oniversity of Fiolida		-,

FEDERAL AWARDING AGENCY / AWARD NUMBER	ADMINISTERING AGENCY	CFDA NUMBER	2009-2010 EXPENDITURES
1090083062	University of Central Florida	11.419	736
RM038	Florida Gulf Coast University	11.419	15,290
RM058	University of Central Florida	11.419	3,708
RM093	Florida Gulf Coast University	11.419	189,607
00063451	University of Florida	11.420	30,795
00064638	University of Florida	11.420	14,618
00070865	University of Florida	11.420	14,958
00082511	University of Florida	11.420	21,987
NA07NOS4200050	University of South Florida	11.420	13,966
NA08NOS4200264	Florida State University	11.420	16,454
NA09NOS4200035	Florida Gulf Coast University	11.420	18,827
09-309	Florida State University	11.427	6,885
NA08NMF4270414	Florida State University	11.427	43,225
NA09NMF4270082	Florida Atlantic University	11.427	66,907
2007-13 A/B	Florida State University	11.430	11,653
2007-14	Florida State University	11.430	3,227
2008-01-01-В	Florida Atlantic University	11.430	16,127
5-56675	University of South Florida	11.430	15,708
DG133F06SE5052	University of South Florida	11.430	48
UNC #5-46147	University of South Florida	11.430	22,474
00051021	University of Florida	11.431	12,452
	•		
00070038	University of Florida	11.431	66,128
00070040	University of Florida	11.431	118,170
00072115	University of Florida	11.431	140,507
00079809	University of Florida	11.431	23,314
07-002197-USFL	University of South Florida	11.431	106,086
A100386	Florida State University	11.431	109
NA05OAR4311162	Florida State University	11.431	3,997
NA06OAR4310070	Florida State University	11.431	743,342
NA06OAR4310090	Florida State University	11.431	2,975
NA08OAR4310731	Florida State University	11.431	105,334
NA09OAR4310067	University of South Florida	11.431	38,333
NA09OAR4310170	Florida State University	11.431	47,875
NA09OAR4310184	University of Central Florida	11.431	48,165
WJ133W07SE2958	University of South Florida	11.431	5,597
191001-363558-01	Florida State University	11.432	536,074
4300-005-06	University of Florida	11.432	34,321
NA09OAR4320073	Florida Atlantic University	11.432	274,416
P145893	Florida International University	11.432	8,565
P152910	University of Florida	11.432	145,141
USM-GR02903-002	University of South Florida	11.432	224
00068844	University of Florida	11.433	59,316
00075904	University of South Florida	11.433	16,824
00076062	University of Florida	11.433	43,263
00084477	University of Florida	11.433	13,907
NA07NMF4330120	Florida State University	11.433	105,455
NOAA CRCG 2004	University of South Florida	11.433	2,063
Contract #05176	University of South Florida	11.435	162,186
NAO8NMF4390555	Florida Atlantic University	11.439	4,399
NA06NES4400004	University of South Florida	11.440	40,696
WC133F-06-CQ-0101	University of South Florida	11.440	211,063
NOAACRCG2002	University of South Florida	11.441	3,606
SA(08-09) 16	Florida Atlantic University	11.441	11,854
NEAQ CG #2571	Florida Atlantic University	11.452	20,480
00069692	University of Florida	11.454	89,034
WC133F-10-SE-0772	•		14,115
	Florida State University	11.454	
SUBAWARD 10-019/NA04NMF4550391	Florida Atlantic University	11.455	27,264
NA09OAR4600198	Florida State University	11.460	70,298
NA04NWS4620013	University of Central Florida	11.462	798
015900 320528-01	University of Florida	11.463	6,503
10-141-796431	University of Florida	11.463	617
2006-0104008	University of South Florida	11.463	813
2007-0089-007	University of South Florida	11.463	21,482
25488	University of Central Florida	11.463	4,995
6350a	University of South Florida	11.463	1,903
CSA Job#2245	Florida International University	11.463	20,463
CSA JOB#2245	Florida Atlantic University	11.463	39,126
FLIRLUCF110107	University of Central Florida	11.463	4,312
NFFM7231-8-45996	University of North Florida	11.463	1,760

FEDERAL AWARDING AGENCY / AWARD NUMBER	ADMINISTERING AGENCY	CFDA NUMBER	2009-2010 EXPENDITURES
PO# EP133F09SE4184	University of North Florida	11.463	1,250
S07-66809	Florida State University	11.467	17,526
00061758	University of Florida	11.468	20,318
120000592-10	Florida State University	11.468	10,806
120001503-03	Florida A & M University	11.468	17,744
120001503-08	Florida State University	11.468	59,684
120001515-01	Florida State University	11.468	55,759
120001520-04	University of South Florida	11.468	43,168
NA04NWS4680010	Florida International University	11.468	635,086
NA07NWS4680017	Florida International University	11.468	123,751
00071292	University of Florida	11.472	4
00077131	University of Florida	11.472	2,170
00067116	University of Florida	11.473	314,419
00067117	University of Florida	11.473	26,812
6-6584N	Florida International University	11.473	13,894
CA 07-13	University of South Florida	11.473	121,642
P.O. 08-89 2007-135	University of South Florida	11.473	4,662
S0080023	University of South Florida	11.473	22,235
S451	University of South Florida	11.473	18,788
S452	University of South Florida	11.473	40,823
S551	University of South Florida	11.473	19,280
S552	University of South Florida	11.473	57,065
SURA-2008-004	University of Florida	11.473	10,929
UF-EIES-074030-USF	University of South Florida	11.473	72,255
UNC#: 515180-08-02	University of South Florida	11.473	6,267
06221	University of South Florida	11.478	442,762
08-SC-NOAA-1085	Florida State University	11.478	442,702
21633	Florida State University	11.478	48,148
A0F510		11.478	
DO186624-V2	University of South Florida	11.478	7,840
	University of South Florida		3,030
DO645644	University of South Florida	11.478	1,145
MOA 2005 049	University of South Florida	11.478	104,570
NA06N0S4780105	Florida International University	11.478	1,238
NA06NOS4780070	Florida International University	11.478	12,641
NA06NOS4780147	Florida International University	11.478	12,781
NA06NOS4780230	University of South Florida	11.478	60,700
NA09NOS4780228	Florida International University	11.478	97,682
NA05OAR4811018	Florida A & M University	11.481	52,281
NA06OAR4810164	Florida A & M University	11.481	1,744,185
NA17AE1624	Florida A & M University	11.481	416,570
70NANAB10H023	Florida International University	11.609	9,041
70NANB7H6113	University of Central Florida	11.609	36,270
00005207	University of Florida	11.UNK	5,216
00063126	University of Florida	11.UNK	14
00067501	University of Florida	11.UNK	39,763
00076328	University of Florida	11.UNK	121,961
00084233	University of Florida	11.UNK	3,810
DG133E09SE4107	Florida State University	11.UNK	18,826
DOC/NA17RJ1226/P6970	University of Florida	11.UNK	255,270
GF133F09SE3285	Florida State University	11.UNK	1,799
P010018353	Florida State University	11.UNK	51,796
P010031078	Florida State University	11.UNK	59,229
Total - U. S. Department of Commerce			\$11,665,366
U. S. Department of Defense			
211339	University of Central Florida	12.002	27,087
211345	University of Central Florida	12.002	50,396
00053710	University of Florida	12.114	4,424
00059858	University of Florida	12.114	68
00063352	University of Florida	12.114	97,338
00068813	University of Florida	12.114	144
00069913	University of Florida	12.114	19,979
00072740	University of Florida	12.114	183,055
1209-1077-30-A/W911-SR07C0084	University of North Florida	12.114	141,245
126497 SUB 6415-1012-61-A	Florida Atlantic University	12.114	56,416
126498 SUB 6415-1012-62-A	Florida Atlantic University	12.114	57,189
211206-01	University of North Florida	12.114	22,448
6415101263A	University of Central Florida	12.114	67,853
6415-1012-66-A	Florida Gulf Coast University	12.114	274,766

FEDERAL AWARDING AGENCY / AWARD NUMBER	ADMINISTERING AGENCY	CFDA NUMBER	2009-2010 EXPENDITURES
6415-1012-67-A	Florida Gulf Coast University	12.114	151,881
6415-1012-68-A PO#0000145953	University of West Florida	12.114	35,421
TSR-SHIELD PHASE-II	University of Central Florida	12.114	86,984
W81XWH-04-1-0326	Florida A & M University	12.114	59,161
W912HZ-08-C-0019	University of South Florida	12.114	48,965
W911QX-07-C-0044	University of South Florida	12.116	1,273
00029016	University of Florida	12.300	144,937
00059442	University of Florida	12.300	162
00059450	University of Florida	12.300	1,503
00063145	University of Florida	12.300	72,605
00063155	University of Florida	12.300	100,968
00063633	University of Florida	12.300	92,647
00063637	University of Florida	12.300	51
00063871	University of Florida	12.300	8,954
00064163	University of Florida	12.300	93,749
00064500	University of Florida	12.300	71,416
00064512	University of Florida	12.300	13,384
00066316	University of Florida	12.300	112,441
00066681	University of Florida	12.300	35,585
00066841	University of Florida	12.300	62,614
	· · · · · · · · · · · · · · · · · · ·		
00072232	University of Florida	12.300	93,462
00073904	University of Florida	12.300	32,655
00075178	University of Florida	12.300	102,379
00075179	University of Florida	12.300	54,408
00075365	University of Florida	12.300	58,441
00076857	University of Florida	12.300	96,796
00077020	University of Florida	12.300	328,285
00077956	University of Florida	12.300	45,896
00077957	University of Florida	12.300	37,316
00078896	University of Florida	12.300	130,140
00079386	University of Florida	12.300	268,651
00079387	University of Florida	12.300	4,010
00079438	University of Florida	12.300	7,151
00079887	University of Florida	12.300	299,232
00082170	University of Florida	12.300	35,931
00083388	University of Florida	12.300	33,054
00083389	University of Florida	12.300	61,112
00083401	University of Florida	12.300	37,149
00083623	University of Florida	12.300	499,271
00083624	University of Florida	12.300	35,936
00083625	University of Florida	12.300	101,633
00083630	University of Florida	12.300	39,318
00083631	University of Florida	12.300	46,042
00083632	University of Florida	12.300	43,436
00083634	University of Florida	12.300	91,121
00083713	University of Florida	12.300	63,087
00084012	University of Florida	12.300	32,679
00084696	University of Florida	12.300	23,076
00084697	University of Florida	12.300	6,467
00085121	University of Florida	12.300	13,115
00085857	University of Florida	12.300	5,177
00085994	University of Florida	12.300	10,574
00087146	University of Florida	12.300	108,654
00087147	University of Florida	12.300	5,541
00087295	University of Florida	12.300	1,743
00087627	University of Florida	12.300	12,022
0070SMA116	University of Central Florida	12.300	26,449
042009/0002110			
	Florida State University	12.300	6,137
09-92 2007-140	University of South Florida	12.300	20,915
10-237	University of Central Florida	12.300	70,506
2000056596	Florida Atlantic University	12.300	7,239
2000056661	Florida State University	12.300	31,780
430386-19030	Florida Atlantic University	12.300	24,185
59-001377	University of South Florida	12.300	92,458
956101	University of Florida	12.300	88,812
A9821	University of Florida	12.300	22,911
B-12-M06-S16	University of Florida	12.300	84,385
B3U506471	University of Central Florida	12.300	53,054
DAAD19-01-2-0012	Florida A & M University	12.300	536,472

FEDERAL AWARDING AGENCY /

FEDERAL AWARDING AGENCY / AWARD NUMBER	ADMINISTERING AGENCY	CFDA NUMBER	2009-2010 EXPENDITURES
DAAD19-03-D-0003	Florida A & M University	12.300	918,219
FA87500910222	University of Central Florida	12.300	92,048
FA8750-10-2-0017	Florida Atlantic University	12.300	55,451
HQ0006-07-C-0016	Florida A & M University	12.300	101,816
HSCG32-05-C-R00011	University of South Florida	12.300	29,863
N000014-09-1-0192	Florida State University	12.300	893,241
N00014-01-1-0176	University of South Florida	12.300	36
N000140210024	University of South Florida	12.300	16,709
N00014-03-1-0211 MOD # P00001	Florida Atlantic University	12.300	363
N00014-03-1-0211 MOD# P0003	Florida Atlantic University	12.300	33
N00014-03-1-0612	University of South Florida	12.300	174,752
N00014-04-1-0296	Florida Atlantic University	12.300	146,509
N00014-04-1-0573	University of South Florida	12.300	436,840
N00014-05-1-0360	Florida State University	12.300	118,063
N00014-05-1-0483	University of South Florida	12.300	191,407
N00014-05-1-0604	Florida Atlantic University	12.300	82,868
N000140610446	University of Central Florida	12.300	706,809
N00014-06-1-0461	Florida Atlantic University	12.300	111,343
N00014-06-1-0576	Florida State University	12.300	74,900
N00014-06-1-0585	University of South Florida	12.300	4,741
N00014-06-1-0991	Florida A & M University	12.300	4,475
N000140710098	University of Central Florida	12.300	439,740
N00014-07-1-0189	Florida State University	12.300	6,468
N00014-07-1-0357	Florida International University	12.300	72,108
N00014-07-1-0538	Florida International University	12.300	44,659
N00014-07-1-0569 N00014-07-1-0599	Florida State University	12.300	202,862
	Florida State University	12.300	272,116
N00014-07-1-0794	University of South Florida	12.300	68,561
N00014-07-1-0800	University of South Florida	12.300	164,153
N00014-07-1-0802	University of South Florida	12.300	183,599
N00014-07-1-0890	University of South Florida	12.300	248,167
N00014-07-1-0951	University of South Florida	12.300	186,719
N00014-07-1-0965	Florida Atlantic University	12.300	156,121
N00014-07-1-1034	Florida State University	12.300	63,375
N00014-07-1-1065	University of South Florida	12.300	47,267
N00014-08-1-0026	Florida Atlantic University	12.300	173,118
N00014-08-1-0080	Florida State University	12.300	7,952,198
N00014-08-1-0177	Florida State University	12.300	57,357
N00014-08-1-0288	Florida International University	12.300	141,276
N00014-08-1-0326	Florida International University	12.300	280,304
N00014-08-1-0360	Florida State University	12.300	189,171
N00014-08-1-0494	Florida International University	12.300	85,645
N00014-08-1-0574	Florida State University	12.300	57,254
N00014-08-1-0663	Florida State University	12.300	29,026
N00014-08-1-0742	Florida State University	12.300	21,382
N00014-08-1-0805	Florida State University	12.300	609,600
N00014-08-1-0914	University of South Florida	12.300	401,886
N000140811088 FCAAP	University of Central Florida	12.300	35,034
N00014-08-1-1122	Florida Atlantic University	12.300	42,949
N000140811246	University of Central Florida	12.300	100,849
N00014-09-0317	Florida Atlantic University	12.300	100,270
N00014-09-1-0159	Florida Atlantic University	12.300	174,492
N00014-09-1-0244	University of South Florida	12.300	200,521
N00014-09-1-0260	Florida State University	12.300	977,883
N00014-09-1-0317	Florida Atlantic University	12.300	747,394
N00014-09-1-0429 FCA	University of Central Florida	12.300	129,061
N00014-09-1-0506	Florida Atlantic University	12.300	85,973
N00014-09-1-0527	Florida Atlantic University	12.300	256,507
N00014-09-1-0547	Florida Atlantic University	12.300	22,410
N00014-09-1-0549	Florida Atlantic University	12.300	184,217
N00014-09-1-0587	Florida State University	12.300	114,700
N00014-09-1-0714	Florida Atlantic University	12.300	1,609,485
N00014-09-1-0718	University of South Florida	12.300	283,808
N00014-09-1-0731	University of South Florida	12.300	82,962
N00014-09-1-0732	University of South Florida	12.300	123,778
N00014-09-1-0732 N00014-09-1-1003	Florida State University	12.300	72,494
N00014-09-1-1003	University of South Florida	12.300	164,569
	University of Central Florida	12.300	
N00014-09-1-1043 N00014-09-1-1096			57,211
1000014-03-1-1030	Florida State University	12.300	558,869

FEDERAL AWARDING AGENCY / AWARD NUMBER	ADMINISTERING AGENCY	CFDA NUMBER	2009-2010 EXPENDITURES
N00014-09-1-1097	Florida State University	12.300	617,318
N00014-09-C-0144	Florida State University	12.300	320,577
N00014-10-1-0111	Florida State University	12.300	22,934
N000141010113	University of Central Florida	12.300	134,252
N000141010258	University of Central Florida	12.300	129,244
N00014-10-1-0272	Florida International University	12.300	9,570
N000141010433	University of Central Florida	12.300	51,179
N00014-10-1-0472	Florida Atlantic University	12.300	85,388
N00014-10-1-0519	University of South Florida	12.300	17,721
N00014-10-1-0668	University of South Florida	12.300	14,947
N00014-8-1-1156	Florida State University	12.300	574,055
N-00140-06-C-0100	University of West Florida	12.300	406,243
N0016407C6972	University of Central Florida	12.300	13
N00173061G036	University of Central Florida	12.300	25,144
N00173-06-1G901	Florida Gulf Coast University	12.300	19
N00173-06-2-C006	University of South Florida	12.300	2,740
N00173-06-2-C902	Florida State University	12.300	162,158
N00173-08-2-C002	University of South Florida	12.300	135,559
N00173-09-2-C013	University of South Florida	12.300	11,803
N00174-10-M-0098	Florida State University	12.300	4,318
N00189-09-P-Z995	University of West Florida	12.300	79,777
N00244-07-1-0023	University of South Florida	12.300	112,980
N00244-09-1-0090	Florida Atlantic University	12.300	5,400
N6133905D0014	University of Central Florida	12.300	282
N6833508C0232	University of Central Florida	12.300	138,869
N69450-09-CA-0001	Florida State University	12.300	36,183
N69450-09-CA-0002	Florida State University	12.300	28,725
N69450-10-2-0101	Florida State University	12.300	9,708
NN00014-09-M-0284 P768732	University of Central Florida University of South Florida	12.300 12.300	21,000 381
P793774	University of South Florida	12.300	7,326
R01235	Florida Atlantic University	12.300	44,214
R01236	Florida International University	12.300	23,061
R7473G1	University of Central Florida	12.300	106,408
R7473-G3	University of Florida	12.300	19,513
RA306-S11	University of Florida	12.300	29,414
S367574	University of Central Florida	12.300	121,246
S54110035007/POAZ400	University of Central Florida	12.300	144,094
SPO31608	University of Central Florida	12.300	1,005
W9113M-05-C-0193	Florida A & M University	12.300	990,766
W911NF-06-1-0498	Florida A & M University	12.300	15,048
W911NF-08-2-0008	Florida A & M University	12.300	566,063
W911QX07P0879	Florida A & M University	12.300	2,640
W91CRB-06-C-5002	Florida International University	12.300	77,784
WILLIAM & MARY UF355	University of Florida	12.300	4
Z891901	Florida State University	12.300	114,469
00063066	University of Florida	12.351	34,583
00063067	University of Florida	12.351	107,502
00069246	University of Florida	12.351	171,077
00072216	University of Florida	12.351	198,574
00078107	University of Florida	12.351	25,623
00079484	University of Florida	12.351	45,557
00081659	University of Florida	12.351	16,817
00083278	University of Florida	12.351	9,845
889236-873Y	University of Florida	12.351	38,101
HDTRA-10-1-0009 HDTRA1-08-1-0030	Florida Gulf Coast University University of South Florida	12.351 12.351	35,960 337,375
HDTRA1-08-C-0035	University of South Florida	12.351	372,111
HDTRA1-09-0004	Florida Gulf Coast University	12.351	639,610
N00178-09-C-3009	Florida Gulf Coast University	12.351	267,580
OSRP-08012-20071-1/PO#P0032863	University of West Florida	12.351	22,931
PT103939-SC101602	Florida A & M University	12.351	80,351
W911SR-07-C-0099	University of North Florida	12.360	77,367
WC133W05CN1005	Florida International University	12.401	117,765
00049176	University of Florida	12.420	40,342
00057413	University of Florida	12.420	29,840
00057414	University of Florida	12.420	21,061
00061905	University of Florida	12.420	28,136
00061910	University of Florida	12.420	21,876
			,

FEDERAL AWARDING AGENCY / AWARD NUMBER	ADMINISTERING AGENCY	CFDA NUMBER	2009-2010 EXPENDITURES
00061972	University of Florida	12.420	98,697
00064581	University of Florida	12.420	21,788
00066776	University of Florida	12.420	54,055
00068044	University of Florida	12.420	166,102
00073709	University of Florida	12.420	8,500
00076830	University of Florida	12.420	289,529
00077502	University of Florida	12.420	120,298
00081560	University of Florida	12.420	52,685
00088438	University of Florida	12.420	34,379
00088888	University of Florida	12.420	9,194
09-215060	University of Central Florida	12.420	2,579
341952-017	University of South Florida	12.420	19,199
463080	University of Florida	12.420	554
DAMD17-01-2-0060	Florida State University	12.420	20,334
DAMD170210032	University of Central Florida	12.420	169
DAMD17-03-1-004	Florida Atlantic University	12.420	226,250
IPA	University of Central Florida	12.420	281,441
M109449	University of Central Florida	12.420	57,629
UM 08-01-064	University of South Florida	12.420 12.420	36,623
W81XWH-05-1-0585 W81XWH-07-1-0026	University of South Florida Florida A & M University	12.420	400,698 73,173
W81XWH0710236	University of Central Florida	12.420	154,780
W81XWH-07-1-0276	University of South Florida	12.420	217,930
W81XWH-07-1-0363	Florida State University	12.420	203,632
W81XWH-07-1-0417	Florida International University	12.420	364,496
W81XWH-07-1-0633	University of South Florida	12.420	61,541
W81XWH-07-1-0708	University of South Florida	12.420	460,826
W81XWH-07-2-0114	Florida State University	12.420	6,263
W81XWH-08-2-0190	University of South Florida	12.420	113,712
W81XWH-09-1-004	Florida International University	12.420	31,200
W81XWH-09-1-0574	University of South Florida	12.420	109,844
W81XWH-09-1-0737	Florida State University	12.420	47,440
W81XWH-09-2-0175	University of South Florida	12.420	143,348
W81XWH-10-2-0024	Florida State University	12.420	5,263
W91ZSQ-5323-N717	Florida International University	12.420	49,440
00053397	University of Florida	12.431	5,452
00057482	University of Florida	12.431	74,702
00059371	University of Florida	12.431	93,550
00063592	University of Florida	12.431	85,135
00064323	University of Florida	12.431	101,530
00064399	University of Florida	12.431	93,197
00066224	University of Florida	12.431	104,238
00066274 00066282	University of Florida University of Florida	12.431	23,747
00066647	University of Florida	12.431 12.431	120,454 402,994
00069012	University of Florida	12.431	277,858
00072408	University of Florida	12.431	140,693
00073667	University of Florida	12.431	45,337
00074376	University of Florida	12.431	85,840
00074520	University of Florida	12.431	332,839
00075548	University of Florida	12.431	677,904
00076238	University of Florida	12.431	129,726
00076796	University of Florida	12.431	152,700
00079941	University of Florida	12.431	96,000
00081161	University of Florida	12.431	161,690
00081455	University of Florida	12.431	122,006
00082683	University of Florida	12.431	6,608
00083311	University of Florida	12.431	69,046
00083875	University of Florida	12.431	112,217
00085642	University of Florida	12.431	49,504
05-655K-0000	University of South Florida	12.431	122,552
05S-0921	University of South Florida	12.431	546
5710002483	University of Florida	12.431	21,495
96975582012005000	University of Central Florida	12.431	233,132
986016-873Y	University of Florida	12.431	96,546
Award Letter, JETS UNITE 2008	Florida International University	12.431	10,336
Award letter, JETS UNITE 2010	Florida International University	12.431	2,492
DAAD1702C0097 DAAD190010165	University of Central Florida University of Central Florida	12.431 12.431	158,873 4,920
01010100	onversity of Central Florida	12.401	4,320

FEDERAL AWARDING AGENCY /

FEDERAL AWARDING AGENCY / AWARD NUMBER	ADMINISTERING AGENCY	CFDA NUMBER	2009-2010 EXPENDITURES
E-21-6RT-6	Florida Atlantic University	12.431	14,269
HTC 2004-2005	University of South Florida	12.431	247
N0463A-08-M-0007	University of South Florida	12.431	30,557
RA752-G1	Florida State University	12.431	5,623
W3194Q-07-P-0708	University of South Florida	12.431	3,144
W31P4Q-08-C-0387	University of South Florida	12.431	18,052
W911- NF-07-1-0154	Florida Atlantic University	12.431	35,524
W911NF-04-1-0268	Florida State University	12.431	13,430
W911NF-04-1-0368	Florida A & M University	12.431	5,942
W911NF0510090	University of Central Florida	12.431	9,080
W911NF-05-1-0391	Florida International University	12.431	4,226
W911NF0610283	University of Central Florida	12.431	1,085,810
W911NF-06-1-0328	Florida International University	12.431	64,567
W911NF0610446	University of Central Florida	12.431	1,358,049
W911NF-06-1-0446	Florida A & M University	12.431	29,209
W911NF0710205	University of Central Florida	12.431	200,945
W911NF-07-1-0283	University of South Florida	12.431	24,849
W911NF-08-1-0100	Florida State University	12.431	59,764
W911NF0810168	University of Central Florida	12.431	114,892
W911NF0810196	University of Central Florida	12.431	110,865
W911NF-08-1-0276	University of South Florida	12.431	106,060
W911NF0810327	University of Central Florida	12.431	208,684
W911NF0810411	University of Central Florida	12.431	10,362
W911NF-08-1-0426	Florida International University	12.431	241,208
W911NF-08-1-0439	Florida International University	12.431	23,482
W911NF-09-1-0018	University of South Florida	12.431	123,576
W911NF0910188	University of Central Florida	12.431	10,177
W911NF-09-1-0255	University of Central Florida	12.431	53,157
W911NF-09-1-0338	Florida State University	12.431	151,078
	University of Central Florida	12.431	68,931
W911NF-09-1-0500	•		
W911NF-09-1-0568	Florida A & M University	12.431	35,498
W911NF-09-2-0004	New College of Florida	12.431	417,397
W911NF1010063	University of Central Florida	12.431	12,991
W911SR-06-2-0001	University of South Florida	12.431	405,779
W91WAW07C0047	University of Central Florida	12.431	12,529
Z885903	University of Central Florida	12.431	392,639
00070934	University of Florida	12.630	198,941
00070935	University of Florida	12.630	96,678
00070936	University of Florida	12.630	118,728
00073861	University of Florida	12.630	88,642
00073862	University of Florida	12.630	121,664
00073863	University of Florida	12.630	67,571
00075029	University of Florida	12.630	87,915
00075030	University of Florida	12.630	52,025
00075031	University of Florida	12.630	128,886
00078739	University of Florida	12.630	60,058
FA9550-07-1-0344	Florida International University	12.630	5,220
HM 1582-09-1-0011	Florida International University	12.630	15,774
HM15820810021	University of Central Florida	12.630	163,113
HM1582-09-1-0028	Florida A & M University	12.630	35,360
Project Order #2	University of South Florida	12.630	42,030
W911NF-10-2-0016	Florida A & M University	12.630	2,995
W912HZ-09-2-0022	Florida Atlantic University	12.630	65,907
W912HZ-10-2-0024	Florida Atlantic University	12.630	4,777
00006247	University of Florida	12.800	26
00048132	University of Florida	12.800	31
00049344	University of Florida	12.800	126,232
00049649	University of Florida	12.800	1,834
00049654	University of Florida	12.800	27,942
00059526	University of Florida	12.800	71,178
00061008	University of Florida	12.800	20,550
00061886	University of Florida	12.800	170,671
00062764	University of Florida	12.800	182,874
00062765	University of Florida	12.800	21,631
00065791	University of Florida	12.800	188,856
00066533	University of Florida	12.800	125,707
00066984	University of Florida	12.800	176,872
00068023	University of Florida	12.800	165,627
	-		

FEDERAL AWARDING AGENCY / AWARD NUMBER	ADMINISTERING AGENCY	CFDA NUMBER	2009-2010 EXPENDITURES
00070195	University of Florida	12.800	103,394
00072586	University of Florida	12.800	64,348
00072916	University of Florida	12.800	2,560
00073600	University of Florida	12.800	3,740
00073601	University of Florida	12.800	15,410
00074015	University of Florida	12.800	199,302
00074060	University of Florida	12.800	21,833
00074138	University of Florida	12.800	84,605
00074139	University of Florida	12.800	12,858
00074317	University of Florida	12.800	58,700
00074411	University of Florida	12.800	1,720
00075795	University of Florida	12.800	56,354
00075847	University of Florida	12.800	10,184
00075874	University of Florida	12.800	88,670
00075876	University of Florida	12.800	90,920
00077442	University of Florida	12.800	102,046
00077443	University of Florida	12.800	28,850
00078007	University of Florida	12.800	19,267
00078764	University of Florida	12.800	21,528
00079002	University of Florida	12.800	59,608
00079134	University of Florida	12.800	157,242
00079157	University of Florida	12.800	165,341
00079410	University of Florida	12.800	36,596
00079440	University of Florida	12.800	27,998
00079441	University of Florida	12.800	37,747
00079442	University of Florida	12.800	3,945
00079443	University of Florida	12.800	51,583
00079444	University of Florida	12.800	50,513
00079584	University of Florida	12.800	162,744
00079664	University of Florida	12.800	37,566
00080642	University of Florida	12.800	101,535
00081067	University of Florida	12.800	97,387
00081185	University of Florida	12.800	10,008
00081276	University of Florida	12.800	36,494
00081277	University of Florida	12.800	16,369
00081500	University of Florida	12.800	39,749
00082069	University of Florida	12.800	50,588
00082157	University of Florida	12.800	61,609
00082774	University of Florida	12.800	28,737
00083418	University of Florida	12.800	23,537
00085684	University of Florida	12.800	43,434
00085686	University of Florida	12.800	37,082
00086594	University of Florida	12.800	23,404
00086601	University of Florida	12.800	20,450
00086899	University of Florida	12.800	999
00087801	University of Florida	12.800	3,162
00087921	University of Florida	12.800	8,748
07-C-3710.001/C297	University of Florida	12.800	17,363
08-00068614	University of Florida	12.800	2,508
09-00071703	University of Florida	12.800	331,981
09-00074278	University of Florida	12.800	47,060
091	University of Florida	12.800	12,600
10-056	University of Florida	12.800	9,845
18131-S2	University of Florida	12.800	330,494
217000524026555	Florida State University	12.800	74,213
24407340-44793-D	Florida State University	12.800	38,743
3000781177	University of Florida	12.800	221,785
4104-18066	University of Florida	12.800	34,531
430457-19300	University of Florida	12.800	50,708
444286P8061715	University of Central Florida	12.800	346,073
	University of Florida	12.800	27,422
AIR FORCE PHASE II	University of Central Florida	12.800	18,210
C09-00186	University of Florida	12.800	25,365
DOS-84692-OF	Florida International University	12.800	515
FA 9550-10-1-0134	Florida International University	12.800	400
FA252109P0154	University of Central Florida	12.800	9,953
FA4819-09-P-0315	Florida A & M University	12.800	735
FA8650-07-C-5059	Florida A & M University	12.800	375
FA8650-08-C-6811	Florida State University	12.800	59,034

FEDERAL AWARDING AGENCY /

EDERAL AWARDING AGENCY / WARD NUMBER	ADMINISTERING AGENCY	CFDA NUMBER	2009-2010 EXPENDITURE
FA86500922940	University of Central Florida	12.800	74,839
FA8650-09-M-1597	University of Central Florida	12.800	13,937
FA8650-09-M-5605	University of Central Florida	12.800	24,691
FA8651-05-1-0002	Florida State University	12.800	24,933
FA8651-09-1-0002	Florida State University	12.800	1,354
FA8651-09-1-0003	University of Central Florida	12.800	21,243
FA8651-09-1-0022	Florida State University	12.800	19,036
FA945109C0344	University of Central Florida	12.800	12,737
FA9451-09-M-0039	University of Central Florida	12.800	4,601
FA9451-10-C-0006	University of Central Florida	12.800	52,242
FA9550-05-1-0271	Florida State University	12.800	110,171
FA95500610455	University of Central Florida	12.800	82,655
FA9550-06-1-0474	Florida State University	12.800	157,487
FA9550-07-1-0023	University of Central Florida	12.800	47,317
FA9550-08-1-0119	Florida A & M University	12.800	82,500
FA9550-08-1-0287	Florida International University	12.800	433,788
FA95500810335	University of Central Florida	12.800	65,733
FA9550-08-1-0415	Florida State University	12.800	212,338
FA9550-08-C-0071			884
	University of Central Florida University of South Florida	12.800 12.800	80,168
FA9550-09-1-0080			
FA9550-09-1-0122	University of Central Florida	12.800	43,015
FA95500910170	University of Central Florida	12.800	202,267
FA9550-09-1-0297	Florida International University	12.800	87,995
FA9550-09-1-0301	Florida State University	12.800	134,300
FA9550-09-1-0353	Florida A & M University	12.800	85,699
FA9550-09-1-0450	University of Central Florida	12.800	105,013
FA95500910525	University of Central Florida	12.800	66,678
FA9550-09-1-0544	Florida International University	12.800	89,500
FA95500910628	University of Central Florida	12.800	145,091
FA95501010030	University of Central Florida	12.800	18,286
FA9550-10-1-0040	Florida A & M University	12.800	36,913
FA9550-10-1-0230	Florida State University	12.800	847
ITC	University of Florida	12.800	7
N00019-03-D-0004	Florida International University	12.800	3,677
RF01065213	Florida State University	12.800	107,919
SA1012023	University of Central Florida	12.800	71,585
VAATE DO-3	University of Florida	12.800	8,761
W74V8H-05-C-0055	Florida International University	12.800	2,520
W74V8H-06-C-0062	Florida International University	12.800	7,764
00065543	University of Florida	12.901	568
00065614	University of Florida	12.901	7,694
00070092	University of Florida	12.901	10,585
00074810	University of Florida	12.901	608
00079358	University of Florida	12.901	72,340
00088026	University of Florida	12.901	22,796
H98230-07-1-0131	Florida A & M University	12.901	95,800
H98230-08-1-0058	Florida State University	12.901	26,460
H982300910055	University of Central Florida	12.901	23,036
H982300910079	University of Central Florida	12.901	24,071
H982301010169	University of Central Florida	12.901	759
H98230-10-1-0191	Florida State University	12.901	14,144
H98230-10-1-0208	Florida State University	12.901	14,302
H98230-09-1-0389	Florida State University	12.902	43,824
	University of Florida	12.902	167,965
00068318	University of Florida		
00068320 00068488	University of Florida University of Florida	12.910 12.910	19,355
			34,040
00072814	University of Florida	12.910	183,250
00076067	University of Florida	12.910	159,852
00078463	University of Florida	12.910	203,910
00079449	University of Florida	12.910	119,072
00081915	University of Florida	12.910	249,371
00082784	University of Florida	12.910	208,492
00087296	University of Florida	12.910	9,247
00088739	University of Florida	12.910	69,547
00088740	University of Florida	12.910	8,601
0600001561	University of South Florida	12.910	1
06-692-S1	Florida State University	12.910	15,584
0822-OPEN BAA-FP-131	Florida Atlantic University	12.910	149,644
2009-2185	University of Florida	12.910	93,397

FEDERAL AWARDING AGENCY /
AWARD NUMBER

EDERAL AWARDING AGENCY / WARD NUMBER	ADMINISTERING AGENCY	CFDA NUMBER	2009-2010 EXPENDITURE
4400157271	University of Central Florida	12.910	10,017
4500367520	University of South Florida	12.910	1,225
709372 SLIN 100	University of Florida	12.910	21,382
952551	University of Central Florida	12.910	102,702
956188	University of Central Florida	12.910	18,643
DAAD1702C0097	University of Central Florida	12.910	74,683
FA95500510397	University of Central Florida	12.910	2,384
FA95500510487	University of Central Florida	12.910	2,304
			912
GSA BLDG INSPECTIONS TAMPA	University of Central Florida	12.910	
HR0011-08-1-0036	Florida International University	12.910	59,381
HR00110810059	University of Central Florida	12.910	44,257
HR0011-08-1-0087	University of South Florida	12.910	478,841
HR0011-08-C-0111	University of Central Florida	12.910	421,231
HR00110910023	University of Central Florida	12.910	87,133
HR0011-09-1-0045	University of Central Florida	12.910	203,485
HR001109C0089	University of Central Florida	12.910	1,779,568
HR00111010055	University of Central Florida	12.910	29,820
PA	University of Central Florida	12.910	144,400
PA AGREEMENT	University of Central Florida	12.910	386,073
MDA972-03-C-0022	Florida A & M University	12.910	64
N00039-06-C-0062	University of South Florida	12.910	58,911
V6133905D0014/DO1	University of Central Florida	12.910	181,567
N66001-09-1-2105	Florida State University	12.910	72,170
NBCHC080101	University of Central Florida	12.910	210,966
RA231G1	University of Central Florida	12.910	94,413
	University of Central Florida		
V911NF0420012	5	12.910	99,816
V911NF-05-2-0028	University of South Florida	12.910	357
W91CRB08C0029	University of Central Florida	12.910	97,534
V91WAW08C0008	University of Central Florida	12.910	11,726
V91WAW08C0028	University of Central Florida	12.910	162,374
0029555	University of Florida	12.UNK	12
00048006	University of Florida	12.UNK	179,555
00055989	University of Florida	12.UNK	105,747
00056222	University of Florida	12.UNK	340,726
00056990	University of Florida	12.UNK	115,751
00056991	University of Florida	12.UNK	2,717
00059009	University of Florida	12.UNK	11,108
00065977	University of Florida	12.UNK	54
00068957	University of Florida	12.UNK	192,883
00072983	University of Florida	12.UNK	16,900
00072993	University of Florida	12.UNK	15,624
0073194	University of Florida	12.UNK	17,314
0073235	University of Florida	12.UNK	99,82
0073308	University of Florida	12.UNK	2,44
0073318	University of Florida	12.UNK	37,26
0073636	University of Florida	12.UNK	26,37
0073639	University of Florida	12.UNK	794
0074267	University of Florida	12.UNK	154,00
0074271	University of Florida	12.UNK	2,47
0074923	University of Florida	12.UNK	4,14
0075390	University of Florida	12.UNK	90,77
0076650	University of Florida	12.UNK	14,53
0078961	University of Florida	12.UNK	326,36
0079040	University of Florida	12.UNK	5,66
0079214	University of Florida	12.UNK	40.93
0079735	University of Florida	12.UNK	30,00
0079793	University of Florida	12.UNK	165,32
0080281	University of Florida	12.UNK	378,98
0081248	University of Florida	12.UNK	155,91
0081574	University of Florida	12.UNK	35,00
0082109	University of Florida	12.UNK	32,25
0083607	University of Florida	12.UNK	6,19
0083622	University of Florida	12.UNK	59,97
0083902	University of Florida	12.UNK	8,30
0085384	University of Florida	12.UNK	21,56
0086119		12.UNK	33,39
	University of Florida		
0086123	University of Florida	12.UNK	50,963
0088032	University of Florida	12.UNK	7,20
08-AZ178/04WERC32SWF	University of Florida	12.UNK	11,26

09-15 Florida 09-16 Florida 09-5568-062-01-C1 Florida 100005MC University 10-04 Florida 10185282009 University 1040271-147995 University 1040271-147995 University 10902001 University 1130-2 University 1209-1097-00-C/W911-SR09C0005 University 17529-S1 Unive 217000524025848 Florida 24914416HC4W00000005 University 32701 University 4400137548 University 4501382 University 5819851/6823831 University 6801 University 6801 University 7500071239 University 7500071239 University 7621 University 800500X10 University 800500X10 University 800500X10 University 800500X10 University 800001649	NISTERING GENCY	CFDA NUMBER	2009-2010 EXPENDITURES
09-15 Florida 09-16 Florida 09-S568-062-01-C1 Florida 100005MC University 10-04 Florida 10185282009 University 1040271-147995 University 1040271-147995 University 10902001 University 115001 University 1209-1097-00-C/W911-SR09C0005 University 17529-S1 Unive 24914416HC4W00000005 University 320557A University 320557A University 4400137548 University 4501382 University 5819851/6823831 University 651200 University 6801 University 7500071239 University 7500074768 University 7621 University 800500X10 University 800500X10 University 800500X10 University 800500X10 University 800500X10	rsity of Florida	12.UNK	30,577
09-16 Florida 09-S568-062-01-C1 Florida 100005MC University 10-04 Florida 10185282009 University 1040271-147995 University 10902001 University 115001 University 1130-2 University 1209-1097-00-C/W911-SR09C0005 Universit 17529-S1 Universit 24914416HC4W0000005 University 332701 University 332701 University 4400137548 University 4501382 University 681200 University 681200 University 7500071239 University 7500074768 University 7621 University 800500X10 University 800500X10 University 901361 University 901361 University 901361 University 910435 University	State University	12.UNK	1,297
100005MC University 10-04 Florida 10185282009 University 1040271-147995 University 10902001 University 1115001 University 11209-1097-00-C/W911-SR09C0005 University 17529-S1 Unive 24914416HC4W00000005 University 236957A University 332701 University 4400137548 University 4501382 University 5819851/6823831 University 6801 University 7500071239 University 7500074768 University 800500X10 University 8100001649 University 901361 University 901361 University 901435 University	State University	12.UNK	2,295
10-04 Florida 10185282009 University 1040271-147995 Unive 10902001 University 1115001 University 1130-2 Unive 1209-1097-00-C/W911-SR09C0005 University 17529-S1 Unive 24914416HC4W00000005 University 24914416HC4W00000005 University 332701 University 4400137548 University 4501382 University 5819851/6823831 University 6801 University 689-2 University 7500071239 University 7500074768 University 800500X10 University 8100001649 University 901361 University 901361 University 90235101 University	State University	12.UNK	31,434
10185282009 University 1040271-147995 Unive 10902001 University 1115001 University 1130-2 Unive 1209-1097-00-C/W911-SR09C0005 University 17529-S1 Unive 24914416HC4W00000005 University 24914416HC4W00000005 University 332701 University 4400137548 University 4501382 University 5819851/6823831 University 651200 University 689-2 University 7500071239 University 7500071239 University 7500074768 University 800500X10 University 800500X10 University 901361 University 901361 University 901361 University 910435 University	of Central Florida	12.UNK	15,538
1040271-147995 Unive 10902001 University 1115001 University 1130-2 Unive 1209-1097-00-C/W911-SR09C0005 University 17529-S1 Unive 217000524025848 Florida 24914416HC4W00000005 University 236917 Florida 280557A University 332701 University 4400137548 University 4501382 University 5819851/6823831 University 651200 University 689-2 University 7500071239 University 7500074768 University 800500X10 University 800500X10 University 800500X10 University 901361 University 901361 University 90235101 University	State University	12.UNK	353
10902001 University 1115001 University 1130-2 University 1209-1097-00-C/W911-SR09C0005 University 17529-S1 University 217000524025848 Florida 24914416HC4W00000005 University 3280557A University 332701 University 4400137548 University 4501382 University 5819851/6823831 University 6801 University 6802 University 7500071239 University 7500074768 University 800500X10 University 800500X10 University 901361 University 90235101 University 910435 University	of Central Florida	12.UNK	104,177
1115001 University 1130-2 Unive 1209-1097-00-C/W911-SR09C0005 Universit 17529-S1 Unive 217000524025848 Florida 24914416HC4W0000005 Unive 2736917 Florida 280557A University 332701 University 4400137548 University 4501382 University 5819851/6823831 University 6801 University 6802 University 7500071239 University 7500074768 University 800500X10 University 800500X10 University 800500X10 University 901361 University 90235101 University 910435 University	rsity of Florida	12.UNK	33,439
1130-2 Unive 1209-1097-00-C/W911-SR09C0005 Universit 17529-S1 Unive 217000524025848 Florida 24914416HC4W0000005 Unive 2736917 Florida 280557A University 332701 University 4400137548 University 4501382 University 5819851/6823831 University 651200 University 680-2 University 7500071239 University 7500074768 University 800500X10 University 800500X10 University 901361 University 90235101 University 910435 University	of Central Florida	12.UNK	213,006
1209-1097-00-C/W911-SR09C0005 Universiti 17529-S1 Unive 217000524025848 Florida 24914416HC4W0000005 Unive 2736917 Florida 280557A University 332701 University 4400137548 University 4501382 University 5819851/6823831 University 651200 University 6801 University 689-2 University 7500071239 University 7500074768 University 800500X10 University 8100001649 University 901361 University 90235101 University	of Central Florida	12.UNK	120,648
17529-S1 Unive 217000524025848 Florida 24914416HC4W0000005 Unive 2736917 Florida 280557A University 322701 University 4400137548 University 4501382 University 5819851/6823831 University 651200 University 6801 University 689-2 University 7500071239 University 7500074768 University 800500X10 University 8000001649 University 901361 University 90235101 University	rsity of Florida	12.UNK	8
217000524025848 Florida 24914416HC4W0000005 Unive 2736917 Florida 280557A University 332701 University 4400137548 University 4501382 University 5819851/6823831 University 651200 University 6801 University 7500071239 University 7500071239 University 7500074768 University 800500X10 University 8100001649 University 901361 University 901361 University 910435 University	y of North Florida	12.UNK	34,972
24914416HC4W00000005 Unive 2736917 Florida 280557A University 332701 University 4400137548 University 4501382 University 5819851/6823831 University 66801 University 689-2 University 7500071239 University 7500074768 University 800500X10 University 8100001649 University 901361 University 90235101 University	rsity of Florida	12.UNK	6,497
2736917 Florida 280557A University 332701 University 4400137548 University 4501382 University 5819851/6823831 University 651200 University 689-2 University 7500071239 University 7500074768 University 800500X10 University 8100001649 University 901361 University 90235101 University	State University	12.UNK	104,036
280557A University 332701 University 4400137548 University 4501382 University 5819851/6823831 University 651200 University 6801 University 688-2 University 7500071239 University 7500074768 University 7621 University 800500X10 University 8100001649 University 901361 University 90235101 University 910435 University	rsity of Florida	12.UNK	54,438 991
332701 University 4400137548 University 4501382 University 5819851/6823831 University 651200 University 6801 University 6802 University 7102 University 7500071239 University 7621 University 800500X10 University 8100001649 University 901361 University 90235101 University 910435 University	State University	12.UNK 12.UNK	56,548
4400137548 University 4501382 University 5819851/6823831 University 651200 University 6801 University 688-2 University 7102 University 7500071239 University 7621 University 800500X10 University 8100001649 University 901361 University 90235101 University 910435 University		12.UNK	29,993
4501382 University 5819851/6823831 University 651200 University 6801 University 689-2 University 7102 University 7500071239 University 7621 University 800500X10 University 8100001649 University 901361 University 90235101 University 910435 University		12.UNK	1,799
5819851/6823831 University 651200 University 6801 University 689-2 University 7102 University 7500071239 University 7500074768 University 7621 University 800500X10 University 8100001649 University 901361 University 90235101 University 910435 University	of Central Florida	12.UNK	159,977
651200 University 6801 University 689-2 University 7102 University 7500071239 University 7500074768 University 7621 University 800500X10 University 8100001649 University 901361 University 90235101 University 910435 University	of Central Florida	12.UNK	53,433
6801 University 689-2 University 7102 University 7500071239 University 7500074768 University 7621 University 800500X10 University 8100001649 University 901361 University 90235101 University 910435 University	of Central Florida	12.UNK	27,156
689-2 University 7102 University 7500071239 University 7500074768 University 7621 University 800500X10 University 8100001649 University 901361 University 90235101 University 910435 University	of Central Florida	12.UNK	105
7102 University 7500071239 University 7500074768 University 7621 University 800500X10 University 8100001649 University 901361 University 90235101 University 910435 University	of Central Florida	12.UNK	157,224
7500071239 University 7500074768 University 7621 University 800500X10 University 8100001649 University 88MVR1UCF University 901361 University 90235101 University 910435 University	of Central Florida	12.UNK	10,827
7500074768 University 7621 University 800500X10 University 8100001649 University 88MVR1UCF University 901361 University 90235101 University 910435 University	of Central Florida	12.UNK	87,535
7621 University 800500X10 University 8100001649 University 88MVR1UCF University 901361 University 90235101 University 910435 University	of Central Florida	12.UNK	61,368
800500X10 University 8100001649 University 88MVR1UCF University 901361 University 90235101 University 910435 University	of Central Florida	12.UNK	4,997
8100001649 University 88MVR1UCF University 901361 University 90235101 University 910435 University	of Central Florida	12.UNK	70,060
88MVR1UCFUniversity901361University90235101University910435University	of Central Florida	12.UNK	69,946
901361 University 90235101 University 910435 University	of Central Florida	12.UNK	414,178
90235101 University 910435 University	of Central Florida	12.UNK	73,891
910435 University	of Central Florida	12.UNK	28,582
050000000	of Central Florida	12.UNK	117,965
9500009293 University	of Central Florida	12.UNK	467,464
957883 University	of Central Florida	12.UNK	234,771
AC 70096 O Florida	State University	12.UNK	4,386
AdaptiveTrainingEduardoSalas1 University	of Central Florida	12.UNK	25,000
ARM01203UCF01 University	of Central Florida	12.UNK	27,721
ASR01N09A021 University	of Central Florida	12.UNK	25,600
Award Letter 03152010 University	of Central Florida	12.UNK	6,855
	rsity of Florida	12.UNK	2,386
CHI08024001 University	of Central Florida	12.UNK	16,598
	State University	12.UNK	146,086
	of Central Florida	12.UNK	361,772
DAAD17-03-C-0001 Florida	A & M University	12.UNK	129
	y of West Florida	12.UNK	537,569
	of Central Florida	12.UNK	8,465
	of Central Florida	12.UNK	106,933
	of Central Florida	12.UNK	23
	of Central Florida	12.UNK	47,736
	of Central Florida	12.UNK	1,479
	of Central Florida	12.UNK	73
	of Central Florida	12.UNK	621
	State University	12.UNK	28,799
	of Central Florida	12.UNK	32,647
	State University	12.UNK	38,842
	of Central Florida	12.UNK 12.UNK	3,852
	A & M University	12.UNK	54,153 29,884
	A & M University	12.0NK	29,004
	A & M University rsity of Florida	12 I INIK	75 002
		12.UNK	75,093 17 125
	-	12.UNK	17,125
	State University	12.UNK 12.UNK	17,125 13,641
	State University of Central Florida	12.UNK 12.UNK 12.UNK	17,125 13,641 2,197
	State University of Central Florida of Central Florida	12.UNK 12.UNK 12.UNK 12.UNK	17,125 13,641 2,197 222,252
	State University of Central Florida of Central Florida of Central Florida	12.UNK 12.UNK 12.UNK 12.UNK 12.UNK	17,125 13,641 2,197 222,252 30,899
HU0001-08-1-TS14 Florida	State University of Central Florida of Central Florida	12.UNK 12.UNK 12.UNK 12.UNK	17,125 13,641 2,197 222,252

FEDERAL AWARDING AGENCY /

EDERAL AWARDING AGENCY / AWARD NUMBER	ADMINISTERING AGENCY	CFDA NUMBER	2009-2010 EXPENDITURES
IPA	University of Central Florida	12.UNK	541,470
LETTER AGREEMENT	University of Central Florida	12.UNK	32,106
N0001408C0186	University of Central Florida	12.UNK	1,921,098
N00104-09-C-K957	Florida State University	12.UNK	275,408
N00178-SC-0023	Florida State University	12.UNK	197
N6133906D0011	University of Central Florida	12.UNK	80,001
N61339-06-D-011-0005	University of Central Florida	12.UNK	6,102
N6335-08-C-0348	University of Central Florida	12.UNK	6,028
N66001-08-C-2040	University of Central Florida	12.UNK	168,241
N6660409M1768	University of Central Florida	12.UNK	9,368
N6660409M3087	University of Central Florida	12.UNK	18,848
N68335-09-C-0342	University of Central Florida	12.UNK	55,528
NL500005.0000	Florida State University	12.UNK	18,973
NNG07EK01C	University of Central Florida	12.UNK	78,207
NNK06ED67A	University of Central Florida	12.UNK	477,630
P.O. # 988269	University of Florida	12.UNK	19,383
P4002060	University of Central Florida	12.UNK	4,704
PO # 7502-1	University of Central Florida	12.UNK	19,574
PO20081457	University of Central Florida	12.UNK	14,118
PRA-SC-08-001	University of Florida	12.UNK	42,540
PRA-SC-09-001	University of Florida	12.UNK	34,997
PRA-SC-09-002	University of Florida	12.UNK	22,640
Rutgers Univ S378364	University of Florida	12.UNK	7
S00042903	University of Central Florida	12.UNK	87,572
S03-36 DTRA0017	University of Florida	12.UNK	251,893
S03-36 ITO DTRA0003	University of Florida	12.UNK	4,425
S10134C	University of Central Florida	12.UNK	13,432
S12007FS38	Florida State University	12.UNK	164,389
S500110			
	University of Central Florida	12.UNK	13,500
SA447132446	University of Central Florida	12.UNK	4,553
SB08-005	Florida State University	12.UNK	1,335
STM1196782	University of Central Florida	12.UNK	124,119
SUB1100628DP	Florida State University	12.UNK	20,649
SUB1183690	University of Central Florida	12.UNK	13,724
SUB1183958SH / TO #2	University of Central Florida	12.UNK	35,638
TACLAN-USF-07-16	University of South Florida	12.UNK	601,021
TSA2009FSU/Energia	Florida State University	12.UNK	18,132
UCF4	University of Central Florida	12.UNK	55,178
UCFOMMS08001	University of Central Florida	12.UNK	49,353
UCF-USACE 001	University of Central Florida	12.UNK	141,951
UF-2009-01	University of Florida	12.UNK	103,716
W909MY-08-C-0044	University of North Florida	12.UNK	586,831
W909MY-08-C-0059	Florida A & M University	12.UNK	633,812
W909MY-09-C-0052	University of North Florida	12.UNK	554,674
W911NF-04-2-0016	Florida State University	12.UNK	2,049,552
W911NF-07-2-0073	University of Central Florida	12.UNK	1,591
W911NF-09-C-0138	University of Central Florida	12.UNK	14,885
W911NF1020016	University of Central Florida	12.UNK	4,591
W911QX-10-P-0141	University of Central Florida	12.UNK	2,012
W911QY-09-P-0258	Florida State University	12.UNK	42,579
W911SR-05-C-0020	University of South Florida	12.UNK	134,519
W911SR-07-C-0084	University of South Florida	12.UNK	2,850,485
W911SR-09-C-0005	University of South Florida	12.UNK	336,332
W911SR-09-C-0038	University of North Florida	12.UNK	758,365
W912EP-06-D-0012	University of Central Florida	12.UNK	80,881
W912HN-07-C-0034	University of North Florida	12.UNK	20,432
W912HQ-09-C-0010	Florida State University	12.UNK	413,664
W91CRB0800015	University of Central Florida	12.UNK	209,578
W91CRB-08-C-0131	University of Central Florida	12.UNK	23,540
W91CRB08D0015	University of Central Florida	12.UNK	6,276,575
W91CRB09C0026	University of Central Florida	12.UNK	386,506
W91CRB-09-C-0504	University of Central Florida	12.UNK	82,551
W91CRB10C0046	University of Central Florida	12.UNK	62,969
W91WAW08C0056	University of Central Florida	12.UNK	169,984
	•		
W91WAW08C0072	University of Central Florida	12.UNK	41,632
W91WAW-08-C-0437	University of Central Florida	12.UNK	3,094
W91WAW09C0088	University of Central Florida	12.UNK	103,996
W91WAW-09-C-0107	University of Central Florida	12.UNK	29,620
W91WAW09P0249	University of Central Florida	12.UNK	74,999

AWARD NUMBER	ADMINISTERING AGENCY	CFDA NUMBER	2009-2010 EXPENDITURES
Total - U. S. Department of Defense			\$96,007,495
J. S. Department of Housing and Urban Development			
17244-000-OP	University of Florida	14.UNK	43,551
FLO121B4H100800	University of North Florida	14.UNK	21,995
MALHH0139-05	Florida A & M University	14.UNK	4,511
Total - U. S. Department of Housing and Urban Development			\$70,057
J. S. Department of the Interior			
1422CAA040023	University of South Florida	15.224	2,153
L08AC13131	University of North Florida	15.224	4,540
2009-0037-001	University of Florida	15.231	27,042
CSA Job #2093	University of South Florida	15.423	1,919
DO921685 00074013	University of South Florida University of Florida	15.524 15.608	17,974 27,897
2005-0281-000	University of Florida	15.608	14,211
2007-0017-000	University of Florida	15.608	15,804
401817G0277	Florida International University	15.608	1,289
813327G008	University of Central Florida	15.608	30,245
00051550	University of Florida	15.615	349
00066205	University of Florida	15.615	112,456
00086160	University of Florida	15.615	3,176
00086174	University of Florida	15.615	1,569
014580	Florida State University	15.615	5,029
15803	University of Central Florida	15.615	10,832
401816G091	University of Florida	15.615	4,731
401819P591	University of North Florida	15.615	9,428
FDACS CONTRACT014579 00051076	Florida Atlantic University University of Florida	15.615 15.630	3,630 26,524
401817G051	Florida State University	15.630	2,084
401818J590	Florida State University	15.630	8,002
401818M820	Florida State University	15.630	16,298
401818M8334	Florida State University	15.630	9,631
00061306	University of Florida	15.631	20,547
00069301	University of Florida	15.631	3,217
401819G525	University of Central Florida	15.631	5,991
00063502	University of Florida	15.634	19,824
00063506	University of Florida	15.634	3,760
00069469 00073540	University of Florida University of Florida	15.634 15.634	28,614 20,769
00077089	University of Florida	15.634	23,191
00082615	University of Florida	15.634	1,562
07001	Florida State University	15.634	37,400
08004	Florida State University	15.634	81,306
08007	Florida State University	15.634	26,647
08009	Florida State University	15.634	89,727
09003	Florida State University	15.634	33,872
DO618450	University of South Florida	15.634	790
D0929544	University of South Florida	15.634	1,611
FWC #08235	Florida Atlantic University	15.634	30,076
401818G573 96200-9-G202	University of Central Florida Florida Gulf Coast University	15.642 15.645	1,795 10,384
00084066	University of Florida	15.650	43,429
00084766	University of Florida	15.650	2,475
00079900	University of Florida	15.656	2,069
00085386	University of Florida	15.657	4,103
00060107	University of Florida	15.805	17,652
00060113	University of Florida	15.805	3,794
00073488	University of Florida	15.805	10,025
00073490	University of Florida	15.805	25,758
1904-1465/UFEIESO704016FAU	Florida Atlantic University	15.805	8,162
UF-EIES-0604008-USF	University of South Florida	15.805	13,337
00056911	University of Florida	15.808	98,639
00059373	University of Florida	15.808	70,623
00063008	University of Florida	15.808	21,189
00063257 00069367	University of Florida University of Florida	15.808 15.808	38,311 11,171
0000001	University of Florida	15.808	31,725

FEDERAL AWARDING AGENCY / AWARD NUMBER	ADMINISTERING AGENCY	CFDA NUMBER	2009-2010 EXPENDITURES
00069967	University of Florida	15.808	73,503
00070621	University of Florida	15.808	10,707
00075232	University of Florida	15.808	20,534
00076458	University of Florida	15.808	6,637
00077157	University of Florida	15.808	23,050
00078022	University of Florida	15.808	270,754
00080138	University of Florida	15.808	35,935
05ERAG0038	University of South Florida	15.808	957,270
06ERAG0009	University of South Florida	15.808	2,539
06FLSA0038	University of South Florida	15.808	356
07ERAG0007	University of South Florida	15.808	440,016
07ERAG0066	Florida State University	15.808	14,887
07ERAG0079 07ERAG0082	University of Central Florida University of South Florida	15.808 15.808	58,951 7,133
08ERSA0057	Florida International University	15.808	16,488
G09AC00024	Florida International University	15.808	105,324
G09AC00025	Florida International University	15.808	31,450
G09AC00048	Florida Atlantic University	15.808	15,327
G09AC00263	Florida International University	15.808	23,624
G09AC00502	University of South Florida	15.808	22,938
G09PX01512	University of South Florida	15.808	2,934
G10AC00011	Florida Atlantic University	15.808	27,421
G10AC00013	University of South Florida	15.808	8,704
G10AC00014	University of South Florida	15.808	16,541
G10AC00144	Florida Atlantic University	15.808	17,397
G10AC00149	Florida State University	15.808	30,589
NBCHC060105	University of Central Florida	15.808	107,441
P.O. 08ERSA0707	University of South Florida	15.808	73
SUB#00059612 PRIME#OOHQAAG0212	Florida Atlantic University	15.808	1,951
SUBCONTRACT 00071768 / 56911	Florida Atlantic University	15.808	7,775
08HQAG0076	Florida State University	15.810	5,640
G09AC00336	Florida State University	15.810	5,255
00049824	University of Florida	15.811	6
00065109	University of Florida	15.812	4,618
00065362	University of Florida	15.812	25,152
00066026	University of Florida	15.812	27,245
00068233 00068409	University of Florida University of Florida	15.812 15.812	11,988 27,770
00068415	University of Florida	15.812	40,639
00068792	University of Florida	15.812	66,903
00069001	University of Florida	15.812	66,858
00069015	University of Florida	15.812	309,075
00069016	University of Florida	15.812	310,654
00072266	University of Florida	15.812	615
00073786	University of Florida	15.812	17,724
00075563	University of Florida	15.812	2,648
00075564	University of Florida	15.812	1,308
00075565	University of Florida	15.812	35,483
00078317	University of Florida	15.812	64,780
00081315	University of Florida	15.812	517
00082190	University of Florida	15.812	2,804
00082897	University of Florida	15.812	21,147
00083561	University of Florida	15.812	5,197
00084877	University of Florida	15.812	7,979
00084894	University of Florida	15.812	105,090
00085805	University of Florida	15.812	107,770
00088160	University of Florida	15.812	9,102
G09AC00005	University of Florida	15.812	17,964
H5297050027	Florida International University	15.904	8,866
H5000-06-0104/J5297-07-0254	Florida International University	15.921	2 020
00049119	University of Florida	15.UNK	3,929
00058524	University of Florida	15.UNK	2,423
00059022	University of Florida	15.UNK	1,243 38 579
00063627 00064295	University of Florida University of Florida	15.UNK 15.UNK	38,579 2,317
00064295	University of Florida	15.UNK	2,317
00069941	University of Florida	15.UNK	32 2,681
00003341			
00071591	University of Florida	15.UNK	113,283

FEDERAL AWARDING AGENCY / ADMINISTERING **CFDA** 2009-2010 AWARD NUMBER NUMBER **EXPENDITURES** AGENCY 00072535 University of Florida 15.UNK 159,915 00083258 University of Florida 15.UNK 40.523 00087493 University of Florida 15.UNK 18.858 00087906 University of Florida 15.UNK 1,814 00088437 University of Florida 15 UNK 4 0 1 7 091004524027378 Florida State University 15.UNK 15,392 401815G034 15 UNK 5 241 University of Central Florida 401815G045 University of West Florida 15.UNK 20,999 401815G068 University of Central Florida 15.UNK 36,420 University of Central Florida 401816G026 15.UNK 37 15.UNK 114,401 401816J093 Florida International University 15 UNK 401819G553 University of Central Florida 7 988 CESU H5000070400 University of Central Florida 15.UNK 5,640 G10PX01068 University of Central Florida 15.UNK 4,542 H5000070400 University of Central Florida 15.UNK 602 Total - U. S. Department of the Interior \$5,555,239 **U. S. Department of Justice** 2006-WG-BX-0008 Florida International University 16 541 8 2 4 4 00086380 16.560 16,693 University of Florida 1012006 16.560 4.497 University of South Florida 2005-IJ-CX-K031 Florida International University 16.560 56,661 2005-IJ-CX-K069 Florida International University 16.560 61,515 2005-MU-MU-K044 University of Central Florida 16 560 353.248 2006DNBXK0009 16.560 79.760 University of Central Florida 2006-DN-BX-K006 16 560 31 7 1 5 Florida International University 2006-DN-BX-K007 Florida State University 16.560 261,450 2006-DN-BX-K027 Florida International University 16.560 134,131 2006DNBXK036 University of Central Florida 16.560 56.447 10,385 2006DNBXK251 University of Central Florida 16.560 16 560 2007-CK-WX-K004 University of South Florida 132 246 2007DNBXK147 University of Central Florida 16.560 129,354 2007DNBXK148 16.560 40.835 University of Central Florida 2007DNBXK209 University of Central Florida 16.560 186,433 2007DNBXK235 University of Central Florida 16.560 406,087 2007DNBXK237 University of Central Florida 16.560 46.128 2007DNBXK241 University of Central Florida 16.560 34,806 2007-I.J-CX-0017 Florida State University 16.560 66.238 2008DNBXK007 University of Central Florida 16.560 143.878 2008DNBXK069 University of Central Florida 16.560 84,395 University of Central Florida 2008DNBXK070 16 560 112 429 2008-DN-BX-K071 Florida International University 16.560 60,542 2008DNBXK132 University of Central Florida 16 560 74 819 2008DNBXK166 University of Central Florida 16.560 93,940 2008DNBXK167 University of Central Florida 16.560 192,440 16 560 2008-DN-BX-K194 Florida International University 120 936 16.560 2008DNBXK199 University of Central Florida 142,860 16 560 16 159 2008-I.I-CX-0019 Florida State University 2008IJCXK401 University of Central Florida 16.560 232,850 2009-DI-BX-K008 Florida Gulf Coast University 16.560 20,110 2009DNBXK179 University of Central Florida 16.560 114,186 16.560 2009-DN-BX-K227 University of Central Florida 6,365 45 285 2009DNBXK237 16 560 University of Central Florida 2009-DN-BX-K251 Florida International University 16.560 45,274 2009-DN-BX-K252 16.560 97.223 Florida International University 2009DNBXK255 University of Central Florida 16.560 24.047 2009-IJ-CX-0002 Florida State University 16.560 19,713 2009-IJ-CX-0020 Florida State University 16.560 64.447 FY08YSTR University of Central Florida 16.560 104,607 FY09YSTR University of Central Florida 16.560 80 085 00079177 University of Florida 16.566 56,783 V5032 University of Central Florida 16.575 113 V7023 University of Central Florida 16.575 11 V8102 University of Central Florida 16.575 7,431 COOP AGREEMENT 16 602 3 607 University of Central Florida 2007CKWXK007 Florida Atlantic University 16.710 6,269 00065142 University of Florida 16.UNK 35,281 5091106302 University of Central Florida 16.UNK 71,372

FEDERAL AWARDING AGENCY / AWARD NUMBER	ADMINISTERING AGENCY	CFDA NUMBER	2009-2010 EXPENDITURES
Total - U. S. Department of Justice			\$4,194,330
U. S. Department of Labor			
186000524026671	Florida State University	17.258	223,919
3-5-08P	University of Central Florida	17.258	44,000
Agreement 03212010	University of Central Florida	17.258	51,995
Contract for Services 02182008	University of Central Florida	17.258	73,975
00078386	University of Florida	17.261	74,453
00076617	University of Florida	17.UNK	60,601
00076618 Total - U. S. Department of Labor	University of Florida	17.UNK	43,498 \$572,441
U. S. Department of State			·····
S-ECAAS-08-GR-183(JY was CFDA 19.430	University of South Florida	19.UNK	234,111
Total - U. S. Department of State	-		\$234,111
U. S. Department of Transportation			
00027505	University of Florida	20.108	70,002
02G004	University of Central Florida	20.108	118,367
1065.0.001.05	University of South Florida	20.108	13,046
10G001	University of Central Florida	20.108	78,371
99G047	University of Central Florida	20.108	180,877
DTFAWA-09-P-00245	University of South Florida	20.108	52,439
PO 123895	Florida Gulf Coast University	20.108	7,461
07-C-AM-FIU BDF84	Florida International University	20.109 20.200	57,476 1
DTFH61-07-H-00040	Florida Atlantic University University of Central Florida	20.200	283,561
DTFH61-09-G-00002	Florida A & M University	20.200	134,369
DTFH6109H00012	University of Central Florida	20.200	54,846
00087289	University of Florida	20.205	3,967
08-000821-04	University of South Florida	20.205	30,757
BD497	University of South Florida	20.205	14,089
BD544 RPWO 18	University of South Florida	20.205	14,883
BD544 RPWO 9	University of South Florida	20.205	9,215
BD550/RPWO#7	University of Central Florida	20.205	1,237
BD550/RPWO#8	University of Central Florida	20.205	81,472
DTRS98-G-0032 DTRT07-G-0059	University of South Florida University of South Florida	20.205 20.205	2,114 252,157
DTRT07-G-0059, Mod 1	University of South Florida	20.205	679,159
Fixed Price Agreement 06292009	University of Central Florida	20.205	53,558
J1283A-E	Florida State University	20.205	18,684
NCHRP-128	University of South Florida	20.205	10,839
HSMV015709	University of Central Florida	20.232	285,407
BDK14	Florida State University	20.505	9,996
FL-26-7103-00	Florida A & M University	20.507	20,870
96-USF-R-S	University of South Florida	20.514	196
BDL43	Florida State University	20.514	32,342
Contract No. A070805 DTNH2204H05199	University of South Florida Florida A & M University	20.514 20.514	362 132,069
FL-26-7102-00	Florida Atlantic University	20.514	122,295
FL-26-7109-00	University of South Florida	20.514	306,110
FL-26-7110-00	University of South Florida	20.514	629,103
G170-10-W2651	University of South Florida	20.514	62,258
Subcontract 216691	University of South Florida	20.514	108,025
TRANSIT-52	University of South Florida	20.514	557
BDD30	Florida State University	20.515	20,476
FL-26-7102-00	University of South Florida	20.515	169
URE37/FL26710200	University of Central Florida	20.515	1,111
00084117	University of Florida	20.600	120,356
00084626	University of Florida	20.600	11,534
APA63	Florida State University	20.600	155,899
AP088	Florida State University	20.600	375,380
APV91/K40P-10-22-01 APW48	Florida A & M University University of North Florida	20.600 20.600	3,380 22,440
K8-10-06-24	University of North Florida	20.600	633
MC-10-00-24 MC-10-01	University of North Florida	20.600	102,327
K40P-10-22-02	Florida A & M University	20.609	8,453

FEDERAL AWARDING AGENCY / AWARD NUMBER	ADMINISTERING AGENCY	CFDA NUMBER	2009-2010 EXPENDITURES
00074225	University of Florida	20.610	26
00077012	University of Florida	20.610	44,434
00077699	University of Florida	20.610	43,654
00084099	University of Florida	20.610	113,958
00084510	University of Florida	20.610	83,171
PO# 20090156	University of North Florida	20.612	81,431
00063055	University of Florida	20.701	325,450
00072869	University of Florida	20.701	15,488
00072870	University of Florida	20.701	7,894
00072872	University of Florida	20.701	8,543
00072874	University of Florida	20.701	31,469
00072875	University of Florida	20.701	17,893
00072876	University of Florida	20.701	8,961
00075271	University of Florida	20.701	9,513
00075273	University of Florida	20.701	10,587
00078256	University of Florida	20.701	26,831
00078257		20.701	
	University of Florida		21,719
00078258	University of Florida	20.701	14,563
00078314	University of Florida	20.701	41,246
00078358	University of Florida	20.701	50,840
00079497	University of Florida	20.701	47,506
00079498	University of Florida	20.701	15,458
00079577	University of Florida	20.701	30,436
00079578	University of Florida	20.701	7,887
00081342	University of Florida	20.701	12,868
00081684	University of Florida	20.701	9,386
00085485	University of Florida	20.701	10,840
00085486	University of Florida	20.701	3,081
00087101	University of Florida	20.701	2,710
00087111	University of Florida	20.701	5,554
00087454	University of Florida	20.701	15,546
00087612	University of Florida	20.701	1,988
07-UF-E1	University of Florida	20.701	16,883
07-UF-RG1	University of Florida	20.701	8,441
DTRS98-G-0018	University of Central Florida	20.701	893,932
DTRS98-G-0032	University of South Florida	20.701	935
03CNEUCF	University of Central Florida	20.UNK	856
633780	University of Florida	20.UNK	19,906
BDG59	Florida State University	20.UNK	45,522
BDK78	University of Central Florida	20.UNK	132,610
DTFH61-10-C-00012	•		
	Florida State University	20.UNK	20,311
HR 01-42A	University of Florida	20.UNK	14,406
HR 3-85	University of Florida	20.UNK	87,315
HR 3-87	University of Florida	20.UNK	63,883
MA200903	University of Central Florida	20.UNK	158,637
Total - U. S. Department of Transportation		-	\$7,339,263
J. S. Office of Personnel Management			
V673P-5126	University of South Florida	27.001	9,202
V673P-5127	University of South Florida	27.001	8,996
V673P-5165	University of South Florida	27.001	990
V673P-5166	University of South Florida	27.001	15,924
VA248-P-0687	University of South Florida	27.001	5,158
VA248-P-1360	University of South Florida	27.001	20,343
0701-1998	University of South Florida	27.011	104
Total - U. S. Office of Personnel Management			\$60,717
J. S. General Services Administration			
FedSurplus	University of Florida	39.003	24,925
Total - U. S. General Services Administration			\$24,925
library of Congress			
	Liniversity of Florida	42.UNK	62,792
00081440	University of Florida	12.0141	
	University of Florida University of Central Florida	42.UNK	42,572

-

FEDERAL AWARDING AGENCY / AWARD NUMBER	ADMINISTERING AGENCY	CFDA NUMBER	2009-2010 EXPENDITURES
1355712	University of Central Florida	43.001	26,448
DD5521S1	University of Central Florida	43.001	50,923
NAG10276	University of Central Florida	43.001	926
NAG3-2786	Florida A & M University	43.001	24,617
NNG08FC03C	University of Central Florida	43.001	107,625
NNL06AA17A	University of South Florida	43.001	386,344
NNX07AD23G	University of Central Florida	43.001	82,107
NNX07AN50H	University of Central Florida	43.001	3,720
NNX07AP87G	Florida International University	43.001	40,814
NNX08AB51A FCAAP	University of Central Florida	43.001	216,819
NNX08AD76G08001	University of Central Florida	43.001	20,368
NNX08AK19H	University of Central Florida	43.001	1,608
NNX09AB79G	University of Central Florida	43.001	44,486
NNX09AT51G	University of South Florida	43.001	61,399
NNX09CF65P	University of Central Florida	43.001	99,109
NNX10CD50P	University of Central Florida	43.001	21,910
0000069040	University of South Florida	43.002	29,147
010000985	University of South Florida	43.002	12,645
081003524026623	Florida State University	43.002	12,776
1545299	University of Central Florida	43.002	125,775
4463	University of Central Florida	43.002	18,171
4470	University of Central Florida	43.002	68,878
46834-8111	University of South Florida	43.002	32,243
NNG05GC35G	University of Central Florida	43.002	311
NNG05GK00H	University of Central Florida	43.002	624,842
NNG05GO01G	University of South Florida	43.002	30,644
NNG06GG62G	University of Central Florida	43.002	53,066
NNM06AA03A	University of South Florida	43.002	27,053
NNS04AB59G	University of South Florida	43.002	7,700
NNX07AR19G	University of Central Florida	43.002	75,422
NNX07AU36G	University of South Florida	43.002	15,994
NNX08AJ68G	University of Central Florida	43.002	211
NNX08AJ98A NNX08AM11G	University of Central Florida	43.002	136,504
NNX08AP71G	University of Central Florida University of Central Florida	43.002 43.002	49,689 41,054
NNX08AQ73G	University of Central Florida	43.002	58,963
NNX08AV34G	University of South Florida	43.002	66,523
NNX09AK48G	University of Central Florida	43.002	155,656
UCB 1543896	University of South Florida	43.002	78,266
00079522	University of Florida	43.UNK	449
081003524027710	Florida State University	43.UNK	23,719
1284244	University of Central Florida	43.UNK	131,523
1284245	Florida State University	43.UNK	501,041
1289132	University of Central Florida	43.UNK	34,671
1309297	Florida State University	43.UNK	26,081
1314284	University of Central Florida	43.UNK	80,423
1319154	Florida State University	43.UNK	43,633
1327221	University of Central Florida	43.UNK	47,121
1392415	University of South Florida	43.UNK	5,459
169426	Florida State University	43.UNK	31,159
2009-0747-03	University of South Florida	43.UNK	22,462
2009-2295	University of South Florida	43.UNK	15,671
217000524024685	Florida State University	43.UNK	3,384
3222010	University of South Florida	43.UNK	12,765
ATK-62836	Florida State University	43.UNK	149,343
DAAD1702C0097	University of Central Florida	43.UNK	419
G-35-C56-G2	Florida State University	43.UNK	84,738
IPA	University of Central Florida	43.UNK	69,796
KS50395	University of Central Florida	43.UNK	112,196
NNG04GQ75H	Florida State University	43.UNK	810
NNG05GK00H	University of North Florida	43.UNK	8,308
NNG05GR54G	Florida State University	43.UNK	3,734
NNG06GF50G	Florida State University	43.UNK	27,913
NNG06GI94G	University of Central Florida	43.UNK	47,446
NNG06GJ38G	Florida State University	43.UNK	16,027
NNJ05HB56G	Florida State University	43.UNK	101,363
NNX07AB82A	Florida State University	43.UNK	65,627
NNX07AB91A	Florida State University	43.UNK	58,500
NNX07AD39G	Florida State University	43.UNK	75,574

FEDERAL AWARDING AGENCY / AWARD NUMBER	ADMINISTERING AGENCY	CFDA NUMBER	2009-2010 EXPENDITURES
NNX07AD63G	Florida State University	43.UNK	142,452
NNX07AE58G9001	University of Central Florida	43.UNK	7,200
NNX07AF81G	Florida State University	43.UNK	115,333
NNX07AI94G	Florida State University	43.UNK	19,970
NNX07AK43H	Florida State University	43.UNK	27,921
NNX07AQ79G	Florida State University	43.UNK	122,233
NNX08AC76A	Florida State University	43.UNK	48,632
NNX08AF37G	Florida State University	43.UNK	5,600
NNX08AH72G	Florida State University	43.UNK	138,741
NNX08AK18H	University of Central Florida	43.UNK	23,487
NNX08AL06G	University of South Florida	43.UNK	33,011
NNX08AZ24H	University of Central Florida	43.UNK	24,640
NNX09AB44G	University of Central Florida	43.UNK	37,065
NNX09AB85G	University of Central Florida	43.UNK	84,557
NNX09AC37G	Florida State University	43.UNK	105,916
NNX09AC43G	Florida State University	43.UNK	107,113
NNX09AC62G	Florida State University	43.UNK	37,936
NNX09AD91G	University of Central Florida	43.UNK	79,004
NNX09AG87G	Florida State University	43.UNK	99,739
NNX09AI78G	Florida State University	43.UNK	25,009
NNX09AJ15H	Florida State University	43.UNK	33,862
NNX09AJ49G	Florida State University	43.UNK	53,399
NNX09AL41H	Florida State University	43.UNK	28,710
NNX09AN84H	Florida State University	43.UNK	24,153
NNX09AR60G	Florida A & M University	43.UNK	73,287
NNX09AT44G	University of Central Florida	43.UNK	56,699
NNX09AT48G	University of South Florida	43.UNK	118,006
NNX09AT50G	University of South Florida	43.UNK	8,332
NNX09AU67G	University of Central Florida	43.UNK	40,600
NNX09AV24G	University of South Florida	43.UNK	7,837
NNX09AV56G	University of South Florida	43.UNK	1,884
NNX10AB18G	University of South Florida	43.UNK	22,364
NNX10AC26A	University of Central Florida	43.UNK	2,766
NNX10AE77G	University of Central Florida	43.UNK	14,421
NNX10AF20G	University of Central Florida	43.UNK	4,514
NNX10AG76G	Florida State University	43.UNK	4,220
Signed Agreement	University of South Florida	43.UNK	8,412
SUB2006-226	University of Central Florida	43.UNK	17,947
UCF01-0000157916	Florida State University	43.UNK	2,646
UCF01-0000178937	Florida State University	43.UNK	20,000
UCFFY04	University of Central Florida	43.UNK	446,309
UCF-FY-04	University of Central Florida	43.UNK	5,000
UCF-FY-04/LINE 48	University of Central Florida	43.UNK	3,616
UCFFY04/Line 58	University of Central Florida	43.UNK	20,618
UCFFY04/Line#18	University of Central Florida	43.UNK	4,799
UFIFAS00072133	University of Central Florida	43.UNK	45,452
UFIFAS00072134	University of Central Florida	43.UNK	38,391
Total - National Aeronautics and Space Administration	Oniversity of Central Flohda	40.000	\$7,105,914
National Foundation on the Arts and the Humanities			φ <i>1</i> ,103,914
	Florido International University	45.004	2.529
06-4400-7100	Florida International University	45.024	3,538
08-4400-7094	Florida International University	45.024	30,000
PA-24068-02	Florida State University	45.149	1,461
PG-50644-09	University of Central Florida	45.149	6,000
FA-54094-08	Florida International University	45.160	21,644
FA-55075-10	Florida State University	45.160	45,595
HR-50399-08	Florida International University	45.160	635
RQ5039709	University of Central Florida	45.161	20,054
IC-01-09-0234-09	Florida International University	45.303	20,034
139000524027737	Florida State University	45.310	23,228
669474	Florida State University	45.312	12,405
LG-06-08-0049-08	Florida State University	45.312	99,733
219035	Florida State University	45.313	47,560
RE-04-08-0055-08	Florida State University	45.313	277,391
RE-04-09-0055-09	Florida State University	45.313	14,370
RE-06-07-0112	Florida International University	45.313	27,105
RE-06-08-0001-08	Florida State University	45.313	16,650
00041854	University of Florida	45.UNK	7,822

Total - National Foundation on the Arts and the Humanities National Science Foundation 00048242 00051865 00052505 00054334 00056300 00056301 00056341 00056745 00057521 00057814 00058237 00058253 000582410	University of Florida University of Florida	47.041 47.041 47.041 47.041 47.041 47.041 47.041 47.041 47.041 47.041 47.041 47.041 47.041 47.041 47.041 47.041 47.041	\$682,230 48,070 64,505 173,725 93,869 526 12,354 2,578 89,717 30,128 34,733 54,230 283 6 4,690 25 021
00048242 00051865 00052505 00054334 00056300 00056341 00056607 00056745 00057521 00057844 00058136 00058237 00058253	University of Florida University of Florida	47.041 47.041 47.041 47.041 47.041 47.041 47.041 47.041 47.041 47.041 47.041 47.041 47.041 47.041 47.041 47.041	64,505 173,725 93,869 526 12,354 2,578 89,717 30,128 34,733 54,230 283 6 4,690
00051865 00052505 00052506 00054334 00056300 00056341 00056607 00056745 00057521 00057521 00057844 00058136 00058237 00058253	University of Florida University of Florida	47.041 47.041 47.041 47.041 47.041 47.041 47.041 47.041 47.041 47.041 47.041 47.041 47.041 47.041 47.041 47.041	64,505 173,725 93,869 526 12,354 2,578 89,717 30,128 34,733 54,230 283 6 4,690
00052505 00052506 00054334 00056300 00056341 00056607 00056745 00057521 00057521 00057844 00058136 00058237 00058253	University of Florida University of Florida	47.041 47.041 47.041 47.041 47.041 47.041 47.041 47.041 47.041 47.041 47.041 47.041 47.041 47.041	173,725 93,869 526 12,354 2,578 89,717 30,128 34,733 54,230 283 6 4,690
00052506 00054334 00056300 00056341 0005607 00056745 00057521 00057844 00058136 00058237 00058233	University of Florida University of Florida	47.041 47.041 47.041 47.041 47.041 47.041 47.041 47.041 47.041 47.041 47.041 47.041 47.041	93,869 526 12,354 2,578 89,717 30,128 34,733 54,230 283 6 4,690
00054334 00056300 00056341 00056607 00056745 00057521 00057844 00058136 00058237 00058253	University of Florida University of Florida	47.041 47.041 47.041 47.041 47.041 47.041 47.041 47.041 47.041 47.041 47.041 47.041	526 12,354 2,578 89,717 30,128 34,733 54,230 283 6 4,690
00056300 00056341 00056607 00056745 00057521 00057844 00058136 00058237 00058253	University of Florida University of Florida	47.041 47.041 47.041 47.041 47.041 47.041 47.041 47.041 47.041 47.041	12,354 2,578 89,717 30,128 34,733 54,230 283 6 4,690
00056341 00056607 00056745 00057521 00057844 00058136 00058237 00058253	University of Florida University of Florida	47.041 47.041 47.041 47.041 47.041 47.041 47.041 47.041 47.041	2,578 89,717 30,128 34,733 54,230 283 6 4,690
00056607 00056745 00057521 00057844 00058136 00058237 00058253	University of Florida University of Florida	47.041 47.041 47.041 47.041 47.041 47.041 47.041 47.041	89,717 30,128 34,733 54,230 283 6 4,690
00056745 00057521 00057844 00058136 00058237 00058253	University of Florida University of Florida University of Florida University of Florida University of Florida University of Florida University of Florida	47.041 47.041 47.041 47.041 47.041 47.041 47.041	30,128 34,733 54,230 283 6 4,690
00057521 00057844 00058136 00058237 00058253	University of Florida University of Florida University of Florida University of Florida University of Florida University of Florida University of Florida	47.041 47.041 47.041 47.041 47.041 47.041	34,733 54,230 283 6 4,690
00057844 00058136 00058237 00058253	University of Florida University of Florida University of Florida University of Florida University of Florida University of Florida	47.041 47.041 47.041 47.041 47.041	54,230 283 6 4,690
00058136 00058237 00058253	University of Florida University of Florida University of Florida University of Florida University of Florida	47.041 47.041 47.041 47.041	283 6 4,690
00058237 00058253	University of Florida University of Florida University of Florida University of Florida	47.041 47.041 47.041	6 4,690
00058253	University of Florida University of Florida University of Florida	47.041 47.041	4,690
	University of Florida University of Florida	47.041	
00058410	University of Florida		05.001
	-	17 0/1	25,921
00058411	University of Florida	47.041	9,927
00060059		47.041	159,466
00062596	University of Florida	47.041	88,497
00062613	University of Florida	47.041	6,126
00062790	University of Florida	47.041	59,008
00062873	University of Florida	47.041	81,017
00062986	University of Florida	47.041	11,224
00062987	University of Florida	47.041	12,604
00063559	University of Florida	47.041	111,146
00063859	University of Florida	47.041	119,531
00063964	University of Florida	47.041	59,306
00063965	University of Florida	47.041	8,718
00064004	University of Florida	47.041	1,204
00064072	University of Florida	47.041	25,425
00064073	University of Florida	47.041	37,765
00065036	University of Florida	47.041	411,528
00065038	University of Florida	47.041	472
00065432	University of Florida	47.041	152,593
00065919	University of Florida	47.041	300
00066278	University of Florida	47.041	119,316
00066337	University of Florida	47.041	48,074
00066376	University of Florida	47.041	68,642
00066483	University of Florida	47.041	41,062
00066485	University of Florida	47.041	186,762
00067127	University of Florida	47.041	131,267
00068202	University of Florida	47.041	13,610
00068203	University of Florida	47.041	21,979
00068526	University of Florida	47.041	103,841
00068984	University of Florida	47.041	21,776
00069288	University of Florida	47.041	83,603
00069296	University of Florida	47.041	22,576
00069297	University of Florida	47.041	7,557
00069318	University of Florida	47.041	176,468
00069338	University of Florida	47.041	4,140
00069536	University of Florida	47.041	2,849
00069723	University of Florida	47.041	13,489
00069985	University of Florida	47.041	5,680
00070069	University of Florida	47.041	38,971
00070907	University of Florida	47.041	173,451
00072478	University of Florida	47.041	1,470
00072506	University of Florida	47.041	67,112
00072680	University of Florida	47.041	81,445
00072681	University of Florida	47.041	20,625
00072773	University of Florida	47.041	55,508
00072833	University of Florida	47.041	53,586
00072981	University of Florida	47.041	79,369
00072982	University of Florida	47.041	5,709
00073546	University of Florida	47.041	89,084
00074011	University of Florida	47.041	401
00074357	University of Florida	47.041	159,139
00075461	University of Florida	47.041	1,136

00075501 University of Florida 47 041 49.500 00075502 University of Florida 47 041 5.757 00070631 University of Florida 47 041 4.723 00070631 University of Florida 47 041 4.723 00070631 University of Florida 47 041 41,503 00070632 University of Florida 47 041 45,803 00070634 University of Florida 47 041 42,843 00070634 University of Florida 47 041 42,843 00070642 University of Florida 47 041 16,323 00070642 University of Florida 47 041 16,366 0007725 University of Florida 47 041 16,366 00077262 University of Florida 47 041 16,366 0007725 University of Florida 47 041 16,366 00077262 University of Florida 47 041 16,366 0007725 University of Florida 47 041 16,366 00077262 University of Florida </th <th>FEDERAL AWARDING AGENCY / AWARD NUMBER</th> <th>ADMINISTERING AGENCY</th> <th>CFDA NUMBER</th> <th>2009-2010 EXPENDITURES</th>	FEDERAL AWARDING AGENCY / AWARD NUMBER	ADMINISTERING AGENCY	CFDA NUMBER	2009-2010 EXPENDITURES
0007582 University of Florida 47.041 16.499 0007587 University of Florida 47.041 2.723 0007584 University of Florida 47.041 4.3188 0007585 University of Florida 47.041 4.3188 0007586 University of Florida 47.041 4.3188 0007586 University of Florida 47.041 4.3246 0007682 University of Florida 47.041 4.5380 0007682 University of Florida 47.041 4.5380 0007682 University of Florida 47.041 16.737 0007682 University of Florida 47.041 16.737 0007783 University of Florida 47.041 16.767 0007783 University of Florida 47.041 4.728 0007735 University of Florida <td< td=""><td>00075501</td><td>University of Florida</td><td>47 041</td><td>49 509</td></td<>	00075501	University of Florida	47 041	49 509
00075872 University of Florida 47.041 5.775 00077058 University of Florida 47.041 43.88 00077058 University of Florida 47.041 41.98 00077058 University of Florida 47.041 41.98 00077664 University of Florida 47.041 42.945 00077664 University of Florida 47.041 42.945 00077664 University of Florida 47.041 46.532 0007664 University of Florida 47.041 78.57 0007664 University of Florida 47.041 16.532 0007664 University of Florida 47.041 16.532 0007663 University of Florida 47.041 16.532 0007732 University of Florida 47.041 18.533 0007733 University of Florida 47.041 48.831 0007735 University of Florida 47.041 48.533 0007735 University of Florida 47.041 43.583 00077264 University of Florida				
0007619 University of Florida 47.041 4.7.189 0007619 University of Florida 47.041 4.7.189 0007683 University of Florida 47.041 4.7.88 0007684 University of Florida 47.041 4.2.2.49 0007684 University of Florida 47.041 4.2.2.49 0007682 University of Florida 47.041 45.23 00077027 University of Florida 47.041 4.7.25 00077032 University of Florida 47.041 4.7.26 0007732 University of Florida 47.041 4.7.27 0007732 University of Florida 47.041 4.7.28 0007732 University of Florida 47.041 4.7.28 0007732 University of Florida 47.041 4.7.24 0007732 University of Florida				
00071219 University of Florida 4.7. 041 45.188 00070225 University of Florida 4.7. 041 45.038 00070255 University of Florida 4.7. 041 45.030 00070255 University of Florida 4.7. 041 45.030 00070250 University of Florida 4.7. 041 45.023 00070252 University of Florida 4.7. 041 45.023 00070902 University of Florida 4.7. 041 15.325 00070902 University of Florida 4.7. 041 15.325 00070902 University of Florida 4.7. 041 16.365 00070732 University of Florida 4.7. 041 36.531 00077323 University of Florida 4.7. 041 36.531 00077324 University of Florida 4.7. 041 36.531 00077325 University of Florida 4.7. 041 36.531 00077326 University of Florida 4.7. 041 36.538 00077325 University of Florida 4.7. 041 36.538 00077355		,		
0007628:3 Linkensity of Florida 47.041 47.099 0007628:4 University of Florida 47.041 45.380 000768:1 University of Florida 47.041 42.043 00076:61 University of Florida 47.041 42.043 00076:61 University of Florida 47.041 48.232 00076:62 University of Florida 47.041 18.232 00076:63 University of Florida 47.041 15.865 00076:64 University of Florida 47.041 15.866 0007732 University of Florida 47.041 47.837 0007732 University of Florida 47.041 47.841 0007732 University of Florida 47.041 47.445 00077334 University of Florida 47.041 47.445 00077352 University of Florida 47.041 42.033 00077354 University of Florida 47.041 42.035 00077355 University of Florida 47.041 42.036 00077354 University of Flor				
00076224 University of Florida 47.041 41,388 00076851 University of Florida 47.041 45,303 00076822 University of Florida 47.041 42,643 0007682 University of Florida 47.041 42,643 0007681 University of Florida 47.041 42,643 0007682 University of Florida 47.041 18,803 00076830 University of Florida 47.041 18,806 00077832 University of Florida 47.041 36,744 00077332 University of Florida 47.041 48,806 00077332 University of Florida 47.041 48,863 00077332 University of Florida 47.041 48,863 00077332 University of Florida 47.041 48,968 00077332 University of Florida 47.041 48,968 00077344 University of Florida 47.041 45,968 00077352 University of Florida 47.041 45,968 0007984 University of Florida				
0007865 University of Florida 47.041 45.580 00078684 University of Florida 47.041 42.643 0007867 University of Florida 47.041 42.6243 00078682 University of Florida 47.041 45.623 00079502 University of Florida 47.041 17.837 00079958 University of Florida 47.041 15.860 0007732 University of Florida 47.041 15.861 0007732 University of Florida 47.041 87.774 0007732 University of Florida 47.041 87.774 0007732 University of Florida 47.041 32.5774 0007735 University of Florida 47.041 32.5774 0007735 University of Florida 47.041 32.573 0007735 University of Florida 47.041 32.573 0007735 University of Florida 47.041 32.573 0007735 University of Florida 47.041 32.587 0007735 University of Florida				
00076661 University of Florida 47.041 32,445 00076822 University of Florida 47.041 42,643 00076812 University of Florida 47.041 18,523 0007682 University of Florida 47.041 18,523 00077842 University of Florida 47.041 18,523 00077077 University of Florida 47.041 2,192 00077325 University of Florida 47.041 2,192 00077326 University of Florida 47.041 2,192 00077325 University of Florida 47.041 48,313 00077352 University of Florida 47.041 20,333 00077354 University of Florida 47.041 20,332 00077355 University of Florida 47.041 20,332 00077354 University of Florida 47.041 36,862 00073939 University of Florida 47.041 36,862 00073939 University of Florida 47.041 36,362 00073939 University of Florida				
00076824 University of Florida 47.041 42.643 00076822 University of Florida 47.041 78.375 00076822 University of Florida 47.041 176.325 00076822 University of Florida 47.041 116.081 00077833 University of Florida 47.041 116.081 0007727 University of Florida 47.041 0.8.6531 00077333 University of Florida 47.041 48.6531 00077353 University of Florida 47.041 48.6531 00077353 University of Florida 47.041 48.6531 00077352 University of Florida 47.041 48.6531 00077353 University of Florida 47.041 48.682 00077354 University of Florida 47.041 48.685 00077352 University of Florida 47.041 48.685 0007982 University of Florida 47.041 48.685 0007984 University of Florida 47.041 48.686 0007984 University o				
0007822 University of Florida 47.041 75.375 00079911 University of Florida 47.041 75.375 00070982 University of Florida 47.041 15.586 00077098 University of Florida 47.041 15.586 0007702 University of Florida 47.041 36.774 0007736 University of Florida 47.041 36.774 0007737 University of Florida 47.041 46.725 0007732 University of Florida 47.041 46.726 0007735 University of Florida 47.041 42.933 0007735 University of Florida 47.041 45.682 0007227 University of Florida 47.041 46.968 0007238 University of Florida 47.041 45.867 0007238 University of Florida 47.041 45.862 0007383 University of Florida 47.041 45.862 0007384 University of Florida 47.041 45.924 0007385 University of Florida				
00076911 University of Florida 47.041 178.375 00076962 University of Florida 47.041 176.322 00077037 University of Florida 47.041 11.808 00077032 University of Florida 47.041 36.774 00077323 University of Florida 47.041 36.774 00077323 University of Florida 47.041 44.726 00077323 University of Florida 47.041 44.8410 00077323 University of Florida 47.041 44.8410 00077255 University of Florida 47.041 45.857 00077252 University of Florida 47.041 45.858 00070252 University of Florida 47.041 45.858 00070384 University of Florida 47.041 45.858 00070385 University of Florida 47.041 45.858 00070384 University of Florida 47.041 45.858 00070385 University of Florida 47.041 45.3242 00070387 University o				
000769842 University of Florida 47.041 17.25 00076958 University of Florida 47.041 15.866 00077077 University of Florida 47.041 25.866 00077032 University of Florida 47.041 25.192 0007733 University of Florida 47.041 46.1726 0007734 University of Florida 47.041 46.1726 00077352 University of Florida 47.041 46.1726 00077354 University of Florida 47.041 46.1736 00077355 University of Florida 47.041 45.688 0007282 University of Florida 47.041 45.686 00079277 University of Florida 47.041 45.581 00079282 University of Florida 47.041 45.582 00079383 University of Florida 47.041 45.582 00079384 University of Florida 47.041 45.542 00079385 University of Florida 47.041 45.5303 00079384 University of F				
00076882 University of Florida 47,041 17,808 00077027 University of Florida 47,041 18,808 00077032 University of Florida 47,041 18,808 00077323 University of Florida 47,041 64,726 00077352 University of Florida 47,041 64,726 00077353 University of Florida 47,041 44,401 00077354 University of Florida 47,041 12,333 00077355 University of Florida 47,041 22,733 00077364 University of Florida 47,041 42,649 00077385 University of Florida 47,041 42,589 00079382 University of Florida 47,041 42,589 00079383 University of Florida 47,041 53,324 00079384 University of Florida 47,041 53,324 00079385 University of Florida 47,041 53,324 00079386 University of Florida 47,041 12,806 00079370 University of Flo				
000708968 University of Florida 47,041 11,868 00077032 University of Florida 47,041 38,774 00077383 University of Florida 47,041 64,726 00077383 University of Florida 47,041 64,726 00077384 University of Florida 47,041 43,531 00077355 University of Florida 47,041 11,74,46 00077364 University of Florida 47,041 22,333 00077355 University of Florida 47,041 32,872 00077362 University of Florida 47,041 43,887 0007982 University of Florida 47,041 45,986 00073832 University of Florida 47,041 45,986 00073840 University of Florida 47,041 45,986 00073840 University of Florida 47,041 45,245 00073840 University of Florida 47,041 46,362 00073840 University of Florida 47,041 48,370 00073840 University of F				
00077027 University of Florida 47,041 18,868 00077326 University of Florida 47,041 2,192 00077332 University of Florida 47,041 2,492 00077332 University of Florida 47,041 2,492 00077334 University of Florida 47,041 2,033 00077355 University of Florida 47,041 2,033 00077362 University of Florida 47,041 2,033 00077355 University of Florida 47,041 3,6362 00079227 University of Florida 47,041 45,968 00079363 University of Florida 47,041 45,968 00079364 University of Florida 47,041 45,362 00079365 University of Florida 47,041 16,3,303 0007937 University of Florida 47,041 16,3,303 00079381 University of Florida 47,041 16,3,303 00079474 University of Florida 47,041 16,3,303 00079474 University of Fl				
00077302 University of Florida 47,041 38,774 00077380 University of Florida 47,041 64,728 00077382 University of Florida 47,041 64,728 00077382 University of Florida 47,041 143,6531 00077354 University of Florida 47,041 147,446 00077354 University of Florida 47,041 23,723 0007922 University of Florida 47,041 36,867 00079382 University of Florida 47,041 46,968 00079382 University of Florida 47,041 63,867 00079383 University of Florida 47,041 63,867 00079384 University of Florida 47,041 52,422 00079385 University of Florida 47,041 52,422 00079386 University of Florida 47,041 52,422 00079387 University of Florida 47,041 52,422 00079386 University of Florida 47,041 52,422 00079387 University of F				
00077239E University of Florida 47.041 2,192 00077352 University of Florida 47.041 38,531 00077354 University of Florida 47.041 49,410 00077355 University of Florida 47.041 117,446 00077356 University of Florida 47.041 22,333 00077982 University of Florida 47.041 45,968 0007325 University of Florida 47.041 45,968 00073932 University of Florida 47.041 45,968 00073934 University of Florida 47.041 45,389 00073934 University of Florida 47.041 45,339 00073939 University of Florida 47.041 12,745 00073941 University of Florida 47.041 12,745 00073935 University of Florida 47.041 12,745 00073940 University of Florida 47.041 16,688 00073947 University of Florida 47.041 16,839 0007397 University of Flor				
00077323 University of Florida 47.041 69.726 00077353 University of Florida 47.041 49.410 00077354 University of Florida 47.041 20.333 00077355 University of Florida 47.041 23.723 0007225 University of Florida 47.041 43.683 00073922 University of Florida 47.041 45.662 00073932 University of Florida 47.041 45.264 00073932 University of Florida 47.041 45.264 00073934 University of Florida 47.041 16.3224 00073939 University of Florida 47.041 16.3224 00073947 University of Florida 47.041 16.868 00073949 University of Florida 47.041 16.868 00073940 University of Florida 47.041 16.868 00073947 University of Florida 47.041 16.869 00073949 University of Florida 47.041 16.869 00073947 University of Fl				
00077352 University of Florida 47.041 98.531 00077354 University of Florida 47.041 117.446 00077355 University of Florida 47.041 20.333 00077962 University of Florida 47.041 20.333 00077362 University of Florida 47.041 45.9887 00073227 University of Florida 47.041 45.9867 00073363 University of Florida 47.041 45.256 00073364 University of Florida 47.041 53.242 00073361 University of Florida 47.041 53.242 00073980 University of Florida 47.041 108.339 0007419 University of Florida 47.041 108.339 000793870 University of Florida 47.041 108.339 000793870 University of Florida 47.041 23.850 00081890 University of Florida 47.041 23.850 00082250 University of Florida 47.041 23.851 00082262 University	00077296	University of Florida	47.041	
0007383 University of Florida 47.041 49.410 00077356 University of Florida 47.041 20.333 00077365 University of Florida 47.041 32.723 000739225 University of Florida 47.041 49.988 000739322 University of Florida 47.041 43.5887 00073934 University of Florida 47.041 45.3682 00073936 University of Florida 47.041 45.2542 00073936 University of Florida 47.041 45.2542 00073939 University of Florida 47.041 10.8370 00073947 University of Florida 47.041 10.8370 00079474 University of Florida 47.041 10.8388 0007986 University of Florida 47.041 48.919 00079870 University of Florida 47.041 42.560 00028048 University of Florida 47.041 42.860 00028075 University of Florida 47.041 42.861 00081930 University	00077323	University of Florida	47.041	64,726
00077354 University of Florida 47,041 123,333 00077962 University of Florida 47,041 223,333 00079227 University of Florida 47,041 46,968 00079323 University of Florida 47,041 46,968 00079324 University of Florida 47,041 45,867 00079363 University of Florida 47,041 45,252 00079364 University of Florida 47,041 15,2,214 00079364 University of Florida 47,041 15,2,243 00079370 University of Florida 47,041 16,862 00079381 University of Florida 47,041 16,863 00079419 University of Florida 47,041 16,863 00079860 University of Florida 47,041 16,864 00079870 University of Florida 47,041 16,862 00028149 University of Florida 47,041 16,862 00028130 University of Florida 47,041 28,800 00028250 University	00077352	University of Florida	47.041	38,531
00077355 University of Florida 47.041 32.723 00079825 University of Florida 47.041 35.887 00079362 University of Florida 47.041 45.988 00079362 University of Florida 47.041 45.586 00079363 University of Florida 47.041 45.254 00079364 University of Florida 47.041 52.242 00079369 University of Florida 47.041 12.745 00079364 University of Florida 47.041 12.745 00079370 University of Florida 47.041 16.868 00079474 University of Florida 47.041 16.868 00079470 University of Florida 47.041 16.868 00079860 University of Florida 47.041 16.868 0007870 University of Florida 47.041 16.868 0008184 University of Florida 47.041 24.800 00082255 University of Florida 47.041 43.991 00082260 University of Flori	00077353	University of Florida	47.041	49,410
00077962 University of Florida 47.041 32,723 00079327 University of Florida 47.041 45,968 00079362 University of Florida 47.041 45,862 00079363 University of Florida 47.041 42,566 00079364 University of Florida 47.041 42,566 00079391 University of Florida 47.041 53,242 00079392 University of Florida 47.041 12,743 00079391 University of Florida 47.041 108,339 00079474 University of Florida 47.041 108,339 00079868 University of Florida 47.041 45,919 00079870 University of Florida 47.041 42,860 0008148 University of Florida 47.041 42,860 00028275 University of Florida 47.041 46,83 00082825 University of Florida 47.041 46,83 00082826 University of Florida 47.041 8,966 00082771 University of Flori	00077354	University of Florida	47.041	117,446
00079225 University of Florida 47.041 45.887 00079362 University of Florida 47.041 65.887 00079363 University of Florida 47.041 65.287 00079364 University of Florida 47.041 65.242 00079384 University of Florida 47.041 65.242 00073939 University of Florida 47.041 12.745 00073841 University of Florida 47.041 16.330 00073870 University of Florida 47.041 16.668 00073870 University of Florida 47.041 16.668 00073870 University of Florida 47.041 23.800 00081840 University of Florida 47.041 23.800 00081830 University of Florida 47.041 24.892 0008255 University of Florida 47.041 7.041 0008256 University of Florida 47.041 8.992 0008257 University of Florida 47.041 8.992 0008279 University of Florida <td>00077355</td> <td>University of Florida</td> <td>47.041</td> <td>20,333</td>	00077355	University of Florida	47.041	20,333
00079225 University of Florida 47.041 65.887 00079362 University of Florida 47.041 63.682 00079363 University of Florida 47.041 63.682 00079364 University of Florida 47.041 63.242 00079369 University of Florida 47.041 63.242 00079399 University of Florida 47.041 63.393 00073870 University of Florida 47.041 63.393 00073870 University of Florida 47.041 64.918 00073870 University of Florida 47.041 64.919 00073870 University of Florida 47.041 23.800 0007386 University of Florida 47.041 23.800 0008180 University of Florida 47.041 24.802 0008225 University of Florida 47.041 7.117 00082269 University of Florida 47.041 8.902 00082269 University of Florida 47.041 8.902 000822712 University of Florida<	00077962	University of Florida	47.041	32,723
00079227 University of Florida 47.041 55.867 00079383 University of Florida 47.041 65.662 00079384 University of Florida 47.041 65.214 00079381 University of Florida 47.041 55.224 00073939 University of Florida 47.041 16.339 00079474 University of Florida 47.041 16.668 00079866 University of Florida 47.041 16.668 00079870 University of Florida 47.041 25.303 0000184 University of Florida 47.041 25.803 000081930 University of Florida 47.041 25.803 000184 University of Florida 47.041 48.919 00028205 University of Florida 47.041 48.300 00028205 University of Florida 47.041 8.806 00028206 University of Florida 47.041 8.806 00028205 University of Florida 47.041 8.906 00028278 University of Florida<	00079225			
00073982 University of Florida 47.041 63.682 00073983 University of Florida 47.041 63.242 00073984 University of Florida 47.041 63.242 00073989 University of Florida 47.041 12.745 00079419 University of Florida 47.041 108.370 00079870 University of Florida 47.041 166.68 00079866 University of Florida 47.041 25.33 00008148 University of Florida 47.041 25.33 0008189 University of Florida 47.041 25.33 0008130 University of Florida 47.041 26.892 0008239 University of Florida 47.041 47.841 0082255 University of Florida 47.041 47.841 00822669 University of Florida 47.041 8.982 0082273 University of Florida 47.041 8.937 0082280 University of Florida 47.041 8.937 0082280 University of Florida				
00079383 University of Florida 47.041 42.566 00079384 University of Florida 47.041 53.242 00079389 University of Florida 47.041 12.745 00079474 University of Florida 47.041 18.5320 00079870 University of Florida 47.041 18.5370 00079886 University of Florida 47.041 48.919 0008184 University of Florida 47.041 25.033 00081894 University of Florida 47.041 25.033 00081894 University of Florida 47.041 28.660 00082075 University of Florida 47.041 28.62 00082500 University of Florida 47.041 7.634 00082520 University of Florida 47.041 8.960 0008275 University of Florida 47.041 8.962 00082500 University of Florida 47.041 8.966 00082712 University of Florida 47.041 8.967 00082509 University of Florida </td <td>00079362</td> <td></td> <td></td> <td></td>	00079362			
00079384 University of Florida 47,041 53,214 00079389 University of Florida 47,041 12,745 00079399 University of Florida 47,041 12,6339 00079870 University of Florida 47,041 16,668 00079870 University of Florida 47,041 25,033 00079866 University of Florida 47,041 23,860 0008148 University of Florida 47,041 23,860 00081930 University of Florida 47,041 23,860 00082439 University of Florida 47,041 24,853 0008255 University of Florida 47,041 28,982 00082689 University of Florida 47,041 8,963 00082783 University of Florida 47,041 8,966 00082783 University of Florida 47,041 8,967 00082783 University of Florida 47,041 8,967 00082783 University of Florida 47,041 9,838 00082790 University of Florida </td <td></td> <td></td> <td></td> <td></td>				
00079381 University of Florida 47.041 12.745 00079399 University of Florida 47.041 36.339 00079474 University of Florida 47.041 108.370 00079866 University of Florida 47.041 48.919 0008194 University of Florida 47.041 25.303 0008194 University of Florida 47.041 25.303 00081930 University of Florida 47.041 23.860 00082075 University of Florida 47.041 7.117 0082525 University of Florida 47.041 28.982 0082526 University of Florida 47.041 28.982 0082525 University of Florida 47.041 8.966 0082526 University of Florida 47.041 8.962 0082525 University of Florida 47.041 8.962 0082526 University of Florida 47.041 8.963 0082526 University of Florida 47.041 8.963 00082769 University of Florida				
000739399 University of Florida 47,041 12,745 000794174 University of Florida 47,041 108,370 00079870 University of Florida 47,041 108,370 00079870 University of Florida 47,041 16,668 00079886 University of Florida 47,041 23,880 0008148 University of Florida 47,041 23,880 00081930 University of Florida 47,041 24,650 00082075 University of Florida 47,041 28,982 00082525 University of Florida 47,041 28,982 00082669 University of Florida 47,041 88,060 00082772 University of Florida 47,041 8,061 00082809 University of Florida 47,041 8,066 0008279 University of Florida 47,041 8,061 00082809 University of Florida 47,041 8,067 00082809 University of Florida 47,041 9,038 00083097 University of Florid				
00079419 University of Florida 47.041 108.370 00079474 University of Florida 47.041 106.668 00079870 University of Florida 47.041 16.668 00079886 University of Florida 47.041 25.303 0008184 University of Florida 47.041 25.303 00081894 University of Florida 47.041 21.660 00082075 University of Florida 47.041 28.802 00082525 University of Florida 47.041 28.982 00082530 University of Florida 47.041 28.982 00082530 University of Florida 47.041 30.226 00082712 University of Florida 47.041 8.906 00082789 University of Florida 47.041 8.937 00082808 University of Florida 47.041 8.937 00082809 University of Florida 47.041 8.937 00082809 University of Florida 47.041 8.937 00082809 University of Florida				
00079474 University of Florida 47.041 108.370 00079870 University of Florida 47.041 16.668 00079886 University of Florida 47.041 25.303 00081484 University of Florida 47.041 25.303 00081930 University of Florida 47.041 23.860 00082439 University of Florida 47.041 7.117 00082525 University of Florida 47.041 48.392 00082526 University of Florida 47.041 48.342 00082669 University of Florida 47.041 8.634 00082712 University of Florida 47.041 8.906 00082808 University of Florida 47.041 8.907 00082809 University of Florida 47.041 8.937 00082809 University of Florida 47.041 9.938 00083097 University of Florida 47.041 9.938 00083092 University of Florida 47.041 3.0555 00083522 University of Florida </td <td></td> <td></td> <td></td> <td></td>				
00079870 University of Florida 47.041 16,668 00079876 University of Florida 47.041 48,919 00080148 University of Florida 47.041 23,860 000817930 University of Florida 47.041 23,860 00082075 University of Florida 47.041 463 00082075 University of Florida 47.041 463 00082525 University of Florida 47.041 28,862 00082530 University of Florida 47.041 28,982 00082545 University of Florida 47.041 8,906 00082578 University of Florida 47.041 8,906 00082799 University of Florida 47.041 8,907 00082809 University of Florida 47.041 8,937 00082809 University of Florida 47.041 9,838 00082809 University of Florida 47.041 30,857 00082809 University of Florida 47.041 30,857 00083522 University of Florida				
0007886 University of Florida 47.041 48.919 000801484 University of Florida 47.041 25,303 00081930 University of Florida 47.041 23,860 00082439 University of Florida 47.041 21,650 00082525 University of Florida 47.041 463 00082525 University of Florida 47.041 28,982 00082525 University of Florida 47.041 30,226 00082525 University of Florida 47.041 30,226 00082530 University of Florida 47.041 30,226 00082793 University of Florida 47.041 8,906 00082790 University of Florida 47.041 8,937 00082808 University of Florida 47.041 8,938 00082809 University of Florida 47.041 8,938 00083802 University of Florida 47.041 30,857 00083802 University of Florida 47.041 30,855 00083592 University of Florida <td></td> <td></td> <td></td> <td></td>				
00080148 University of Florida 47.041 25.303 00081894 University of Florida 47.041 23,860 00082075 University of Florida 47.041 7,117 00082525 University of Florida 47.041 28,882 00082526 University of Florida 47.041 28,882 00082525 University of Florida 47.041 28,882 00082712 University of Florida 47.041 18,401 00082783 University of Florida 47.041 18,401 00082808 University of Florida 47.041 20,071 00082809 University of Florida 47.041 20,071 00082809 University of Florida 47.041 9,833 00083060 University of Florida 47.041 9,833 0008316 University of Florida 47.041 30,857 0008352 University of Florida 47.041 30,857 0008316 University of Florida 47.041 30,857 00084308 University of Florida </td <td></td> <td></td> <td></td> <td></td>				
00081894 University of Florida 47.041 23.860 00081930 University of Florida 47.041 21,650 00082075 University of Florida 47.041 463 00082530 University of Florida 47.041 463 00082569 University of Florida 47.041 28.982 00082712 University of Florida 47.041 30.226 00082783 University of Florida 47.041 8.906 00082783 University of Florida 47.041 8.906 00082799 University of Florida 47.041 11.500 00082800 University of Florida 47.041 9.338 00082800 University of Florida 47.041 9.338 00083097 University of Florida 47.041 9.357 00083522 University of Florida 47.041 35.055 00083522 University of Florida 47.041 31.230 00083522 University of Florida 47.041 31.230 00083525 University of Florida				
00081930 University of Florida 47.041 21,650 00082075 University of Florida 47.041 7,117 00082525 University of Florida 47.041 28,982 00082530 University of Florida 47.041 28,982 00082569 University of Florida 47.041 30,226 00082712 University of Florida 47.041 8,906 00082799 University of Florida 47.041 8,907 00082800 University of Florida 47.041 8,907 00082809 University of Florida 47.041 8,937 00083097 University of Florida 47.041 9,838 00083092 University of Florida 47.041 9,838 00083097 University of Florida 47.041 30,857 00083522 University of Florida 47.041 35,055 00083522 University of Florida 47.041 13,791 00084133 University of Florida 47.041 13,791 00084308 University of Florida <td></td> <td></td> <td></td> <td></td>				
00082075 University of Florida 47.041 7.117 00082439 University of Florida 47.041 463 00082525 University of Florida 47.041 28,882 00082530 University of Florida 47.041 78,634 00082669 University of Florida 47.041 18,401 00082712 University of Florida 47.041 18,401 00082783 University of Florida 47.041 8,906 00082799 University of Florida 47.041 8,937 00082808 University of Florida 47.041 8,938 00083097 University of Florida 47.041 8,937 00083592 University of Florida 47.041 8,937 00083592 University of Florida 47.041 30,857 00083592 University of Florida 47.041 13,791 00084304 University of Florida 47.041 13,730 00084352 University of Florida 47.041 13,730 00084364 University of Florida				
00082439 University of Florida 47,041 463 00082525 University of Florida 47,041 28,982 00082609 University of Florida 47,041 78,634 00082712 University of Florida 47,041 30,226 00082799 University of Florida 47,041 8,906 00082808 University of Florida 47,041 8,907 00082809 University of Florida 47,041 8,937 00083000 University of Florida 47,041 8,337 00083080 University of Florida 47,041 8,337 00083097 University of Florida 47,041 8,365 00083522 University of Florida 47,041 30,857 00083522 University of Florida 47,041 30,857 00084133 University of Florida 47,041 31,301 00084364 University of Florida 47,041 31,320 00084364 University of Florida 47,041 31,320 00084364 University of Florida				
00082525 University of Florida 47.041 28,982 00082530 University of Florida 47.041 78,634 00082669 University of Florida 47.041 03,0226 00082712 University of Florida 47.041 8,006 00082783 University of Florida 47.041 20,071 00082808 University of Florida 47.041 8,937 00082809 University of Florida 47.041 8,933 00082809 University of Florida 47.041 8,933 00082809 University of Florida 47.041 8,937 00083097 University of Florida 47.041 8,935 00083522 University of Florida 47.041 38,955 00083522 University of Florida 47.041 36,955 00083729 University of Florida 47.041 13,791 00084364 University of Florida 47.041 13,791 00084308 University of Florida 47.041 17,74 00084515 University of Florida </td <td></td> <td></td> <td></td> <td></td>				
00082530 University of Florida 47.041 78,634 00082669 University of Florida 47.041 30,226 00082712 University of Florida 47.041 18,401 00082783 University of Florida 47.041 8,906 00082799 University of Florida 47.041 20,071 00082808 University of Florida 47.041 8,937 00083090 University of Florida 47.041 8,937 00083097 University of Florida 47.041 8,937 00083592 University of Florida 47.041 4,148 00083592 University of Florida 47.041 30,857 00083592 University of Florida 47.041 35,055 00084364 University of Florida 47.041 31,230 00084308 University of Florida 47.041 31,230 00084308 University of Florida 47.041 17,74 00084505 University of Florida 47.041 17,7286 00084504 University of Florida<				
00082669 University of Florida 47.041 30,226 00082712 University of Florida 47.041 18,401 00082799 University of Florida 47.041 8,906 00082809 University of Florida 47.041 11,500 00083080 University of Florida 47.041 8,937 00083080 University of Florida 47.041 8,938 00083080 University of Florida 47.041 8,937 00083080 University of Florida 47.041 8,937 00083097 University of Florida 47.041 8,938 0008352 University of Florida 47.041 30,857 0008352 University of Florida 47.041 5,548 00084364 University of Florida 47.041 31,230 00084364 University of Florida 47.041 31,230 00084515 University of Florida 47.041 27,286 00084515 University of Florida 47.041 29,726 0224612 Florida State University <td></td> <td></td> <td></td> <td></td>				
00082712 University of Florida 47.041 18.401 00082783 University of Florida 47.041 8.906 00082789 University of Florida 47.041 11.500 00082808 University of Florida 47.041 11.500 00082809 University of Florida 47.041 8.937 00083080 University of Florida 47.041 9.838 00083097 University of Florida 47.041 4.148 0008352 University of Florida 47.041 30.857 0008352 University of Florida 47.041 36.055 0008379 University of Florida 47.041 36.055 0008352 University of Florida 47.041 36.055 00084333 University of Florida 47.041 13.791 00084364 University of Florida 47.041 10.767 00084515 University of Florida 47.041 10.778 00084525 University of Florida 47.041 29.726 00084515 University of Florida <td>00082530</td> <td>University of Florida</td> <td>47.041</td> <td>78,634</td>	00082530	University of Florida	47.041	78,634
00082783 University of Florida 47.041 8,906 00082799 University of Florida 47.041 20,071 00082808 University of Florida 47.041 11,500 00082809 University of Florida 47.041 8,937 00083080 University of Florida 47.041 9,838 00083097 University of Florida 47.041 4,148 00083522 University of Florida 47.041 30,857 00083522 University of Florida 47.041 35,548 00083529 University of Florida 47.041 35,055 00083529 University of Florida 47.041 35,055 00083529 University of Florida 47.041 31,291 00084308 University of Florida 47.041 31,291 00084308 University of Florida 47.041 10,767 00084515 University of Florida 47.041 10,767 00084525 University of Florida 47.041 29,726 00224612 Florida State Univers	00082669	University of Florida	47.041	30,226
00082799 University of Florida 47.041 20.071 00082808 University of Florida 47.041 11.500 00082809 University of Florida 47.041 8,937 00083080 University of Florida 47.041 9,838 00083097 University of Florida 47.041 4,148 00083116 University of Florida 47.041 30,857 00083522 University of Florida 47.041 35,055 0008379 University of Florida 47.041 35,055 00083729 University of Florida 47.041 31,230 00084133 University of Florida 47.041 31,230 0008454 University of Florida 47.041 10,767 0008455 University of Florida 47.041 20,286 00084525 University of Florida 47.041 20,286 00084525 University of Florida 47.041 29,726 00085255 University of Florida 47.041 29,726 00085255 University of South Flo	00082712	University of Florida	47.041	18,401
00082808 University of Florida 47.041 11,500 00082809 University of Florida 47.041 8,937 00083080 University of Florida 47.041 9,838 00083097 University of Florida 47.041 4,148 00083522 University of Florida 47.041 30,857 00083522 University of Florida 47.041 35,548 00083729 University of Florida 47.041 26,714 00084308 University of Florida 47.041 13,791 00084694 University of Florida 47.041 17,74 00085255 University of Florida 47.041 17,74 00085255 University of Florida 47.041 29,726 0224612 Florida State University 47.041 29,726 0408933 University of South F	00082783	University of Florida	47.041	8,906
00082809 University of Florida 47.041 8,937 00083080 University of Florida 47.041 9,838 00083097 University of Florida 47.041 30,857 00083116 University of Florida 47.041 30,857 00083522 University of Florida 47.041 35,548 00083592 University of Florida 47.041 35,055 00083729 University of Florida 47.041 13,791 00084133 University of Florida 47.041 13,791 00084515 University of Florida 47.041 10,767 00084515 University of Florida 47.041 1,774 00084515 University of Florida 47.041 1,774 00084694 University of Florida 47.041 29,726 0008525 University of Florida 47.041 29,726 00224612 Florida State University 47.041 29,726 0408933 University of South Florida 47.041 29,215 07021521 University of	00082799	University of Florida	47.041	20,071
00083080 University of Florida 47.041 9,838 00083097 University of Florida 47.041 4,148 00083116 University of Florida 47.041 30,857 00083522 University of Florida 47.041 5,548 00083592 University of Florida 47.041 35,055 00083729 University of Florida 47.041 13,791 00084308 University of Florida 47.041 13,791 00084308 University of Florida 47.041 13,791 00084308 University of Florida 47.041 10,767 00084505 University of Florida 47.041 10,767 00084515 University of Florida 47.041 1,774 00084525 University of Florida 47.041 29,226 00085255 University of South Florida 47.041 29,726 0408933 University of South Florida 47.041 29,226 041972 Florida State University 47.041 29,216 072972 Florida Sta	00082808	University of Florida	47.041	11,500
00083097 University of Florida 47.041 4,148 00083116 University of Florida 47.041 30,857 00083522 University of Florida 47.041 5,548 00083799 University of Florida 47.041 35,055 00083729 University of Florida 47.041 26,714 00084133 University of Florida 47.041 13,731 00084564 University of Florida 47.041 31,230 00084515 University of Florida 47.041 10,767 00084525 University of Florida 47.041 10,767 00084525 University of Florida 47.041 27,286 00085255 University of Florida 47.041 29,726 0224612 Florida State University 47.041 29,726 0408933 University of South Florida 47.041 29,226 041972 Florida State University 47.041 29,22 041972 Florida State University 47.041 29,22 041972 Florida State	00082809	University of Florida	47.041	8,937
00083097 University of Florida 47.041 4,148 00083116 University of Florida 47.041 30,857 00083522 University of Florida 47.041 5,548 00083799 University of Florida 47.041 35,055 00083729 University of Florida 47.041 26,714 00084133 University of Florida 47.041 13,791 00084564 University of Florida 47.041 31,230 00084515 University of Florida 47.041 10,767 00084525 University of Florida 47.041 10,767 00084525 University of Florida 47.041 29,726 00085255 University of Florida 47.041 29,726 0224612 Florida State University 47.041 29,726 0408933 University of South Florida 47.041 29,726 0408933 University of South Florida 47.041 29,226 041972 Florida State University 47.041 29,226 0429933 Univers	00083080	University of Florida	47.041	9,838
00083116 University of Florida 47.041 30,857 00083522 University of Florida 47.041 5,548 00083592 University of Florida 47.041 35,055 00083729 University of Florida 47.041 26,714 00084133 University of Florida 47.041 13,791 00084308 University of Florida 47.041 31,230 00084364 University of Florida 47.041 10,767 00084515 University of Florida 47.041 27,286 00084525 University of Florida 47.041 502 00085255 University of Florida 47.041 29,726 0224612 Florida State University of Florida 47.041 29,726 0408933 University of South Florida 47.041 29,726 041972 Florida State University 47.041 29,216 0721521 University of South Florida 47.041 29,215 07021521 University of Florida 47.041 38,143 0740718 <t< td=""><td>00083097</td><td>University of Florida</td><td>47.041</td><td>4,148</td></t<>	00083097	University of Florida	47.041	4,148
00083522 University of Florida 47.041 5,548 00083592 University of Florida 47.041 35,055 00083729 University of Florida 47.041 26,714 00084133 University of Florida 47.041 13,791 00084308 University of Florida 47.041 31,230 00084364 University of Florida 47.041 10,767 00084515 University of Florida 47.041 27,286 00084525 University of Florida 47.041 1,774 00085255 University of Florida 47.041 29,726 0224612 Florida State University of Florida 47.041 29,726 0408933 University of South Florida 47.041 29,726 0408933 University of South Florida 47.041 29,216 07021521 University of South Florida 47.041 29,216 072972 Florida State University 47.041 22,126 072972 Florida State University of Florida 47.041 23,143 074	00083116	University of Florida	47.041	30,857
00083592 University of Florida 47.041 35,055 00083729 University of Florida 47.041 26,714 00084133 University of Florida 47.041 13,791 00084308 University of Florida 47.041 31,230 00084364 University of Florida 47.041 31,230 00084515 University of Florida 47.041 10,767 00084694 University of Florida 47.041 17,746 00085255 University of Florida 47.041 173,329 0408933 University of South Florida 47.041 29,726 0408933 University of South Florida 47.041 29,226 0641972 Florida State University 47.041 29,215 07021521 University of South Florida 47.041 22,216 0729972 Florida State University 47.041 38,143 0740718 University of Florida 47.041 15,538 08216137 Florida State University 47.041 51,809				
00083729University of Florida47.04126,71400084133University of Florida47.04113,79100084308University of Florida47.04131,23000084364University of Florida47.04110,76700084515University of Florida47.04127,28600084694University of Florida47.0411,77400085125University of Florida47.04150200085255University of Florida47.04129,7260224612Florida State University47.0412920641972Florida State University47.04129207021521University of South Florida47.04152,1260729972Florida State University47.04152,1260740718University of Florida47.04153808216137Florida State University47.04151,809				
00084133 University of Florida 47.041 13,791 00084308 University of Florida 47.041 31,230 00084364 University of Florida 47.041 10,767 00084515 University of Florida 47.041 27,286 00084694 University of Florida 47.041 1,774 00085125 University of Florida 47.041 502 00085255 University of Florida 47.041 29,726 0224612 Florida State University 47.041 292 0641972 Florida State University 47.041 22,915 07021521 University of South Florida 47.041 52,126 0729972 Florida State University 47.041 52,126 0720972 Florida State University 47.041 38,143 0740718 University of Florida 47.041 15,538 08216137 Florida State University 47.041 51,809				
00084308 University of Florida 47.041 31,230 00084364 University of Florida 47.041 10,767 00084515 University of Florida 47.041 27,286 00084694 University of Florida 47.041 1,774 00085125 University of Florida 47.041 502 00085255 University of Florida 47.041 29,726 0224612 Florida State University of Florida 47.041 173,329 0408933 University of South Florida 47.041 29,726 0641972 Florida State University 47.041 29,15 070215Z1 University of South Florida 47.041 82,915 0729972 Florida State University 47.041 52,126 0729972 Florida State University 47.041 38,143 0740718 University of Florida 47.041 15,538 08216137 Florida State University 47.041 51,809				
00084364 University of Florida 47.041 10,767 00084515 University of Florida 47.041 27,286 00084694 University of Florida 47.041 1,774 00085125 University of Florida 47.041 502 00085255 University of Florida 47.041 29,726 0224612 Florida State University 47.041 173,329 0408933 University of South Florida 47.041 29,726 0641972 Florida State University 47.041 29,126 0729571 University of South Florida 47.041 29,216 0729972 Florida State University 47.041 52,126 0740718 University of Florida 47.041 53,8143 08216137 Florida State University 47.041 51,809		•		
00084515 University of Florida 47.041 27,286 00084694 University of Florida 47.041 1,774 00085125 University of Florida 47.041 502 00085255 University of Florida 47.041 29,726 0224612 Florida State University 47.041 173,329 0408933 University of South Florida 47.041 292 0641972 Florida State University 47.041 82,915 070215Z1 University of South Florida 47.041 52,126 0729972 Florida State University 47.041 38,143 0740718 University of Florida 47.041 15,538 08216137 Florida State University 47.041 15,588				
00084694 University of Florida 47.041 1,774 00085125 University of Florida 47.041 502 00085255 University of Florida 47.041 29,726 0224612 Florida State University 47.041 173,329 0408933 University of South Florida 47.041 292 0641972 Florida State University 47.041 82,915 07021521 University of South Florida 47.041 52,126 0729972 Florida State University 47.041 38,143 0740718 University of Florida 47.041 15,538 08216137 Florida State University 47.041 51,809		,		
00085125 University of Florida 47.041 502 00085255 University of Florida 47.041 29,726 0224612 Florida State University 47.041 173,329 0408933 University of South Florida 47.041 29,22 0641972 Florida State University 47.041 82,915 070215Z1 University of South Florida 47.041 52,126 0729972 Florida State University 47.041 38,143 0740718 University of Florida 47.041 15,538 08216137 Florida State University 47.041 51,809				
00085255 University of Florida 47.041 29,726 0224612 Florida State University 47.041 173,329 0408933 University of South Florida 47.041 292 0641972 Florida State University 47.041 82,915 070215Z1 University of South Florida 47.041 52,126 0729972 Florida State University 47.041 38,143 0740718 University of Florida 47.041 15,538 08216137 Florida State University 47.041 51,809				
0224612 Florida State University 47.041 173,329 0408933 University of South Florida 47.041 292 0641972 Florida State University 47.041 82,915 070215Z1 University of South Florida 47.041 52,126 0729972 Florida State University 47.041 38,143 0740718 University of Florida 47.041 15,538 08216137 Florida State University 47.041 51,809		,		
0408933 University of South Florida 47.041 292 0641972 Florida State University 47.041 82,915 070215Z1 University of South Florida 47.041 52,126 0729972 Florida State University 47.041 38,143 0740718 University of Florida 47.041 15,538 08216137 Florida State University 47.041 51,809				
0641972 Florida State University 47.041 82,915 070215Z1 University of South Florida 47.041 52,126 0729972 Florida State University 47.041 38,143 0740718 University of Florida 47.041 15,538 08216137 Florida State University 47.041 51,809				
070215Z1 University of South Florida 47.041 52,126 0729972 Florida State University 47.041 38,143 0740718 University of Florida 47.041 15,538 08216137 Florida State University 47.041 51,809				
0729972 Florida State University 47.041 38,143 0740718 University of Florida 47.041 15,538 08216137 Florida State University 47.041 51,809				
0740718 University of Florida 47.041 15,538 08216137 Florida State University 47.041 51,809				
08216137 Florida State University 47.041 51,809				
0829455 Florida State University 47.041 688				
	0829455	Florida State University	47.041	688

EDERAL AWARDING AGENCY / WARD NUMBER	ADMINISTERING AGENCY	CFDA NUMBER	2009-2010 EXPENDITURES
0836585	Florida State University	47.041	75,694
0839984	Florida State University	47.041	26,879
0853832 FCAAP	University of Central Florida	47.041	97,032
0927040	Florida State University	47.041	46,465
0927441 FCAAP	University of Central Florida	47.041	16,838
1 R41 Al061901-01	University of South Florida	47.041	28,086
1001755	University of Central Florida	47.041	10,250
1034825	University of Central Florida	47.041	29,627
	•		
108344-G002300	University of Florida	47.041	36,154
10915	University of Central Florida	47.041	17,386
1120824-210089	University of South Florida	47.041	25,154
15BB146376	Florida International University	47.041	16,479
2007-0701	University of South Florida	47.041	2,982
2007-1900,DBET-0709085	Florida International University	47.041	31,975
2008101504	Florida A & M University	47.041	219,258
329958-002	University of Florida	47.041	2,783
42B-1084345	Florida International University	47.041	4,209
4-42854/16150	Florida State University	47.041	47,018
548815	University of Central Florida	47.041	13,318
647120	University of Central Florida	47.041	17,146
	5		
708172	University of Central Florida	47.041	2,850
726478	University of Central Florida	47.041	56,971
726808	Florida Atlantic University	47.041	108,861
736903	University of Central Florida	47.041	4,012
748091	University of Central Florida	47.041	20,545
757302	University of Central Florida	47.041	60,108
829082	University of Central Florida	47.041	42,971
854208	University of Central Florida	47.041	24,939
9002153	Florida State University	47.041	103,548
900971	University of Central Florida	47.041	81,078
901503	•	47.041	73,135
	University of Central Florida		
901784	University of Central Florida	47.041	65,830
939093	University of Central Florida	47.041	19,388
948297	University of Central Florida	47.041	4,480
968963	University of Central Florida	47.041	1,393
Agreement,-IIP-0450531	Florida International University	47.041	66,539
BATI-STTR-0801	University of Florida	47.041	1,504
C082638UCF	University of Central Florida	47.041	33,227
CBET - 0755705	University of South Florida	47.041	102,505
CBET 0708172	University of Central Florida	47.041	95,966
CBET -0808053	University of South Florida	47.041	13,393
CBET0708172	University of Central Florida	47.041	51,341
CBET0708712	University of Central Florida	47.041	54,087
CBET0746120	University of Central Florida	47.041	99,819
CBET-0753068	University of Central Florida	47.041	34,769
CBET-0813741	University of Central Florida	47.041	13,766
CBET0827725	University of Central Florida	47.041	20,369
CBET0828466	University of Central Florida	47.041	96,282
CBET-0829057	Florida International University	47.041	1,813
CBET-0846342	University of South Florida	47.041	74,675
CBET-08540342	University of South Florida	47.041	39,856
CBET-0854354	University of South Florida	47.041	56,044
CBET-0902139	Florida International University	47.041	350
CBET-0931778	University of Central Florida	47.041	18,250
CBET-0932026	University of South Florida	47.041	37,381
CBET-0932526	University of South Florida	47.041	8,843
CBET1007495	University of Central Florida	47.041	1,385
CBET-1019166	Florida A & M University	47.041	292
Ceralink agreement	Florida International University	47.041	25,409
•	University of Central Florida		
CMM1-0700666	5	47.041	114,379
CMMI - 0700666	University of Central Florida	47.041	19,499
CMMI0548815	University of Central Florida	47.041	1,413
CMMI-0700659	University of South Florida	47.041	54,409
CMMI-0727320	University of South Florida	47.041	39,038
CMMI-0727871	Florida International University	47.041	31,900
CMMI-0728073	University of South Florida	47.041	129,352
CMMI0757302	University of Central Florida	47.041	41,493
CMMI-0758231	University of South Florida	47.041	80,042
CMMI0800086	University of Central Florida	47.041	57,037

FEDERAL AWARDING AGENCY /
AWARD NUMBER

EDERAL AWARDING AGENCY / WARD NUMBER	ADMINISTERING AGENCY	CFDA NUMBER	2009-2010 EXPENDITURES
CMMI-0800525	Florida International University	47.041	68,803
CMMI-0821582	Florida International University	47.041	7,092
CMMI0825502	University of Central Florida	47.041	2,071
CMMI-0838683	Florida International University	47.041	123,335
CMMI-0840565	University of South Florida	47.041	32,261
CMMI-0841451	University of South Florida	47.041	48,661
CMMI-0846811			
	Florida International University	47.041	78,440
CMMI-0900219	Florida International University	47.041	8,676
CMMI-0900583	Florida International University	47.041	32,819
CMMI-0923365	Florida International University	47.041	212,336
CMMI-0927637	University of South Florida	47.041	62,933
CMMI-1024667	Florida Atlantic University	47.041	13,918
CMS 0409401	University of South Florida	47.041	24,788
CMS0548815	University of Central Florida	47.041	6,792
CMS-055812	University of North Florida	47.041	2,096
CMS-0600266	University of South Florida	47.041	43,324
CONVENG-001-2007	University of Florida	47.041	17,377
DEV-2007-7	University of South Florida	47.041	16,781
DMI0500268	University of Central Florida	47.041	10,333
DMI-0547178	Florida International University	47.041	98,081
DMI-0621030	University of South Florida	47.041	32,786
DMR-0605734	Florida A & M University	47.041	939
DMR0746499	University of Central Florida	47.041	124,674
ECCS0644228	University of Central Florida	47.041	54,970
ECCS-0701861	University of South Florida	47.041	136,065
ECCS0725514	University of Central Florida	47.041	74,765
ECCS0748091	University of Central Florida	47.041	66,578
ECCS0801774	University of Central Florida	47.041	36,310
ECCS-0801774	University of Central Florida	47.041	60,503
ECCS-0801924	University of Central Florida	47.041	94,750
ECCS-0801929	University of South Florida	47.041	30,740
ECCS-0820880	University of South Florida	47.041	46,913
ECCS0823950 FCAAP	University of Central Florida	47.041	99,488
ECCS0823973	University of Central Florida	47.041	36,877
ECCS0852440	University of Central Florida	47.041	3,780
ECCS-0901779	University of South Florida	47.041	85,459
ECCS0925156	University of Central Florida	47.041	118,779
ECCS-0925968	-	47.041	29,668
	University of South Florida		
ECCS1002295	University of Central Florida	47.041	34,858
ECS0348603	University of Central Florida	47.041	47,489
ECS0404137	University of South Florida	47.041	268,344
ECS0437614	University of Central Florida	47.041	45,798
ECS0524533	University of Central Florida	47.041	16,782
ECS-0601536	University of South Florida	47.041	14,206
ECS0621715	University of Central Florida	47.041	107,345
EEC 0443924	University of South Florida	47.041	125,112
EC0433461	University of Central Florida	47.041	55,148
EEC-0438582	University of North Florida	47.041	54,177
EEC0453436	University of Central Florida	47.041	9,945
EEC-0530444	University of South Florida	47.041	85,347
EC-0552864	University of South Florida	47.041	41,998
EEC-0648190	University of South Florida	47.041	49,587
EEC0649076	University of Central Florida	47.041	40,602
EEC0649230	University of Central Florida	47.041	29,670
EC-0741508	University of Central Florida	47.041	69,097
EEC-0851910	University of South Florida	47.041	65,286
	,		
EEC0851987	University of Central Florida	47.041	82,531
EECS0852440	University of Central Florida	47.041	101,300
IP 0934373	University of Central Florida	47.041	26,130
IP0433461	University of Central Florida	47.041	15,760
IP-0750551	University of Central Florida	47.041	158,774
IP-0839457	University of Florida	47.041	6,970
IP-0839588	University of Central Florida	47.041	11,696
IP-0931517	Florida International University	47.041	47,905
	•		
IP-0934339	Florida Atlantic University	47.041	50,591
IP-0945068	University of Central Florida	47.041	10,286
OISE-0854306	University of South Florida	47.041	46
P.O. # 19BP168852	University of Florida	47.041	63,585
	-	47.041	78,783

FEDERAL AWARDING AGENCY / AWARD NUMBER	ADMINISTERING AGENCY	CFDA NUMBER	2009-2010 EXPENDITURES
Prime CMMI-1034757	Florida International University	47.041	347
R7634-G2	Florida International University	47.041	11,572
SA0810246	University of Central Florida	47.041	42,395
SUBAWARD 17899	Florida Atlantic University	47.041	36,537
UFEIES0633027-UCF	University of Central Florida	47.041	98,339
UF-EIES-0705005-FIU	Florida International University	47.041	80,753
z2008-1015-02	Florida State University	47.041	380,389
00002567	University of Florida	47.049	3,434
00002748	University of Florida	47.049	73,017
00003334	University of Florida	47.049	34
00003335	University of Florida	47.049	11
00003344	University of Florida	47.049	554
00003476	University of Florida	47.049	76,664
00003610	University of Florida	47.049	2,138
00003960	University of Florida	47.049	72,853
00004767	University of Florida	47.049	240,046
00005587	University of Florida	47.049	22,072
00006266	University of Florida	47.049	2,555
00051244 00051477	University of Florida	47.049	108,845
00052007	University of Florida University of Florida	47.049 47.049	56,538 1,576
00052050	University of Florida	47.049	1,576
00057433	University of Florida	47.049	18,621
00057463	University of Florida	47.049	52,336
00057729	University of Florida	47.049	29
00058581	University of Florida	47.049	98,878
00058673	University of Florida	47.049	11,803
00058698	University of Florida	47.049	33,854
00059417	University of Florida	47.049	89,716
00061309	University of Florida	47.049	1,179
00061495	University of Florida	47.049	12,492
00062371	University of Florida	47.049	97,548
00062553	University of Florida	47.049	94,570
00062638	University of Florida	47.049	6,230
00062791	University of Florida	47.049	8,252
00062858	University of Florida	47.049	77,488
00062897	University of Florida	47.049	57,222
00062997	University of Florida	47.049	1,936
00063211	University of Florida	47.049	4,523
00063380	University of Florida	47.049	3,978
00063496	University of Florida	47.049	28,746
00063732	University of Florida	47.049	3,893
00063821	University of Florida	47.049	58,558
00063969	University of Florida	47.049	21,323
00064109	University of Florida	47.049	13,178
00064415	University of Florida	47.049	101,025
00064416	University of Florida	47.049	617,129
00065145	University of Florida	47.049	55,410
00065146	University of Florida	47.049	44,058
00065326	University of Florida	47.049	65,088
00065374	University of Florida	47.049	80,761
00065375	University of Florida	47.049	58,523
00065376	University of Florida	47.049	36,917
00065698	University of Florida	47.049	18
00065916	University of Florida	47.049	158,285
00066469	University of Florida	47.049	151,415
00066474	University of Florida	47.049	67,706
00066904	University of Florida	47.049	50,036
00067019	University of Florida	47.049	128,477
00067659	University of Florida	47.049	42,919
00067670	University of Florida	47.049	4,718
00067671 00067755	University of Florida	47.049	9,206 23.986
00068003	University of Florida	47.049	23,986 282,603
00068141	University of Florida	47.049 47.049	
00068419	University of Florida University of Florida	47.049	97,949 58,143
00068695	University of Florida		56,143 66,850
00068895	University of Florida University of Florida	47.049 47.049	101,903
00068910	University of Florida	47.049	62,681
	University Of Fiolida	47.049	02,00 l

0009897 University of Findia 47.049 62.17 0009818 University of Findia 47.049 92.425 0009842 University of Findia 47.049 27.299 0009842 University of Findia 47.049 11.888 0009842 University of Findia 47.049 11.888 0009842 University of Findia 47.049 11.812 0009842 University of Findia 47.049 11.812 0009862 University of Findia 47.049 12.152 00098677 University of Findia 47.049 20.817 0007070 University of Findia 47.049 20.817 00070707 University of Findia 47.049 22.827 00070707 University of Findia 47.049 22.828 00070707 University of Findia 47.049 22.828 00070782 University of Findia 47.049 83.327 00070782 University of Findia 47.049 83.425 00070782 University of Findia 47.0	FEDERAL AWARDING AGENCY / AWARD NUMBER	ADMINISTERING AGENCY	CFDA NUMBER	2009-2010 EXPENDITURES
00098185 University of Florida 47.049 99.474 00086422 University of Florida 47.049 92.474 00086423 University of Florida 47.049 11.388 00086423 University of Florida 47.049 11.388 00086423 University of Florida 47.049 11.305 0008665 University of Florida 47.049 11.305 00086662 University of Florida 47.049 11.305 0008667 University of Florida 47.049 16.305 00086662 University of Florida 47.049 12.325 00086707 University of Florida 47.049 22.326 00070708 University of Florida 47.049 22.326 00070780 University of Florida 47.049 23.326 00070780 University of Florida 47.049 23.326 00070780 University of Florida 47.049 23.326 00071427 University of Florida 47.049 33.322 0007143 University of Florid	00068947	University of Florida	47.049	62.117
00058421 University of Florida 47.049 92.44 00058423 University of Florida 47.049 13.88 00058423 University of Florida 47.049 13.88 00058423 University of Florida 47.049 10.88 0005852 University of Florida 47.049 10.88 0005855 University of Florida 47.049 16.055 0005957 University of Florida 47.049 26.051 0005957 University of Florida 47.049 22.051 00059701 University of Florida 47.049 22.051 00007070 University of Florida 47.049 22.061 000070711 University of Florida 47.049 49.245 0000707140 University of Florida 47.049 49.245 00007061 University of Florida 47.049 49.245 00007061 University of Florida 47.049 49.245 00007061 University of Florida 47.049 11.342 00007062 University of Florida </td <td></td> <td></td> <td></td> <td></td>				
00098422 University of Florida 47.049 27.269 00098428 University of Florida 47.049 11.348 00098428 University of Florida 47.049 11.200 00098430 University of Florida 47.049 11.760 00098463 University of Florida 47.049 11.802 00098670 University of Florida 47.049 20.619 00098710 University of Florida 47.049 20.619 00007076 University of Florida 47.049 23.200 00007071 University of Florida 47.049 23.321 00007078 University of Florida 47.049 23.321 000070710 University of Florida 47.049 31.339 00007078 University of Florida 47.049 31.339 000070714 University of Florida 47.049 31.339 00007078 University of Florida 47.049 31.339 00007078 University of Florida 47.049 31.349 00007022 University of F				
00069423 University of Florida 47.049 11.368 00069426 University of Florida 47.049 120.068 00069646 University of Florida 47.049 11.765 00069667 University of Florida 47.049 11.3765 0006967 University of Florida 47.049 20.695 00069877 University of Florida 47.049 20.695 00070707 University of Florida 47.049 20.268 00070707 University of Florida 47.049 20.268 00070707 University of Florida 47.049 20.372 00070707 University of Florida 47.049 20.328 00070788 University of Florida 47.049 20.328 00070797 University of Florida 47.049 91.381 00070792 University of Florida 47.049 91.871 00070792 University of Florida 47.049 91.871 00071423 University of Florida 47.049 91.871 00071424 University of Fl				
00069429 University of Fiorida 47.049 110.858 00069643 University of Fiorida 47.049 117.765 00069643 University of Fiorida 47.049 113.162 00069665 University of Fiorida 47.049 4.838 00069701 University of Fiorida 47.049 22.465 00077076 University of Fiorida 47.049 22.455 00077076 University of Fiorida 47.049 22.455 00077076 University of Fiorida 47.049 22.455 00077080 University of Fiorida 47.049 22.455 00077081 University of Fiorida 47.049 28.347 00077081 University of Fiorida 47.049 98.241 00077281 University of Fiorida 47.049 98.351 00077281 University of Fiorida 47.049 98.362 00077282 University of Fiorida 47.049 98.362 00077282 University of Fiorida 47.049 17.50 00077282 University of Fi				
0009843 University of Florida 47.049 127.005 0009844 University of Florida 47.049 117.65 0009865 University of Florida 47.049 16.055 00098670 University of Florida 47.049 16.055 0009877 University of Florida 47.049 20.057 00009701 University of Florida 47.049 20.057 00070701 University of Florida 47.049 20.93.21 00070708 University of Florida 47.049 29.94.71 00070800 University of Florida 47.049 29.94.71 00070800 University of Florida 47.049 19.42.52 0007081 University of Florida 47.049 19.42.52 0007082 University of Florida 47.049 19.57 0007084 University of Florida 47.049 19.57 00070425 University of Florida 47.049 19.567 00077426 University of Florida 47.049 19.567 00077425 University of F				
0009646 University of Florida 47.049 11.765 00069655 University of Florida 47.049 4.838 0006977 University of Florida 47.049 20.819 0007078 University of Florida 47.049 20.819 00071071 University of Florida 47.049 22.927 00071071 University of Florida 47.049 22.927 00071071 University of Florida 47.049 22.927 000710780 University of Florida 47.049 92.947 00071981 University of Florida 47.049 92.947 00071981 University of Florida 47.049 92.947 00071981 University of Florida 47.049 93.339 00071981 University of Florida 47.049 27.888 00071982 University of Florida 47.049 17.820 00074234 University of Florida 47.049 10.578 00074235 University of Florida 47.049 10.597 00074234 University of Florid				
00096865 University of Florida 47.049 113.162 00069670 University of Florida 47.049 16.085 0005970 University of Florida 47.049 20.819 0007076 University of Florida 47.049 20.819 00070776 University of Florida 47.049 22.845 0007078 University of Florida 47.049 22.845 00070780 University of Florida 47.048 82.447 00070840 University of Florida 47.048 82.447 00070841 University of Florida 47.049 83.339 00071343 University of Florida 47.049 83.339 00071343 University of Florida 47.049 83.352 00071427 University of Florida 47.049 81.557 00071428 University of Florida 47.049 81.557 00074227 University of Florida 47.049 17.160 00074234 University of Florida 47.049 15.578 00074234 University of Flori				
0009882 University of Florida 47.049 4.638 00098977 University of Florida 47.049 20.619 0007076 University of Florida 47.049 22.322 0007171 University of Florida 47.049 22.322 00070707 University of Florida 47.049 22.322 00070788 University of Florida 47.049 22.326 00070787 University of Florida 47.049 28.321 00070787 University of Florida 47.049 94.241 0007088 University of Florida 47.049 94.241 0007081 University of Florida 47.049 94.241 00070821 University of Florida 47.049 94.251 00071433 University of Florida 47.049 94.251 00072425 University of Florida 47.049 94.251 0007423 University of Florida 47.049 94.251 00074245 University of Florida 47.049 10.578 00074245 University of Florida <td></td> <td></td> <td></td> <td></td>				
0086970 University of Findia 47,049 16.05 0007076 University of Findia 47,049 22.372 0007071 University of Findia 47,049 22.372 00070720 University of Findia 47,049 22.342 00070780 University of Findia 47,049 22.432 00070780 University of Findia 47,049 28.432 00070780 University of Findia 47,049 68.425 00070780 University of Findia 47,049 68.425 00070721 University of Findia 47,049 13.39 00071733 University of Findia 47,049 13.59 00071742 University of Findia 47,049 13.59 00071742 University of Findia 47,049 15.57 00071742 University of Findia 47,049 15.57 00071423 University of Findia 47,049 15.57 0007424 University of Findia 47,049 15.56 00074235 University of Findia 47,049				
00058947 University of Florida 47,049 20,512 00070171 University of Florida 47,049 22,842 00070180 University of Florida 47,049 22,847 00070210 University of Florida 47,049 22,847 0007080 University of Florida 47,049 92,847 000708172 University of Florida 47,049 94,241 00070812 University of Florida 47,049 93,339 00071932 University of Florida 47,049 91,873 00071934 University of Florida 47,049 91,873 00071935 University of Florida 47,049 27,882 0007132 University of Florida 47,049 10,578 0007132 University of Florida 47,049 10,578 00074228 University of Florida 47,049 10,578 00074239 University of Florida 47,049 100,597 00074230 University of Florida 47,049 100,597 00074333 University of Flo				
0007076 University of Florida 47.049 22.372 00070711 University of Florida 47.049 22.465 00070780 University of Florida 47.049 22.342 00070780 University of Florida 47.049 28.347 0007080 University of Florida 47.049 68.425 00070812 University of Florida 47.049 91.871 00070821 University of Florida 47.049 91.871 00071433 University of Florida 47.049 28.822 0007142 University of Florida 47.049 10.578 0007142 University of Florida 47.049 10.578 00071423 University of Florida 47.049 10.578 00071424 University of Florida 47.049 10.578 00071423 University of Florida 47.049 10.578 00071424 University of Florida 47.049 10.539 00071424 University of Florida 47.049 10.539 0007540 University of Florida<				
00070111 University of Florida 47.049 21.485 00070210 University of Florida 47.049 22.206 0007086 University of Florida 47.049 92.947 00070870 University of Florida 47.049 92.947 00070870 University of Florida 47.049 94.241 00070911 University of Florida 47.049 91.339 00071921 University of Florida 47.049 91.831.39 00071931 University of Florida 47.049 91.831.39 00071932 University of Florida 47.049 91.815 00071227 University of Florida 47.049 91.55 00071228 University of Florida 47.049 10.55 00071229 University of Florida 47.049 100.55 0007123 University of Florida 47.049 100.55 00072434 University of Florida 47.049 100.55 0007541 University of Florida 47.049 10.83.23 0007543 University of F				
00070210 University of Florida 47.049 25.06 00070788 University of Florida 47.049 92.43.21 0007080 University of Florida 47.049 92.43.21 00070872 University of Florida 47.049 94.24.21 00070971 University of Florida 47.049 91.73.24 000709721 University of Florida 47.049 91.871 0007143 University of Florida 47.049 92.83.82 00071425 University of Florida 47.049 91.571 00071425 University of Florida 47.049 91.573 00071427 University of Florida 47.049 11.578 00074230 University of Florida 47.049 115.03 00074240 University of Florida 47.049 150.35 0007561 University of Florida 47.049 150.35 0007562 University of Florida 47.049 153.20 0007561 University of Florida 47.049 158.27 0007561 University of				
000770788 University of Florida 47.049 204.321 00070800 University of Florida 47.049 96.2,947 00070801 University of Florida 47.049 96.4,241 00070974 University of Florida 47.049 91.339 00071933 University of Florida 47.049 91.339 00071939 University of Florida 47.049 925.88 00071930 University of Florida 47.049 91.857 00071427 University of Florida 47.049 91.575 00074228 University of Florida 47.049 105.686 00074234 University of Florida 47.049 107.506 00074235 University of Florida 47.049 107.507 00074234 University of Florida 47.049 107.507 00074235 University of Florida 47.049 107.507 00074331 University of Florida 47.049 103.223 00075410 University of Florida 47.049 158.277 00075620 Univ				
00070840 University of Florida 47.049 95.455 00070800 University of Florida 47.049 94.245 00070912 University of Florida 47.049 91.7424 00071931 University of Florida 47.049 91.871 00071932 University of Florida 47.049 91.871 00071425 University of Florida 47.049 223.382 0007425 University of Florida 47.049 10.578 0007423 University of Florida 47.049 11.578 0007423 University of Florida 47.049 115.368 0007423 University of Florida 47.049 105.378 0007433 University of Florida 47.049 100.578 0007433 University of Florida 47.049 103.392 0007541 University of Florida 47.049 103.923 0007543 University of Florida 47.049 133.923 0007561 University of Florida 47.049 133.923 00075613 University of Flo				
00070800 University of Florida 47.049 94.241 00070914 University of Florida 47.049 117.424 00070914 University of Florida 47.049 13.339 0007193 University of Florida 47.049 91.871 0007193 University of Florida 47.049 925.888 00074225 University of Florida 47.049 91.857 00074237 University of Florida 47.049 10.578 00074230 University of Florida 47.049 10.508 00074234 University of Florida 47.049 105.088 00074239 University of Florida 47.049 105.088 00074316 University of Florida 47.049 105.088 00074324 University of Florida 47.049 103.293 0007431 University of Florida 47.049 133.293 00075410 University of Florida 47.049 133.293 00075613 University of Florida 47.049 158 00075714 University of F				
00070972 University of Florida 47.049 94.241 00070971 University of Florida 47.049 117.424 00071343 University of Florida 47.049 91.871 00071433 University of Florida 47.049 925.888 0007425 University of Florida 47.049 925.822 0007425 University of Florida 47.049 10.578 0007425 University of Florida 47.049 10.578 00074234 University of Florida 47.049 10.578 00074235 University of Florida 47.049 105.036 0007435 University of Florida 47.049 105.037 0007541 University of Florida 47.049 103.923 0007561 University of Florida 47.049 133.923 0007613 University of Florida 47.049 133.923 0007651 University of Florida 47.049 138.923 00076513 University of Florida 47.049 188.917 0007613 University of Fl				
00070914 University of Florida 47.049 117.424 0007193 University of Florida 47.049 91.871 00071959 University of Florida 47.049 275.888 0007425 University of Florida 47.049 233.382 00074257 University of Florida 47.049 81.597 00074227 University of Florida 47.049 115.056 00074234 University of Florida 47.049 117.150 00074234 University of Florida 47.049 110.578 00074234 University of Florida 47.049 110.507 00074353 University of Florida 47.049 110.833 00075440 University of Florida 47.049 150.836 00075813 University of Florida 47.049 150.836 00075814 University of Florida 47.049 160.237 00075813 University of Florida 47.049 162.239 00075712 University of Florida 47.049 138.241 0007605 Univers				
0007021 University of Florida 47.049 91.359 00071343 University of Florida 47.049 91.871 00072426 University of Florida 47.049 235.822 0007427 University of Florida 47.049 18.597 0007428 University of Florida 47.049 11.750 0007428 University of Florida 47.049 117.160 0007428 University of Florida 47.049 117.120 0007428 University of Florida 47.049 107.507 00074316 University of Florida 47.049 108.722 00074316 University of Florida 47.049 133.203 00075400 University of Florida 47.049 133.203 00076701 University of Florida 47.049 133.203 00076712 University of Florida 47.049 168.238 00076700 University of Florida 47.049 168.238 00076714 University of Florida 47.049 188.281 00076730 University o				
00071343 University of Florida 47.049 91.871 00071959 University of Florida 47.049 225.883 00072425 University of Florida 47.049 236.362 00074257 University of Florida 47.049 81.597 00074227 University of Florida 47.049 10.578 00074234 University of Florida 47.049 117.500 00074230 University of Florida 47.049 110.537 00074333 University of Florida 47.049 110.537 00075440 University of Florida 47.049 110.813 00075580 University of Florida 47.049 150.856 00075610 University of Florida 47.049 150.826 00075712 University of Florida 47.049 150.826 00077513 Unive				
00071959 University of Florida 47.049 275.88 00074127 University of Florida 47.049 235.322 00074281 University of Florida 47.049 11.578 00074282 University of Florida 47.049 11.578 0007429 University of Florida 47.049 115.636 00074230 University of Florida 47.049 107.637 0007431 University of Florida 47.049 107.637 00075316 University of Florida 47.049 107.837 00075440 University of Florida 47.049 133.223 00075613 University of Florida 47.049 158 00075700 University of Florida 47.049 166.233 00075714 University of Florida 47.049 183.227 0007634 University of Florida 47.049 183.227 00075714 University of Florida 47.049 183.227 00075714 University of Florida 47.049 183.227 0007602 University of				
00072426 University of Florida 47 049 236,382 00074227 University of Florida 47 049 16,597 00074228 University of Florida 47 049 17,166 00074239 University of Florida 47 049 171,150 00074230 University of Florida 47 049 171,152 00074331 University of Florida 47 049 100,7507 00075316 University of Florida 47 049 100,7507 00075441 University of Florida 47 049 133,923 00075501 University of Florida 47 049 168,238 00075613 University of Florida 47 049 168,238 00075712 University of Florida 47 049 168,238 0007602 University of Florida 47 049 168,238 0007635 University of Florida 47 049 168,238 00076614 University of Florida 47 049 168,245 0007602 University of Florida 47 049 168,245 0007686 Univer				,
00074127 University of Florida 47.049 11.578 00074228 University of Florida 47.049 17.150 00074234 University of Florida 47.049 17.150 00074239 University of Florida 47.049 150.038 00074330 University of Florida 47.049 100.513 00075316 University of Florida 47.049 100.513 00075440 University of Florida 47.049 133.223 00075610 University of Florida 47.049 166.233 00075611 University of Florida 47.049 166.233 00075700 University of Florida 47.049 166.233 00075712 University of Florida 47.049 163.23 00075714 University of Florida 47.049 163.24 0007602 University of Florida 47.049 163.23 0007614 University of Florida 47.049 163.24 0007602 University of Florida 47.049 163.24 0007686 University of				
00074227 University of Florida 47.049 10,7126 00074234 University of Florida 47.049 171,150 00074239 University of Florida 47.049 150,636 00074353 University of Florida 47.049 150,636 00075316 University of Florida 47.049 100,507 00075440 University of Florida 47.049 133,923 0007541 University of Florida 47.049 133,923 0007560 University of Florida 47.049 168,238 00075613 University of Florida 47.049 168,238 00075712 University of Florida 47.049 188,287 00075002 University of Florida 47.049 188,287 0007635 University of Florida 47.049 188,287 0007636 University of Florida 47.049 188,287 0007635 University of Florida 47.049 188,287 0007636 University of Florida 47.049 188,287 0007635 Universit				
00074228 University of Florida 47.049 17.150 00074239 University of Florida 47.049 150.36 00074239 University of Florida 47.049 150.36 0007430 University of Florida 47.049 100.813 0007540 University of Florida 47.049 67.3210 00075441 University of Florida 47.049 67.3210 00075500 University of Florida 47.049 133.923 00075611 University of Florida 47.049 166.293 00075700 University of Florida 47.049 183.8267 00075714 University of Florida 47.049 183.287 00075714 University of Florida 47.049 183.287 0007602 University of Florida 47.049 183.287 00076145 University of Florida 47.049 183.287 00076145 University of Florida 47.049 183.197 0007686 University of Florida 47.049 18.917 0007683 University				
00074234 University of Florida 47.049 171.500 00074239 University of Florida 47.049 150.636 00074351 University of Florida 47.049 100.7507 00075440 University of Florida 47.049 100.7517 00075441 University of Florida 47.049 133.923 00075561 University of Florida 47.049 158 00075701 University of Florida 47.049 168.238 00075613 University of Florida 47.049 168.238 00075700 University of Florida 47.049 188.288 00075612 University of Florida 47.049 39.416 00075602 University of Florida 47.049 38.287 000766145 University of Florida 47.049 32.914 00076650 University of Florida 47.049 18.3287 00076660 University of Florida 47.049 18.917 00076655 University of Florida 47.049 18.917 000778671 Univers				
00074239 University of Florida 47.049 150.636 00074353 University of Florida 47.049 100.7507 00075410 University of Florida 47.049 109.7507 00075411 University of Florida 47.049 97.22 00075613 University of Florida 47.049 133.923 00075610 University of Florida 47.049 168.238 00075611 University of Florida 47.049 168.238 00075700 University of Florida 47.049 188.238 00075712 University of Florida 47.049 183.287 0007602 University of Florida 47.049 183.287 00076354 University of Florida 47.049 18.917 00076866 University of Florida 47.049 18.917 00076871 University of Florida 47.049 18.917 00076866 University of Florida 47.049 18.917 00076871 University of Florida 47.049 14.5.02 00077692 Univers				
00074353 University of Florida 47.049 107.507 00075316 University of Florida 47.049 109.813 00075400 University of Florida 47.049 73.210 00075568 University of Florida 47.049 73.210 00075610 University of Florida 47.049 153.823 00075513 University of Florida 47.049 120.364 00075712 University of Florida 47.049 183.823 00075613 University of Florida 47.049 184.629 00075712 University of Florida 47.049 183.287 00076035 University of Florida 47.049 183.287 00076550 University of Florida 47.049 183.287 00076655 University of Florida 47.049 183.4287 00076656 University of Florida 47.049 183.4287 00076657 University of Florida 47.049 183.4287 00076866 University of Florida 47.049 180.457 000776867				
00075316 University of Florida 47.049 100.813 00075440 University of Florida 47.049 59.722 00075568 University of Florida 47.049 73.210 00075610 University of Florida 47.049 158.3233 000756110 University of Florida 47.049 168.233 00075700 University of Florida 47.049 188.238 00075613 University of Florida 47.049 188.238 00075712 University of Florida 47.049 188.238 0007602 University of Florida 47.049 183.287 00076354 University of Florida 47.049 18.917 00076866 University of Florida 47.049 18.917 00076866 University of Florida 47.049 18.917 00076871 University of Florida 47.049 16.057 00076866 University of Florida 47.049 18.917 00076871 University of Florida 47.049 16.057 00077637 Universit				
00075440 University of Florida 47.049 59.722 00075441 University of Florida 47.049 13.323 00075568 University of Florida 47.049 158 00075513 University of Florida 47.049 162.3323 00075700 University of Florida 47.049 168.238 00075712 University of Florida 47.049 183.287 00075610 University of Florida 47.049 183.287 00075714 University of Florida 47.049 183.287 0007602 University of Florida 47.049 183.287 0007635 University of Florida 47.049 183.287 00076354 University of Florida 47.049 183.287 0007635 University of Florida 47.049 28.400 00076866 University				
00075441 University of Florida 47.049 73.210 00075568 University of Florida 47.049 1518 00075610 University of Florida 47.049 166.233 00075700 University of Florida 47.049 166.233 00075712 University of Florida 47.049 194.619 00075714 University of Florida 47.049 194.619 00076002 University of Florida 47.049 194.619 00076145 University of Florida 47.049 194.619 0007635 University of Florida 47.049 194.1540 0007636 University of Florida 47.049 183.287 0007636 University of Florida 47.049 18.917 00076866 University of Florida 47.049 18.461 0007726 University of Florida 47.049 18.400 00077837 University of Florida 47.049 16.50 00077837 University of Florida 47.049 15.98 00079092 University of Fl				
00075568 University of Florida 47.049 133.223 00075610 University of Florida 47.049 518 00075700 University of Florida 47.049 120.364 00075712 University of Florida 47.049 186.238 00075714 University of Florida 47.049 183.267 0007602 University of Florida 47.049 183.267 00076145 University of Florida 47.049 183.267 00076503 University of Florida 47.049 183.267 00076550 University of Florida 47.049 183.27 00076657 University of Florida 47.049 183.27 00076550 University of Florida 47.049 18.917 00076657 University of Florida 47.049 18.917 000766871 University of Florida 47.049 18.917 00077026 University of Florida 47.049 16.2984 00079092 University of Florida 47.049 16.5792 0008104 University o				
00075610 University of Florida 47.049 518 00075613 University of Florida 47.049 120.364 00075700 University of Florida 47.049 166.293 00075712 University of Florida 47.049 184.619 00075714 University of Florida 47.049 183.287 00076035 University of Florida 47.049 183.287 00076354 University of Florida 47.049 32.914 00076866 University of Florida 47.049 183.287 00076871 University of Florida 47.049 18.917 00076866 University of Florida 47.049 18.917 00076871 University of Florida 47.049 116.067 00077266 University of Florida 47.049 16.52 0007637 University of Florida 47.049 16.52 00079092 University of Florida 47.049 16.52 00079092 University of Florida 47.049 9.5960 00080577 University of Flo				
00075613 University of Florida 47.049 120.364 00075700 University of Florida 47.049 166.293 00075712 University of Florida 47.049 194.619 00076002 University of Florida 47.049 194.619 00076003 University of Florida 47.049 39.416 00076145 University of Florida 47.049 32.914 00076503 University of Florida 47.049 32.914 00076354 University of Florida 47.049 18.917 00076366 University of Florida 47.049 18.917 00076364 University of Florida 47.049 22.1 00077026 University of Florida 47.049 28.40 00077837 University of Florida 47.049 28.40 0007633 University of Florida 47.049 45.284 00077802 University of Florida 47.049 45.284 00077837 University of Florida 47.049 45.792 0008164 University of Flori				
00075700 University of Florida 47.049 166.293 00075712 University of Florida 47.049 58,238 00075714 University of Florida 47.049 39,416 00076002 University of Florida 47.049 39,416 00076035 University of Florida 47.049 38,217 0007634 University of Florida 47.049 32,914 00076805 University of Florida 47.049 18,312 00076866 University of Florida 47.049 18,917 00076866 University of Florida 47.049 18,917 00077026 University of Florida 47.049 18,917 00077026 University of Florida 47.049 84,00 00077026 University of Florida 47.049 84,00 00079992 University of Florida 47.049 92,944 00079092 University of Florida 47.049 152,984 0008103 University of Florida 47.049 84,333 0008103 University of Florid				
00075712 University of Florida 47.049 58.238 00075714 University of Florida 47.049 194.619 00076002 University of Florida 47.049 39.416 00076035 University of Florida 47.049 183.287 00076145 University of Florida 47.049 415.40 00076550 University of Florida 47.049 32.914 00076671 University of Florida 47.049 18.917 00076871 University of Florida 47.049 108.445 00077026 University of Florida 47.049 615 00077037 University of Florida 47.049 16.52.984 00076035 University of Florida 47.049 152.984 00077026 University of Florida 47.049 152.984 00078032 University of Florida 47.049 95.960 00080164 University of Florida 47.049 8.433 0008163 University of Florida 47.049 46.860 0008163 University of F				
00075714 University of Florida 47.049 194.619 00076002 University of Florida 47.049 39.416 00076035 University of Florida 47.049 183.287 00076145 University of Florida 47.049 32.914 00076354 University of Florida 47.049 32.914 00076876 University of Florida 47.049 185.917 00076866 University of Florida 47.049 185.917 00077261 University of Florida 47.049 118.607 00077266 University of Florida 47.049 165. 00077037 University of Florida 47.049 28.400 0007998 University of Florida 47.049 28.400 00079998 University of Florida 47.049 95.960 0008164 University of Florida 47.049 94.57.92 0008103 University of Florida 47.049 46.860 0008205 University of Florida 47.049 23.964 00083041 University of Fl				
00076002 University of Florida 47.049 38.416 00076025 University of Florida 47.049 183.287 00076354 University of Florida 47.049 41,540 00076505 University of Florida 47.049 32.914 00076506 University of Florida 47.049 108,445 00076871 University of Florida 47.049 2241 00077026 University of Florida 47.049 28,400 00076922 University of Florida 47.049 28,400 00079092 University of Florida 47.049 28,400 00080164 University of Florida 47.049 152,984 00079092 University of Florida 47.049 95,960 00080163 University of Florida 47.049 145,792 0008163 University of Florida 47.049 145,792 0008163 University of Florida 47.049 145,792 0008163 University of Florida 47.049 51,465 0008205 University of Flo				
00076035 University of Florida 47.049 183.287 00076145 University of Florida 47.049 41,540 00076354 University of Florida 47.049 32,914 00076866 University of Florida 47.049 18,917 00076866 University of Florida 47.049 18,917 00076866 University of Florida 47.049 18,917 00076866 University of Florida 47.049 221 00077026 University of Florida 47.049 28,400 00077037 University of Florida 47.049 28,400 00079092 University of Florida 47.049 70,296 00080577 University of Florida 47.049 95,560 0008103 University of Florida 47.049 8,433 0008103 University of Florida 47.049 48,680 0008103 University of Florida 47.049 28,640 0008103 University of Florida 47.049 8,433 0008104 University of Florida	00075714		47.049	194,619
00076145 University of Florida 47.049 41,540 00076354 University of Florida 47.049 32,914 00076550 University of Florida 47.049 18,917 00076866 University of Florida 47.049 108,445 00076871 University of Florida 47.049 116,067 00077026 University of Florida 47.049 28,400 00079092 University of Florida 47.049 28,400 00079092 University of Florida 47.049 126,984 00080164 University of Florida 47.049 95,960 00080577 University of Florida 47.049 8,433 0008163 University of Florida 47.049 263,825 0008205 University of Florida 47.049 263,825 00082305 University of Florida	00076002	University of Florida	47.049	39,416
00076354 University of Florida 47.049 32.914 00076550 University of Florida 47.049 18.917 00076866 University of Florida 47.049 108.445 00077026 University of Florida 47.049 116.067 00077266 University of Florida 47.049 615 00077027 University of Florida 47.049 28.400 00079092 University of Florida 47.049 152.984 00079098 University of Florida 47.049 95.960 00080577 University of Florida 47.049 95.960 00081638 University of Florida 47.049 46.860 00081638 University of Florida 47.049 46.860 0008205 University of Florida 47.049 23.964 00082305 University of Florida 47.049 23.964 00082304 University of Florida 47.049 23.964 00082304 University of Florida 47.049 23.964 00082304 University of Flor	00076035	University of Florida	47.049	183,287
00076550 University of Florida 47.049 18,917 00076861 University of Florida 47.049 108,445 00076871 University of Florida 47.049 221 00077266 University of Florida 47.049 116.067 00077266 University of Florida 47.049 615 000770902 University of Florida 47.049 28,400 00079998 University of Florida 47.049 152,984 000079998 University of Florida 47.049 95,960 00080164 University of Florida 47.049 48,433 00081638 University of Florida 47.049 8,433 00081638 University of Florida 47.049 48,860 00081884 University of Florida 47.049 28,825 00082531 University of Florida 47.049 28,825 00082541 University of Florida 47.049 28,825 00083204 University of Florida 47.049 28,805 00083204 University of Flori	00076145	University of Florida	47.049	41,540
00076866 University of Florida 47.049 108,445 00076871 University of Florida 47.049 221 00077026 University of Florida 47.049 116,067 00077266 University of Florida 47.049 615 00077099 University of Florida 47.049 28,400 00079092 University of Florida 47.049 28,400 00079998 University of Florida 47.049 70,296 00080577 University of Florida 47.049 95,960 00081033 University of Florida 47.049 8,433 00081033 University of Florida 47.049 8,433 0008164 University of Florida 47.049 8,433 00081638 University of Florida 47.049 8,433 00081638 University of Florida 47.049 263,825 00082492 University of Florida 47.049 2,808 00082531 University of Florida 47.049 2,808 00083204 University of Florida	00076354	University of Florida	47.049	32,914
00076871 University of Florida 47.049 221 00077026 University of Florida 47.049 116.067 00077266 University of Florida 47.049 615 00077637 University of Florida 47.049 28.400 00079992 University of Florida 47.049 70.296 00080164 University of Florida 47.049 95.960 00080577 University of Florida 47.049 8.433 0008163 University of Florida 47.049 8.433 00081638 University of Florida 47.049 8.433 00081638 University of Florida 47.049 8.433 0008205 University of Florida 47.049 8.433 00082305 University of Florida 47.049 263.825 00082531 University of Florida 47.049 32.964 00083204 University of Florida 47.049 32.995 00083349 University of Florida 47.049 32.995 00083349 University of Florida	00076550	University of Florida	47.049	18,917
00077026 University of Florida 47.049 116,067 00077266 University of Florida 47.049 615 00077037 University of Florida 47.049 28,400 00079092 University of Florida 47.049 125,984 00079998 University of Florida 47.049 95,960 00080164 University of Florida 47.049 95,960 00080577 University of Florida 47.049 8,433 00081638 University of Florida 47.049 8,433 00082305 University of Florida 47.049 263,825 00082305 University of Florida 47.049 263,825 00082301 University of Florida 47.049 2,808 00082302 University of Florida 47.049 2,808 00083249 University of Florida 47.049 2,808 00083204 University of Florida 47.049 2,995 00083349 University of Florida 47.049 2,905 00083778 University of Florida </td <td>00076866</td> <td>University of Florida</td> <td>47.049</td> <td>108,445</td>	00076866	University of Florida	47.049	108,445
00077266 University of Florida 47.049 615 00077637 University of Florida 47.049 28,400 00079092 University of Florida 47.049 152,984 00080507 University of Florida 47.049 95,960 00080577 University of Florida 47.049 95,960 00081033 University of Florida 47.049 8,433 00081638 University of Florida 47.049 8,433 00081884 University of Florida 47.049 8,433 00082305 University of Florida 47.049 8,433 00082492 University of Florida 47.049 28,084 00083041 University of Florida 47.049 2,808 00083040 University of Florida 47.049 2,808 00083041 University of Florida 47.049 2,995 00083349 University of Florida 47.049 2,995 00083386 University of Florida 47.049 6,683 00083886 University of Florida	00076871	University of Florida	47.049	221
00077637 University of Florida 47.049 28,400 00079092 University of Florida 47.049 152,984 00079998 University of Florida 47.049 70,296 00080164 University of Florida 47.049 95,960 00081033 University of Florida 47.049 96,600 00081638 University of Florida 47.049 8,433 00081840 University of Florida 47.049 46,860 0008205 University of Florida 47.049 263,825 00082492 University of Florida 47.049 263,825 00083204 University of Florida 47.049 2,808 00083205 University of Florida 47.049 2,808 00082531 University of Florida 47.049 32,964 00083204 University of Florida 47.049 32,964 00083349 University of Florida 47.049 32,995 00083340 University of Florida 47.049 32,995 00083386 University of Flor	00077026	University of Florida	47.049	116,067
00079092 University of Florida 47.049 152,984 00079998 University of Florida 47.049 70,296 00080164 University of Florida 47.049 95,960 00080577 University of Florida 47.049 95,960 00081033 University of Florida 47.049 8,433 00081638 University of Florida 47.049 8,680 00082305 University of Florida 47.049 263,825 00082531 University of Florida 47.049 2,808 00083041 University of Florida 47.049 2,808 00083204 University of Florida 47.049 2,808 00083204 University of Florida 47.049 2,955 00083204 University of Florida 47.049 2,955 00083349 University of Florida 47.049 178,520 0008386 University of Florida 47.049 6,683 00084285 University of Florida 47.049 4,439 00084663 University of Florida <td>00077266</td> <td>University of Florida</td> <td>47.049</td> <td>615</td>	00077266	University of Florida	47.049	615
00079998 University of Florida 47.049 70,296 00080164 University of Florida 47.049 95,960 00080577 University of Florida 47.049 145,792 00081033 University of Florida 47.049 8,433 00081636 University of Florida 47.049 8,680 00081884 University of Florida 47.049 51,465 00082305 University of Florida 47.049 22,964 00082531 University of Florida 47.049 2,808 00083204 University of Florida 47.049 2,808 00083204 University of Florida 47.049 32,995 00083349 University of Florida 47.049 32,995 00083204 University of Florida 47.049 32,995 00083349 University of Florida 47.049 32,995 00083866 University of Florida 47.049 6,683 00084285 University of Florida 47.049 4,439 00084663 University of Florida<	00077637	University of Florida	47.049	28,400
00080164 University of Florida 47.049 95,960 00080577 University of Florida 47.049 145,792 00081033 University of Florida 47.049 8,433 00081638 University of Florida 47.049 8,680 00081884 University of Florida 47.049 46,860 00082305 University of Florida 47.049 51,465 00082305 University of Florida 47.049 263,825 00082301 University of Florida 47.049 2,808 00082302 University of Florida 47.049 2,808 00082304 University of Florida 47.049 2,92,479 00083204 University of Florida 47.049 2,92,95 00083349 University of Florida 47.049 20,000 00083778 University of Florida 47.049 17,8520 00083886 University of Florida 47.049 16,683 00084285 University of Florida 47.049 44,439 00084546 University of F	00079092	University of Florida	47.049	152,984
00080577 University of Florida 47.049 145,792 00081033 University of Florida 47.049 8,433 00081638 University of Florida 47.049 46,860 00081884 University of Florida 47.049 46,860 00082305 University of Florida 47.049 51,465 00082492 University of Florida 47.049 263,825 00082531 University of Florida 47.049 2,808 00083041 University of Florida 47.049 2,808 00083204 University of Florida 47.049 2,944 00083204 University of Florida 47.049 2,9479 00083204 University of Florida 47.049 2,955 00083349 University of Florida 47.049 20,000 00083778 University of Florida 47.049 178,520 00084285 University of Florida 47.049 6,683 00084285 University of Florida 47.049 44,439 00084663 University of Florid	00079998	University of Florida	47.049	70,296
00080577 University of Florida 47.049 145,792 00081033 University of Florida 47.049 8,433 00081638 University of Florida 47.049 46,860 00081884 University of Florida 47.049 46,860 00082305 University of Florida 47.049 51,465 00082492 University of Florida 47.049 263,825 00082531 University of Florida 47.049 2,808 00083041 University of Florida 47.049 2,944 00083204 University of Florida 47.049 2,808 00083204 University of Florida 47.049 2,9479 00083204 University of Florida 47.049 2,955 00083349 University of Florida 47.049 20,000 00083778 University of Florida 47.049 178,520 00084285 University of Florida 47.049 6,683 00084285 University of Florida 47.049 44,439 00084663 University of Florid	00080164	University of Florida	47.049	95,960
00081638 University of Florida 47.049 46,860 00081884 University of Florida 47.049 51,465 00082305 University of Florida 47.049 263,825 00082492 University of Florida 47.049 32,964 00082531 University of Florida 47.049 2,808 00083041 University of Florida 47.049 92,479 00083204 University of Florida 47.049 32,995 00083309 University of Florida 47.049 20,000 00083778 University of Florida 47.049 6,683 00084285 University of Florida 47.049 6,683 00084285 University of Florida 47.049 146 00084546 University of Florida 47.049 44,439 00084663 University of Florida 47.049 1,025 00084664 University of Florida 47.049 38,471	00080577	University of Florida	47.049	
00081638 University of Florida 47.049 46,860 00081884 University of Florida 47.049 51,465 00082305 University of Florida 47.049 263,825 00082492 University of Florida 47.049 32,964 00082531 University of Florida 47.049 2,808 00083041 University of Florida 47.049 92,479 00083204 University of Florida 47.049 32,995 00083309 University of Florida 47.049 20,000 00083778 University of Florida 47.049 6,683 00084285 University of Florida 47.049 6,683 00084285 University of Florida 47.049 146 00084546 University of Florida 47.049 44,439 00084663 University of Florida 47.049 1,025 00084664 University of Florida 47.049 38,471	00081033	University of Florida	47.049	8,433
00081884 University of Florida 47.049 51,465 00082305 University of Florida 47.049 263,825 00082492 University of Florida 47.049 32,964 00082531 University of Florida 47.049 2,808 00083041 University of Florida 47.049 92,479 00083349 University of Florida 47.049 32,995 00083349 University of Florida 47.049 20,000 00083778 University of Florida 47.049 263,825 00083866 University of Florida 47.049 32,995 00084285 University of Florida 47.049 178,520 00084285 University of Florida 47.049 146 00084285 University of Florida 47.049 44,439 00084663 University of Florida 47.049 1,025 00084664 University of Florida 47.049 38,471				
00082305 University of Florida 47.049 263,825 00082492 University of Florida 47.049 32,964 00082531 University of Florida 47.049 2,808 00083041 University of Florida 47.049 92,479 00083204 University of Florida 47.049 32,995 00083349 University of Florida 47.049 20,000 00083778 University of Florida 47.049 178,520 00083866 University of Florida 47.049 146 00084285 University of Florida 47.049 44,439 00084663 University of Florida 47.049 1,025 00084664 University of Florida 47.049 38,471				
00082492 University of Florida 47.049 32,964 00082531 University of Florida 47.049 2,808 00083041 University of Florida 47.049 92,479 00083204 University of Florida 47.049 32,995 00083349 University of Florida 47.049 32,995 00083778 University of Florida 47.049 20,000 00083886 University of Florida 47.049 6,683 00084285 University of Florida 47.049 146 00084546 University of Florida 47.049 44,439 00084663 University of Florida 47.049 1,025 00084664 University of Florida 47.049 38,471				
00082531 University of Florida 47.049 2,808 00083041 University of Florida 47.049 92,479 00083204 University of Florida 47.049 32,995 00083349 University of Florida 47.049 20,000 00083778 University of Florida 47.049 178,520 00083886 University of Florida 47.049 6,683 00084285 University of Florida 47.049 146 00084546 University of Florida 47.049 1,025 00084663 University of Florida 47.049 1,025 00084664 University of Florida 47.049 38,471				
00083041 University of Florida 47.049 92,479 00083204 University of Florida 47.049 32,995 00083349 University of Florida 47.049 20,000 00083778 University of Florida 47.049 178,520 00083886 University of Florida 47.049 6,683 00084285 University of Florida 47.049 146 00084564 University of Florida 47.049 44,439 00084663 University of Florida 47.049 1,025 00084664 University of Florida 47.049 38,471				
00083204 University of Florida 47.049 32,995 00083349 University of Florida 47.049 20,000 00083778 University of Florida 47.049 178,520 00083886 University of Florida 47.049 6,683 00084285 University of Florida 47.049 146 00084546 University of Florida 47.049 144,439 00084663 University of Florida 47.049 1,025 00084664 University of Florida 47.049 38,471				
00083349University of Florida47.04920,00000083778University of Florida47.049178,52000083886University of Florida47.0496,68300084285University of Florida47.04914600084546University of Florida47.04944,43900084663University of Florida47.0491,02500084664University of Florida47.04938,471				
00083778 University of Florida 47.049 178,520 00083886 University of Florida 47.049 6,683 00084285 University of Florida 47.049 146 00084546 University of Florida 47.049 146 00084663 University of Florida 47.049 1,025 00084664 University of Florida 47.049 38,471				
00083886 University of Florida 47.049 6,683 00084285 University of Florida 47.049 146 00084546 University of Florida 47.049 44,439 00084663 University of Florida 47.049 1,025 00084664 University of Florida 47.049 38,471				
00084285 University of Florida 47.049 146 00084546 University of Florida 47.049 44,439 00084663 University of Florida 47.049 1,025 00084664 University of Florida 47.049 38,471				
00084546 University of Florida 47.049 44,439 00084663 University of Florida 47.049 1,025 00084664 University of Florida 47.049 38,471				
00084663 University of Florida 47.049 1,025 00084664 University of Florida 47.049 38,471				
00084664 University of Florida 47.049 38,471				
00085023 University of Florida 47.049 56,729				
	0000020	University of FIOrida	47.049	56,729

FEDERAL AWARDING AGENCY / AWARD NUMBER	ADMINISTERING AGENCY	CFDA NUMBER	2009-2010 EXPENDITURES
00085330	University of Florida	47.049	4,043
00086186	University of Florida	47.049	45,467
00086427	University of Florida	47.049	29,361
00086492	University of Florida	47.049	46,910
00086749	University of Florida	47.049	26,784
00087100	University of Florida	47.049	63,608
00087218	University of Florida	47.049	21,545
00087939	University of Florida	47.049	16,753
00088604	University of Florida	47.049	5,255
0353691	Florida State University	47.049	8,000
0513912	Florida State University	47.049	27,853
0542026	Florida State University	47.049	52,281
0547791	Florida State University	47.049	119,981
0552041	Florida State University	47.049	14,564
0602859	Florida State University	47.049	142,279
0603042	Florida State University	47.049	2,415,492
0603668	Florida State University	47.049	4,437
0606671	Florida State University	47.049	28,283
0612389	Florida State University	47.049	38,451
0613179	Florida State University	47.049	32,870
0620035	Florida State University	47.049	244,845
0626180	Florida State University	47.049	136,427
0645408	Florida State University	47.049	88,016
0651925	Florida State University	47.049	10,660
0652849	Florida State University	47.049	132,967
0654118	Florida State University	47.049	24,744,962
0701462	Florida State University	47.049	128,162
0703849	Florida State University	47.049	926
0703902	Florida State University	47.049	1,756
0704133	Florida State University	47.049	94,805
0706205	Florida State University	47.049	68,267
0706829	Florida State University	47.049	55,909
0708855	Florida State University	47.049	116,175
0711024	University of South Florida	47.049	115,907
0713012	Florida State University	47.049	150,212
0713256	Florida State University	47.049	125,127
0717701	Florida State University	47.049	73,862
0728853	Florida State University	47.049	107,047
0749918	Florida State University	47.049	130,835
0754674	Florida State University	47.049	1,531,221
0802288	Florida State University	47.049	98,411
0804408	Florida State University	47.049	140,192
0805977	Florida State University	47.049	34,388
0807915	Florida State University	47.049	34,384
0809201	Florida State University	47.049	84,860
0809261	Florida State University	47.049	184,774
0810925	Florida State University	47.049	51,474
0820941	Florida State University	47.049	40,127
0846636	Florida State University	47.049	120,643
0848686	Florida State University	47.049	138,459
0855500	Florida State University	47.049	48,944
0905843	Florida State University Florida State University	47.049	55,386
0907262		47.049	72,202
0908599 0910657	Florida State University Florida State University	47.049 47.049	19,643 107,798
0910837	Florida State University	47.049	84,854
0915003	Florida State University	47.049	50,319
0924374	Florida State University	47.049	58,860
0922948	Florida State University	47.049	950
0934331 0936333	Florida State University Florida State University	47.049 47.049	53,978 18 824
0939850	Florida State University	47.049	18,824 52,188
0939850	Florida State University	47.049	
0955353	Florida State University	47.049	28,199 18,683
0955555	Florida State University	47.049	
1000 G GB151	University of Florida	47.049	4,506 351,895
1000 G HE152	University of Florida	47.049	706,200
1006232	University of Central Florida	47.049	26
1007444	Florida State University	47.049	23,095
TTT 1001	rionda Gate Oniversity	T1.0T0	20,000

FEDERAL AWARDING AGENCY / AWARD NUMBER	ADMINISTERING AGENCY	CFDA NUMBER	2009-2010 EXPENDITURES
123611	University of Florida	47.049	21,630
2000091017	Florida State University	47.049	82,922
2000624977	Florida State University	47.049	29,935
42B-1072368	University of Florida	47.049	2,255
541279-8001	University of Florida	47.049	20,148
647F253	University of Florida	47.049	144,064
706526	University of Central Florida	47.049	123,317
748712	University of Central Florida	47.049	2,739
75ADV-1085550	University of Florida	47.049	789,426
805409	University of Central Florida	47.049	47,082
808004	University of Central Florida	47.049	32,620
820311	University of Central Florida	47.049	5,274
855622	University of Central Florida	47.049	41,641
90289	University of Central Florida	47.049	372
905772	•	47.049	78,733
	University of Central Florida		
908276	University of Central Florida	47.049	16,377
955625	University of Central Florida	47.049	25,169
957479	University of Central Florida	47.049	16,106
964078	University of Central Florida	47.049	4,950
969797	University of Central Florida	47.049	7,626
A528605611	Florida State University	47.049	26,563
AST-0707468	Florida International University	47.049	105,150
AST0813194	University of Central Florida	47.049	64,318
BCS0527545	University of Central Florida	47.049	45,809
C-1771	Florida State University	47.049	35,389
CHE-0540763	Florida International University	47.049	121,538
CHE-0718625	University of South Florida	47.049	47,082
CHE0741423	University of Central Florida	47.049	169,764
CHE0809821	University of Central Florida	47.049	114,381
CHE0832622	University of Central Florida	47.049	424,779
CHE-0832622	University of Central Florida	47.049	150,070
CHE-0847108	University of South Florida	47.049	87,980
CHE-1007816	University of South Florida	47.049	48,743
	•		
DFD-A-00-08-00259-00	Florida International University	47.049	637,557
DMR - 0548117	University of South Florida	47.049	45,481
DMR- 0521484	University of South Florida	47.049	99,032
DMR- 0748364	University of Central Florida	47.049	87,701
DMR-0351770	Florida A & M University	47.049	418,204
DMR0448491	University of Central Florida	47.049	121,432
DMR-0503876	Florida A & M University	47.049	365
DMR-0548061	Florida International University	47.049	92,874
DMR-0645574	University of South Florida	47.049	107,025
DMR-0701610	Florida Atlantic University	47.049	46,801
DMR-0706593	University of North Florida	47.049	68,780
DMR0737802	University of Central Florida	47.049	14,786
DMR-0745786-FSU	Florida State University	47.049	89,063
DMR0747587	University of Central Florida	47.049	129,595
DMR-0804805	Florida A & M University	47.049	50,548
DMR-0805073	University of North Florida	47.049	50,128
DMR0809015	University of Central Florida	47.049	54,860
	University of South Florida		
DMR-0906922		47.049	24,342
DMR-0953733	University of South Florida	47.049	2,688
DMS 0504296	Florida Atlantic University	47.049	12,541
DMS 0505566	University of Central Florida	47.049	4,051
DMS 0511208	Florida Atlantic University	47.049	60
DMS-0451194	University of North Florida	47.049	19
DMS0505494	University of Central Florida	47.049	316
DMS0505566	University of Central Florida	47.049	6,633
DMS0508779	University of Central Florida	47.049	7,793
DMS-0603876	University of South Florida	47.049	15,028
DMS0604309	University of Central Florida	47.049	19,731
DMS0604488	University of Central Florida	47.049	8,974
DMS0608693	University of Central Florida	47.049	30,847
DMS0608693 [REU SUPP	University of Central Florida	47.049	6,332
-	•		
DMS-0609918	Florida A & M University	47.049	44,409
DMS0649159	University of Central Florida	47.049	67,243
DMS0652624	University of Central Florida	47.049	50,204
DMS-0700471	University of South Florida	47.049	5,381
DMS-0709228	Florida International University	47.049	31,893

FEDERAL AWARDING AGENCY / AWARD NUMBER	ADMINISTERING AGENCY	CFDA NUMBER	2009-2010 EXPENDITURES
DMS-0739197	Florida International University	47.049	10,241
DMS-0750803	University of South Florida	47.049	298
DMS0803059	University of Central Florida	47.049	154,483
DMS0806304	University of Central Florida	47.049	52,320
DMS-0844513	Florida International University	47.049	37,427
DMS-0855597	University of South Florida	47.049	17,926
DMS-0900671	University of South Florida	47.049	79,539
DMS-0905786	Florida International University	47.049	11,953
DMS-0906918	Florida Atlantic University	47.049	12,886
DMS-0914995	Florida Atlantic University	47.049	62,753
DMS-0935475	Florida Atlantic University	47.049	12,520
DMS-0942625	Florida Atlantic University	47.049	9,676
EAR-0711321	Florida International University	47.049	7,726
F6109-02	University of Florida	47.049	68,954
KK8121	University of Florida	47.049	24,303
PHY 0652874	Florida Atlantic University	47.049	16,160
PHY-0312038	Florida International University	47.049	36,658
PHY0427460	University of Central Florida	47.049	11,602
PHY-0456766	Florida International University	47.049	675
PHY-0555375	Florida International University	47.049	82,230
PHY-0715396	Florida International University	47.049	23,553
PHY-0757984	Florida International University	47.049	115,905
PHY-0802184	Florida International University	47.049	807,593
		47.049	
PHY-0854744	Florida International University		4,125
R08-0089	University of Florida	47.049	3,883
UF-EIES00803009-UCF	University of Central Florida	47.049	16,460
UFEIES0609013UCF	University of Central Florida	47.049	8,203
UF-EIES-0803010-USF	University of South Florida	47.049	18,191
UF-EIES-0803011-FSU	Florida State University	47.049	27,872
Z812082-	Florida International University	47.049	120,977
00000193	University of Florida	47.050	88,267
00003311	University of Florida	47.050	80
00004083	University of Florida	47.050	26,411
00004161	University of Florida	47.050	14,606
00049832	University of Florida	47.050	238
00055496	University of Florida	47.050	3,536
00055548	University of Florida	47.050	97
00055549	University of Florida	47.050	56
00057238	University of Florida	47.050	53,174
00057903	University of Florida	47.050	62,149
00060563	University of Florida	47.050	68,483
00060982	University of Florida	47.050	7,807
00060986	University of Florida	47.050	45,196
00061662	University of Florida	47.050	16,903
00062770	University of Florida	47.050	11,711
00063628	University of Florida	47.050	637
00064232	University of Florida	47.050	29,450
00065268	University of Florida	47.050	21,581
00065829	University of Florida	47.050	19,164
00066059	University of Florida	47.050	10,156
00067090	University of Florida	47.050	43,410
00067611	University of Florida	47.050	3,821
00069324	University of Florida	47.050	39,457
00069666	University of Florida	47.050	49,338
00069866	University of Florida	47.050	10,689
00072766	University of Florida	47.050	128,331
00073017	University of Florida	47.050	26,950
00073697	•	47.050	81,955
	University of Florida		
00073698	University of Florida	47.050	37,775
00073706	University of Florida	47.050	1,318
00075332	University of Florida	47.050	102,230
00075562	University of Florida	47.050	454,302
00076046	University of Florida	47.050	31,832
00076138	University of Florida	47.050	52,820
00076241	University of Florida	47.050	86,188
00076622	University of Florida	47.050	485
00078959	University of Florida	47.050	36,243
00079369	University of Florida	47.050	18,676
00079370	University of Florida	47.050	9,162

FEDERAL AWARDING AGENCY / AWARD NUMBER	ADMINISTERING AGENCY	CFDA NUMBER	2009-2010 EXPENDITURES
00079654	University of Florida	47.050	41,047
00079723	University of Florida	47.050	34,534
00080714	University of Florida	47.050	70,208
00081897	University of Florida	47.050	26,900
00087138	University of Florida	47.050	2,295
0337483	Florida International University	47.050	28,637
04182006	Florida Atlantic University	47.050	52
0418649	Florida State University	47.050	4,191
0419618	Florida State University	47.050	118,669
0426867	Florida State University	47.050	10,219
0451386	Florida State University	47.050	12,605
0514199	Florida State University	47.050	19,256
0520723	Florida State University	47.050	63,047
0533108	Florida State University	47.050	12,514
0550139	Florida State University	47.050	26,603
0550317	Florida State University	47.050	11,736
0550599	Florida State University	47.050	22,711
0622670	Florida State University	47.050	720,741
0623402	Florida State University	47.050	97,482
0628349	Florida State University	47.050	124,968
0630229	Florida State University	47.050	339,733
0635864	Florida State University	47.050	101,784
0636157	Florida State University	47.050	66,731
0648484	Florida State University	47.050	37,521
0649639	Florida State University	47.050	179,338
0716235	Florida State University	47.050	14,724
0721168	Florida State University	47.050	80
0726754	Florida State University	47.050	229,135
0727243	Florida State University	47.050	117,481
0727402	Florida State University	47.050	99,796
0738172	Florida State University	47.050	17,512
0752225	Florida State University	47.050	124,103
0752351	Florida State University	47.050	36,940
0752832	Florida State University	47.050	7,421
0813930	Florida State University	47.050	116,461
0819811	Florida State University	47.050	40,288
0822075	Florida State University	47.050	164,775
0824628	Florida State University	47.050	32,730
0833001 0840035	Florida State University	47.050	111,232
	Florida State University	47.050	9,328
0842618 0917743	Florida State University Florida State University	47.050 47.050	98,983 52,248
0924481	Florida State University	47.050	42,771
0925404	Florida State University	47.050	33,066
0927355	Florida State University	47.050	2,279
0927583	Florida State University	47.050	76,804
0928271	Florida State University	47.050	2,545
0930429	Florida State University	47.050	1,575
0931198	Florida State University	47.050	25,098
0947784	Florida State University	47.050	29,297
0958602	Florida State University	47.050	2,242
0959029	Florida State University	47.050	20,100
0961633	Florida State University	47.050	2,287
0961970	Florida State University	47.050	5,877
0971685	Florida State University	47.050	68,930
1044939	Florida State University	47.050	179
2006-02704-01	University of Florida	47.050	4,772
5-54751	Florida State University	47.050	24,263
66558T	Florida International University	47.050	14,284
Agreement #: A100547	University of South Florida	47.050	13,534
ATM-0454501	Florida International University	47.050	58,905
ATM-0735954	Florida International University	47.050	39,531
ATM-0823253	University of South Florida	47.050	54,939
ATM-0823476	University of South Florida	47.050	45,137
BA-33	Florida State University	47.050	29,703
DOA - 9/18/2009	University of South Florida	47.050	9,319
EAR 0838115	University of South Florida	47.050	4,929
EAR-0403842	Florida A & M University	47.050	63,408
EAR-0421178	Florida International University	47.050	233,725
	•		

FEDERAL AWARDING AGENCY / AWARD NUMBER	ADMINISTERING AGENCY	CFDA NUMBER	2009-2010 EXPENDITURES
EAR-0608445	Florida International University	47.050	4,642
EAR-0719029	University of South Florida	47.050	7,001
EAR-0746014	Florida International University	47.050	74,640
EAR-0809823	University of South Florida	47.050	21,258
EAR-0937819	University of South Florida	47.050	15,433
FIU01-000074045	University of South Florida	47.050	15,000
GA10543-124790	Florida State University	47.050	35,879
GEO-0703500	University of South Florida	47.050	9,082
GR02399-D10	University of Florida	47.050	12,175
OCE-0326268	University of South Florida	47.050	324,552
OCE-0424227	Florida State University	47.050	152,004
OCE-0424227 OCE-0526065		47.050	
	Florida International University		1,947
OCE-0526545	University of South Florida	47.050	56,151
OCE-0551676	University of South Florida	47.050	23,417
OCE0648295	Florida Atlantic University	47.050	1,004
OCE-0649216	Florida Atlantic University	47.050	126,495
OCE-0727082	University of South Florida	47.050	192,655
OCE-0727883	University of South Florida	47.050	85,896
OCE-0728776	University of South Florida	47.050	44,659
OCE-0746164	Florida International University	47.050	11,082
OCE-0814405	University of South Florida	47.050	13,889
OCE-0823646	University of South Florida	47.050	95,633
OCE-0928144	Florida International University	47.050	22,653
OCE-0960937	Florida International University	47.050	20,137
OCE509137	Florida Atlantic University	47.050	372,900
OCE-741705	University of South Florida	47.050	571,913
OCE-963028	University of South Florida	47.050	61,284
	-		
P0040014	University of Florida	47.050	1,016
P771049	Florida International University	47.050	42,868
PO032918	University of Florida	47.050	568
RR100-500/3501288	University of Florida	47.050	13,650
SRA CONT #10-236	Florida Atlantic University	47.050	34,382
#2975-05-0520-USFL	University of South Florida	47.070	36,162
#2975-07-0580-USFL	University of South Florida	47.070	44,478
00001782	Florida State University	47.070	20,058
00049675	University of Florida	47.070	94,082
00049676	University of Florida	47.070	29,776
00050640	University of Florida	47.070	86,233
00052181	University of Florida	47.070	54,012
00052764	University of Florida	47.070	243
00055614	University of Florida	47.070	50,588
00055615	University of Florida	47.070	2,160
00057321	University of Florida	47.070	86,473
00057323	2	47.070	25
	University of Florida		
00057326	University of Florida	47.070	20,231
00057443	University of Florida	47.070	13,036
00057444	University of Florida	47.070	31,886
00059483	University of Florida	47.070	217,766
00060125	University of Florida	47.070	63,788
00060805	University of Florida	47.070	130,937
00060999	University of Florida	47.070	99,212
00062031	University of Florida	47.070	181,922
00062758	University of Florida	47.070	59,063
00062759	University of Florida	47.070	26,279
00062866	University of Florida	47.070	43,117
00065303	University of Florida	47.070	90,430
00065885	University of Florida	47.070	1,837
00066230	-	47.070	
	University of Florida	47.070	72,401
00066245	University of Florida		33,160
00066276	University of Florida	47.070	29,118
00067914	University of Florida	47.070	4,347
00068344	University of Florida	47.070	70,431
00069123	University of Florida	47.070	86,368
00070955	University of Florida	47.070	27,660
00070963	University of Florida	47.070	83,953
00071673	University of Florida	47.070	60,977
00072264	University of Florida	47.070	67,785
	-		
00073278	University of Florida	47.070	68,373

FEDERAL AWARDING AGENCY / AWARD NUMBER	ADMINISTERING AGENCY	CFDA NUMBER	2009-2010 EXPENDITURES
00073528	University of Florida	47.070	135,083
00074248	University of Florida	47.070	66,151
00074276	University of Florida	47.070	19,836
00074362	University of Florida	47.070	11,838
00075612	University of Florida	47.070	14,193
00075802	University of Florida	47.070	9,354
00075819	University of Florida	47.070	102,637
00075842	University of Florida	47.070	53,610
00075844 00075873	University of Florida	47.070 47.070	102,020
00075873	University of Florida University of Florida	47.070	41,235 39,808
00076923	University of Florida	47.070	41,175
00076926	University of Florida	47.070	80,810
00077429	University of Florida	47.070	120,220
00077542	University of Florida	47.070	47,686
00077735	University of Florida	47.070	4,671
00078456	University of Florida	47.070	4,200
00078458	University of Florida	47.070	59,338
00078544	University of Florida	47.070	37,439
00078552	University of Florida	47.070	19,644
00078570	University of Florida	47.070	30,564
00079626	University of Florida	47.070	32,120
00081222	University of Florida	47.070	29,594
00081223 00082616	University of Florida University of Florida	47.070 47.070	30,465 13,800
00082682	University of Florida	47.070	8,250
00082707	University of Florida	47.070	12,854
00083359	University of Florida	47.070	13,431
00083638	University of Florida	47.070	23,922
00087669	University of Florida	47.070	3,417
0509131	Florida State University	47.070	94,581
0534530	Florida International University	47.070	34,813
0541096	Florida State University	47.070	67,100
0615085	Florida State University	47.070	73,578
0635162	Florida State University	47.070	25,571
0643593	Florida State University	47.070	118,807
0702435	Florida State University	47.070	15,657
0722782 0750852	Florida State University Florida State University	47.070 47.070	14,468 844
0816838	Florida State University	47.070	8,446
0831278	Florida State University	47.070	59,007
0845672	Florida State University	47.070	68,642
0915495	Florida State University	47.070	59,228
0915926	Florida State University	47.070	116,007
0916154	Florida State University	47.070	13,761
0916488	Florida State University	47.070	32,969
0964413	Florida State University	47.070	14,218
138109	University of Central Florida	47.070	202,267
25-0511-0057-002	University of Central Florida	47.070	62,720
26-1006-9254	Florida International University	47.070	13,103
26-1007-49-62	Florida International University	47.070	68,380
42B-1072469 6459 / FRS-524943	Florida International University	47.070 47.070	2,394
712869	University of Florida University of Central Florida	47.070	29,359 65,051
726771	University of Central Florida	47.070	83,645
748712	University of Central Florida	47.070	71,697
808913	University of Central Florida	47.070	16,000
840389	University of Central Florida	47.070	192,999
845921	University of Central Florida	47.070	92,216
851841	University of Central Florida	47.070	109,363
916350	University of Central Florida	47.070	23,083
929124	University of Central Florida	47.070	12,566
Basic Research Agreement 07022009	University of Central Florida	47.070	42,438
CCF-0514743	Florida State University	47.070	535
CCF-0545488	Florida Atlantic University	47.070	100,887
CCF0546492	University of South Florida	47.070	95,172
CCF0621883	University of Central Florida	47.070	129,490
CCF-0639624	University of South Florida	47.070	58,782
CCF-0726396	University of South Florida	47.070	15,590

FEDERAL AWARDING AGENCY / AWARD NUMBER	ADMINISTERING AGENCY	CFDA NUMBER	2009-2010 EXPENDITURES
CCF0726842	University of South Florida	47.070	62,927
CCF-0746600	University of Central Florida	47.070	45,539
CCF-0811413	University of Central Florida	47.070	21,002
CCF-0829838	University of South Florida	47.070	84,621
CCF-0830659	Florida International University	47.070	1,113
CCF-0843385	Florida International University	47.070	58,735
CCF-0916715	University of Central Florida	47.070	7,872
CCF-0937964	Florida International University	47.070	24,854
CCF-0938045 CCF-0939179	Florida International University	47.070	26,455
CCF-0939179 CCF0950342	Florida International University University of Central Florida	47.070 47.070	23,850 39,150
CCF-0956501	University of Central Florida	47.070	15,592
CMMI-0645070	University of Central Florida	47.070	18,653
CNS 0434533	Florida Atlantic University	47.070	2,873
CNS 0627318	University of Central Florida	47.070	49,244
CNS-0424556	Florida A & M University	47.070	161,822
CNS-0426125	Florida International University	47.070	116,270
CNS-0434533	Florida Atlantic University	47.070	8,291
CNS-0520811	Florida International University	47.070	51,767
CNS-052-1410	Florida Atlantic University	47.070	7,902
CNS-0551472	Florida A & M University	47.070	2,025
CNS-0619693	Florida International University	47.070	46,995
CNS-0646910	University of Central Florida	47.070	13,585
CNS-0646911	University of Central Florida	47.070	96,831
CNS0703927	University of Central Florida	47.070	203,025
CNS-0716343 CNS-0739020	University of South Florida University of South Florida	47.070 47.070	78,642 58,207
CNS-0742736	University of South Florida	47.070	55,762
CNS-0747038	Florida International University	47.070	86,360
CNS0808913	University of Central Florida	47.070	149,071
CNS-0821345	Florida International University	47.070	435,986
CNS-0831114	Florida International University	47.070	105,194
CNS-0831671	Florida Atlantic University	47.070	96,241
CNS-0831785	University of South Florida	47.070	136,598
CNS-0836408	Florida International University	47.070	98,999
CNS-0847664	Florida Atlantic University	47.070	24,237
CNS-0851733	Florida International University	47.070	70,440
CNS-0855078	Florida International University	47.070	6,378
CNS-0917021	Florida International University	47.070	16,894
CNS-092031	Florida Atlantic University	47.070	611,536
CNS-0930510	University of South Florida	47.070	22,506
CNS-0939138	Florida A & M University	47.070	29,211
CNS-0952420 CNS-0969013	University of South Florida Florida International University	47.070	4,729
EEC-0630326	Florida International University	47.070 47.070	4,574 103
G-3576-1	Florida State University	47.070	75,154
H98230-04-C-0460	Florida International University	47.070	17,938
IIP-0829576	Florida International University	47.070	215,633
IIS-0546280	Florida International University	47.070	55,046
IIS-055255	Florida International University	47.070	15,700
IIS-0552807	University of Central Florida	47.070	37,016
IIS0649736	University of Central Florida	47.070	49,738
IIS-0713560	University of South Florida	47.070	163,032
IIS-0811922	Florida International University	47.070	71,088
IIS-0837716	Florida International University	47.070	77,587
IIS0844277	University of Central Florida	47.070	71,662
IIS0851841	University of Central Florida	47.070	6,500
IIS-0856045	University of Central Florida	47.070	144,537
IIS-0905468	University of North Florida	47.070	96,912
IIS-0916868 IIS-0926376	University of Central Florida University of South Florida	47.070 47.070	82,419 14,076
IIS-0926376 IIS-0948820	University of Central Florida	47.070	78,334
IIS-0949134	Florida International University	47.070	14,815
IIS-0952347	Florida International University	47.070	3,938
NS-0521410: AMEND#002	Florida Atlantic University	47.070	8,944
OCI-0441095	Florida International University	47.070	463,798
OCI-0636031	Florida International University	47.070	109,256
PSA#4822 FSR# 523439	University of Florida	47.070	7,142
REC0537078	University of Central Florida	47.070	37,811

FEDERAL AWARDING AGENCY / AWARD NUMBER	ADMINISTERING AGENCY	CFDA NUMBER	2009-2010 EXPENDITURES
S08-372(A)	Florida Atlantic University	47.070	4,831
00004958	University of Florida	47.074	2,814
00037848	University of Florida	47.074	865
00048788	University of Florida	47.074	45,261
00054248	University of Florida	47.074	48,765
00054366	University of Florida	47.074	17,483
00054708	University of Florida	47.074	990
00054860	University of Florida	47.074	62,149
00055864	University of Florida	47.074	8,104
00056273	University of Florida	47.074	14,848
00056274	University of Florida	47.074	45,967
00056388	University of Florida	47.074	432
00056512	University of Florida	47.074	18,664
00056916	University of Florida	47.074	59
00056918	University of Florida	47.074	171,635
00057203	University of Florida	47.074	92,948
00057210	University of Florida	47.074	19,757
00058130	University of Florida	47.074	153,501
00059982	University of Florida	47.074	36,330
00060338	University of Florida	47.074	34,141
00061327	University of Florida	47.074	759
00061964	University of Florida	47.074	353
00063078	University of Florida	47.074	280,727
00063305	University of Florida	47.074	7,184
00063725	University of Florida	47.074	59,423
00063785	University of Florida	47.074	4,000
00064081	University of Florida	47.074	92,203
00064410	University of Florida	47.074	21,525
00065947	University of Florida	47.074	76,982
00066075	University of Florida	47.074	13,139
00066162	University of Florida	47.074	65,707
00066707	University of Florida	47.074	172,808
00066723		47.074	2,152
00066838	University of Florida	47.074	
	University of Florida		56,299
00066968	University of Florida	47.074	69,660
00067005	University of Florida	47.074	44,463
00067006	University of Florida	47.074	13,854
00067751	University of Florida	47.074	950
00068408	University of Florida	47.074	3,439
00068926	University of Florida	47.074	113,797
00069056	University of Florida	47.074	980,895
00069286	University of Florida	47.074	181,138
00069665	University of Florida	47.074	172,264
00069823	University of Florida	47.074	71,420
00071089	University of Florida	47.074	3,639
00072448	University of Florida	47.074	89,718
00073109	University of Florida	47.074	129,242
00073166	University of Florida	47.074	49,475
00073183	University of Florida	47.074	25,775
00073184	University of Florida	47.074	19,702
00073347	University of Florida	47.074	3,837
00073587	University of Florida	47.074	32,105
00073679	University of Florida	47.074	37,350
00073934	University of Florida	47.074	4,993
00074229	University of Florida	47.074	51,622
00074443	University of Florida	47.074	4,338
00074504	University of Florida	47.074	4,374
00075144	University of Florida	47.074	3,830
00075195	University of Florida	47.074	12,459
00075566	University of Florida	47.074	56,975
00075677	University of Florida	47.074	120,546
00075708	University of Florida	47.074	15,849
00075903	University of Florida	47.074	158,004
00076101	University of Florida	47.074	128,866
00076110	University of Florida	47.074	51,944
00076243	University of Florida	47.074	13,596
00076343	University of Florida	47.074	87,545
00076500	University of Florida	47.074	78,769
00076708	University of Florida	47.074	126,562
	Oniversity of Fiolitia	71.074	120,002

FEDERAL AWARDING AGENCY / AWARD NUMBER	ADMINISTERING AGENCY	CFDA NUMBER	2009-2010 EXPENDITURES
00076716	University of Florida	47.074	7,872
00078616	University of Florida	47.074	76,992
00080082	University of Florida	47.074	989
00080364	University of Florida	47.074	3,083
00080700	University of Florida	47.074	76,734
00081117	University of Florida	47.074	4,714
00081127	University of Florida	47.074	9,875
00081137	University of Florida	47.074	110,146
00081352	University of Florida	47.074 47.074	5,004
00081808 00081958	University of Florida University of Florida	47.074	5,021 48,477
00081938	University of Florida	47.074	109,360
00081974	University of Florida	47.074	27,463
00082036	University of Florida	47.074	6,881
00082505	University of Florida	47.074	5,668
00082556	University of Florida	47.074	7,589
00082572	University of Florida	47.074	155,582
00082744	University of Florida	47.074	89,385
00082771	University of Florida	47.074	73,691
00083021	University of Florida	47.074	71,857
00083066	University of Florida	47.074	23,907
00083247	University of Florida	47.074	7,219
00083545	University of Florida	47.074	13,030
00083547	University of Florida	47.074	30,070
00086021 00086038	University of Florida	47.074 47.074	38,178
00086230	University of Florida University of Florida	47.074	25,795 12,723
00086920	University of Florida	47.074	58,689
00087856	University of Florida	47.074	312
00088430	University of Florida	47.074	2,147
00088897	University of Florida	47.074	615
0321639	Florida State University	47.074	26,827
0331495	Florida State University	47.074	77,265
0346650	Florida State University	47.074	113,333
04D35401	University of Central Florida	47.074	18,808
0517300	Florida State University	47.074	9,573
0519170	Florida State University	47.074	4,800
0542236	Florida State University	47.074	40,252
0621482	Florida State University	47.074	10,877
0646222 0716891	Florida State University	47.074 47.074	8,498
0717221	Florida State University Florida State University	47.074	48,317 98,736
0718384	Florida State University	47.074	90,113
0718499	Florida State University	47.074	111,754
07-352908A	University of South Florida	47.074	4,036
0808435	Florida State University	47.074	4,105
0817638	Florida State University	47.074	98,436
0822547	Florida State University	47.074	97,112
0822626	Florida State University	47.074	192,961
0841158	Florida State University	47.074	25,247
0841447	Florida State University	47.074	107,498
0848337	Florida State University	47.074	171,163
0910281	Florida State University	47.074	8,105
0919124	Florida State University	47.074	71,371
0934451	Florida State University	47.074	26,864
0950002 0952579	Florida State University Florida State University	47.074 47.074	26,494 44,808
0969926	Florida State University	47.074	44,000
1 R15 AG028448-01	University of West Florida	47.074	45,224
1058582-2-41159	University of Florida	47.074	45,360
127480	University of Florida	47.074	366
205001572-04	University of South Florida	47.074	25,440
331539	Florida Atlantic University	47.074	17,072
3347-UF-NSF-8595	University of Florida	47.074	199,334
5497	Florida State University	47.074	5,458
614334	University of Central Florida	47.074	154,184
722123	University of Central Florida	47.074	97,950
749632	University of Central Florida	47.074	18,657
812753	University of Central Florida	47.074	33,824

ADMINISTERING

2009-2010

CFDA

FEDERAL AWARDING AGENCY / AWARD NUMBER	
	8328-07
	DBI-0620409

AVAARD NUMBER AGENCY MUMER EXPENDITURES DBJ:05200 Piorda International University 47.074 985.216 DBJ:052003 Piorda International University 47.074 82.181 DBJ:052003 University of South Piorda 47.074 80.181 DBJ:052003 University of South Piorda 47.074 80.183 DBJ:052003 Piorda International University 47.074 4.083 DBJ:052003 University of South Piorda 47.074 4.083 DBJ:052003 University of South Piorda 47.074 6.0.095 DBJ:052003 Piorda Statu University of South Piorda 47.074 6.0.095 DBJ:051448 University of South Piorda 47.074 6.2.232 DBJ:051458 University of South Piorda 47.074 6.0.395 DBJ:051458 University of South Piorda 47.074 6.0.395 DBJ:051458 University of South Piorda 47.074 6.7.235 DBJ:051458 University of South Piorda 47.074 6.7.235 DBJ:051458 University of South Piorda </th <th>FEDERAL AWARDING AGENCY /</th> <th>ADMINISTERING</th> <th>CFDA</th> <th>2009-2010</th>	FEDERAL AWARDING AGENCY /	ADMINISTERING	CFDA	2009-2010
DBI-052020 Florida Infernational University 47.074 27.181 DBI-0520203 University of South Florida 47.074 81.148 DBI-0522800 New Calling of Florida 47.074 4.503 DBI-0522800 Florida Call Caset University 47.074 4.503 DBI-0522800-10 University of Florida 47.074 4.503 DDFISC-02050-10 University of South Florida 47.074 4.034 DEB-0543472 University of South Florida 47.074 4.031 DEB-0516441 Florida Marrie University 47.074 9.169 DEB-0516441 Florida Marrie University 47.074 9.169 DEB-0516441 University of South Florida 47.074 9.169 DEB-061642 Florida International University 47.074 9.157 DEB-0616430 University of South Florida 47.074 9.158 DEB-06173030 Florida International University 47.074 9.158 DEB-0617477 Florida International University 47.074 9.158 DEB-061777 Florida Internationa	AWARD NUMBER	AGENCY	NUMBER	EXPENDITURES
DBI-052020 Florida Infernational University 47.074 27.181 DBI-0520203 University of South Florida 47.074 81.148 DBI-0522800 New Calling of Florida 47.074 4.503 DBI-0522800 Florida Call Caset University 47.074 4.503 DBI-0522800-10 University of Florida 47.074 4.503 DDFISC-02050-10 University of South Florida 47.074 4.034 DEB-0543472 University of South Florida 47.074 4.031 DEB-0516441 Florida Marrie University 47.074 9.169 DEB-0516441 Florida Marrie University 47.074 9.169 DEB-0516441 University of South Florida 47.074 9.169 DEB-061642 Florida International University 47.074 9.157 DEB-0616430 University of South Florida 47.074 9.158 DEB-06173030 Florida International University 47.074 9.158 DEB-0617477 Florida International University 47.074 9.158 DEB-061777 Florida Internationa	0000.07		17.074	4.004
DBI-6582023 Findia International University 47.074 4.148 DBI-0582020 New Collego of Forkia 47.074 4.030 DBI-059202 Proids Closal University 47.074 4.030 DDPSC-20713-B University of Forkia 47.074 4.030 DDPSC-20713-B University of Forkia 47.074 4.030 DDPSC-20713-B University of South Forkia 47.074 4.044 DEB-04582720 Forkia State University 47.074 8.017 DEB-0458130 Forkia State University 47.074 8.017 DEB-0458130 Forkia State University 47.074 9.188 DEB-0458130 Forkia International University 47.074 9.1327 DEB-0458130 University of South Forkia 47.074 9.1327 DEB-045933 University of South Forkia 47.074 9.1327 DEF-0459230 Forkia International University 47.074 19.585 F101210 University of South Forkia 47.074 19.585 F101221 University of South Forkia 47.074		,		
DBI-B30206 University of South Pionta 47.074 81.48 DBI-0022800 Pionta Guil Caset University 47.074 4,090 DBI-0022807 University of Fiorta 47.074 4,090 DEI-0022807 University of South Fiorta 47.074 12.280 DEI-000497 University of South Fiorta 47.074 12.280 DEI-004097 University of South Fiorta 47.074 8.201 DEI-0140972 University of South Fiorta 47.074 8.201 DEI-0140872 Ele-014087 47.074 8.148 DEI-0140872 Ele-014087 47.074 8.148 DEI-014087 Piorta Interversity 47.074 9.148 DEI-014087 Piorta Interversity 47.074 9.132 DEI-0141977 Fiorta Interversity 47.074 9.138 DEI-0141971				
DBI-8032880 New Callago Florida 47.074 30.833 DDPSC-2013-8 University of Florida 47.074 12.820 DDPSC-2013-0-A University of Florida 47.074 12.87.01 DEB 600407 University of Florida 47.074 12.87.01 DEB 600407 University of Florida 47.074 4.044 DEB 60155468 Florida Atomic University 47.074 8.363 DEB 60155400 Florida Atomic University of Suth Florida 47.074 8.463 DEB 60154300 Florida Interactional University of Suth Florida 47.074 28.523 DEB 6015300 Florida Interactional University of Suth Florida 47.074 8.653 DEB 6015301 University of Suth Florida 47.074 18.80 DEF 6015030 University of Suth Florida 47.074 18.80 FV3210-10 University of Suth Florida 47.074 18.80 FV3210-11 Florida Atomic University 47.074 18.68 IDPS 600522 Florida Atomic University 47.074 18.68 IDS 600522 University				
DBI6320713B Florida Cul Casa University of Porta 47.074 112.280 DDPSC-20715B University of Porta 47.074 122.87 DDPSC-20715B University of South Florida 47.074 60.055 DDPSC-20715B University of South Florida 47.074 60.055 DEB-0420220 Florida State University 47.074 60.055 DEB-0420270 Florida State University 47.074 60.43 DEB-051800 Plorida International University 47.074 22.522 DEB-051801 University of North Florida 47.074 65.53 DEB-051803 University of North Florida 47.074 65.53 DEB-051804 University of Florida 47.074 65.53 DEB-051803 University of Florida 47.074 67.53 DEB-051804 University of Florida 47.074 67.53 DEB-051804 University of Florida 47.074 47.53 DEB-051804 University of Florida 47.074 47.53 DEB-051804 University of South Florida 47.074		,		
DDPBS:20970-A University of Fonda 47.074 112.280 DDPBS:20970-A University of South Fonda 47.074 128.710 DEB 080487 University of South Fonda 47.074 60.085 DEB 434472 University of South Fonda 47.074 62.015 DEB 434472 Endras Attentic University 47.074 62.015 DEB 4314483 Endras Attentic University 47.074 62.538 DEB 4314483 University of North Florida 47.074 65.538 DEB 4314777 Florida International University 47.074 18.386 PE4081333 University of North Florida 47.074 18.386 F12210 Florida International University 47.074 18.386 F12210-177 Florida State University 47.074 18.386 F123010-177 Florida Attentic University		6		
DDPSC.20820-A University of Souft Piordia 47.074 (12, 17) DEB 080947 University of Souft Piordia 47.074 (6, 0, 0) DEB-0452700 Fiordia Altantic University 47.074 (8, 201) DEB-0452700 Fiordia Altantic University 47.074 (8, 201) DEB-0451707 Fiordia Altantic University 47.074 (8, 420) DEB-0451777 Piordia State University 47.074 (8, 7, 85) DEB-0451270 Piordia International University 47.074 (8, 7, 85) DEB-0402235 Fiordia International University 47.074 (8, 380) DF1210 University of Souft Fiordia 47.074 (18, 380) FV2010/07 Fiordia Altantic University 47.074 (18, 534) ICS 6600522 Fiordia Altantic University 47.074 (14, 534) ICS 660052 Fiordia Altantic University 47.074 (14, 534) ICS 660052 Fiordia Altantic University 47.074 (14, 741) ICS 660052 Fiordia Altantic University 47.074 (14, 741) ICS 660052 </td <td></td> <td></td> <td></td> <td></td>				
DEB 000487 University of South Florida 47.074 4.044 DEB-034372 University of South Florida 47.074 60.057 DEB-045720 Florida Stata University 47.074 8.203 DEB-0451543 Florida Stata University 47.074 8.201 DEB-0415430 University of South Florida 47.074 8.255 DEB-0415430 University of South Florida 47.074 8.755 DEB-0415430 University of South Florida 47.074 8.755 DEB-041777 Florida International University 47.074 18.356 F012010 University of South Florida 47.074 18.356 F01210 University of South Florida 47.074 4.0351 DEB-041777 Florida Stata University 47.074 4.0351 DEB-04178 University of South Florida 47.074				
DEB-0452720 Florida State University 47.074 69.085 DEB-0452720 Florida State University 47.074 8.2.18 DEB-051546 Florida State University 47.074 8.2.18 DEB-051546 Florida State University 47.074 2.1.48 DEB-0515340 University of South Florida 47.074 2.2.522 DEB-0515340 University of South Florida 47.074 8.5.38 DEB-0515342 Florida International University of South Florida 47.074 1.8.5.93 DEB-051534225 Florida International University of South Florida 47.074 1.8.5.93 DF10210 University of South Florida 47.074 1.8.5.93 DF10210 University of South Florida 47.074 42.356 DF20501533 University of South Florida 47.074 42.356 DF3042101 University of South Florida 47.074 42.356 DF304220 Florida Altantic University of South Florida 47.074 42.356 DF304200 Florida Altantic University of South Florida 47.074 42.660				
DEB-435220 Florida Statu University 47.074 37.873 DEB-351543 Florida Statu University 47.074 8.201 DEB-05154468 University of Sunf Indria 47.074 2.1490 DEB-0515460 University of Sunf Indria 47.074 2.522 DEB-0611661 University of Sunf Indria 47.074 8.755 DEB-0611620 University of Sunf Indria 47.074 8.755 DEB-0611620 University of Sunf Indria 47.074 8.755 DEB-0612052 Florida International University 47.074 48.957 P/2010-017 University of Sunf Indria 47.074 48.534 DS-6639495 University of Florida 47.074 42.516 DS-6639495 University of Sunf Indria 47.074 42.534 DS-6640133 University of Sunf Indria 47.074 42.561 DS-6640133 University of Sunf Indria 47.074 47.693 DS-6640133 University of Sunf Indria 47.074 42.651 DS-6640133 University of Sunf Indria 47.074				
DEB-0515949 Florida Altanic University 47.074 8.148 DEB-0515340 Florida Interactional University 47.074 2.1480 DEB-0512303 Florida Interactional University 47.074 2.2522 DEB-0818051 University O Narth Florida 47.074 8.755 DEB-081777 Florida Interactional University 47.074 18.860 FU201533 University of South Florida 47.074 18.860 FU20120 Plorida Interactional University 47.074 18.860 FU20120 Plorida Altanic University of South Florida 47.074 18.861 FU20120 Plorida Altanic University of South Florida 47.074 18.483 FU20120 Florida Altanic University of South Florida 47.074 18.483 FU2012017 Plorida Altanic University of South Florida 47.074 18.483 FU2012017 Florida Altanic University of South Florida 47.074 17.473 FU2012017 Florida Altanic University of South Florida 47.074 17.473 FU2012017 Florida Interational University of South Florida 47.074				
DEB-061448 Florida State University 47.074 9.1480 DEB-0614488 University of North Florida 47.074 22.522 DEB-0614081 University of North Florida 47.074 65.538 DEB-0618061 University of North Florida 47.074 65.538 DEB-0612230 Florida International University 47.074 10.365 P120101 University of South Florida 47.074 10.365 P1201021 University of South Florida 47.074 4.957 P1201021 Florida Altantic University 47.074 4.957 P03698494 Florida Altantic University 47.074 4.9581 P036-680133 University of South Florida 47.074 4.2581 P036-88049 Florida International University 47.074 4.2680 P036-88049 University of South Florida 47.074 4.2681 P036-88049 University of South Florida 47.074 4.2680 P036-88049 University of South Florida 47.074 4.2680 P036-88049 Florida International University<				
DEB-0314468 University of South Florida 47.074 22.522 DEB-0318661 University of North Florida 47.074 68.785 DEB-0318777 Florida International University 47.074 68.785 DEB-0341777 Florida International University 47.074 19.327 DEB-0341777 Florida International University 47.074 19.386 F012210 University of South Florida 47.074 19.836 F012210 Florida State University 47.074 14.6394 IDS-03038494 Florida Altantic University 47.074 14.6394 IDS-03038494 University of South Florida 47.074 14.6394 IDS-03038494 University of South Florida 47.074 14.6394 IDS-03028022 Florida Altantic University 47.074 14.6498 IDS-03028022 Florida International University 47.074 12.4690 IDS-03028022 Florida International University 47.074 12.6490 IDS-0302804 University of South Florida 47.074 12.6490 IDS-0302804				
DEB07.3203 Piorda Infrantional University 47.074 22.522 DEB-0816611 University of Narh Florida 47.074 87.553 DEB-0812235 Florida International University 47.074 188.380 DEB-0812235 University of South Florida 47.074 188.380 DF12101 University of South Florida 47.074 149.372 DER-081235 Florida Altantic University 47.074 145.934 IDS-08030522 Florida Altantic University 47.074 145.934 IDS-0803052 Florida Altantic University 47.074 145.934 IDS-08040133 University of South Florida 47.074 145.934 IDS-080403 Florida Altantic University 47.074 98.633 IDS-080404 University o		5		
DEB:031767 Florida Interactional University 47.074 65.538 DEB:034777 Florida International University 47.074 91.327 DEB:034777 Florida International University 47.074 91.327 DEB:034777 Florida State University 47.074 13.86 F012210 University of South Florida 47.074 14.5934 IL-RR 01198-UFL University of Florida 47.074 44.5934 IL-SR 01198-UFL University of Florida 47.074 42.316 IL-SR 01303 University of South Florida 47.074 47.673 ILOS-080133 University of South Florida 47.074 174.731 ILOS-08042626 University of South Florida 47.074 174.731 ILOS-08042626 University of South Florida 47.074 154.693 ILOS-08042626 University of South Florida 47.074 154.693 ILOS-08042626 Florida International University 47.074 154.693 ILOS-082454 University of South Florida 47.074 154.693 ILOS-0825603 <td< td=""><td></td><td>•</td><td></td><td></td></td<>		•		
DEB-0841777 Florida Intrantional University 47.074 87.327 DEF-0842255 Florida Intrantional University 47.074 168.380 DF12210 University of South Florida 47.074 169.376 FV2010-017 Florida State University 47.074 49.97 IDR-0842256 Florida Altantic University 47.074 445.934 IDS-08300522 Florida Altantic University 47.074 43.364 IDS-0840133 University of South Florida 47.074 47.4731 IDS-0820202 University of South Florida 47.074 17.469 IDS-0820202 University of South Florida 47.074 17.469 IDS-0820202 New College of Florida 47.074 18.669 IDS-0820202 Florida International University 47.074 18.669 IDS-082426 University of South Florida 47.074 18.669 IDS-082426 University of South Florida 47.074 18.669 IDS-082426 University of South Florida 47.074 18.661 IDS-082426 University of South				
DEB:08/2235 Florida International University 47.074 91.327 EF-0801593 University of South Florida 47.074 1.366 F012101 University of South Florida 47.074 1.366 ED-0801592 Florida Altantic University 47.074 147.351 IL-RR 014195-UFL University of Florida 47.074 47.351 IDS-08300522 Florida Altantic University 47.074 47.351 IDS-0830052 University of South Florida 47.074 47.351 IDS-0842826 University of South Florida 47.074 174.731 IDS-0842826 University of South Florida 47.074 15.499 IDS-0842826 University of South Florida 47.074 15.499 IDS-0824826 University of South Florida 47.074 15.695 IDS-0824826 University of South Florida 47.074 15.895 IDS-0824826 University of South Florida 47.074 15.895 IDS-0824826 University of South Florida 47.074 15.285 IDS-082484 University of South Fl		•		
EF-801593 University of South Florida 47.074 168.300 FY0210-017 Florida State University 47.074 1,368 FY2010-017 Florida Atlantic University 47.074 145,394 IOS-0300522 Florida Atlantic University 47.074 145,394 IOS-0303949 Florida Atlantic University 47.074 28,364 IOS-030523 Elorida Atlantic University 47.074 28,364 IOS-030539 Elorida Atlantic University 47.074 174,731 IOS-0302022 University of South Florida 47.074 12,860 IOS-0302022 New College of Florida 47.074 12,860 IOS-0302022 New College of Florida 47.074 8,565 IOS-0302022 New College of Florida 47.074 8,565 IOS-0302022 University of South Florida 47.074 8,563 IOS-03027 Florida International University 47.074 12,867 IOS-03028014 University of South Florida 47.074 12,845 IOS-03027 Florida International University of South				
F012010 University of Bords 47.074 13.86 FY2010-0177 Flords State University 47.074 49.97 ILRR 014195-JFL University of Florda 47.074 45.9351 IOS-0630949 Florda Atlantic University 47.074 42.316 IOS-0640133 University of South Florda 47.074 42.336 IOS-084039 Florda Atlantic University of South Florda 47.074 17.4731 IOS-0840206 University of South Florda 47.074 12.460 IOS-0840206 University of South Florda 47.074 12.460 IOS-0824026 University of South Florda 47.074 12.460 IOS-0824026 University of South Florda 47.074 85.65 IOS-0824026 University of South Florda 47.074 85.65 IOS-082403 University of South Florda 47.074 85.85 IOS-082404 University of South Florda 47.074 85.85 IOS-082405 Florda International University of South Florda 47.074 12.860 IOS-082405 University of Florda </td <td></td> <td></td> <td></td> <td></td>				
PY2010-107 Florida State University 47.074 49.997 URR 01495-VFL University of Florida Atlantic University 47.074 167.351 UG9-08309522 Florida Atlantic University 47.074 43.364 UG9-0830949 Florida Atlantic University 47.074 33.364 UG9-082032 Elorida Atlantic University 47.074 47.875 UG9-082032 University of South Florida 47.074 47.876 UG9-0820322 University of South Florida 47.074 12.460 UG9-0820322 New College of Florida 47.074 12.460 UG9-0820322 New College of Florida 47.074 45.063 UG9-0820323 Florida International University 47.074 45.263 UG9-082032 University of South Florida 47.074 45.263 UG9-082043 University of South Florida 47.074 45.263 UG8-042794 University of South Florida 47.074 45.263 UG8-039014 University of South Florida 47.074 12.4667 OCE-0745006 Florida Internat		•		
II-RR 014195-UFL University of Fonda Alamite University 47.074 167.351 IOS-06300522 Florida Alamite University 47.074 165.934 IOS-0630133 University of South Florida 47.074 38.364 IOS-0640133 University of South Florida 47.074 38.364 IOS-0641502 University of South Florida 47.074 174.731 IOS-0642026 University of South Florida 47.074 174.731 IOS-0642026 University of South Florida 47.074 154.860 IOS-0626603 Florida International University 47.074 85.651 MCB-0472794 University of South Florida 47.074 85.337 MCB-0643713 University of South Florida 47.074 85.337 MCB-0643713 University of South Florida 47.074 152.866 MCB-0643713 University of South Florida 47.074 152.867 MCB-0643713 University of South Florida 47.074 152.867 MCB-072916 Florida International University 47.074 152.867 MCB-0638014 <td></td> <td>,</td> <td></td> <td></td>		,		
IOB-08300522 Florida Altanite University 47.074 145.934 IOS-0830949 Florida Altanite University 47.074 24.316 IOS-080303 University of South Florida 47.074 174.731 IOS-0802032 University of South Florida 47.074 174.731 IOS-0802022 University of South Florida 47.074 174.739 IOS-0802022 New College of Florida 47.074 174.459 IOS-0802022 New College of Florida 47.074 18.469 IOS-0802022 New College of Florida 47.074 8.555 IOS-0902023 Florida International University 47.074 8.555 IOS-0902024 New College of Florida 47.074 8.555 IOS-090274 University of South Florida 47.074 85.337 IOS-042431 University of South Florida 47.074 15.286 IOCE-0745606 Florida International University 47.074 122.401 S-002027 Florida International University 47.074 13.845 IOCE-0745606 Florida International Uni				
IOS-0639949 Florida Altanite University 47.074 38.364 IOS-0640133 University of South Florida 47.074 38.364 IOS-06401532 University of South Florida 47.074 27.651 IOS-0641502 University of South Florida 47.074 27.651 IOS-0642026 University of South Florida 47.074 15.469 IOS-0642027 New College of Florida 47.074 15.469 IOS-0624544 Florida International University 47.074 85.65 IOS-0624543 University of South Florida 47.074 85.232 MCB-064713 University of South Florida 47.074 85.232 MCB-0729916 Florida Altanite University 47.074 15.266 CCE-0746164 Florida Altanite University 47.074 132.845 OCE-0746164 Florida Altanite University 47.074 132.465 S000207 Florida Altanite University 47.074 132.465 S000207 Florida International University 47.075 14.863 S000207 Florida International Uni		•		
IOS-602033 University of South Florida 47.074 174.731 IOS-6020539 Enotida Altanic University of South Florida 47.074 174.731 IOS-6020539 University of South Florida 47.074 174.739 IOS-6020520 New College of Florida 47.074 12.460 IOS-002022 New College of Florida 47.074 8.565 IOS-002023 Florida International University 47.074 8.565 IOS-0026603 Eliorida International University 47.074 65.337 IOS-0026603 University of South Florida 47.074 15.286 IOS-0026603 University of South Florida 47.074 15.286 IOS-0026043713 University of South Florida 47.074 13.3845 IOS-02610 University of South Florida 47.074 13.385 IOCE-0748006 Florida International University 47.074 122.401 S-00207 Florida State University 47.074 13.860 IOMOST30 University of Florida 47.075 4.363 IOMOST30 University of Fl				
IOS-020639 Fiorda Átanic University of South Fiorda 47.074 174.731 IOS-0842626 University of South Fiorda 47.074 174.731 IOS-0942626 University of South Fiorda 47.074 154.690 IOS-0950022 New College of Florida 47.074 154.690 IOS-095603 Florida International University 47.074 8.565 IOS-095603 Florida International University 47.074 65.337 IOS-0952014 University of South Florida 47.074 65.337 MCB-0643713 University of South Florida 47.074 15.286 MCB-0729916 Florida International University 47.074 15.286 MCB-063713 University of South Florida 47.074 13.845 OCE-0746164 Florida International University 47.074 13.245 SO00207 Florida International University 47.074 13.245 SO112425 University of Florida 47.074 18.603 O005332 University of Florida 47.075 18.60 O005532 University of Florida 47.075 16.03 O00557760				
IOS-0844502 University of South Florida 47.074 72.761 IOS-0842262 University of South Florida 47.074 12.469 IOS-0820022 New College of Florida 47.074 15.469 IOS-082603 Florida International University 47.074 8.555 MCB-0701984 University of South Florida 47.074 65.337 MCB-0427294 University of South Florida 47.074 65.238 MCB-0427294 University of South Florida 47.074 65.238 MCB-0427916 Florida Altanito University 47.074 65.238 MCB-042794 University of Florida 47.074 13.845 MCB-02916 Florida International University 47.074 13.845 CCE-0745606 Florida International University 47.074 13.845 CCE-0745606 Florida International University 47.074 13.845 CCE-0745606 Florida International University 47.074 13.850 Y553516 University of Florida 47.075 16.60 00056739 University of Florida <td></td> <td></td> <td></td> <td></td>				
IOS-892022 New Collego of Florida 47,074 74,799 IOS-992022 New Collego of Florida 47,074 15,469 IOS-09205454 Florida International University 47,074 8,565 IOS-0926603 Florida International University 47,074 8,565 IOS-092674 University of South Florida 47,074 65,337 MCB-0701984 University of South Florida 47,074 65,337 MCB-072916 Florida Allantic University of A7,074 12,286 MCB-03713 University of Florida 47,074 124,487 OCE-0746164 Florida International University 47,074 124,487 OU049673 University of Florida 47,075 16,68 O0055740 University of Florida 47,075 6,033 O0056243 University of Florida 47,075				
IOS-0922022 New College of Florida 47.074 12,460 IOS-092544 Florida International University 47.074 8,565 MCB-0701984 University of South Florida 47.074 8,565 MCB-0701984 University of South Florida 47.074 85.337 MCB-0643713 University of South Florida 47.074 85.232 MCB-0643713 University of South Florida 47.074 99.807 MCB-0643713 University of South Florida 47.074 129.467 MCB-0729916 Florida Altanic University 47.074 129.467 OCE-0745806 Florida International University 47.074 122.467 OCE-0745806 Florida International University 47.074 122.467 S0020207 Florida International University 47.074 122.461 S012425 University of Florida 47.074 129.467 S002067 Florida International University of Florida 47.075 15.66 S012425 University of Florida 47.075 15.66 S0026573 University of Flori				
IOS-0925454 Florida International University 47.074 15,469 IOS-0956030 Florida International University 47.074 85.65 MCB-0701994 University of South Florida 47.074 65.337 MCB-043713 University of South Florida 47.074 65.337 MCB-043713 University of South Florida 47.074 15.286 MCB-039014 University of Florida 47.074 13.345 OCE-074606 Florida International University 47.074 122.401 S-00207 Florida International University 47.074 122.401 S-00207 Florida International University 47.074 122.401 S-00207 Florida State University of Florida 47.074 128.783 0004573 University of Florida 47.075 66.034 00055243 University of Florida 47.075 76.688 00055740 University of Florida 47.075 76.688 00057740 University of Florida 47.075 76.693 0005584 University of Florida 47.075 </td <td></td> <td></td> <td></td> <td></td>				
IOS-0966603 Florida International University 47.074 8.565 MCB-071984 University of South Florida 47.074 65.337 MCB-029116 University of South Florida 47.074 65.337 MCB-029116 Florida Atlantic University 47.074 15.286 MCB-029916 Florida Atlantic University 47.074 13.3845 OCE-074506 Florida International University 47.074 13.3845 OCE-0746164 Florida International University 47.074 122.401 Sta0207 Florida International University 47.074 122.401 Sta0207 Florida State University 47.074 13.845 O004573 University of Florida 47.075 4.333 00045874 University of Florida 47.075 4.363 00058735 University of Florida 47.075 4.363 00058740 University of Florida 47.075 8.063 00058741 University of Florida 47.075 8.026 00063781 University of Florida 47.075 8.03				
MCB. 0701984 University of South Florida 47.074 93.603 MCB-0447294 University of South Florida 47.074 65.337 MCB-043713 University of South Florida 47.074 65.337 MCB-043713 University of South Florida 47.074 85.232 MCB-0729916 Florida Atlantic University 47.074 99.807 MCB-043713 University of Florida 47.074 124.467 OCE-0748066 Florida International University 47.074 122.401 S-0020207 Florida International University 47.074 31.860 V535316 University of Florida 47.075 156 00049573 University of Florida 47.075 16.60,334 00055352 University of Florida 47.075 8.026 00057739 University of Florida 47.075 8.026 00058383 University of Florida 47.075 8.026 0005739 University of Florida 47.075 8.026 00058383 University of Florida 47.075 8.026 <td></td> <td></td> <td></td> <td></td>				
MCB-0e447294 University of South Florida 47.074 65.337 MCB-0e43713 University of South Florida 47.074 15.286 MCB-029916 Florida Atlanic University 47.074 15.286 MCB-029916 University of South Florida 47.074 133.845 CCE-0745606 Florida International University 47.074 122.401 S-00207 Florida International University 47.074 122.401 S-00207 Florida International University 47.074 13.865 V553516 University of Florida 47.074 18.793 00045973 University of Florida 47.075 4.363 00055740 University of Florida 47.075 4.363 00057739 University of Florida 47.075 8.063 0005838 University of Florida 47.075 8.0626 00065830 University of Florida 47.075 8.026 000657740 University of Florida 47.075 8.026 00065781 University of Florida 47.075 14.662				
MCB-0643713 University of South Florida 47.074 15.286 MCB-0729916 Florida Allantic University 47.074 15.286 MCB-039014 University of South Florida 47.074 133.845 OCE-0746506 Florida International University 47.074 122.401 COE-0746164 Florida International University 47.074 122.401 S-000207 Florida State University 47.074 13.860 VS53516 University of Florida 47.074 13.860 VS53516 University of Florida 47.075 15.68 00056532 University of Florida 47.075 60.034 00055352 University of Florida 47.075 78.688 00055363 University of Florida 47.075 78.688 000057740 University of Florida 47.075 78.688 00055745 University of Florida 47.075 78.688 00055740 University of Florida 47.075 8.026 00063781 University of Florida 47.075 14.652 <tr< td=""><td></td><td>•</td><td></td><td></td></tr<>		•		
MCB-0729916 Florida Atlantic University of South Florida 47.074 15.286 MCB-0939014 University of South Florida 47.074 13.845 VCB-0745006 Florida International University 47.074 124.467 OCE-0745164 Florida International University 47.074 124.467 OCE-0745164 Florida International University 47.074 128.225 S0182425 University of Florida 47.074 13.860 V553516 University of Florida 47.075 4.363 00045673 University of Florida 47.075 4.363 00056243 University of Florida 47.075 78.688 00057740 University of Florida 47.075 78.688 00056383 University of Florida 47.075 78.688 00063584 University of Florida 47.075 78.688 00065841 University of Florida 47.075 79.169 00065827 University of Florida 47.075 14.652 000665841 University of Florida 47.075 14.652 </td <td></td> <td>•</td> <td></td> <td></td>		•		
MCB.0939014 University of Florida 47.074 99.807 NYBG-001 University of Florida 47.074 133.845 OCE-0746506 Florida International University 47.074 124.467 OCE-0746164 Florida International University 47.074 124.401 S-00207 Florida State University 47.074 31.860 S0182425 University of Florida 47.075 31.860 V553516 University of Florida 47.075 4.363 00056243 University of Florida 47.075 4.363 00055739 University of Florida 47.075 6.034 00055740 University of Florida 47.075 8.026 00055739 University of Florida 47.075 8.026 00056381 University of Florida 47.075 8.026 00063716 University of Florida 47.075 30.904 00065716 University of Florida 47.075 30.904 00065716 University of Florida 47.075 1.285 00069176		•		
NYB6-001 University of Florida 47.074 13.845 OCE-0745606 Florida International University 47.074 122,401 S-00207 Florida International University 47.074 32,125 S0182425 University of Florida 47.074 31,860 S0182425 University of Florida 47.075 156 00055352 University of Florida 47.075 60.034 00055739 University of Florida 47.075 60.034 00057740 University of Florida 47.075 56 00058543 University of Florida 47.075 56 00057740 University of Florida 47.075 56 00058543 University of Florida 47.075 8.026 00063781 University of Florida 47.075 30.904 00065827 University of Florida 47.075 17.669 00068143 University of Florida 47.075 12.85 00068984 University of Florida 47.075 12.85 000697493 Universit				
OCE-0745606 Florida International University 47.074 124.467 OCE-0746164 Florida International University 47.074 122,401 S-000207 Florida State University 47.074 32,125 S0182425 University of Florida 47.074 31,860 V535316 University of Florida 47.075 156 00069573 University of Florida 47.075 60.034 00055730 University of Florida 47.075 56 00057739 University of Florida 47.075 56 00063283 University of Florida 47.075 56 00063781 University of Florida 47.075 8.026 00063781 University of Florida 47.075 8.026 00063781 University of Florida 47.075 30.904 00065716 University of Florida 47.075 17.669 00066827 University of Florida 47.075 12.85 00069740 University of Florida 47.075 12.85 000698413 Uni		•		
OCE-0746164 Florida International University 47.074 122,401 S-000207 Florida State University 47.074 33,1800 Y553516 University of Florida 47.074 18,793 0049573 University of Florida 47.075 4,363 00055243 University of Florida 47.075 60,034 00057740 University of Florida 47.075 17.063 000658548 University of Florida 47.075 17.063 00065716 University of Florida 47.075 8.026 00065716 University of Florida 47.075 8.026 00065716 University of Florida 47.075 17.669 00065827 University of Florida 47.075 14.652 00069176 University of Florida 47.075 14.652 000692413 University of Florida 47.075 14.652 00069176 University of Florida 47.075 14.652 00069584 University of Florida 47.075 14.652 000694743				
S-000207 Florida State University S0182425 47.074 32,125 S0182425 University of Florida 47.074 31,860 V\$53516 University of Florida 47.075 156 00049573 University of Florida 47.075 156 00056243 University of Florida 47.075 60,034 000567739 University of Florida 47.075 76,868 00058543 University of Florida 47.075 17,063 00058548 University of Florida 47.075 8.026 00063716 University of Florida 47.075 8.026 00063781 University of Florida 47.075 8.026 00063716 University of Florida 47.075 8.026 00065716 University of Florida 47.075 17,669 00066743 University of Florida 47.075 12,85 00069716 University of Florida 47.075 12,85 00069844 University of Florida 47.075 12,85 000699176 University of Flo				
S0182425 University of Florida 47.074 31,860 Y553516 University of Florida 47.074 18,793 00049573 University of Florida 47.075 156 00055352 University of Florida 47.075 60,034 00057739 University of Florida 47.075 78,688 00057740 University of Florida 47.075 17,063 000638548 University of Florida 47.075 8.026 00063781 University of Florida 47.075 8.026 00065824 University of Florida 47.075 8.026 00063781 University of Florida 47.075 30,904 00065827 University of Florida 47.075 17,669 00067493 University of Florida 47.075 14,652 00069474 University of Florida 47.075 12,85 00069474 University of Florida 47.075 12,85 00069474 University of Florida 47.075 12,85 00069474 University of Florida	OCE-0746164	Florida International University	47.074	122,401
Y553516 University of Florida 47.074 18,793 0049573 University of Florida 47.075 156 0005552 University of Florida 47.075 60.034 00057739 University of Florida 47.075 78,688 0005740 University of Florida 47.075 78,688 0005843 University of Florida 47.075 8,026 0006383 University of Florida 47.075 8,026 00063716 University of Florida 47.075 8,026 00063716 University of Florida 47.075 8,026 0006527 University of Florida 47.075 8,026 0006527 University of Florida 47.075 14,652 00065443 University of Florida 47.075 14,652 0006547 University of Florida 47.075 12,85 00069474 University of Florida 47.075 12,85 0006984 University of Florida 47.075 14,852 000729 University of Florida	S-000207	Florida State University	47.074	32,125
00049573 University of Florida 47.075 156 00055352 University of Florida 47.075 60,034 00057730 University of Florida 47.075 78,688 00057740 University of Florida 47.075 78,688 00058243 University of Florida 47.075 78,688 00057740 University of Florida 47.075 56 00063863 University of Florida 47.075 8,026 00063710 University of Florida 47.075 8,026 00063711 University of Florida 47.075 8,026 00063716 University of Florida 47.075 30,904 00065176 University of Florida 47.075 17,669 00069176 University of Florida 47.075 12,85 00069176 University of Florida 47.075 12,85 00069473 University of Florida 47.075 12,85 00069474 University of Florida 47.075 12,85 00070529 University of Florida	S0182425	University of Florida	47.074	31,860
00055352 University of Florida 47.075 4,363 00056243 University of Florida 47.075 60,034 00057739 University of Florida 47.075 78,688 00057740 University of Florida 47.075 17,063 000638848 University of Florida 47.075 8,026 00063781 University of Florida 47.075 8,026 00065716 University of Florida 47.075 8,026 00063941 University of Florida 47.075 30,904 00065716 University of Florida 47.075 17,669 00067493 University of Florida 47.075 14,652 00069176 University of Florida 47.075 1,285 00069413 University of Florida 47.075 1,834 00069584 University of Florida 47.075 17,851 00070529 University of Florida 47.075 17,851 0007228 University of Florida 47.075 17,851 0007228 University of Florida <td>Y553516</td> <td>University of Florida</td> <td>47.074</td> <td>18,793</td>	Y553516	University of Florida	47.074	18,793
00056243 University of Florida 47.075 60,034 00057739 University of Florida 47.075 78,688 00058740 University of Florida 47.075 17,063 00058548 University of Florida 47.075 86 00063710 University of Florida 47.075 8.026 00063781 University of Florida 47.075 8.035 00065827 University of Florida 47.075 79,169 00067493 University of Florida 47.075 17,669 00069176 University of Florida 47.075 14,652 00069176 University of Florida 47.075 1,285 00069176 University of Florida 47.075 1,285 00069474 University of Florida 47.075 1,285 00069474 University of Florida 47.075 97,483 0007022 University of Florida 47.075 3,366 0007228 University of Florida 47.075 3,366 0007228 University of Florida	00049573	University of Florida	47.075	156
00057739 University of Florida 47.075 78,688 00057740 University of Florida 47.075 17,063 00058548 University of Florida 47.075 56 00063781 University of Florida 47.075 8,026 00063781 University of Florida 47.075 835 00063781 University of Florida 47.075 30,904 00065827 University of Florida 47.075 17,669 00067493 University of Florida 47.075 14,652 00069176 University of Florida 47.075 1,285 00069176 University of Florida 47.075 1,285 00069176 University of Florida 47.075 1,285 00069176 University of Florida 47.075 209 00069176 University of Florida 47.075 1,285 00069176 University of Florida 47.075 1,834 00069584 University of Florida 47.075 1,814 00007229 University of Florida	00055352	University of Florida	47.075	4,363
00057740 University of Florida 47.075 17,063 00058548 University of Florida 47.075 56 00063583 University of Florida 47.075 8,026 00063781 University of Florida 47.075 835 00063941 University of Florida 47.075 30,904 00065716 University of Florida 47.075 17,669 00065827 University of Florida 47.075 17,669 00065413 University of Florida 47.075 12,285 00069413 University of Florida 47.075 12,285 00069584 University of Florida 47.075 61,834 00069584 University of Florida 47.075 65,551 0007017 University of Florida 47.075 366 00072228 University of Florida 47.075 3,396 00072573 University of Florida 47.075 3,396 00072851 University of Florida 47.075 6,228 00073028 University of Florida	00056243	University of Florida	47.075	60,034
00058548 University of Florida 47.075 56 00063583 University of Florida 47.075 8,026 00063781 University of Florida 47.075 30,904 00063941 University of Florida 47.075 30,904 00065827 University of Florida 47.075 79,169 00065827 University of Florida 47.075 17,669 00067493 University of Florida 47.075 1,285 00069413 University of Florida 47.075 1,285 00069584 University of Florida 47.075 61,834 00069584 University of Florida 47.075 56,551 00070529 University of Florida 47.075 97,483 0007228 University of Florida 47.075 3,366 00072516 University of Florida 47.075 3,366 00072851 University of Florida 47.075 3,366 00073028 University of Florida 47.075 3,267 00073028 University of Florida	00057739	University of Florida	47.075	78,688
00063583 University of Florida 47.075 8,026 00063781 University of Florida 47.075 835 00063941 University of Florida 47.075 30,904 00065716 University of Florida 47.075 79,169 00065827 University of Florida 47.075 17,669 00065493 University of Florida 47.075 14,652 00069176 University of Florida 47.075 12,85 00069413 University of Florida 47.075 61,834 00069584 University of Florida 47.075 97,483 00070529 University of Florida 47.075 97,483 0007228 University of Florida 47.075 3,366 00072573 University of Florida 47.075 3,396 00072851 University of Florida 47.075 3,396 00072851 University of Florida 47.075 3,396 00072851 University of Florida 47.075 3,267 0007508 University of Florida	00057740	University of Florida	47.075	17,063
00063781 University of Florida 47.075 835 00063941 University of Florida 47.075 30,904 00065716 University of Florida 47.075 79,169 00065827 University of Florida 47.075 17,669 00067493 University of Florida 47.075 14,652 00069176 University of Florida 47.075 1,285 00069413 University of Florida 47.075 61,834 00069584 University of Florida 47.075 61,834 00069584 University of Florida 47.075 97,483 0007029 University of Florida 47.075 17,851 0007228 University of Florida 47.075 17,851 00072573 University of Florida 47.075 3,396 00072851 University of Florida 47.075 3,396 00072851 University of Florida 47.075 3,396 00072851 University of Florida 47.075 3,396 0007280 University of Florida	00058548	University of Florida	47.075	56
00063941 University of Florida 47.075 30,904 00065716 University of Florida 47.075 79,169 00065827 University of Florida 47.075 17,669 00067493 University of Florida 47.075 14,652 00069176 University of Florida 47.075 1,285 00069413 University of Florida 47.075 209 00069584 University of Florida 47.075 61,834 00069584 University of Florida 47.075 56,551 00070017 University of Florida 47.075 17,851 00070529 University of Florida 47.075 17,851 00072516 University of Florida 47.075 3,396 00072573 University of Florida 47.075 3,396 0007281 University of Florida 47.075 3,396 0007281 University of Florida 47.075 6,228 00073028 University of Florida 47.075 12,017 0007508 University of Florida	00063583	University of Florida	47.075	8,026
00065716 University of Florida 47.075 79,169 00065827 University of Florida 47.075 17,669 00067493 University of Florida 47.075 14,652 00069176 University of Florida 47.075 12,85 00069413 University of Florida 47.075 209 00069474 University of Florida 47.075 61,834 00069584 University of Florida 47.075 56,551 00070017 University of Florida 47.075 97,483 00072228 University of Florida 47.075 366 00072573 University of Florida 47.075 3,396 00072851 University of Florida 47.075 6,228 00073028 University of Florida 47.075 3,396 00072851 University of Florida 47.075 78,267 00073028 University of Florida 47.075 12,017 00075060 University of Florida 47.075 2,305	00063781	University of Florida	47.075	835
00065827 University of Florida 47.075 17.669 00067493 University of Florida 47.075 14.652 00069176 University of Florida 47.075 1.285 00069413 University of Florida 47.075 1.285 00069474 University of Florida 47.075 209 0069474 University of Florida 47.075 61.834 00069584 University of Florida 47.075 56.551 00070529 University of Florida 47.075 17.851 000722516 University of Florida 47.075 3.396 00072851 University of Florida 47.075 3.396 00072851 University of Florida 47.075 78.267 00073028 University of Florida 47.075 78.267 00073028 University of Florida 47.075 78.267 00075060 University of Florida 47.075 2.305	00063941	University of Florida	47.075	30,904
00067493 University of Florida 47.075 14,652 00069176 University of Florida 47.075 1,285 00069413 University of Florida 47.075 209 00069474 University of Florida 47.075 61,834 00069584 University of Florida 47.075 56,551 00070017 University of Florida 47.075 97,483 0007228 University of Florida 47.075 14,851 00073028 University of Florida 47.075 17,851 00072573 University of Florida 47.075 1,417 00073028 University of Florida 47.075 3,396 00073028 University of Florida 47.075 6,228 00073028 University of Florida 47.075 78,267 0007449 University of Florida 47.075 12,017 00075008 University of Florida 47.075 2,305 00075060 University of Florida 47.075 2,305	00065716	University of Florida	47.075	79,169
00069176 University of Florida 47.075 1,285 00069413 University of Florida 47.075 209 00069474 University of Florida 47.075 61,834 00069584 University of Florida 47.075 56,551 00070017 University of Florida 47.075 97,483 0007228 University of Florida 47.075 17,851 00072276 University of Florida 47.075 366 00072516 University of Florida 47.075 3,396 00073028 University of Florida 47.075 6,228 00073028 University of Florida 47.075 6,228 00073028 University of Florida 47.075 78,267 00073028 University of Florida 47.075 12,017 00075060 University of Florida 47.075 2,305	00065827	University of Florida	47.075	17,669
00069413 University of Florida 47.075 209 00069474 University of Florida 47.075 61,834 00069584 University of Florida 47.075 56,551 00070017 University of Florida 47.075 97,483 00070529 University of Florida 47.075 17,851 00072286 University of Florida 47.075 366 00072573 University of Florida 47.075 3,396 00072851 University of Florida 47.075 6,228 00073028 University of Florida 47.075 78,267 00074449 University of Florida 47.075 12,017 00075060 University of Florida 47.075 2,305	00067493	University of Florida	47.075	14,652
00069474 University of Florida 47.075 61,834 00069584 University of Florida 47.075 56,551 00070017 University of Florida 47.075 97,483 00070529 University of Florida 47.075 17,851 00072216 University of Florida 47.075 366 00072573 University of Florida 47.075 3,396 00072851 University of Florida 47.075 6,228 00073028 University of Florida 47.075 6,228 0007449 University of Florida 47.075 12,017 00075008 University of Florida 47.075 12,017 00075060 University of Florida 47.075 2,305	00069176	University of Florida	47.075	1,285
00069584 University of Florida 47.075 56,551 00070017 University of Florida 47.075 97,483 00070529 University of Florida 47.075 17,851 00072228 University of Florida 47.075 366 00072516 University of Florida 47.075 1,417 00072573 University of Florida 47.075 3,396 00072851 University of Florida 47.075 6,228 00073028 University of Florida 47.075 78,267 00074449 University of Florida 47.075 12,017 00075008 University of Florida 47.075 2,305 00075060 University of Florida 47.075 2,305	00069413	University of Florida	47.075	209
00070017 University of Florida 47.075 97.483 00070529 University of Florida 47.075 17.851 00072228 University of Florida 47.075 366 00072516 University of Florida 47.075 1,417 00072573 University of Florida 47.075 3,396 00072851 University of Florida 47.075 6,228 00073028 University of Florida 47.075 78,267 00075008 University of Florida 47.075 12,017 00075060 University of Florida 47.075 2,305	00069474	University of Florida	47.075	61,834
00070529 University of Florida 47.075 17,851 00072228 University of Florida 47.075 366 00072516 University of Florida 47.075 1,417 00072573 University of Florida 47.075 3,396 00072851 University of Florida 47.075 6,228 00073028 University of Florida 47.075 78,267 00074449 University of Florida 47.075 12,017 00075008 University of Florida 47.075 2,305 00075060 University of Florida 47.075 2,305	00069584	University of Florida	47.075	56,551
00072228 University of Florida 47.075 366 00072516 University of Florida 47.075 1,417 00072573 University of Florida 47.075 3,396 00072851 University of Florida 47.075 6,228 00073028 University of Florida 47.075 78,267 00074449 University of Florida 47.075 12,017 00075008 University of Florida 47.075 2,305 00075060 University of Florida 47.075 74,259	00070017	University of Florida	47.075	97,483
00072516University of Florida47.0751.41700072573University of Florida47.0753.39600072851University of Florida47.0756.22800073028University of Florida47.07578.26700074449University of Florida47.07512.01700075008University of Florida47.0752.30500075060University of Florida47.07574.259	00070529	University of Florida	47.075	17,851
00072573University of Florida47.0753,39600072851University of Florida47.0756,22800073028University of Florida47.07578,26700074449University of Florida47.07512,01700075008University of Florida47.0752,30500075060University of Florida47.07574,259	00072228	University of Florida	47.075	366
00072851 University of Florida 47.075 6,228 00073028 University of Florida 47.075 78,267 00074449 University of Florida 47.075 12,017 00075008 University of Florida 47.075 2,305 00075060 University of Florida 47.075 74,259	00072516	University of Florida	47.075	1,417
00072851 University of Florida 47.075 6,228 00073028 University of Florida 47.075 78,267 00074449 University of Florida 47.075 12,017 00075008 University of Florida 47.075 2,305 00075060 University of Florida 47.075 74,259	00072573	University of Florida	47.075	3,396
00073028 University of Florida 47.075 78,267 00074449 University of Florida 47.075 12,017 00075008 University of Florida 47.075 2,305 00075060 University of Florida 47.075 74,259	00072851	University of Florida	47.075	6,228
00075008 University of Florida 47.075 2,305 00075060 University of Florida 47.075 74,259	00073028	University of Florida	47.075	78,267
00075008 University of Florida 47.075 2,305 00075060 University of Florida 47.075 74,259	00074449	University of Florida	47.075	12,017
00075060 University of Florida 47.075 74,259				
•				

FEDERAL AWARDING AGENCY / AWARD NUMBER	ADMINISTERING AGENCY	CFDA NUMBER	2009-2010 EXPENDITURES
00076151	University of Florida	47.075	9,653
00076239	University of Florida	47.075	30,485
00078643	University of Florida	47.075	1,053
00078649	University of Florida	47.075	3,939
00078913	University of Florida	47.075	10,078
00079448	University of Florida	47.075	2,128
00081155	University of Florida	47.075	45,607
00082048	University of Florida	47.075	11,291
00083516	University of Florida	47.075	24,305
00087851	University of Florida	47.075	1,151
00088509	University of Florida	47.075	266
0519459	Florida State University	47.075	55,821
0544598	Florida State University	47.075	57,145
0624110	Florida State University	47.075	45,953
0649374	Florida State University	47.075	54,964
0649394	Florida State University	47.075	9,686
0720055	Florida State University	47.075	
			23,099
0720993	Florida State University	47.075	72,431
0724686	Florida State University	47.075	121,220
0755628	Florida State University	47.075	7,308
0802589	Florida State University	47.075	1,070
0810096	Florida State University	47.075	77,912
0818583	Florida State University	47.075	124,688
0825623	Florida State University	47.075	1,734
0842620	Florida State University	47.075	91,579
0918197	Florida State University	47.075	12,265
0921154	Florida State University	47.075	28,582
0921617	Florida State University	47.075	322
0927850	Florida State University	47.075	5,198
0943427	Florida State University	47.075	40,561
0962088	Florida State University	47.075	6,932
0962191	Florida State University	47.075	2,998
1005294	Florida State University	47.075	4,374
1007609	Florida State University	47.075	1,795
915602	University of Central Florida	47.075	19,892
BCS 0414657	Florida Atlantic University	47.075	8,971
BCS0527545	University of Central Florida	47.075	536
BCS0639037	University of Central Florida	47.075	16,002
BCS-0719683	Florida Atlantic University	47.075	117,834
BCS-0751264	University of South Florida	47.075	52,208
BCS-0751888	Florida Atlantic University	47.075	94,310
BCS0753017		47.075	77,944
	University of South Florida	47.075	
BCS-0826897	Florida Atlantic University		208,600
BCS-0903025	Florida International University	47.075	2,139
BCS-0905020	University of South Florida	47.075	28,972
BCS-0922728	Florida International University	47.075	7,651
BCS-0923745	Florida Atlantic University	47.075	41,938
BCS-0924414	Florida Atlantic University	47.075	33,396
BCS-0948988	Florida International University	47.075	19,162
BCS-1007842	University of South Florida	47.075	8,547
SES0527675	University of Central Florida	47.075	282,476
SES-0752644	University of South Florida	47.075	53,217
SES-0826950	Florida International University	47.075	93,675
00051078	University of Florida	47.076	2,137
00054616	University of Florida	47.076	295,162
00055504	University of Florida	47.076	53,275
00057898	University of Florida	47.076	78,729
00057901	University of Florida	47.076	343,099
00061231	University of Florida	47.076	46,345
00064371	University of Florida	47.076	275,790
00064893	University of Florida	47.076	7,689
00067056	University of Florida	47.076	4,721
00069718	University of Florida	47.076	176,026
00070000	University of Florida	47.076	119,518
00070924	University of Florida	47.076	99
00071500	University of Florida	47.076	1,702
00072754	University of Florida	47.076	9,460
00072842	University of Florida	47.076	3,851
00076700	University of Florida	47.076	410,681

FEDERAL AWARDING AGENCY / AWARD NUMBER	ADMINISTERING AGENCY	CFDA NUMBER	2009-2010 EXPENDITURES
00076701	University of Florida	47.076	40,850
00076702	University of Florida	47.076	23,628
00076741	University of Florida	47.076	183,809
00077472	University of Florida	47.076	113,713
00077473	University of Florida	47.076	21,978
00077987	University of Florida	47.076	4,500
00078059	University of Florida	47.076	37,174
00080687	University of Florida	47.076	25,863
00083123	University of Florida	47.076	21,425
00086011	University of Florida	47.076	128
00086043	University of Florida	47.076	19,940
00086773	University of Florida	47.076	6,267
00086776	University of Florida	47.076	4,575
00087929	University of Florida	47.076	2,000
001391; C-2543	University of Central Florida	47.076	13,122
0451143	Florida State University	47.076	5,047
0553769	Florida State University	47.076	376,837
0634013	Florida State University	47.076	66,785
0635592	Florida State University	47.076	39,120
0636771	Florida A & M University	47.076	14,216
068834	Florida State University	47.076	64,881
0836566	University of South Florida	47.076	57,376
0836863	University of South Florida	47.076	40,534
0930164	Florida State University	47.076	27,262
0946444	Florida State University	47.076	6,342
0952090	Florida State University	47.076	70,890
29821P	University of South Florida	47.076	69,202
3421530 056 62112	Florida Atlantic University	47.076	751
34-21530-038-62112	Florida Atlantic University	47.076	13,481
378-40612-3	University of South Florida	47.076	15,024
410125418	University of Central Florida	47.076	55,580
420-21-84C	University of South Florida	47.076	23,875
5-24185	University of South Florida	47.076	7,035
638977	University of Central Florida	47.076	680,071
717680	University of Central Florida	47.076	69,836
801161	University of Central Florida	47.076	92
837320	University of Central Florida	47.076	86,446
837364	University of Central Florida	47.076	73,145
840297	University of Central Florida	47.076	282,441
963146	University of Central Florida	47.076	1,659
C-2342	Florida International University	47.076	17,074
C-2750	Florida State University	47.076	14,162
DGE0114418	University of Central Florida	47.076	214,519
DGE0440557	University of Central Florida	47.076	39,478
DGE0545467	University of Central Florida	47.076	37,922
DGE-0548475	Florida International University	47.076	40,177
DRL 0959026	Florida International University	47.076	1,931
DRL0737683	University of Central Florida	47.076	362,232
DRL-0833628	Florida A & M University	47.076	56,780
DRL-0940839	University of South Florida	47.076	23,165
DUE- 0632894	Florida Atlantic University	47.076	37,947
DUE-0402215	University of South Florida	47.076	2,100
DUE-0410696	University of South Florida	47.076	77
DUE-0412342 AMEND #8	Florida Atlantic University	47.076	42,731
DUE-0412342 AMEND#8	Florida Atlantic University	47.076	131,200
DUE-0422298	Florida International University	47.076	1,283
DUE0434130	University of Central Florida	47.076	26,721
DUE-0442629	University of South Florida	47.076	59,179
DUE0525429	University of Central Florida	47.076	377,234
DUE-0618758	University of South Florida	47.076	62,079
DUE-0630649	Florida International University	47.076	117,390
DUE-0633077	University of South Florida	47.076	13,216
DUE0633157	University of Central Florida	47.076	30,788
DUE-0633194	University of South Florida	47.076	43,985
DUE-0716317	University of South Florida	47.076	58,315
DUE-0717158	University of South Florida	47.076	17,207
DUE-0717392	University of South Florida	47.076	27,632
DUE-0717624	University of South Florida	47.076	98,916
DUE0731645	University of Central Florida	47.076	1,468

FEDERAL AWARDING AGENCY / AWARD NUMBER	ADMINISTERING AGENCY	CFDA NUMBER	2009-2010 EXPENDITURES
DUE-0736833	Florida International University	47.076	37,934
DUE-0736950	University of South Florida	47.076	40,812
DUE-0736971	University of South Florida	47.076	36,781
DUE-0737021	University of South Florida	47.076	29,186
DUE-0756847	University of South Florida	47.076	314,841
DUE-0802436	University of South Florida	47.076	20,898
DUE-0802551	University of South Florida	47.076	58,714
DUE0806931	University of Central Florida	47.076	67,643
DUE-0833300	Florida International University	47.076	62,314
DUE-0836891	University of South Florida	47.076	9,636
DUE0837332 DUE0840661	University of Central Florida University of Central Florida	47.076 47.076	16,051 75,160
DUE-0842177	University of South Florida	47.076	58,179
DUE0959300	University of Central Florida	47.076	7,081
DUE-1004410	University of South Florida	47.076	35,727
EHR-0412342	Florida Atlantic University	47.076	35,507
EHR-0412342 AMEND # 2	Florida Atlantic University	47.076	398,578
EHR-0412342- AMENDMENT 3	Florida Atlantic University	47.076	95,403
FAMU Project #001391	Florida International University	47.076	19,706
GP29251	Florida Atlantic University	47.076	41,768
HRD-0217675	Florida A & M University	47.076	42,042
HRD-0420541	Florida A & M University	47.076	4,205
HRD0506110	Florida A & M University	47.076	378,600
HRD-0531523	Florida A & M University	47.076	137,142
HRD-0630370	Florida A & M University	47.076	1,160,566
HRD-0703510	Florida A & M University	47.076	467,754
HRD-0734232	University of South Florida	47.076	11,728
HRD-0833093	Florida International University Florida International University	47.076	905,986
HRD-0930187 HRD-0932137	Florida A & M University	47.076 47.076	5,058 107,275
REC-0228352	Florida Atlantic University	47.076	32,515
REC-0228353	Florida Atlantic University	47.076	212,180
REC0447676	University of Central Florida	47.076	108,528
Sub Award Agreement 12052006	University of Central Florida	47.076	20,390
Subcontract 02192010	University of Central Florida	47.076	11,454
UF05067	Florida International University	47.076	99,781
USF-NSFBretz-02	University of South Florida	47.076	11,792
Y503196	University of South Florida	47.076	36,444
00065234	University of Florida	47.078	56,552
00068510	University of Florida	47.078	90,903
00076078	University of Florida	47.078	24,504
00076347	University of Florida	47.078	127,998
0338192	Florida State University	47.078	609
0804017	Florida State University	47.078	46,569
0902835 0922651	Florida State University Florida State University	47.078 47.078	118,302 172,968
25-0550-0001-003	Florida State University	47.078	17,215
25-0550-0001-130	University of South Florida	47.078	2,330
25-0550-0001-150	University of South Florida	47.078	44,543
53702A P1529 7804 211	Florida International University	47.078	30,511
ANT-0741348	University of South Florida	47.078	136,687
ARC-0632277	Florida International University	47.078	178,301
ARC-0806983	Florida International University	47.078	34,870
CHE0809821	University of Central Florida	47.078	28,055
OPP-0425103	Florida Atlantic University	47.078	392
00067176	University of Florida	47.079	58,151
00067177	University of Florida	47.079	7,270
00069704	University of Florida	47.079	35,424
00069844	University of Florida	47.079	5,277
00071237	University of Florida	47.079	15,055
00073537	University of Florida	47.079	13,318
00074026	University of Florida	47.079	44,309
00084585	University of Florida	47.079	5,036
0710744 OISE0652048	Florida State University University of Central Florida	47.079 47.079	10,223 25,648
OISE0052048 OISE-0730065	Florida International University	47.079	25,648 353,590
OISE-0730065 OISE0738666	University of Central Florida	47.079	353,590 12,527
OISE-0742675	Florida International University	47.079	43
OISE-0742073 OISE-0827154	University of Central Florida	47.079	19,131
	entrolony of contract forda		10,101

-

FEDERAL AWARDING AGENCY / AWARD NUMBER	ADMINISTERING AGENCY	CFDA NUMBER	2009-2010 EXPENDITURES
OISE0827863	University of Central Florida	47.079	36,531
OISE-0832772	University of Central Florida	47.079	6,511
OISE-0906083	Florida International University	47.079	6,923
OISE-0966429	University of Central Florida	47.079	11,859
R39864	University of Florida	47.079	33,874
RUC1-2941-MO-09	Florida State University	47.079	1,515
UKB22923KV07	University of Central Florida	47.079	8,282
WSU07078	University of Florida	47.079	122,077
00066318	University of Florida	47.080	159,615
00080676	University of Florida	47.080	3,897
0963053	Florida International University	47.080	108,473
EAR-0910696	University of South Florida	47.080	81,783
IOS-092-475	University of South Florida	47.080	61,728
IUB-4812439-UF	University of Florida	47.080	41,768
OCI-0441095	Florida International University	47.080	15,000
OCI-0749204	Florida Atlantic University	47.080	89,860
UFA08-397	University of Florida	47.080	33,774
00075605	University of Florida	47.082	76,887
00075810	University of Florida	47.082	17,458
00075870	University of Florida	47.082	36,440
00076848	University of Florida	47.082	232,767
00077053	University of Florida	47.082	54,443
00078023	University of Florida	47.082	46,097
00078024	University of Florida	47.082	39,331
00078187	University of Florida	47.082	129,705
00078427	University of Florida	47.082	55,688
00078543	University of Florida	47.082	83,656
00078644	University of Florida	47.082	59,080
00079686	University of Florida	47.082	26,838
00079715	University of Florida	47.082	39,085
00079852	University of Florida	47.082	49,649
		47.082	
00081984	University of Florida		31,826
00081985	University of Florida	47.082	8,052
00082030	University of Florida	47.082	35,850
00082072	University of Florida	47.082	102,958
00082125	University of Florida	47.082	38,073
00082139	University of Florida	47.082	34,136
00082219	University of Florida	47.082	55,029
00082222	University of Florida	47.082	15,713
00082442	University of Florida	47.082	29,364
00082504	University of Florida	47.082	50,202
00082676	University of Florida	47.082	44,832
00082695	University of Florida	47.082	73,532
00082755	University of Florida	47.082	11,917
00082802	University of Florida	47.082	68,962
00082804	University of Florida	47.082	222,529
00082882	University of Florida	47.082	27,851
00082885	University of Florida	47.082	13,445
00082886	University of Florida	47.082	47,578
00082887	University of Florida	47.082	5,897
00082961	University of Florida	47.082	12,859
00083011	University of Florida	47.082	574,064
00083012	University of Florida	47.082	135,846
00083157	University of Florida	47.082	143,015
00083162	University of Florida	47.082	249
00083297	University of Florida	47.082	67,167
00083595	University of Florida	47.082	6,625
00083763	University of Florida	47.082	17,735
00083824	University of Florida	47.082	50,893
00083909	University of Florida	47.082	40,750
00084267	University of Florida	47.082	50,239
00085627	University of Florida	47.082	21,754
0654118	Florida State University	47.082	785,066
0838901	Florida State University	47.082	484,524
0843334	Florida State University	47.082	48,875
0849861	Florida State University	47.082	98,132
0850749	Florida State University	47.082	152,916
0851084	Florida State University	47.082	53,890
0851313	Florida State University	47.082	204,431

FEDERAL AWARDING AGENCY / AWARD NUMBER	ADMINISTERING AGENCY	CFDA NUMBER	2009-2010 EXPENDITURES
0903579	Florida State University	47.082	67,082
0908625	Florida State University	47.082	89,037
0911074	Florida State University	47.082	11,062
0911109	Florida State University	47.082	142,128
0917664	Florida State University	47.082	21,854
0918362	Florida State University	47.082	186,217
0919983	Florida State University	47.082	124,595
0920821	Florida State University	47.082	107,336
0921369	Florida State University	47.082	25,385
0921397	Florida State University	47.082	136,442
0921436	Florida State University	47.082	18,221
0921538	Florida State University	47.082	9,355
0923070	Florida State University	47.082	16,062
0924772	Florida State University	47.082	43,334
0928279	Florida State University	47.082	43,238
0929919	Florida State University	47.082	2,694
0932481	Florida State University	47.082	128,484
0942855	Florida State University	47.082	77,864
10-1726	Florida State University	47.082	3,726
1766	Florida International University	47.082	24,289
53-000366	University of South Florida	47.082	24,097
59-001582	University of South Florida	47.082	19,705
681799Z	University of South Florida	47.082	22,123
845159	University of Central Florida	47.082	29,235
855322	University of Central Florida	47.082	9,251
906562 943208	University of Central Florida	47.082 47.082	31,612
ANT-0838776	University of Central Florida University of South Florida	47.082	41,052 170,992
ANT-0838988	University of South Florida	47.082	52,406
ARC - 0856710	Florida International University	47.082	199,203
ATM-0847332	Florida International University	47.082	6,559
BCS-0948986	University of South Florida	47.082	40,541
CBET 0930170	University of Central Florida	47.082	28,047
CBET-0846510	University of South Florida	47.082	29,695
CBET-0853746	Florida International University	47.082	37,988
CBET-0923030	Florida Gulf Coast University	47.082	332,572
CHE-0840431	University of Central Florida	47.082	494,200
CHE-0840547	University of South Florida	47.082	139,743
CMMI-0928740	Florida International University	47.082	17,002
CNS 0917082	University of Central Florida	47.082	69,252
DEB-0842196	Florida International University	47.082	55,132
DMR-0958349	University of North Florida	47.082	47,769
DMS0905799	University of Central Florida	47.082	58,397
EAR-0911366	University of South Florida	47.082	34,919
ECCS 0846672	University of Central Florida	47.082	39,998
ECCS-0901178	University of South Florida	47.082	61,713
ECCS-0925929	University of South Florida	47.082	44,063
IIS 0905387	University of Central Florida	47.082	50,160
MCB0920380	University of Central Florida	47.082	151,254
Nanoptics2009	University of Florida	47.082	44,600
OCE-0903017	University of South Florida	47.082	34,875
OCE-0927108	University of South Florida	47.082	45,368
OCE-0928784	Florida A & M University	47.082	21,874
OCE-0959339	Florida Gulf Coast University	47.082	2,564
OISE-0934078	Florida International University	47.082	18,853
PHY-0855315 SES-0921681	Florida Atlantic University Florida International University	47.082 47.082	23,295 13,823
WiOptix2009	University of Florida	47.082	25,784
Z10-75547	University of South Florida	47.082	9,075
ZA10029-135112	New College of Florida	47.082	53,116
00031639	University of Florida	47.UNK	152,578
00048272	University of Florida	47.UNK	54,520
00051425	University of Florida	47.UNK	130
00066582	University of Florida	47.UNK	41
00074643	University of Florida	47.UNK	1,894
00078765	University of Florida	47.UNK	20,416
00080256	University of Florida	47.UNK	10,206
00082780	University of Florida	47.UNK	34,420
00082781	University of Florida	47.UNK	6,753
	entreicht, er hondu		0,100

FEDERAL AWARDING AGENCY /	
AWARD NUMBER	

FEDERAL AWARDING AGENCY / AWARD NUMBER	ADMINISTERING AGENCY	CFDA NUMBER	2009-2010 EXPENDITURES
00083954	University of Florida	47.UNK	9,571
00088102	University of Florida	47.UNK	8,981
00088120	University of Florida	47.UNK	20,198
166000520028052	Florida State University	47.UNK	629
61-8337-1001	Florida State University	47.UNK	5
75-1086713	University of Florida	47.UNK	20,944
AURA C10337A	University of Florida	47.UNK	349,052
C10600N	University of Florida	47.UNK	67,826
IPA	University of Central Florida	47.UNK	32,206
NSF Total - National Science Foundation	University of Central Florida	47.UNK	85,715 \$121,214,630
J. S. Small Business Administration			\$121,214,030
SBAHQ-08-I-0139	University of South Florida	59.006	160,138
212422	University of Central Florida	59.037	550,503
212436	University of Central Florida	59.037	356,662
SBAHQ-09-I-0003	Florida Atlantic University	59.UNK	92,578
Total - U. S. Small Business Administration			\$1,159,881
J. S. Environmental Protection Agency			
00064597	University of Florida	66.034	52,604
00069427	University of Florida	66.034	15,710
EM - 83298101 - 0	Florida International University	66.202	18,122
X - 83230201 GW270	University of South Florida Florida State University	66.202 66.419	68,468 28,245
GW270	Florida State University	66.419	28,245
WM874	Florida State University	66.419	67
WM956	Florida State University	66.419	37,053
00076627	University of Florida	66.436	7,053
US EPA X7-96433105-1	University of Florida	66.436	262,242
X7 96465607 0	University of South Florida	66.436	35,714
X7-95447909-0	Florida International University	66.436	119,623
X7-96410604-0	Florida International University	66.436	614,616
Subagreement	University of South Florida	66.439	3,497
X7-97468102-7	Florida International University	66.454	64,822
00085341	University of Florida	66.456	9,505
00086856	University of Florida	66.456	3,371
25176	University of Central Florida	66.456	19,100
CONTRACT SRH34	Florida Atlantic University	66.456	5,754
00053420	University of Florida	66.460	30,754
00060170	University of Florida	66.460	267,681
00064652	University of Florida	66.460	54,931
00066039	University of Florida	66.460	26,510
00066918 00069921	University of Florida	66.460 66.460	189,843
00074059	University of Florida University of Florida	66.460	5,166 19,025
00075709	University of Florida	66.460	182,463
00083135	University of Florida	66.460	13,220
00087099	University of Florida	66.460	15,950
00088308	University of Florida	66.460	5,024
G0293	Florida State University	66.460	22,926
WM947	Florida State University	66.460	12,050
00069764	University of Florida	66.461	54,037
00071347	University of Florida	66.461	11,947
00074552	University of Florida	66.461	105,298
00029350	University of Florida	66.463	30,751
00061558	University of Florida	66.463	792
00078752	University of Florida	66.468	35,576
00055231	University of Florida	66.474	45,963
00075203	University of Florida	66.475	2,329
A05FD0	Florida State University	66.475	756
A18FD9 A1917F	University of South Florida	66.475 66.475	15,311 28,674
DO115559	University of South Florida Florida State University	66.475	631
DO1303047	University of South Florida	66.475	2,686
DO1303048	University of South Florida	66.475	14,584
MX-96475407-0	University of South Florida	66.475	143,110
MX96478707	University of South Florida	66.475	182,414

FEDERAL AWARDING AGENCY / AWARD NUMBER	ADMINISTERING AGENCY	CFDA NUMBER	2009-2010 EXPENDITURES
Order No. A19182	University of South Florida	66.475	28,901
00058051	University of Florida	66.509	1,887
00058052	University of Florida	66.509	689
005162/1005662	Florida International University	66.509	65,880
NNX09AE17G	University of South Florida	66.509	65,855
RD83326301-0	University of Central Florida	66.509	120,438
RD-83383501	University of South Florida	66.509	33,964
Z919104	University of Florida	66.509	12,595
DEP WM957	University of South Florida	66.510	34,506
FP-91670801-3	Florida International University	66.511	1,888
MA - 91689301 - 0	Florida International University	66.513	17,676
MA - 91697601 - 0	Florida International University	66.513	14,805
MA-91659001-01	Florida International University	66.513	1,454
00058192	University of Florida	66.514	148
00071822	University of Florida	66.516	2,616
00078422	University of Florida	66.516	9,948
SU-83394601-0	University of South Florida	66.516	3,499
SU-83430101-0	University of South Florida	66.516	18,452
00077439	University of Florida	66.716	22,506
00085294	University of Florida	66.716	72,246
00071167	University of Florida	66.717	10,031
00051084	University of Florida	66.801	34,534
	,		
HW527	Florida State University	66.801	37,832
00069532	University of Florida	66.UNK	17,360
00081557	University of Florida	66.UNK	14,808
00084152	University of Florida	66.UNK	1,306
00084153	University of Florida	66.UNK	46,579
7100036575	University of Florida	66.UNK	36,252
EP-D-06-111 Was CFDA 66.515	University of South Florida	66.UNK	9,754
NE95402308-0	University of Central Florida	66.UNK	10,552
PEGSUB00010	University of Central Florida	66.UNK	29,733
Purchase Order UCF - 0004	University of Central Florida	66.UNK	56,555
SI415RA	University of Florida	66.UNK	2,446
Sol-Gel / UF 2009-01	University of Florida	66.UNK	9,855
Total - U. S. Environmental Protection Agency			\$3,734,182
U. S. Nuclear Regulatory Commission			
00079606	University of Florida	77.006	74,205
NRC-27-09-309	Florida A & M University	77.006	575
00073578	University of Florida	77.008	108,522
00073580	University of Florida	77.008	64,665
Total - U. S. Nuclear Regulatory Commission			
			\$247,967
U. S. Department of Energy 4400150160	University of Central Florida	81.036	292,277
	- · · · · · · · · · · · · · · · · · · ·		,
978677	University of Central Florida	81.036	80,259
ARS001	University of Central Florida	81.041	165,445
GO405	University of Central Florida	81.041	3,989
ARRA 10WX7Z120022301	University of Central Florida	81.042	448,229
00001730	Florida State University	81.049	7,446
00003358	University of Florida	81.049	116,540
00006516	University of Florida	81.049	77,578
0001229 Prj 404024-2	University of Florida	81.049	81,968
00025955	University of Florida	81.049	33,690
00035219	University of Florida	81.049	8,841
00052153	University of Florida	81.049	213,067
00052154	University of Florida	81.049	108,704
00063912	University of Florida	81.049	33,759
00065029	5	81.049	
	University of Florida		31,468
00065981	University of Florida	81.049	372,475
00065982	University of Florida	81.049	61,174
00065994	University of Florida	81.049	17,588
00065995	University of Florida	81.049	54,436
00065996	University of Florida	81.049	159,115
00065997	University of Florida	81.049	618,580
	University of Florida	81.049	149.024
00065998 00065999	University of Florida University of Florida	81.049 81.049	149,024 207,135

FEDERAL AWARDING AGENCY / AWARD NUMBER	ADMINISTERING AGENCY	CFDA NUMBER	2009-2010 EXPENDITURES
00066002	University of Florida	81.049	89,140
00066631	University of Florida	81.049	64,602
00067196	University of Florida	81.049	107,870
00067361	University of Florida	81.049	181,623
00067362	University of Florida	81.049	88,590
00067363	University of Florida	81.049	58,838
00067522	University of Florida	81.049	322,335
00068264	University of Florida	81.049	175,384
00069202	University of Florida	81.049	238,960
00069792	University of Florida	81.049	29,998
	•		
00069892	University of Florida	81.049	63,286
00069957	University of Florida	81.049	232,693
00069958	University of Florida	81.049	94,183
00074158	University of Florida	81.049	16,159
00074159	University of Florida	81.049	20,798
00074554	University of Florida	81.049	132,478
00075035	University of Florida	81.049	153,664
00075516	University of Florida	81.049	62,436
00076635	University of Florida	81.049	68,610
00079263	University of Florida	81.049	242,204
00079493	University of Florida	81.049	80,287
00079494	University of Florida	81.049	41,726
00080828	University of Florida	81.049	46,996
00080829	University of Florida	81.049	68,544
00084087	University of Florida	81.049	53,466
00084088	University of Florida	81.049	29,196
00084173	University of Florida	81.049	125,374
00084624	University of Florida	81.049	105,000
00084761	University of Florida	81.049	127,266
00084763	University of Florida	81.049	21,177
00086797	University of Florida	81.049	1,828
00086798	University of Florida	81.049	31,580
00086799	University of Florida	81.049	38,305
00086800	University of Florida	81.049	37,236
00086801	University of Florida	81.049	2,454
00086802	University of Florida	81.049	33,628
00086803	University of Florida	81.049	24,605
00086804	University of Florida	81.049	1,798
00087279	University of Florida	81.049	153,356
00087281	University of Florida	81.049	448,503
00089099	University of Florida	81.049	26,443
00089100	University of Florida	81.049	33,506
00089101	University of Florida	81.049	6,725
00091538	Florida State University	81.049	87,610
00091662	University of Florida	81.049	69,698
06-CA-11244225-098	Florida A & M University	81.049	113
	5		
07-SC-NICCR-1059 10012002	Florida International University	81.049	130,352 137
	University of South Florida University of Central Florida	81.049	889
1213105600B	,	81.049	
227000521026678	Florida State University	81.049	27,008
4-10114-04	Florida International University	81.049	16,570
4105-31132	University of South Florida	81.049	31,406
41854	University of Florida	81.049	90,981
47803-00-06 A	University of Central Florida	81.049	38,404
554581	Florida State University	81.049	4,231
971202	University of Florida	81.049	8,399
A0001107101	University of Florida	81.049	4,256
DE-FC07-08ID14916	Florida State University	81.049	405,721
DE-FG02-01ER41172	Florida International University	81.049	69,986
DE-FG02-02ER41220	Florida State University	81.049	30,409
DE-FG02-02ER63338	Florida State University	81.049	189,823
DE-FG02-04ER15570	Florida International University	81.049	108,508
DE-FG02-05ER25698	Florida State University	81.049	17,350
DE-FG02-05ER25713	Florida Atlantic University	81.049	1,103
DE-FG02-05ER46145	University of South Florida	81.049	77,413
DE-FG02-05ER46212	Florida State University	81.049	105,740
DEFG0206CH11446	University of Central Florida	81.049	203,250
DE-FG02-06ER25739	Florida International University	81.049	47,838
DE-FG02-06ER46297	University of South Florida	81.049	71,084
	-		•

FEDERAL AWARDING AGENCY / AWARD NUMBER	ADMINISTERING AGENCY	CFDA NUMBER	2009-2010 EXPENDITURES
DE-FG02-06ER54881	Florida State University	81.049	88,800
DEFG0207ER15842	University of Central Florida	81.049	320,651
DE-FG02-07ER25747	University of Central Florida	81.049	128,992
DE-FG02-07ER41451	Florida State University	81.049	499,421
DEFG0207ER46354	University of Central Florida	81.049	45,271
DE-FG02-07ER46367	Florida State University	81.049	26,175
DE-FG02-07ER46438	University of South Florida	81.049	134,096
DE-FG02-07ER46451	Florida State University	81.049	134,267
DE-FG02-07ER46461	Florida International University	81.049	288,134
DE-FG02-07ER46470	University of South Florida	81.049	317,097
DE-FG02-07ER64373	Florida State University	81.049	92,362
DE-FG02-07ER64432	Florida State University	81.049	280,376
DE-FG02-07ER64455	University of Central Florida	81.049	156,362
DE-FG02-07ER64470	Florida State University	81.049	169,237
DE-FG02-08ER15995	University of Central Florida	81.049	83,290
DE-FG02-08ER46494	Florida State University	81.049	95,930
DEFG02-08ER86354	Florida International University	81.049	8,791
DE-FG02-92ER40735	Florida State University	81.049	280,330
DE-FG02-92ER40750	Florida State University	81.049	228,912
DE-FG02-96ER14618	Florida State University	81.049	391
DE-FG02-97ER14758	Florida State University	81.049	1,205
DE-FG02-97ER41022	Florida State University	81.049	879,188
DE-FG02-97ER45639	Florida State University	81.049	70,277
DE-FG02-98ER45707	Florida State University	81.049	53,908
DE-FG02-99ER41065	Florida International University	81.049	474,335
DE-FG05-08OR23338	Florida State University	81.049	55,440
DE-SC0001157	Florida International University	81.049	8,975
DE-SC0001508	University of South Florida	81.049	152,314
DE-SC0001940	Florida A & M University Florida State University	81.049 81.049	19,064 94,431
DE-SC0002613	Florida State University	81.049	60,056
DE-SC0002615	Florida State University	81.049	56,358
DE-SC0002624 DE-SC0002687	Florida State University	81.049	32,692
MPC35TY-A3	University of Florida	81.049	240,961
PO #574871	Florida International University	81.049	36,082
SA5862-11880	University of South Florida	81.049	152,412
UF-UHN-010709-001	University of Florida	81.049	265
Z707303	University of Florida	81.049	124,146
3001160599	University of Florida	81.057	36,973
DEFG2607NT43068	University of Central Florida	81.057	91,199
00059951	University of Florida	81.086	100,778
00059952	University of Florida	81.086	29,174
00073753	University of Florida	81.086	404,074
00075032	University of Florida	81.086	70,211
00075123	University of Florida	81.086	146,203
DEFC2606NT42767	University of Central Florida	81.086	200,841
DEFC2606NT42768	University of Central Florida	81.086	1,361,301
DE-FG02-03ER54725	Florida A & M University	81.086	102,408
DE-FG02-97ER54417	Florida A & M University	81.086	264,941
00002284	University of Florida	81.087	64,875
00067818	University of Florida	81.087	155,959
00067819	University of Florida	81.087	66,849
00069638	University of Florida	81.087	63,799
00073585	University of Florida	81.087	77,015
00082759	University of Florida	81.087	159,731
00082760	University of Florida	81.087	72,031
00084394	University of Florida	81.087	19,274
00085242	University of Florida	81.087	45,715
200505	University of Central Florida	81.087	3,995
AGG99928901	University of Central Florida	81.087	13,575
DE-36-04GO14224	University of South Florida	81.087	65,989
DE-EE0000319	Florida Atlantic University	81.087	78,489
DE-EE0000475	University of North Florida	81.087	126,308
DE-EE0000476	University of North Florida	81.087	633,308
DEEE0002091	University of Central Florida	81.087	105,270
DE-EE0002802	Florida International University	81.087	23,511
DEFC2606NT42767	University of Central Florida	81.087	2,419,190
DEFC36007GO17049UCF	University of Central Florida	81.087	80,363
DE-FC36-04G014225	Florida Atlantic University	81.087	14,065

FEDERAL AWARDING AGENCY / AWARD NUMBER	ADMINISTERING AGENCY	CFDA NUMBER	2009-2010 EXPENDITURES
DEFC3604GO14225	University of Central Florida	81.087	97,460
DEFC3605GO15150	University of Central Florida	81.087	561,820
DEFC3606GO16028	University of Central Florida	81.087	478,912
DE-FC36-07GO17058	University of Florida	81.087	131,661
DE-FG36-08GO18023	University of South Florida	81.087	246,148
DEFG3608GO18109	University of Central Florida	81.087	84,228
G012026-255	University of Florida	81.087	5,322
G012026-275	University of Florida	81.087	33,584
GO12026-280	University of Florida	81.087	9,627
GO120626-242 GO1206-277	University of Florida University of Florida	81.087 81.087	770 178,366
GO14225	University of Central Florida	81.087	107,595
KK1005	University of South Florida	81.087	28,047
NFE99901501	University of Central Florida	81.087	42,875
NXL99925701	University of Central Florida	81.087	73,514
PO 00104 COVERING TASKS 1&2	Florida Atlantic University	81.087	9,941
XXL-5-44205-10	University of South Florida	81.087	39,263
00082363	University of Florida	81.089	55,732
00087575	University of Florida	81.089	8,434
00087576	University of Florida	81.089	28,184
00087577	University of Florida	81.089	9,869
07-11-036	Florida State University	81.089	99,212
09-024	Florida State University	81.089	76,923
DE-FC26-07NT43221	Florida State University	81.089	384,539
DEFE0001241 FCAAP	University of Central Florida	81.089	137,629
DE-FG26-07NT43062	Florida International University	81.089	2,498
R01089	University of South Florida	81.089	79,185
DE-EM0000598	Florida International University	81.104	194,414
DE-FG01-05EW07033	Florida International University	81.104	3,779,485
DE-FG02-96ER40952	Florida State University	81.104	350,900
3001381461	Florida State University	81.112	22,224
DE-FG52-06NA26193	Florida State University	81.112	247,737
DE-FG52-10NA29659	Florida State University	81.112	150,437
00068376 00081295	University of Florida	81.113 81.113	144,947
00081299	University of Florida University of Florida	81.113	31,328 9,491
123475582192005000	University of Central Florida	81.113	47,481
00076244	University of Florida	81.117	30,351
DEFC2607NT43327	University of Central Florida	81.117	153,998
Q01208	University of Central Florida	81.117	143,880
G0219	University of Central Florida	81.119	76,395
GO407	University of Central Florida	81.119	112,372
00062808	University of Florida	81.121	126,691
00062809	University of Florida	81.121	22,735
4-3253-16,DE-FC52-08NA28554	Florida International University	81.121	26,808
00087014	University of Florida	81.128	35,602
00087044	University of Florida	81.128	49,976
C2131	Florida State University	81.128	37,335
PSA# 6886 FRS#525446	Florida Atlantic University	81.134	6,490
00003490	University of Florida	81.UNK	17
00005883	University of Florida	81.UNK	165,720
00028407	University of Florida	81.UNK	7
00040907	Florida State University	81.UNK	74,429
00057101	University of Florida	81.UNK	60,603
00058645	University of Florida	81.UNK	121,863
00058646	University of Florida	81.UNK	35,104
00058656 00063115	University of Florida University of Florida	81.UNK 81.UNK	34,686 87,845
00074387	University of Florida	81.UNK	196,287
00076922	University of Florida	81.UNK	124,592
00082769	Florida State University	81.UNK	36,370
00094725	Florida State University	81.UNK	25,607
00096394	Florida State University	81.UNK	21,382
00096663	Florida State University	81.UNK	9,597
0082742	Florida State University	81.UNK	52,870
084009524027133	Florida State University	81.UNK	23,826
09-S-001	Florida State University	81.UNK	20,233
0F-33542	Florida State University	81.UNK	10,444
		-	.,

FEDERAL AWARDING AGENCY / AWARD NUMBER	ADMINISTERING AGENCY	CFDA NUMBER	2009-2010 EXPENDITURES
100173	University of Central Florida	81.UNK	43,121
100817	Florida State University	81.UNK	1
100925	University of Central Florida	81.UNK	3,815
101036	Florida State University	81.UNK	79,045
1013515	University of Florida	81.UNK	27,658
18274	University of Florida	81.UNK	40,684
20080908	Florida State University	81.UNK	534
2009-QUINTELL-001	University of Florida	81.UNK	85,377
210000524021548	Florida State University	81.UNK	47,954
216000524025586	Florida State University	81.UNK	19,201
218000540017212	Florida State University	81.UNK	29
3001062066	Florida State University	81.UNK	18,961
39595	Florida State University	81.UNK	1,132
400006057	Florida State University	81.UNK	11,133
4000057939	University of Florida	81.UNK	82,778
4000058800	Florida State University	81.UNK	57,731
4000060996	Florida State University	81.UNK	195,672
4000062415	Florida State University	81.UNK	9,309
4000069877	Florida State University	81.UNK	82,258
4000073383	University of Central Florida	81.UNK	57,709
4000082853	University of Florida	81.UNK	17,718
4000088447	Florida State University	81.UNK	15,889
4000089561	Florida State University	81.UNK	12,748
510573	Florida State University	81.UNK	45,135
511420	Florida State University	81.UNK	31,236
563193	University of Florida	81.UNK	31,952
570362	Florida State University	81.UNK	48,575
574983	University of Florida	81.UNK	24,423
586525	Florida State University	81.UNK	97,475
589175	Florida State University	81.UNK	315,355
590820	Florida State University	81.UNK	5,371
62267		81.UNK	
63471-001-08	University of Central Florida		41,314 59,911
	Florida State University	81.UNK	
6877554	Florida State University	81.UNK	22,422
700147521	University of Florida	81.UNK	3,791
765019 7 SC NICCD 1015	University of Central Florida	81.UNK	20,043
7-SC-NICCR-1015	University of Florida	81.UNK	3,383
81977	University of Central Florida	81.UNK	90,625
829202	University of Central Florida	81.UNK	893,319
885775	University of Central Florida	81.UNK	15,052
929136 949641	University of Florida	81.UNK	23,998
95398	University of Central Florida	81.UNK	10,000
	University of Central Florida	81.UNK	12,462
978219 987463,0	Florida State University	81.UNK	20,792
987463,0 995506	University of Florida	81.UNK	34,262
	University of Central Florida	81.UNK	36,290
9F-30421	University of Florida	81.UNK	29,861
B568621 B573263	University of Florida	81.UNK	5,081
	University of Florida	81.UNK	37,223
Basic Research Agreement 09242009 DEEE0003088	University of Central Florida	81.UNK	111,220
DE-FG02-08ER86370	University of Central Florida University of Central Florida	81.UNK	6,791
	5	81.UNK	525
DE-FG36-04G014281	University of Central Florida	81.UNK	336,186
No. 156445	University of South Florida	81.UNK	3,338
P280196	Florida State University	81.UNK	25,575
PO 1006226	University of Florida	81.UNK	5,284
PO# 868772	University of Central Florida	81.UNK	14,756
PO765393/ DOC0847488 Total - U. S. Department of Energy	University of Florida	81.UNK	40,072 \$35,709,406
J. S. Department of Education			φ30,709,400
131-1919A-9CH01	Florida International University	84.002	9,869
132-1930A-OCE1	Florida International University	84.002	11,273
371-1189A-9CF01	Florida State University	84.010	40,653
371-2269A-9C001	Florida State University	84.010	12,603
UF06095	Florida International University	84.015	142,003
UF08103,PO15B060090	Florida International University	84.015	142,037
UF09065 / Grant No. P015B060090	Florida International University	84.015	218,203
00072443	University of Florida	84 019	3 323

University of Florida

84.019

3,323

FEDERAL AWARDING AGENCY / AWARD NUMBER	ADMINISTERING AGENCY	CFDA NUMBER	2009-2010 EXPENDITURES
P022A090051	Florida State University	84.022	64,080
2912620A0CD05	University of Central Florida	84.027	9,471
2912629A9CD07	University of Central Florida	84.027	11,219
371-2619A-9R001	Florida State University	84.027	4,484
371-2620A-0C002	Florida State University	84.027	243,099
371-2620-A-0C003	Florida State University	84.027	133,225
371-2620A-0C004	Florida State University	84.027	186,900
371-2620A-0C005	Florida State University	84.027	289,875
371-2620A-0C008	Florida State University	84.027	392,893
371-2620A-0CD01	Florida State University	84.027	249,121
371-2629A-9C002	Florida State University	84.027	90,183
371-2629A-9C003	Florida State University	84.027	78,970
371-2629A-9C005	Florida State University	84.027	211,917
371-2629A-9C006	Florida State University	84.027	189,903
371-2629A-9C008	Florida State University	84.027	600,649
371-2629A-9CD01	Florida State University	84.027	106,867
4812620A0C001	University of Central Florida	84.027	155,146
4812620A0C002	University of Central Florida	84.027	160,383
481-2620A-0C003	University of Central Florida	84.027	633,989
4812620A0C004		84.027	
	University of Central Florida		13,272
4812629A9C001 4812620A0C002	University of Central Florida	84.027	281,961
4812629A9C002	University of Central Florida	84.027	108,448
4812629A9C003	University of Central Florida	84.027	84,068
4812629A9C004	University of Central Florida	84.027	151,530
P031M090054	Florida International University	84.031	75,306
P047A080266	Florida A & M University	84.047	460,826
P047A080910	University of Central Florida	84.047	254,615
P047M070048	Florida A & M University	84.047	240,349
00085600	University of Florida	84.116	55,317
00086870	University of Florida	84.116	9,832
098000524025380	Florida State University	84.116	3,164
220222	Florida A & M University	84.116	4,631
2299-01	University of Central Florida	84.116	1,163
26-1507-5261	Florida International University	84.116	22,928
ORSP-07120-20066-1	University of South Florida	84.116	1,047
P116B060460	Florida State University	84.116	146,348
P116B070253	Florida International University	84.116	151,961
P116J080033	University of Central Florida	84.116	31,422
P116M080014	University of Central Florida	84.116	61,406
P116Z080238	New College of Florida	84.116	128,371
P116Z080255	New College of Florida	84.116	129,705
P116Z080257	New College of Florida	84.116	28,483
P116Z080279	Florida Gulf Coast University	84.116	77,474
P116Z090117	Florida Gulf Coast University	84.116	72,502
P116Z090308	New College of Florida	84.116	15,142
SA0907007	University of Florida	84.116	15,102
P120A050085	Florida International University	84.120	194
P120A080094	Florida A & M University	84.120	166,511
H129B050036		84.129	156,543
	Florida State University		
H129P060002	Florida State University	84.129	7,899
0001220	University of South Florida	84.133	5,724
GCDRC0139A B	University of Florida	84.133	5,000
GCDRC0180	University of Florida	84.133	22,604
H133A080007	University of Central Florida	84.133	106,580
SHEPHERD CENTER	University of Florida	84.133	11,815
1226-1007-00D	University of Central Florida	84.153	1,825
Subagreement 1226-1007-00-C,P153A090038	Florida International University	84.153	3,650
4812660A0CD01	University of Central Florida	84.173	474,605
4812699A9CD01	University of Central Florida	84.173	302,409
00075692	University of Florida	84.181	1,315,304
00082051	University of Florida	84.181	496,671
00082998	University of Florida	84.184	14,974
Q184H070087	University of Central Florida	84.184	10,725
371-1039A-9C001	Florida State University	84.186	256,907
00063849	University of Florida	84.200	4,990
00067932	University of Florida	84.200	22,422
00072417	University of Florida	84.200	9,660
00072418	University of Florida	84.200	20,051

FEDERAL AWARDING AGENCY /

EDERAL AWARDING AGENCY / WARD NUMBER	ADMINISTERING AGENCY	CFDA NUMBER	2009-2010 EXPENDITURES
P200A060098	Florida A & M University	84.200	168,453
P200A070494	Florida State University	84.200	99,323
P200A070543	Florida International University	84.200	125,742
P200A090061	Florida International University	84.200	52,604
P200A090204	Florida State University	84.200	151,820
P334A020225	Florida International University	84.200	39,712
		84.200	,
P334A050047	Florida International University		23,993
00052485	University of Florida	84.215	41
00057821	University of Florida	84.215	57
00069109	University of Florida	84.215	2,736
00072318	University of Florida	84.215	18,989
00083288	University of Florida	84.215	101,822
233-03-0034	University of Central Florida	84.215	1,040,901
Contract#019-2009-2010 PO#R02474173	Florida International University	84.215	18,738
U215K030262	Florida State University	84.215	312
U215K050121	Florida State University	84.215	21,655
US DEPT OF EDUCA/COL	University of Florida	84.215	12,538
P217A070220	University of Central Florida	84.217	210,547
P220A060025	New College of Florida	84.220	5,200
P220A060034	Florida International University	84.220	337,687
)9-ARDC	University of Central Florida	84.224	57,003
186000524024384	Florida State University	84.283	6,355
186000524026700	Florida State University	84.283	400,300
00075483	University of Florida	84.287	504,687
00082638	University of Florida	84.287	960,306
00064670	University of Florida	84.305	60,914
00081925	University of Florida	84.305	119,346
00541-02794	University of South Florida	84.305	41,754
10277539-003	University of South Florida	84.305	66,723
R305A080476	Florida State University	84.305	438,812
R305A080488	Florida State University	84.305	312,791
R305A090169	Florida State University	84.305	96,824
R305A090481	University of South Florida	84.305	500,403
R305A090523	Florida Atlantic University	84.305	346,181
R305A100301	Florida State University	84.305	43,366
R305B040074	Florida State University	84.305	1,307,093
R305B050032	Florida State University	84.305	510,815
R305B070074	Florida State University	84.305	932,111
R305B070131	Florida State University	84.305	50,159
R305G030104	Florida State University	84.305	186
R305J030093	Florida State University	84.305	239
R305M050223	University of South Florida	84.305	47,234
RF01066987	University of Florida	84.305	77,607
00053660	University of Florida	84.318	7
00077961	University of Florida	84.323	194,298
131-1707A-9C001	Florida International University	84.323	76,004
			,
371-1707A-0CD01	Florida State University	84.323	30,379
4812620A0C004	University of Central Florida	84.323	99,655
00050273	University of Florida	84.324	39,700
00061310	University of Florida	84.324	27,549
00061311	University of Florida	84.324	297,432
00068503	University of Florida	84.324	206,986
00068504	University of Florida	84.324	175,920
00069254	University of Florida	84.324	406,616
	University of Florida	84.324	71,081
00083036	•		
19231-S1	University of Florida	84.324	13,888
GLC62-01	Florida State University	84.324	7,064
H324C030112	Florida State University	84.324	17,539
H324C040015	University of South Florida	84.324	47,691
H324P040003	University of South Florida	84.324	135,732
R324A100174	Florida State University	84.324	20,811
R324B060047	Florida International University	84.324	56,446
R324B070018	Florida State University	84.324	238,149
	•		
R324B090010	Florida International University	84.324	5,363
R324E060086	Florida State University	84.324	308,186
S060053	University of Central Florida	84.324	244,605
SP000I3670-02	University of Florida	84.324	303,294
00069902	University of Florida	84.325	526,994
H325A020081	University of Central Florida	84.325	11,317

FEDERAL AWARDING AGENCY / AWARD NUMBER	ADMINISTERING AGENCY	CFDA NUMBER	2009-2010 EXPENDITURES
H325D040028-07	Florida International University	84.325	85,566
H325D040071	University of Central Florida	84.325	112,579
H325D050028	University of Central Florida	84.325	131,201
H325D060047	University of Central Florida	84.325	118,981
H325D070021	Florida State University	84.325	161,110
H325D070023	Florida State University	84.325	223,309
H325D070086	Florida State University	84.325	159,134
H325D080055	University of Central Florida	84.325	86,474
H325E040011	Florida International University	84.325	18,854
H325H040097	University of Central Florida	84.325	118,258
H325K051046	University of Central Florida	84.325	282,569
H325K052049	University of Central Florida	84.325	159,544
H325K054170	University of Central Florida	84.325	85,082
H325K060217	University of Central Florida	84.325	149,348
H325K060517	Florida International University	84.325	142,567
H325K070412	Florida International University	84.325	142,307
H325K080219A		84.325	
	University of Central Florida	84.325	147,140
H325K080350	Florida State University		165,028
H325K090103	Florida International University	84.325	126,587
H325K090401-01	Florida International University	84.325	165,978
H325K090415	University of Central Florida	84.325	82,227
H325T070021	Florida International University	84.325	101,908
H325T080032	University of Central Florida	84.325	85,801
S332B060011	Florida State University	84.332	401,215
00085053	University of Florida	84.337	13,322
P3337A090003	Florida International University	84.337	41,519
P337A050016	Florida International University	84.337	68,434
SUB-09-583	Florida Atlantic University	84.351	7,292
371-2089A-9C001	Florida State University	84.357	683,428
UCF-USDOE07-01	University of Central Florida	84.365	65,266
00079922	University of Florida	84.366	674,789
00080517	University of Florida	84.366	26,023
1777-1049-01-C	Florida State University	84.366	1,232,640
1777-1049-01-K	Florida International University	84.366	399,250
1777-1058-01-C	Florida State University	84.366	468,064
1777-1058-01-K	Florida International University	84.366	33,921
371-2259A-0CH01	Florida State University	84.367	463,305
420-2258A-8CH01	University of Central Florida	84.367	5,006
4812259A0C001	University of Central Florida	84.367	230,549
Fd231	University of Florida	84.394	827,740
Fd232	University of Florida	84.394	1,974,242
371-5920S-0CZ03	Florida State University	84.397	1,720,958
4815920S0CZ04	University of Central Florida	84.397	578,749
4815920S0CZC1	University of Central Florida	84.397	17,909
Fd233	University of Florida	84.397	545,839
Fd234	University of Florida	84.397	34,631
Fd235			
00078864	University of Florida	84.397	4,849,964
	University of Florida	84.UNK	9,177
07036-003-00-UFL-01	University of Florida	84.UNK	663
164000524026751	Florida State University	84.UNK	25,086
2702986A9C001	University of Central Florida	84.UNK	3,878
4815920S0C001	University of Central Florida	84.UNK	37,605
481-5920S-0CZ05	University of Central Florida	84.UNK	8,811
Total - U. S. Department of Education			\$41,660,272
Scholarship Foundation			
00068505 Total - Scholarship Foundation	University of Florida	85.UNK	21 \$21
Election Assistance Commission			
E4058805I Total - Election Assistance Commission	University of Central Florida	90.400	23,273 \$23,273
U. S. Department of Health and Human Services			
ALBERT EINSTEIN 9526	University of Florida	93.001	440
6 HPPWH060014 00056890	Florida International University University of Florida	93.015 93.048	44,905 2

FEDERAL AWARDING AGENCY / AWARD NUMBER	ADMINISTERING AGENCY	CFDA NUMBER	2009-2010 EXPENDITURES
00073729	University of Florida	93.048	7,680
DO 6500 060957	University of North Florida	93.048	6,137
00076368	University of Florida	93.061	27,557
00083244	University of Florida	93.061	106,399
2-312-0212294	Florida State University	93.061	17,044
R18MN000004	University of South Florida	93.061	427,229
00078174	University of Florida	93.069	134,467
00079824	University of Florida	93.070	6,826
00079825	University of Florida	93.070	31,101
UF10044	Florida State University	93.070	24,542
90FE0003/03	University of Central Florida	93.086	169,355
90FE0022	Florida State University	93.086	483,229
00005390	University of Florida	93.103	139,278
00078997	University of Florida	93.103	46,744
00084013	University of Florida	93.103	40,992
HHSF222200830031P/01	University of South Florida	93.103	12,396
RC294-301/3842888	University of Florida	93.103	31,706
35126-3S-545	University of South Florida	93.104	16,647
35168-6S-757	University of South Florida	93.104	166,093
00033465	University of Florida	93.110	100,093
	•		101
00033466	University of Florida	93.110	
00049432	University of Florida	93.110	5,004
00056340	University of Florida	93.110	5,240
00068195	University of Florida	93.110	4,004
2000 G KN666	Florida State University	93.110	69,595
ACH PCRC PDA 2000	University of South Florida	93.110	104
R40MC01063-01-00	Florida International University	93.110	260
T80 MC 00030-01 0	Florida International University	93.110	128
00048799	University of Florida	93.113	26,469
00051134	University of Florida	93.113	454
00051146	University of Florida	93.113	14,035
00055997	University of Florida	93.113	366,668
00056003	University of Florida	93.113	9,431
00056005	University of Florida	93.113	15,723
00061277	University of Florida	93.113	8,248
00072540	University of Florida	93.113	117,871
00075727	University of Florida	93.113	45,471
00076091	University of Florida	93.113	28,816
1R15ES014354	University of Central Florida	93.113	86,645
1R21ES015481-01	University of South Florida	93.113	64,600
5R01 ES007912-10	Florida International University	93.113	54,160
5S11ES011181-08	Florida International University	93.113	343,515
5S11ES011181-09	Florida International University	93.113	268,023
7 R21 ES014037-02	Florida International University	93.113	90,326
P50ES12736	Florida International University	93.113	341
SR00000926		93.113	28,184
	University of Florida		
00003111	University of Florida	93.121	41,897
00003603	University of Florida	93.121	18,464
00003856	University of Florida	93.121	133,704
00004837	University of Florida	93.121	120,762
00023477	University of Florida	93.121	5,146
00043261	University of Florida	93.121	2,051
00048446	University of Florida	93.121	54
00054223	University of Florida	93.121	158,238
00054272	University of Florida	93.121	174,174
00055376	University of Florida	93.121	6,145
00056585	University of Florida	93.121	90,474
00058908	University of Florida	93.121	271,628
00059092	University of Florida	93.121	247,734
00060016	University of Florida	93.121	260,406
00060018	University of Florida	93.121	35,216
00060385	University of Florida	93.121	8,175
00060488	University of Florida	93.121	294,560
00060529	University of Florida	93.121	13,525
00060554	University of Florida	93.121	81,345
00061744	University of Florida	93.121	79,054
00064426	University of Florida	93.121	308,269
00067572	University of Florida	93.121	41,870
00068032	University of Florida	93.121	158,556

-

FEDERAL AWARDING AGENCY / AWARD NUMBER	ADMINISTERING AGENCY	CFDA NUMBER	2009-2010 EXPENDITURES
00068057	University of Florida	93.121	461,053
00068478	University of Florida	93.121	1,332
00068645	University of Florida	93.121	100,575
00068834	University of Florida	93.121	631
00069894	University of Florida	93.121	124,644
00069997	University of Florida	93.121	129,464
00070008	University of Florida	93.121	4,245
00070966	University of Florida	93.121	75,502
00071002	University of Florida	93.121	62,722
00072019	University of Florida	93.121	120,622
00072020	University of Florida	93.121	15,464
00073846	University of Florida	93.121	172,672
00074802	University of Florida	93.121	29,294
00074802	University of Florida	93.121	2,405
	•		
00074805	University of Florida	93.121	3,240
00074806	University of Florida	93.121	11,290
00074807	University of Florida	93.121	1,200
00075024	University of Florida	93.121	383,964
00076109	University of Florida	93.121	98,158
00076158	University of Florida	93.121	21,673
00076159	University of Florida	93.121	4,607
00076160	University of Florida	93.121	3,602
00076999	University of Florida	93.121	21,630
00077000	University of Florida	93.121	13,176
00077001	University of Florida	93.121	12,904
00077747	University of Florida	93.121	346,910
00079380	University of Florida	93.121	13,015
00080009	University of Florida	93.121	328,391
	•		
00080010	University of Florida	93.121	16,222
00080015	University of Florida	93.121	472,683
00080774	University of Florida	93.121	94,910
00081458	University of Florida	93.121	15,200
00081616	University of Florida	93.121	330,559
00081617	University of Florida	93.121	150,858
00082213	University of Florida	93.121	25,031
00082214	University of Florida	93.121	8,937
00082610	University of Florida	93.121	30,137
00082888	University of Florida	93.121	148,443
00082889	University of Florida	93.121	10,348
00082890	University of Florida	93.121	7,331
00082892	University of Florida	93.121	26,986
00082893	University of Florida	93.121	21,049
00082894	University of Florida	93.121	16,272
00082909	,		
	University of Florida	93.121	56,193
00082911	University of Florida	93.121	21,418
00083099	University of Florida	93.121	55,382
00083130	University of Florida	93.121	39,031
00084395	University of Florida	93.121	114,922
00084713	University of Florida	93.121	4,896
00085439	University of Florida	93.121	15,302
00086122	University of Florida	93.121	24,416
00086867	University of Florida	93.121	146,889
00088154	University of Florida	93.121	9,371
00088155	University of Florida	93.121	2,475
00088157	University of Florida	93.121	4,396
001	University of Florida	93.121	28,923
1R01 DE019444-01A-UF	University of Florida	93.121	103,367
	,		
5-51217	University of Florida	93.121	374,283
5-51221	University of Florida	93.121	7,119
666613	University of Florida	93.121	77,345
M150839	University of Florida	93.121	32,723
R01DE016680	Florida State University	93.121	54,599
1 A22HP11477-01-00	Florida International University	93.124	17,816
COHVY	University of Central Florida	93.136	5,693
00061397	University of Florida	93.143	98,571
00084320	University of Florida	93.143	54,123
00009301	University of Florida	93.145	374,850
00000001	•		
00021158	University of Florida	93.145	2,350

FEDERAL AWARDING AGENCY / AWARD NUMBER	ADMINISTERING AGENCY	CFDA NUMBER	2009-2010 EXPENDITURES
3 H12HA23043-09	University of South Florida	93.153	466,106
5 H12HA23043-05	University of South Florida	93.153	654
1R04RH106610100	University of Central Florida	93.155	79,817
200-2007-M-23576	University of South Florida	93.161	62
7R21HG00406003	University of Central Florida	93.172	77,453
R01HG004359	University of Central Florida	93.172	248,465
00032179	University of Florida	93.173	17,351
00056901	University of Florida	93.173	71,857
00057059	University of Florida	93.173	367,301
00057318	University of Florida	93.173	266,286
00058453	University of Florida	93.173	86,937
00058454	University of Florida	93.173	2,562
00058455	-	93.173	2,002
	University of Florida		
00068219	University of Florida	93.173	4,594
00069811	University of Florida	93.173	396,770
00071349	University of Florida	93.173	44,158
00072994	University of Florida	93.173	13,711
00075616	University of Florida	93.173	98,407
00075617	University of Florida	93.173	19,418
00077213	University of Florida	93.173	149,903
00080279	University of Florida	93.173	60,496
00081104	University of Florida	93.173	4,668
00082067	University of Florida	93.173	3,193
00083134	University of Florida	93.173	248,911
00084337	University of Florida	93.173	48,698
00085317	University of Florida	93.173	29,432
00085438	University of Florida	93.173	5,890
		93.173	
1 R01 DC010398	University of Central Florida		21,653
1 R03 DC007355-03	University of South Florida	93.173	16,857
1R15DC010485-01	Florida Atlantic University	93.173	59,815
2R56DC000858	Florida State University	93.173	45,001
3000924587	University of Florida	93.173	70,084
3001142011	University of Florida	93.173	91,033
3001488333	University of Florida	93.173	46,025
36-0915-197	University of Florida	93.173	68,550
5 R01 DC004295-08	University of South Florida	93.173	231,060
5R44DC008022-03	University of North Florida	93.173	88,944
F31DC009920	Florida State University	93.173	20,858
F31DC010097	Florida State University	93.173	32,177
F32DC010517	Florida State University	93.173	36,516
M6426130102	University of South Florida	93.173	9,101
R01 DC003387	Florida State University	93.173	13,337
R01DC003387	,	93.173	
	Florida State University		316,458
R01DC004574	Florida State University	93.173	352,230
R01DC004607	Florida State University	93.173	222,508
R01DC004785	Florida State University	93.173	305,696
R01DC005813	Florida State University	93.173	166,594
R01DC007462	Florida State University	93.173	217,054
R01DC010189	University of Central Florida	93.173	167,768
R21DC011121	Florida State University	93.173	2,646
SR00001012	Florida State University	93.173	463
T32 DC000044	Florida State University	93.173	184,427
UF09147	Florida State University	93.173	98,518
00061790	University of Florida	93.213	5,547
00061792	University of Florida	93.213	1,669
00077840	University of Florida	93.213	72,592
00079527	University of Florida	93.213	67,239
	•		
00079528	University of Florida	93.213	9,020
00079529	University of Florida	93.213	13,378
135000524023676	Florida State University	93.213	40
Prime # 1R43AT00487	University of South Florida	93.213	38,616
U01AT000613	University of South Florida	93.213	5,259
00067797	University of Florida	93.226	15,478
00077293	University of Florida	93.226	79,798
00077479	University of Florida	93.226	32,769
00079874	University of Florida	93.226	37,309
00079875	University of Florida	93.226	10,794
00079876	University of Florida	93.226	4,815
00083925	University of Florida	93.226	89,529

FEDERAL AWARDING AGENCY / AWARD NUMBER	ADMINISTERING AGENCY	CFDA NUMBER	2009-2010 EXPENDITURES
09-0538.1	University of Florida	93.226	24,840
JHU PO # 2000061399	University of South Florida	93.226	93,175
R21HS018205	University of South Florida	93.226	67,109
R532537	University of Florida	93.226	11,953
00074047	University of Florida	93.236	41,761
NCMR-SUBUF09	University of Florida	93.239	14,193
00003537	University of Florida	93.242	240,990
000330747-001	Florida State University	93.242	1,279
00049836	University of Florida	93.242	149,681
00051020	University of Florida	93.242	35,595
00059170	University of Florida	93.242	244,191
00060158	University of Florida	93.242	286,690
00060576	University of Florida	93.242	956
00063728	University of Florida	93.242	524,660
00063729	University of Florida	93.242	73,278
00068375	University of Florida	93.242	396,012
00068500	University of Florida	93.242	138,610
00069854	University of Florida	93.242	55,342
00072584	University of Florida	93.242	47,387
00073170	University of Florida	93.242	170,500
00075317	University of Florida	93.242	323,712
00076087	University of Florida	93.242	109,722
00076803	University of Florida	93.242	24,557
00076807	University of Florida	93.242	48,172
00076814	University of Florida	93.242	6,891
00076815	University of Florida	93.242	6,241
00078548	University of Florida	93.242	3,085
00079646	University of Florida	93.242	25,053
00081119	University of Florida	93.242	23,143
00082249	University of Florida	93.242	810,716
00082611	University of Florida	93.242	135,056
00083333 0008389	University of Florida	93.242	86,598
00085922	University of South Florida University of Florida	93.242 93.242	77,773 69,651
00085922	University of Florida	93.242	2,623
07-727	Florida State University	93.242	34,564
0901-2007	University of South Florida	93.242	840
1 R03 MH077598-01A1	University of South Florida	93.242	9,181
1R01MH076158	University of South Florida	93.242	1,181
1R01MH080838-01A1	Florida Atlantic University	93.242	145,709
1R01MH086591-01	Florida Atlantic University	93.242	103,845
1R03MH082445-01	University of South Florida	93.242	74,156
1R21MH077669-01A2	University of South Florida	93.242	130,260
1R21MH081046	Florida State University	93.242	181,221
1R21MH084832-01A2	Florida International University	93.242	200,251
1R21MH087932-01A1	Florida Atlantic University	93.242	37,778
1R36MH081728-01	Florida International University	93.242	1,216
1R43MH085474-01	University of South Florida	93.242	54,537
20343-FSU	Florida State University	93.242	222,424
232379-3850	Florida Atlantic University	93.242	16,591
2R44MH076541-04	University of South Florida	93.242	29,542
414074-G	University of Florida	93.242	17,251
5 R01 MH070430-05	University of South Florida	93.242	191,059
5 R21 MH080168-02	University of South Florida	93.242	109,126
5K24MH073696-05	Florida International University	93.242	150,532
5R01MH079943-02	Florida International University	93.242	514,807
5R0MH040859-20REVISE	University of South Florida	93.242	32,533
6092346/RFS800125	University of South Florida	93.242	15,102
61-0834FSU	Florida State University	93.242	17,077
7R01 MH61090-04	University of South Florida	93.242	11,733
7R01MH0440859-21	University of South Florida	93.242	303,990
7R01MH061836	Florida State University	93.242	296,959
9071-8343 E21MH070600	University of Florida	93.242	115,636
F31MH079600	Florida State University	93.242	35,458
F31MH081396	Florida State University	93.242	32,718
F31MH083382 F31MH086174	Florida State University	93.242	31,954
FDP Subaward Agreement	Florida State University Florida International University	93.242 93.242	32,452 23,493
FY06.083.007	University of Florida	93.242	23,493 124,904
1100.000.007	University ULT IUliua	00.ZHZ	124,304

EDERAL AWARDING AGENCY / WARD NUMBER	ADMINISTERING AGENCY	CFDA NUMBER	2009-2010 EXPENDITURES
GW196-10W2630	Florida Atlantic University	93.242	93,090
MED111	Florida State University	93.242	42,531
P.O. 414336-G	University of South Florida	93.242	5,315
R00936,1R34MH078999-01A1	Florida International University	93.242	2,255
R01MH040826	Florida State University	93.242	471,296
R01MH058616	Florida State University	93.242	196,756
	•	93.242	
R01MH076277	Florida State University		433,830
R01MH077730	Florida State University	93.242	558,599
R01MH081012	Florida State University	93.242	222,420
R21MH081094	University of South Florida	93.242	99,214
R21MH083128	Florida State University	93.242	48,163
R34MH078999	Florida State University	93.242	223,830
RR274-333/3840488	Florida State University	93.242	12,619
S090018	University of South Florida	93.242	150,602
UF09012	University of South Florida	93.242	161,608
UF09089	Florida State University	93.242	56,045
Z182802	Florida Atlantic University	93.242	24,728
		93.242	
33430-8S-1239	University of South Florida		142,799
35126-4S-626	University of South Florida	93.243	23,573
3UD1 SM57442-02-3	University of South Florida	93.243	18,957
1 D09HP08330-01-00	Florida International University	93.247	161,348
UF08138	Florida State University	93.247	642
00048190	University of Florida	93.252	969
529-07-0093-00001	University of Florida	93.256	3,734,463
1RO-03OH009493-01A1	University of South Florida	93.262	56,345
3048105180-09-432	University of South Florida	93.262	1,515
3048106680-10-262	University of South Florida	93.262	9,669
6402-1033-00-A	Florida International University	93.262	5,556
P.O. 200-2005-M-1462	University of South Florida	93.262	1,689
Subagreement # 6402-1033-50-C	Florida International University	93.262	1,000
1 E01HP12937-01-00	Florida International University	93.264	143,208
1F31MH084549-01A1	Florida International University	93.272	20,779
5F32AA016449-04	University of South Florida	93.272	58,280
00060084	University of Florida	93.273	202
00066377	University of Florida	93.273	113,063
00066678		93.273	218,425
	University of Florida		
00068232	University of Florida	93.273	379,242
00073151	University of Florida	93.273	127,038
00078480	University of Florida	93.273	694,184
00078639	University of Florida	93.273	43,991
00078897	University of Florida	93.273	6,735
00080459	University of Florida	93.273	129,745
00080970	University of Florida	93.273	23,136
00085575	University of Florida	93.273	49,735
	Florida Atlantic University	93.273	43,700
0352.01.01			
05-SC-NIH-1054	University of South Florida	93.273	6,860
1 R21 AA017667-01A1	University of South Florida	93.273	176,303
1R01AA016212-01A2	Florida International University	93.273	270,068
1R01AA018011-01	Florida International University	93.273	179,321
1R01AA018084-01	Florida International University	93.273	402,923
1R01AA018095-01A1 & 3R01AA018095-01A1S1	Florida International University	93.273	96,650
3 R01 AA011925-05S1	University of South Florida	93.273	154
3R01AA017405-02S1	Florida International University	93.273	747,595
5 R01 AA008333-14	University of South Florida	93.273	230,334
5R01AA013623-08	University of South Florida	93.273	128,551
5R01AA013825-05	Florida International University	93.273	218,173
5R01AA015810-04	Florida International University	93.273	676,465
5R01AA015951-06	University of South Florida	93.273	573,706
5R21AA014407-03	Florida Atlantic University	93.273	31,383
7R21AA014407-2	Florida Atlantic University	93.273	5,692
R01AA016091-02	University of South Florida	93.273	572,470
Subaward No. 0005431,5R37AA011873-12	Florida International University	93.273	66,322
00004325	University of Florida	93.279	1,464
00006331	University of Florida	93.279	185,508
00051189	University of Florida	93.279	3,893
00061422	University of Florida	93.279	82,056
00061506	University of Florida	93.279	8,406
00065867	University of Florida	93.279	262,150

FEDERAL AWARDING AGENCY / AWARD NUMBER	ADMINISTERING AGENCY	CFDA NUMBER	2009-2010 EXPENDITURES
00068213	University of Florida	93.279	225,996
00068359	University of Florida	93.279	7,282
00068939	University of Florida	93.279	39,745
00069993	University of Florida	93.279	120,319
00076247	University of Florida	93.279	216,575
00078810	University of Florida	93.279	105,408
00081353	University of Florida	93.279	164,904
00082941	University of Florida	93.279	1,617
00083510	University of Florida	93.279	78,359
00084495	University of Florida	93.279	177,426
00302-02279.001	University of South Florida	93.279	53,861
1 R21 DA023273-02	University of South Florida	93.279	105,912
1F31DA023728-02	University of South Florida	93.279	6,559
1F31DA025570	Florida State University	93.279	31,664
1F31DA029400	Florida International University	93.279	6,985
1K02DA023048	Florida State University	93.279	113,802
1R01DA016551-01A1	Florida International University	93.279	225,449
1R01DA023405-01A2	Florida International University	93.279	528,319
1R01DA027049-01	Florida International University	93.279	133,896
1R15DA023675-01A2	Florida Atlantic University	93.279	39,698
1R37DA025576-01	Florida International University	93.279	243,249
1R01DA021714-01A2	Florida Atlantic University	93.279	409,182
2 R44 DA13055-02A1	University of South Florida	93.279	31,823
2009-0253-UFL	University of Florida	93.279	15,134
36-1835151/CC0162889	University of South Florida	93.279	50,830
	·	93.279	
5 R01DA10683-06	University of South Florida		2,499
5R01 DA019824-05	University of South Florida	93.279	295,042
5R01DA021521-03	Florida International University	93.279	437,183
5R24DA014260-05	Florida International University	93.279	16,707
5R01DA018916-04	Florida International University	93.279	179,804
7 R01 DA012366-09	Florida International University	93.279	659,785
7 R01 DA021537-02	Florida International University	93.279	309,116
7R01DA012414-08	Florida International University	93.279	26,615
R01DA019356	Florida State University	93.279	188,527
R01DA019627	Florida State University	93.279	140,686
R01DA026854	Florida State University	93.279	14,153
R21DA022351	Florida State University	93.279	140,499
5K08MH082642-03	University of South Florida	93.281	157,050
K08MH080239	Florida State University	93.281	114,973
F31MH080467	Florida State University	93.282	4,602
0003967	University of Florida	93.283	6,816
00042732	University of Florida	93.283	27
00075521	University of Florida	93.283	23,976
000HCPCE-2009-68234	University of North Florida	93.283	5,938
U01DD000304	Florida State University	93.283	332,126
U38/CCU423095	University of South Florida	93.283	21,498
U50/ATU473408-05	Florida A & M University	93.283	8,930
U58/CCU420042-02	University of South Florida	93.283	1,535
00054309	University of Florida	93.286	146,374
00054310	University of Florida	93.286	16,096
00061037	University of Florida	93.286	150,640
00061038	University of Florida	93.286	64,625
00061039	University of Florida	93.286	40,929
00073962	University of Florida	93.286	51,313
00075655	University of Florida	93.286	87,547
00075656	University of Florida	93.286	10,141
00075657	University of Florida	93.286	33,356
00076950	University of Florida	93.286	231,967
05K01EB003465	University of Central Florida	93.286	9,893
09-186-391071	University of South Florida	93.286	24,755
1R01EB009429	University of Central Florida	93.286	241,906
1R15EB00885801	University of Central Florida	93.286	132,586
3001094848	University of Florida	93.286	64,458
3555-01	University of North Florida	93.286	53,695
5R01EB005459	University of Central Florida	93.286	335,002
B6376363109	Florida State University	93.286	852
DSR0003	University of South Florida	93.286	281
R01EB006158	Florida State University	93.286	453,636
UF09092	Florida State University	93.286	26,720

EDERAL AWARDING AGENCY / WARD NUMBER	ADMINISTERING AGENCY	CFDA NUMBER
1 T37 MD001489-01	Florida International University	93.307
1P20MD003375-01	University of South Florida	93.307
1R01MD004002-01	Florida International University	93.307
1R01NR012150-01	Florida International University	93.307
23150-1	University of Florida	93.307
23150-2	University of Florida	93.307
2P20MD002288-01	Florida International University	93.307
2T37MD001489-05	Florida International University	93.307
5P20MD00050102	Florida A & M University	93.307
5P20MD003375-02	University of South Florida	93.307
5R24MD002807	Florida State University	93.307
00070227	University of Florida	93.310
00070229	University of Florida	93.310
00077028	University of Florida	93.310
00087463	University of Florida	93.310
1P41GM089163-01	Florida Atlantic University	93.310
1R03MH085705-01A1	Florida International University	93.310
RL1AA017541	Florida State University	93.310
A10HP00059-10-00	University of Central Florida	93.358
A10HP00153	Florida International University	93.358
00002573	University of Florida	93.361
00005977	University of Florida	93.361
00021327	University of Florida	93.361
00054186	University of Florida	93.361
00054195	University of Florida	93.361
00059535	University of Florida	93.361
00060024	University of Florida	93.361
00060025	University of Florida	93.361
00068353	University of Florida	93.361
00068774	University of Florida	93.361
00084917	University of Florida	93.361
1 F 32 NR010043-01	Florida Atlantic University	93.361
1 R01 NR009120-01A2	Florida International University	93.361

University of South Fiolida	93.307	555,559
Florida International University	93.307	143,981
Florida International University	93.307	34,227
,		
University of Florida	93.307	104,230
University of Florida	93.307	13,517
Florida International University	93.307	1,487,667
Florida International University	93.307	267,150
Florida A & M University	93.307	781,947
University of South Florida	93.307	420,287
Florida State University	93.307	346,146
University of Florida	93.310	270,653
University of Florida	93.310	16,875
University of Florida	93.310	441
University of Florida	93.310	10,807
•		1,497
Florida Atlantic University	93.310	,
Florida International University	93.310	12,761
Florida State University	93.310	340,531
University of Central Florida	93.358	127,098
Florida International University	93.358	4,609
University of Florida	93.361	24,465
University of Florida	93.361	109,503
University of Florida	93.361	1,354
•		
University of Florida	93.361	228,627
University of Florida	93.361	8
University of Florida	93.361	12,125
University of Florida		,
,	93.361	43,347
University of Florida	93.361	4,137
University of Florida	93.361	7,931
University of Florida	93.361	8,993
University of Florida	93.361	77,497
Florida Atlantic University	93.361	83,621
Florida International University	93.361	489,794
		519,564
University of South Florida	93.361	
University of Central Florida	93.361	55,556
University of North Florida	93.361	55,641
University of Central Florida	93.361	47,716
University of South Florida	93.361	380,386
University of South Florida	93.361	36,627
University of South Florida	93.361	1,516
University of Central Florida	93.361	47,520
University of Florida	93.389	6
University of Florida	93.389	6,108
University of Florida	93.389	268
University of Florida		255,239
,	93.389	,
University of Florida	93.389	15,261
University of Florida	93.389	42,028
University of Florida	93.389	206,069
University of Florida		
,	93.389	325,000
University of Florida	93.389	500,000
University of Florida	93.389	10,012
University of Florida	93.389	1,226,287
-		
University of Florida	93.389	6,060
University of Florida	93.389	187,459
University of Florida	93.389	707,957
University of Florida	93.389	3,039,630
University of Florida	93.389	110,743
University of Florida	93.389	94,496
University of Florida	93.389	34,019
University of Florida	93.389	144,361
•		
University of Florida	93.389	18,390
University of Florida	93.389	14,868
University of Florida	93.389	2,493
University of Florida	93.389	7,500
University of Florida	93.389	8,333
University of Florida	93.389	16,000
University of Florida	93.389	20,102
•		
University of Florida	93.389	20,991
University of Florida	93.389	11,628

2009-2010 EXPENDITURES

5,705

535,559

FEDERAL AWARDING AGENCY / AWARD NUMBER	ADMINISTERING AGENCY	CFDA NUMBER	2009-2010 EXPENDITURES
00086209	University of Florida	93.389	9,225
00086523	University of Florida	93.389	16,556
00086524	University of Florida	93.389	13,208
00086525	University of Florida	93.389	1,573
00086556	University of Florida	93.389	28,500
00087222	University of Florida	93.389	4,909
00087223	University of Florida	93.389	5,000
00087421	University of Florida	93.389	15,293
00087425	University of Florida	93.389	310,188
00087426	University of Florida	93.389	85,422
1581 G JB151	Florida State University	93.389	221,621
1S10RR025080	Florida State University	93.389	2,000,000
267038480301	University of South Florida	93.389	272,867
5 U54 RR019259 03	University of South Florida	93.389	25,565
7 U54 RR019259-02	University of South Florida	93.389	10,863
PO 5600388266	University of Florida	93.389	15,032
U54RR019259	University of South Florida	93.389	223,099
00056455	University of Florida	93.393	2,554
00059239	University of Florida	93.393	3,144
00067424	University of Florida	93.393	307,386
00067795	University of Florida	93.393	205,976
00067822	University of Florida	93.393	8,193
00067823	University of Florida	93.393	22,404
00068715	University of Florida	93.393	35,083
00071064	University of Florida	93.393	190,189
00073223	University of Florida	93.393	76,555
00073224	University of Florida	93.393	11,803
00074237	University of Florida	93.393	188,473
00074238	University of Florida	93.393	27,442
00074446	University of Florida	93.393	6,022
00075045	University of Florida	93.393	4,147
00075479	University of Florida	93.393	185,873
00075480	University of Florida	93.393	254,020
00076725	University of Florida	93.393	53,085
00076726	University of Florida	93.393	29,087
00077007	University of Florida	93.393	121,261
00081490	University of Florida	93.393	3,092
00083022	University of Florida	93.393	8,327
00083743	University of Florida	93.393	128,346
1 RO3 CA121750-01	University of South Florida	93.393	4,828
10-14922-99-04-G6	University of South Florida	93.393	8,795
10-15880-99-01-G1	University of Florida	93.393	5,554
1R03CA141199-01	Florida Atlantic University	93.393	59,438
2005-009	University of South Florida	93.393	11,202
2003-009 2R56CA093455-05	Florida Atlantic University	93.393	90,214
5-51368	University of Florida	93.393	6,393
5R03 CA130028 (CHOP)	University of South Florida	93.393	4,498
5R03CA124215-03	Florida International University	93.393	2,629
C00023743-1	University of South Florida	93.393	107,636
R01 CA123346-05	University of South Florida	93.393	605,103
R01CA069222	Florida State University	93.393	177,277
	5		
R03CA138069	Florida State University	93.393	79,201
00051551	University of Florida	93.394	76,823
00068554	University of Florida	93.394	234,353
00069677	University of Florida	93.394	112,595
00069952	University of Florida	93.394	77,855
00075020	University of Florida	93.394	124,304
00076666	University of Florida	93.394	16,843
004	University of Florida	93.394	9,693
1 U01 CA85052-04	University of South Florida	93.394	29,406
1 U01 CA85052-05	University of South Florida	93.394	2,710
10-13847-99-02-G1	University of South Florida	93.394	73,681
21002350-30611A	University of Florida	93.394	32,411
3R29H	University of Florida	93.394	111,816
5 R01 CA055652-13	University of South Florida	93.394	214
5 R01 CA103965-04	University of South Florida	93.394	103,294
5-41990-G1	University of Florida	93.394	15,758
5R21CA119177	Florida State University	93.394	92,314
00066215	University of Florida	93.395	279,243

00066216 University of Florida 93.335 00066217 University of Florida 93.335 00072325 University of Florida 93.335 00077277 University of Florida 93.335 000772727 University of Florida 93.335 00077424 University of Florida 93.335 00022735 University of Florida 93.335 00022730 University of Florida 93.395 0002279 University of Florida 93.395 00022679 University of Florida 93.395 1015348-90-10-1	CFDA NUMBER		DERAL AWARDING AGENCY / /ARD NUMBER
00066317 University of Florida 93.386 00066387 University of Florida 93.386 00077267 University of Florida 93.386 0007742 University of Florida 93.386 0007742 University of Florida 93.385 0007742 University of Florida 93.385 0002726 University of Florida 93.385 0002727 University of Florida 93.385 0002729 University of Florida 93.385 101336-89-01-01 University of Florida 93.385 101337-89-01-01 University of Florida 93.385 119605 University of Florida 93.385 19875 University of South Florida 93.385 19875 University of South Florida 93.385 19875 University of South Florida 93.385	 93.395	University of Florida 93.395	0066216
0007283 University of Florida 93.386 00077672 University of Florida 93.386 0007842 University of Florida 93.385 00082678 University of Florida 93.385 00082679 University of Florida 93.385 00082679 University of Florida 93.385 00082679 University of Suth Florida 93.385 00082679 University of Suth Florida 93.385 1151801 University of Suth Florida 93.385 1221-7585-200-200566 University of Florida 93.385 1357 University of Florida 93.385 1367 University of Florida 93.385 2000-00851-02 University of Florida 93.385 2010-0081280-05 University of Suth Florida 93.385 2010-0081280-05 University of Suth Florida 93.385 2010-0081280-06 University of	93.395		0066217
00077672 University of Florida 93.365 0007842 University of Florida 93.365 00028133 University of Florida 93.385 00028278 University of Florida 93.385 00028279 University of Florida 93.385 100325 Florida State University 93.385 100325 Florida State University 93.385 1015346-89-01-61 University of Florida 93.385 1151601 University of Florida 93.385 12217-7555-209-200656 University of Florida 93.385 19976 University of Florida 93.385 19977 University of Florida 93.385 19978 University of Florida 93.385 19978 University of Florida 93.385 200006863 University of Florida 93.385 200006863 University of Florida 93.385 200006863 University of Florida 93.385 200004863 University of Florida 93.385 2010747180-03 University of South Florida	93.395	University of Florida 93.395	0066387
000778/2 University of Florida 93.385 00078424 University of Florida 93.385 00082878 University of Florida 93.385 00082879 University of Florida 93.385 00082879 University of Florida 93.385 00082879 University of Florida 93.385 1015346.69.01.01 University of Florida 93.385 1151601 University of Florida 93.385 1221-7588-208-200568 University of Florida 93.385 19056 University of Florida 93.385 19076 University of Florida 93.385 19076 University of Florida 93.385 20006683 University of Florida 93.385 2010608610 93.385 93.385 2010608612 University of Such Florida 93.385 2010608613 University of Such Florida 93.385 2010608612 University of Such Florida 93.385 2010608612 University of Such Florida 93.385 2010608612 University of Such Florida	93.395	University of Florida 93.395	0072938
00079424 University of Florida 93.395 00082378 University of Florida 93.395 00082679 University of Florida 93.395 100325 Florids State University 93.395 100326 University of Florida 93.395 1151601 University of Florida 93.395 1217.758.209.200656 University of Florida 93.395 17436 University of Florida 93.395 19767 University of Florida 93.395 19775 University of Florida 93.395 19775 University of Florida 93.395 200066861 University of Florida 93.395 200066862 University of Florida 93.395 200066863 University of Florida 93.395 200068663 University of Florida 93.395 200068663 University of Florida 93.395 200068663 University of South Florida 93.395 2010476181-94 University of South Florida 93.395 2010476181-94 University of South Florida<	93.395	University of Florida 93.395	0077267
00082379 University of Florida 93.395 00082679 University of Florida 93.395 1015346-99-01-G1 University of Florida 93.395 1015346-99-01-G1 University of Florida 93.395 1015346-99-01-G1 University of Florida 93.395 1221-7558-209-200656 University of Florida 93.395 19076 University of Florida 93.395 19076 University of Florida 93.395 19076 University of Florida 93.395 19972 University of Florida 93.395 19976 University of Florida 93.395 2000005663 University of Florida 93.395 20100005663 University of South Florida 93.395 20110CA081920-09 University of South Florida 93.395 201212499650607 University of South Florida 93.395 2012124919505007 University of South Florida 93.395 201212491910 University of South Florida 93.395 20121241911 University of South Florida 93.395	93.395	University of Florida 93.395	0077672
00082878 University of Florida 93.395 00082879 University of South Florida 93.395 1015346-99-01-01 University of South Florida 93.395 1151601 University of South Florida 93.395 1151801 University of Florida 93.395 117346-89-01-061 University of Florida 93.395 117366 University of Florida 93.395 11976 University of Florida 93.395 11977 University of Florida 93.395 11977 University of Florida 93.395 11976 University of Florida 93.395 200006863 University of Florida 93.395 2010208192-09 University of Florida 93.395 20116208192-09 University of South Florida 93.395 20116208192-09 University of Florida 93.395 20116208192-09 University of South Florida 93.395 20116208192-09 University of South Florida 93.395 20116208192-09 University of South Florida 93.395 2	93.395	University of Florida 93.395	0079424
0002679 University of Florida 93.395 1013346-99.01-01 University of Florida 93.395 10151601 University of Florida 93.395 1221-7558.209.200566 University of Florida 93.395 17436 University of Florida 93.395 19076 University of Florida 93.395 2000065683 University of Florida 93.395 2010002699 University of South Florida 93.395 2010005681 University of South Florida 93.395 20104701961-0	93.395		0082133
0002679 University of Florida 93.395 1013346-99-01-01 University of Florida 93.395 10151601 University of Florida 93.395 1221-758-209-200656 University of Florida 93.395 17436 University of Florida 93.395 19076 University of Florida 93.395 2000066683 University of Florida 93.395 20100066684 University of South Florida 93.395 20100066685 University of South Florida 93.395 20100066686 University of South Florida 93.395 20100066686 University of South Florida 93.395 2010006686	93.395	University of Florida 93.395	0082678
100225 Florida State University of South Florida 93.385 1151840 University of Florida 93.385 1151801 University of Florida 93.385 17436 University of Florida 93.385 17436 University of Florida 93.385 19976 University of Florida 93.385 19977 University of Florida 93.385 19975 University of Florida 93.385 2000066663 University of Florida 93.385 2000066663 University of Florida 93.385 201020081020 University of Florida 93.385 201020081020 University of Florida 93.385 201020081020 University of South Florida 93.385 20102008120-09 University of South Florida 93.385 5 P0101120120-03 University of South Florida 93.385 5 P0101120120-03 University of South Florida 93.385 5 P010100 Florida Lattation 93.385 5 P010100 Florida Lattation 93.385 5 P010100			0082679
1013601 University of South Florida 93.385 1221-758-200-200556 University of Florida 93.395 17436 University of Florida 93.395 19065 University of Florida 93.395 19076 University of Florida 93.395 199772 University of Florida 93.395 199775 University of Florida 93.395 2000056563 University of Florida 93.395 200005650 University of Florida 93.395 201400-0014 University of South Florida 93.395 20140-0014 University of South Florida 93.395 20140-001 University of South Florida 93.395			
115101 University of Florida 93.385 1721-758-200056 University of Florida 93.395 17356 University of Florida 93.385 19076 University of Florida 93.385 19977 University of Florida 93.385 19875 University of Florida 93.385 19875 University of Florida 93.385 2008-0831-02 University of Florida 93.385 2018-0205563 University of Florida 93.385 2018-0205667 University of South Florida 93.385 2018-020567 University of South Florida 93.385 2018-020567 University of South Florida 93.395 2018-020567 University of South Florida 93.395 2018-020567 University of South Florida 93.395 2018-0205 University of South Florida 93.395 2017-0205 University of South Florida 93.395 2017-02179-03 University of South Florida 93.395 2017-02179-03 University of Florida 93.395 2017-02179 University of Florida 93.395 2			
1221-758-209-200856 University of Florida 93.385 19065 University of Florida 93.395 19076 University of Florida 93.395 19977 University of Florida 93.395 19977 University of Florida 93.395 19975 University of Florida 93.395 2000056563 University of Florida 93.395 2000056563 University of Florida 93.395 2012209850607 University of South Florida 93.395 20140A081320-09 University of South Florida 93.395 20140A081320-09 University of South Florida 93.395 20140A01379-13 University of South Florida 93.395 5 P01 CAN1920-02 University of South Florida 93.395 5 P01 CAN1976-13 University of South Florida 93.395 5 P01 CAN1978-13 University of South Florida			
17436 University of Florida 93.386 19965 University of Florida 93.395 19976 University of Florida 93.395 19875 University of Florida 93.395 19875 University of Florida 93.395 20006.08543 University of Florida 93.395 2009.08514.02 University of Florida 93.395 20102.0891920-09 University of South Florida 93.395 21102.0491920-09 University of South Florida 93.395 21102.0491920-09 University of South Florida 93.395 210102.0491920-09 University of South Florida 93.395 210102.0491920-09 University of South Florida 93.395 210102.0491920-09 University of South Florida 93.395 210102.047197-13 University of South Florida 93.395 210102.047197-13 University of South Florida 93.395 20010.00 Florida Atlantic University of South Florida 93.395 20102.019711-09 University of South Florida 93.395 20102.02 University of Central Florida 93.395 20102.02 Uni			
19065 University of Florida 93.395 19076 University of Florida 93.395 19875 University of Florida 93.395 20005653 University of Florida 93.395 20005653 University of Florida 93.395 20102A031-02 University of Florida 93.395 20102A03120-09 University of South Florida 93.395 5 P01 CA11821-0-03 University of South Florida 93.395 5 R01 CA271976-13 University of South Florida 93.395 5 R01 CA271976-13 University of South Florida 93.395 5 R01 CA271976-0 University of South Florida 93.395 5 R01 CA271976-0 University of South Florida 93.395 5 R01 CA211978-13 University of South Florida 93.395 5 R01 CA2197861 University of South Florida 93.395 5 R01 CA239 University of South Florida			
19076 University of Florida 93.395 19872 University of Florida 93.395 19875 University of Florida 93.395 1815CA118253-01A1 Florida International University of Florida 93.385 2000.06663 University of Florida 93.385 20121208250007 University of Florida 93.385 2121208250007 University of South Florida 93.395 21010CA081920-09 University of South Florida 93.395 21010CA081920-09 University of South Florida 93.395 5 PR01 CAN11920-03 University of South Florida 93.395 5 PR01 CAN11976-13 University of South Florida 93.395 5 PR01 CAN11900-02 University of South Florida 93.395 5 PR01 CAN1190-02 University of South Florida 93.395		,	
19872 University of Florida 93.395 19875 University of Florida 93.395 200005655 Othicersity of Florida 93.395 2000056563 University of Florida 93.395 2010026565 University of Florida 93.395 20102A081402 University of Florida 93.395 20102A081520-09 University of Florida 93.395 20102A081520-09 University of South Florida 93.395 SP01 CA115210-03 University of South Florida 93.395 SP01 CA11196-05 University of South Florida 93.395 SP01 CA11080-02 University of South Florida 93.395 SP01 CA1000 Florida State University of South Florida 93.395 SP01 CA12866 University of Contral Florida 93.395 SP01CA12806 Univers		,	
19875 University of Florida 93.395 2000056563 University of Florida 93.395 2008-0821-02 University of Florida 93.395 2018-0821-02 University of Florida 93.395 2018-0821-02 University of Florida 93.395 2018-0825-09 University of South Florida 93.395 2010-081820-09 University of South Florida 93.395 5 POI CARTISH-04 University of South Florida 93.395 5 POI CARTISH University of South Florida 93.395 5 POI CARTISH 93.395 93.995 7 POI CANTISH </td <td></td> <td></td> <td></td>			
IR15CA119253-01A1 Findia International University 93.395 200060631-02 University of Fiorida 93.395 20008.0831-02 University of Fiorida 93.395 20100.0801920-09 University of Fiorida 93.395 21100.0801920-09 University of South Florida 93.395 5 P01 CA11821-0-03 University of South Florida 93.395 5 P01 CA11821-0-03 University of South Florida 93.395 5 P01 CA11821-0-03 University of South Florida 93.395 5 P01 CA1191-04 93.395 93.395 5 P01 CA1190-02 University of South Florida 93.395 5 P01 CA1190-03 Partical State University 93.395 5 P01 CA1190-04 93.395 Partical State University of South Florida 93.395 5 P01 CA126801 University of Contral Florida 93.395 Partical State University of South Florida 93.395			
200065683 University of Florida 93.395 2008-0831-02 University of Florida 93.395 21100-0801920-09 University of South Florida 93.395 21010-0801920-09 University of South Florida 93.395 5 P011 CA718210-03 University of South Florida 93.395 5 P011 CA71811-04 University of South Florida 93.395 5 R012 CA75243-05 University of South Florida 93.395 5 R011 CA711976-13 University of South Florida 93.395 5 R011 CA711976-13 University of South Florida 93.395 5 R011 CA711976-13 University of South Florida 93.395 5 R011 CA71196-13 93.395 93.395 5 R011 CA11196-02 University of South Florida 93.395 5 R011 CA11196-03 University of Contral Florida 93.395 5 R011 CA11196-04 University of Contral Florida 93.395 5 R011 CA11196-05 University of Contral Florida 93.395 5 R011 CA11196-05 University of Contral Florida 93.395 5 R011 CA1131080 University of Contral Florida 93.395 <td></td> <td></td> <td></td>			
2008-0831-02 University of Florida 93.395 22128/08550607 University of South Florida 93.395 2110CA081920-09 University of South Florida 93.395 5 P01 CA11821-0-03 University of South Florida 93.395 5 P01 CA11821-0-03 University of South Florida 93.395 5 R01 CA711976-13 University of South Florida 93.395 5 R01 CA11196-05 University of South Florida 93.395 5 R01 CA11196-02 University of South Florida 93.395 5 R01 CA11196-05 University of South Florida 93.395 6 R014000 Florida State University of South Florida 93.395 6 R014000 Florida Atlantic University of South Florida 93.395 6 R014020 University of Contral Florida 93.395 6 R014020 University of Contral Florida 93.395 6 R014020 University of Contral Florida 93.395 7 R01CA12865 University of Contral Florida 93.395 8 R016212865 University of Florida 93.395 8 R016242865 University of Florida 93.396 <td></td> <td></td> <td></td>			
221298550607 University of Florida 93.395 2U10CA01920-09 University of South Florida 93.395 41880-8545 University of South Florida 93.395 5 F01 CA716181-04 University of South Florida 93.395 5 R01 CA76181-04 University of South Florida 93.395 5 R01 CA76181-04 University of South Florida 93.395 5 R01 CA761976-13 University of South Florida 93.395 5 R01 CA71976-13 University of South Florida 93.395 5 R01 CA71080-02 University of South Florida 93.395 5 R01 CA711980-02 University of South Florida 93.395 5 R01 CA71080-02 University of South Florida 93.395 5 R01 CA7106439 University of Central Florida 93.395 6 GAFA064333PO@0461090 University of South Florida 93.395 R01CA128665 University of South Florida 93.395 R01CA128665 University of South Florida 93.395 S0402 University of South Florida 93.396 S00073517 University of South Florida 93.396 <t< td=""><td></td><td></td><td></td></t<>			
2U10CA081920-09 University of South Florida 93.395 41880-8545 University of South Florida 93.395 5 P01 CA118210-03 University of South Florida 93.395 5 R01 CA76181-04 University of South Florida 93.395 5 R01 CA701976-13 University of South Florida 93.395 5 R01 CA71119-05 University of South Florida 93.395 5 R01 CA71119-05 University of South Florida 93.395 5 R01 CA71119-05 University of South Florida 93.395 5 R01 CA7011976-13 University of South Florida 93.395 5 R01 CA11196-02 University of South Florida 93.395 5 R01 CA12580 University of Central Florida 93.395 5 R01 CA128865 University of Central Florida 93.395 7 R01CA128865 University of South Florida 93.395 7 R01CA128865 University of South Florida 93.395 7 R01CA128865 University of South Florida 93.396 7 R01CA128865 University of South Florida 93.396 7 R01CA128865 University of South Florida 93.396			
41880-8545 University of South Florida 93.395 5 P01 CA11821-03 University of South Florida 93.395 5 R20 CA75243-05 University of South Florida 93.395 5 R01 CA711976-13 University of South Florida 93.395 5 R01 CA71109-00 University of South Florida 93.395 5 R01 CA71106439 University of Central Florida 93.395 CAFA064333PC@u6461090 University of Central Florida 93.395 R15CA125681 University of Central Florida 93.395 R15CA125681 University of South Florida 93.395 S08-002 University of South Florida 93.395 S08-002 University of South Florida 93.396 S08-002 University of Florida 93.396 S08-002 University of Florida 93.396 S08-002 University of Florida 93.396 S08-002	93.395	University of Florida 93.395	2128/98550607
F POI CA118210-03 University of South Florida 93.395 5 R01 CA76181-04 University of South Florida 93.395 5 R02 CA75243-05 University of South Florida 93.395 5 R01 CA0711976-13 University of South Florida 93.395 5 R01 CA11196-05 University of South Florida 93.395 5 R01 CA11196-02 University of South Florida 93.395 60014000 Florida State University 93.395 60014000 Florida State University 93.395 60014000 University of Central Florida 93.395 7R01CA128865 University of South Florida 93.395 80102 University of South Florida 93.395 S08-002 University of South Florida 93.396 0007612 University of Florida 93.396 0007705 University of Florida 93.396 00007705 University of Florid	93.395	University of South Florida 93.395	U10CA081920-09
F R01 CA76181-04 University of South Florida 93.395 5 R29 CA75243-05 University of South Florida 93.395 5 R01 CA711976-13 University of South Florida 93.395 5 R01 CA71080-02 University of South Florida 93.395 5 R01 CA71080-02 University of South Florida 93.395 6 R01 CA06439 University of South Florida 93.395 6 R01 CA768433 University of Central Florida 93.395 R15CA135513-01 Florida Altantic University of Central Florida 93.395 R15CA125681 University of Central Florida 93.395 R15CA125681 University of South Florida 93.395 S08-002 University of South Florida 93.396 S08-002 University of Florida 93.396 S0007512 University of Florida 93.396 S0007705 University of	93.395	University of South Florida 93.395	1880-8545
5 R29 CA75243-05 University of South Florida 93.395 5 RO1 CA071976-13 University of South Florida 93.395 5 RO1 CA111196-05 University of South Florida 93.395 5 RO1 CA131080-02 University of South Florida 93.395 60014000 Florida State University 93.395 60014000 Florida State University 93.395 60014000 Florida Atlantic University 93.395 60014000 University of Florida 93.395 60014000 University of Florida 93.395 6014000 University of Florida 93.395 601428865 University of Central Florida 93.395 R15CA125681 University of South Florida 93.395 S08-002 University of South Florida 93.396 00073717 Florida Atlantic University of South Florida 93.396 00073717 University of South Florida 93.396 00073705 University of Florida 93.396 00077705 University of Florida 93.396 00077706 University of Florida	93.395	University of South Florida 93.395	P01 CA118210-03
5 R01 CA071976-13 University of South Florida 93.395 5R01 CA111196-05 University of South Florida 93.395 5R01 CA131080-02 University of South Florida 93.395 6U19 CA067771-09 University of South Florida 93.395 6U14000 Florida State University 93.395 7R01 CA106439 University of Florida 93.395 R15CA125513-01 Florida State University 93.395 R15CA125513-01 Florida Attantic University 93.395 R15CA125681 University of Central Florida 93.395 R41CA139785 University of South Florida 93.395 SUBAWARD# S0179367 Florida Attantic University 93.395 0006856 University of Florida 93.396 00073517 University of Florida 93.396 0007705 University of Florida 93.396 0007706 University of Florida 93.396 00083005 University of Florida 93.396 00083014 University of Florida 93.396 00088570 University of South Florida <t< td=""><td>93.395</td><td>University of South Florida 93.395</td><td>R01 CA76181-04</td></t<>	93.395	University of South Florida 93.395	R01 CA76181-04
5 R01 CA071976-13 University of South Florida 93.395 5R01 CA11196-05 University of South Florida 93.395 5R01 CA131080-02 University of South Florida 93.395 6U19 CA067771-09 University of South Florida 93.395 60114000 Florida State University 93.395 GAFA064333PC#0461090 University of Florida 93.395 R1CA128865 University of Central Florida 93.395 R15CA125811 University of Central Florida 93.395 R41CA139785 University of South Florida 93.395 S08-002 University of South Florida 93.395 S08-002 University of Florida 93.396 000073517 University of Florida 93.396 000073517 University of Florida 93.396 000073517 University of Florida 93.396 0007705 University of Florida 93.396 00077106 University of Florida 93.396 00077105 University of Florida 93.396 00080505 University of Florida 93.396	93.395	University of South Florida 93.395	R29 CA75243-05
SR01 CA111196-05 University of South Florida 93.395 SR01 CA131080-02 University of South Florida 93.395 S0119 CA057771-09 University of South Florida 93.395 60014000 Florida State University 93.395 GAFA064333PC#0461090 University of Central Florida 93.395 GAFA064333PC#0461090 University of Central Florida 93.395 R1GCA152513-01 Florida Atlantic University 93.395 R1GCA125861 University of Central Florida 93.395 R41CA139785 University of South Florida 93.395 SUBAWARD# S0179367 Florida Atlantic University 93.396 00073517 University of Florida 93.396 000771705 University of Florida 93.396 00077705 University of Florida 93.396 00077706 University of Florida 93.396 00086866 University of Florida 93.396 00077705 University of Florida 93.396 00077705 University of Florida 93.396 00088713 University of Florida		· · · · · · · · · · · · · · · · · · ·	
5R01CA131080-02 University of South Florida 93.395 5U19 CA067771-09 University of South Florida 93.395 60014000 Florida State University 93.395 GAFA064333PC#0461090 University of Central Florida 93.395 IR15CA135513-01 Florida Atlantic University 93.395 R01CA128865 University of Central Florida 93.395 R15CA125681 University of South Florida 93.395 S08-002 University of South Florida 93.396 S08-002 University of Florida 93.396 00066856 University of Florida 93.396 00076122 University of Florida 93.396 0007705 University of Florida 93.396 0007706 University of Florida 93.396 0008570 University of Florida 93.396 00085713 University of Florida 93.396 0008570 University of Florida 93.396 0008570 University of Florida 93.396 0008570 University of South Florida 93.396			
5U19 CA067771-09 University of South Florida 93.395 60014000 Florida State University 93.395 CAFA064339 University of Central Florida 93.395 CAFA064333P0@/d61090 University of Central Florida 93.395 IR15CA13561-01 Florida Atlantic University of South Florida 93.395 R15CA125681 University of Central Florida 93.395 S08-002 University of South Florida 93.395 S08-002 University of South Florida 93.395 S08-002 University of Florida 93.396 00073517 University of Florida 93.396 00077105 University of Florida 93.396 00081302 University of South Florida 93.396 <td></td> <td></td> <td></td>			
60014000 Florida State University 93.395 7R01CA106439 University of Florida 93.395 CAFA064339C/0461090 University of Florida 93.395 IR15CA135513-01 Florida Atlantic University 93.395 R01CA128665 University of Central Florida 93.395 R41CA139785 University of South Florida 93.395 S08-002 University of South Florida 93.395 S08-002 University of Florida 93.395 S08-002 University of Florida 93.395 S08-002 University of Florida 93.396 000763617 University of Florida 93.396 00073517 University of Florida 93.396 0007705 University of Florida 93.396 00077706 University of Florida 93.396 0008570 University of Florida 93.396 00085713 University of Florida 93.396 0008570 University of Florida 93.396 0008571 University of South Florida 93.396 00085713 <			
7R01CA106439 University of Central Florida 93.395 GAFA064333P0/00461090 University of Florida 93.395 R15CA135513-01 Florida Atlantic University 93.395 R01CA128865 University of Central Florida 93.395 R15CA135613-01 University of Central Florida 93.395 R15CA139785 University of South Florida 93.395 S08-002 University of Florida 93.395 SUBAWARD# S0179367 Florida Atlantic University of Florida 93.396 000073517 University of Florida 93.396 0007705 University of Florida 93.396 0007705 University of Florida 93.396 00081932 University of Florida 93.396 0008570 University of Florida 93.396 00085713 University of South Florida 93.396 0008570 University of South Florida 93.396 0008570 University of South Florida 93.396 0008570 University of South Florida 93.396 00085701 University of South Florida		· · · · · · · · · · · · · · · · · · ·	
GAFA064333PC#0461090 University of Florida 93.395 IR15CA135513-01 Florida Atlantic University 93.395 R115CA125865 University of Central Florida 93.395 R15CA125681 University of South Florida 93.395 R41CA139785 University of South Florida 93.395 SUBAWARD# S0179367 Florida Atlantic University 93.395 0006856 University of Florida 93.396 00073517 University of Florida 93.396 0007705 University of Florida 93.396 00077706 University of Florida 93.396 00083005 University of Florida 93.396 00085770 University of Florida 93.396 00085770 University of South Florida 93.396 00085770 University of South Florida 93.396 11241CA108653-01A1 University of South Florida 93.396 124352-04-05-C1 University of South Florida 93.396 1204308653-01A1 University of South Florida 93.396 12043046-05 University of South Florida			
IR15CA135513-01 Florida Atlantic University of Central Florida 93.395 R01CA128865 University of Central Florida 93.395 R15CA125681 University of Central Florida 93.395 R41CA139785 University of South Florida 93.395 S08-002 University of South Florida 93.395 S08-002 University of Florida 93.395 00066856 University of Florida 93.396 00076122 University of Florida 93.396 0007705 University of Florida 93.396 0007706 University of Florida 93.396 0007706 University of Florida 93.396 00081932 University of Florida 93.396 00085713 University of Florida 93.396 00085770 University of South Florida 93.396 1R21 CA108653-01A1 University of South Florida 93.396 00085770 University of South Florida 93.396 1R21 CA108653-01A1 University of South Florida 93.396 1R21 CA108653-01A1 University of South Florida <t< td=""><td></td><td>•</td><td></td></t<>		•	
R01CA128865 University of Central Florida 93.395 R15CA125681 University of Central Florida 93.395 S08-002 University of South Florida 93.395 S08-002 University of South Florida 93.395 S08-002 University of South Florida 93.395 00066856 University of Florida 93.396 00073517 University of Florida 93.396 00076122 University of Florida 93.396 0007705 University of Florida 93.396 0007706 University of Florida 93.396 00081932 University of Florida 93.396 0008505 University of Florida 93.396 00085713 University of Florida 93.396 00085713 University of South Florida 93.396 00085713 University of South Florida 93.396 10:14352-04-05-C1 University of South Florida 93.396 10:14352-04-05-C1 University of South Florida 93.396 5 R01 CA7301 University of South Florida 93.396			
R15CA125681 University of Central Florida 93.395 R41CA139785 University of South Florida 93.395 S08-002 University of South Florida 93.395 SUBAWARD# \$0179367 Florida Atlantic University 93.396 00076826 University of Florida 93.396 00073517 University of Florida 93.396 00077105 University of Florida 93.396 00077706 University of Florida 93.396 0007705 University of Florida 93.396 0007706 University of Florida 93.396 00083005 University of Florida 93.396 00083005 University of Florida 93.396 00085713 University of South Florida 93.396 00085770 University of South Florida 93.396 1 R21 CA108653-01A1 University of South Florida 93.396 20289/98010420 University of South Florida 93.396 5 R01 CA33146-05 University of South Florida 93.396 5 R01 CA30315-04 University of South Florida 93.396		•	
R41CA139785 University of South Florida 93.395 S08-002 University of South Florida 93.395 SUBAWARD# \$0179367 Florida Atlantic University 93.395 00066856 University of Florida 93.396 00073517 University of Florida 93.396 0007705 University of Florida 93.396 00077705 University of Florida 93.396 00077706 University of Florida 93.396 00081932 University of Florida 93.396 00085770 University of Florida 93.396 00085770 University of Florida 93.396 00085770 University of South Florida 93.396 00085770 University of South Florida 93.396 02289/98010420 University of South Florida 93.396 5 R01 CA77301 University of South Florida 93.396 5 R01 CA7301 University of South Florida 93.396 5 R01 CA0314-0.05 University of South Florida 93.396 5 R01 CA03015-0.4 University of South Florida 93.396 </td <td></td> <td></td> <td></td>			
S08-002 University of South Florida 93.395 SUBAWARD# S0179367 Florida Atlantic University 93.395 00066856 University of Florida 93.396 0007317 University of Florida 93.396 0007705 University of Florida 93.396 00077706 University of Florida 93.396 00077706 University of Florida 93.396 00083005 University of Florida 93.396 00085713 University of Florida 93.396 00085770 University of South Florida 93.396 00085770 University of South Florida 93.396 102420420 University of South Florida 93.396 20289/8010420 University of South Florida 93.396 5 R01 CA90315-04 University of South Florida 93.			
SUBAWARD# S0179367 Florida Åtantic University 93.395 0006856 University of Florida 93.396 00073517 University of Florida 93.396 00076122 University of Florida 93.396 00077705 University of Florida 93.396 00077706 University of Florida 93.396 00081932 University of Florida 93.396 0008570 University of Florida 93.396 00085770 University of Florida 93.396 00085770 University of Florida 93.396 00085770 University of South Florida 93.396 00085770 University of South Florida 93.396 00085770 University of South Florida 93.396 0014352-04-05-C1 University of South Florida 93.396 20289/98010420 University of South Florida 93.396 5 R01 CA77301 University of South Florida 93.396 5 R01 CA90315-04 University of South Florida 93.396 5 R01 CA90315-04 University of South Florida 93.396			
00066856 University of Florida 93.396 00073517 University of Florida 93.396 00076122 University of Florida 93.396 00077105 University of Florida 93.396 00077706 University of Florida 93.396 00083005 University of Florida 93.396 00083005 University of Florida 93.396 00083005 University of Florida 93.396 00085713 University of Florida 93.396 00085770 University of South Florida 93.396 1 R21 CA108653-01A1 University of South Florida 93.396 00085770 University of South Florida 93.396 20289/98010420 University of South Florida 93.396 5 R01 CA77301 University of South Florida 93.396 5 R01 CA83146-05 University of South Florida 93.396 5 R01 CA050211-19 University of South Florida 93.396 5 R01 CA050211-19 University of South Florida 93.396 5 R01 CA0524 University of Florida 93.396			
00073517 University of Florida 93.396 00076122 University of Florida 93.396 0007705 University of Florida 93.396 0007706 University of Florida 93.396 00083005 University of Florida 93.396 00085713 University of Florida 93.396 00085770 University of Florida 93.396 00085770 University of South Florida 93.396 00085770 University of South Florida 93.396 00085770 University of South Florida 93.396 10-14352-04-05-C1 University of South Florida 93.396 20289/98010420 University of South Florida 93.396 5 R01 CA77301 University of South Florida 93.396 5 R01 CA83146-05 University of South Florida 93.396 5 R01 CA050211-19 University of South Florida 93.396 7 R21CA129265-03 Florida International University 93.396 6 R01CA109524 University of Florida 93.396 00078855 University of Florida 93.397		,	
00076122 University of Florida 93.396 00077705 University of Florida 93.396 00077706 University of Florida 93.396 00081932 University of Florida 93.396 0008570 University of Florida 93.396 00085770 University of Florida 93.396 00085770 University of Florida 93.396 00085770 University of South Florida 93.396 02089/8010420 University of South Florida 93.396 02089/8010420 University of South Florida 93.396 5 R01 CA77301 University of South Florida 93.396 5 R01 CA83146-05 University of South Florida 93.396 5 R01 CA00315-04 University of South Florida 93.396 5 R01 CA05211-19 University of South Florida 93.396 5 R01 CA05203 Florida International University 93.396 6 R01CA019524 University of Central Florida 93.396 6 R01CA109524 University of Florida 93.396 6 R01CA109524 University of Florida 93.			
00077705 University of Florida 93.396 00077706 University of Florida 93.396 00081932 University of Florida 93.396 00083005 University of Florida 93.396 00085713 University of Florida 93.396 00085770 University of Florida 93.396 1 R21 CA108653-01A1 University of Florida 93.396 10-14352-04-05-C1 University of South Florida 93.396 20289/98010420 University of South Florida 93.396 5 R01 CA7301 University of South Florida 93.396 5 R01 CA90315-04 University of South Florida 93.396 6 R01 CA903211-19 University of Central Florida 93.396 7 R21CA109524 Univers	93.396	University of Florida 93.396	0073517
00077706 University of Florida 93.396 00081932 University of Florida 93.396 00083005 University of Florida 93.396 00085713 University of Florida 93.396 00085770 University of Florida 93.396 1 R21 CA108653-01A1 University of South Florida 93.396 10-14352-04-05-C1 University of South Florida 93.396 20289/98010420 University of South Florida 93.396 5 R01 CA77301 University of South Florida 93.396 5 R01 CA9315-04 University of South Florida 93.396 5 R01 CA9315-04 University of South Florida 93.396 5 R01 CA9315-04 University of South Florida 93.396 5 R01 CA050211-19 University of South Florida 93.396 7 R21CA129265-03 Florida International University 93.396 7 R21CA109524 University of Florida 93.396 00079855 University of Florida 93.397 00079855 University of Florida 93.397 00058866 University of Florida	93.396	University of Florida 93.396	0076122
00081932 University of Florida 93.396 00083005 University of Florida 93.396 00085713 University of Florida 93.396 00085770 University of Florida 93.396 1 R21 CA108653-01A1 University of South Florida 93.396 10-14352-04-05-C1 University of South Florida 93.396 20289/98010420 University of South Florida 93.396 5 R01 CA77301 University of South Florida 93.396 5 R01 CA83146-05 University of South Florida 93.396 5 R01 CA90315-04 University of South Florida 93.396 5 R01 CA90315-04 University of South Florida 93.396 7 R21CA129265-03 Florida International University 93.396 7 R21CA129265-03 Florida International University 93.396 7 R011871 University of Florida 93.396 7 R012 University of Florida 93.396 7 R010 University of Florida 93.396 7 R21CA129265-03 Florida International University 93.396 7 R010 University o	93.396	University of Florida 93.396	0077705
00081932 University of Florida 93.396 00083005 University of Florida 93.396 00085713 University of Florida 93.396 00085770 University of Florida 93.396 1 R21 CA108653-01A1 University of South Florida 93.396 10-14352-04-05-C1 University of South Florida 93.396 20289/98010420 University of South Florida 93.396 5 R01 CA77301 University of South Florida 93.396 5 R01 CA83146-05 University of South Florida 93.396 5 R01 CA050211-19 University of South Florida 93.396 7 R21CA129265-03 Florida International University 93.396 F011871 University of Florida 93.396 00079855 University of Florida 93.396 00079855 University of South Florida 93.396 10-15048-03-07-C1 University of South Florida 93.397 00058866 University of Florida 93.398 00062672 University of Florida 93.398	93.396	University of Florida 93.396	0077706
00083005 University of Florida 93.396 00085713 University of Florida 93.396 00085770 University of Florida 93.396 1 R21 CA108653-01A1 University of South Florida 93.396 10-14352-04-05-C1 University of South Florida 93.396 20289/98010420 University of South Florida 93.396 20289/98010420 University of South Florida 93.396 5 R01 CA77301 University of South Florida 93.396 5 R01 CA90315-04 University of South Florida 93.396 5 R01 CA050211-19 University of South Florida 93.396 7R21CA129265-03 Florida International University 93.396 F011871 University of Florida 93.396 00079855 University of Florida 93.396 00079855 University of South Florida 93.397 00058866 University of Florida 93.397 00058866 University of Florida 93.398	93.396		0081932
00085713 University of Florida 93.396 00085770 University of Florida 93.396 1 R21 CA108653-01A1 University of South Florida 93.396 10-14352-04-05-C1 University of South Florida 93.396 20289/98010420 University of South Florida 93.396 5 R01 CA77301 University of South Florida 93.396 5 R01 CA83146-05 University of South Florida 93.396 5 R01 CA90315-04 University of South Florida 93.396 5 R01 CA90315-04 University of South Florida 93.396 5 R01 CA90315-04 University of South Florida 93.396 5 R01 CA050211-19 University of South Florida 93.396 7 R21CA129265-03 Florida International University 93.396 F011871 University of Central Florida 93.396 00079855 University of South Florida 93.397 00079855 University of South Florida 93.397 00058866 University of Florida 93.398 00062672 University of Florida 93.398			
00085770 University of Florida 93.396 1 R21 CA108653-01A1 University of South Florida 93.396 10-14352-04-05-C1 University of South Florida 93.396 20289/98010420 University of South Florida 93.396 5 R01 CA77301 University of South Florida 93.396 5 R01 CA83146-05 University of South Florida 93.396 5 R01 CA83146-05 University of South Florida 93.396 5 R01 CA90315-04 University of South Florida 93.396 5 R01 CA903015-04 University of South Florida 93.396 7 R21 CA129265-03 Florida International University 93.396 6 R01 CA109524 University of Central Florida 93.396 00079855 University of South Florida 93.397 10-15048-03-07-C1 University of South Florida 93.398 00058866 University of Florida 93.398 </td <td></td> <td></td> <td></td>			
1 R21 CA108653-01A1 University of South Florida 93.396 10-14352-04-05-C1 University of South Florida 93.396 20289/98010420 University of South Florida 93.396 5 R01 CA77301 University of South Florida 93.396 5 R01 CA83146-05 University of South Florida 93.396 5 R01 CA90315-04 University of South Florida 93.396 5 R01 CA050211-19 University of South Florida 93.396 7R21CA129265-03 Florida International University 93.396 F011871 University of Florida 93.396 00079855 University of South Florida 93.396 00079855 University of South Florida 93.397 10-15048-03-07-C1 University of South Florida 93.397 00058866 University of Florida 93.398 00062672 University of Florida 93.398			
10-14352-04-05-C1 University of South Florida 93.396 20289/98010420 University of South Florida 93.396 5 R01 CA77301 University of South Florida 93.396 5 R01 CA83146-05 University of South Florida 93.396 5 R01 CA90315-04 University of South Florida 93.396 5 R01 CA050211-19 University of South Florida 93.396 7 R21 CA129265-03 Florida International University 93.396 F011871 University of Florida 93.396 R01CA109524 University of Central Florida 93.397 10-15048-03-07-C1 University of South Florida 93.397 00058866 University of Florida 93.398 00062672 University of Florida 93.398		,	
20289/98010420 University of South Florida 93.396 5 R01 CA77301 University of South Florida 93.396 5 R01 CA83146-05 University of South Florida 93.396 5 R01 CA90315-04 University of South Florida 93.396 5 R01 CA050211-19 University of South Florida 93.396 7 R21 CA129265-03 Florida International University 93.396 F011871 University of Florida 93.396 R01CA109524 University of Central Florida 93.397 00078855 University of South Florida 93.397 10-15048-03-07-C1 University of South Florida 93.398 000058866 University of Florida 93.398 00062672 University of Florida 93.398			
5 R01 CA77301University of South Florida93.3965 R01 CA83146-05University of South Florida93.3965 R01 CA90315-04University of South Florida93.3965 R01 CA050211-19University of South Florida93.3967 R21 CA129265-03Florida International University93.396F011871University of Florida93.39600079855University of Central Florida93.39710-15048-03-07-C1University of South Florida93.39700058866University of Florida93.39800062672University of Florida93.398			
5 R01 CA83146-05University of South Florida93.3965 R01 CA90315-04University of South Florida93.3965R01 CA050211-19University of South Florida93.3967R21 CA129265-03Florida International University93.396F011871University of Florida93.396R01 CA109524University of Central Florida93.39600079855University of Florida93.39710-15048-03-07-C1University of South Florida93.39800058866University of Florida93.39800062672University of Florida93.398			
5 R01 CA90315-04 University of South Florida 93.396 5R01 CA050211-19 University of South Florida 93.396 7R21CA129265-03 Florida International University 93.396 F011871 University of Florida 93.396 R01CA109524 University of Central Florida 93.396 00079855 University of South Florida 93.397 10-15048-03-07-C1 University of South Florida 93.398 00058866 University of Florida 93.398 00062672 University of Florida 93.398			
5R01CA050211-19 University of South Florida 93.396 7R21CA129265-03 Florida International University 93.396 F011871 University of Florida 93.396 R01CA109524 University of Central Florida 93.396 00079855 University of Florida 93.397 10-15048-03-07-C1 University of South Florida 93.397 00058866 University of Florida 93.398 00062672 University of Florida 93.398			
7R21CA129265-03 Florida International University 93.396 F011871 University of Florida 93.396 R01CA109524 University of Central Florida 93.396 00079855 University of Florida 93.397 10-15048-03-07-C1 University of South Florida 93.397 00058866 University of Florida 93.398 00062672 University of Florida 93.398			
F011871 University of Florida 93.396 R01CA109524 University of Central Florida 93.396 00079855 University of Florida 93.397 10-15048-03-07-C1 University of South Florida 93.397 00058866 University of Florida 93.398 00062672 University of Florida 93.398			
R01CA109524 University of Central Florida 93.396 00079855 University of Florida 93.397 10-15048-03-07-C1 University of South Florida 93.397 00058866 University of Florida 93.398 00062672 University of Florida 93.398	93.396	Florida International University 93.396	R21CA129265-03
00079855 University of Florida 93.397 10-15048-03-07-C1 University of South Florida 93.397 00058866 University of Florida 93.398 00062672 University of Florida 93.398	93.396	University of Florida 93.396	011871
10-15048-03-07-C1 University of South Florida 93.397 00058866 University of Florida 93.398 00062672 University of Florida 93.398	93.396	University of Central Florida 93.396	01CA109524
10-15048-03-07-C1 University of South Florida 93.397 00058866 University of Florida 93.398 00062672 University of Florida 93.398			0079855
00058866 University of Florida 93.398 00062672 University of Florida 93.398			
00062672 University of Florida 93.398			
00081538 University of Florida 93.398			
00088969 University of Florida 93.398			
K01CA101781University of Central Florida93.398K25CA106799Florida State University93.398		-	

2,000

3.856

2,891

118

560

676

4.511

2.872

2,772

8,712

8,976

77,048

135,695

37.077

10,224

11.268

7,853

FEDERAL AWARDING AGENCY / ADMINISTERING **CFDA** 2009-2010 AWARD NUMBER NUMBER **EXPENDITURES** AGENCY 00059134 University of Florida 93.399 00059135 University of Florida 93.399 10-13512-99-01-G2 University of South Florida 93.399 93.399 19,206 10-14057-04-01-G1 University of South Florida 20,384 93.399 20791 SAP1004877 University of Florida 3 U10 CA81920-03S2 University of South Florida 93.399 12,172 93.399 5 R01 CA111334-05 University of South Florida 172,312 5 U01 CA084973-05S1 University of South Florida 93.399 5 U01 CA84973-04 University of South Florida 93.399 University of South Florida 5U10CA081920-08 93.399 1,160,342 7R01CA106414-06 University of South Florida 93.399 67,479 93.399 7R01CA133594-02 University of South Florida 132 024 P66366001 Florida State University 93.399 24,949 1A0AHP16410-01-00 Florida International University 93.405 11,267 T0AHP15856-01-00 93.407 Florida International University 301.946 90CW1119 93.556 University of Central Florida 664596 93 600 53 270 University of Florida 90YF0061/01 University of South Florida 93.600 183,579 7161P08 Florida Gulf Coast University 93.630 749HC09 University of Florida 93.630 11,618 751CL09 University of Florida 93.630 74,612 93.630 NIMH University of Central Florida 900J2019 Florida State University 93.647 62,526 URF48 / FAU A/C No. 8150-041-41 / 8150-041-43 Florida International University 93.658 135.233 URF48,LJ611 Florida International University 93.658 URF50/0648 University of Central Florida 93.658 147,967 00055385 University of Florida 93 671 297,455 00055388 University of Florida 93.671 University of South Florida 93.701 0000552 21 872 00062213 University of Florida 93.701 9,414,862 00062315 University of Florida 93.701 University of Florida 93 701 486 489 00062328 00065241 University of Florida 93.701 27,434 00070555 University of Florida 93 701 74 531 00070877 University of Florida 93.701 72,667 00072411 University of Florida 93.701 122,691 University of Florida 93.701 00072412 21.910 00073060 University of Florida 93.701 130.384 93.701 51,425 00073283 University of Florida 00074748 University of Florida 93.701 122,750 00074749 University of Florida 93.701 64.398 00074866 University of Florida 93.701 98.385 93.701 00074948 University of Florida 63,136 00074988 93.701 295.856 University of Florida 00074989 University of Florida 93.701 34,256 00075640 University of Florida 93.701 28.490 00077262 University of Florida 93.701 204,683 00077427 University of Florida 93.701 457,748 00077428 University of Florida 93 701 50 085 00077518 University of Florida 93.701 240,677 00077519 University of Florida 93.701 12.909 00077678 University of Florida 93.701 169,632 00077732 University of Florida 93.701 254,865 University of Florida 93.701 15,488 00077733 00078209 University of Florida 93.701 92.360 00078476 93 701 306.388 University of Florida 00078501 University of Florida 93.701 25,764 00078863 University of Florida 93.701 189,474 120 312 00079847 University of Florida 93.701 University of Florida 93.701 00079848 48,482 00079849 10,301 University of Florida 93.701 00080013 University of Florida 93.701 159,453 00080127 University of Florida 93.701 246.960

University of Florida 93.701 University of Florida 93.701 University of Florida 93.701 University of Florida 93.701 University of Florida 93 701 University of Florida 93.701

00080128

00080152

00080153

00080185

00080186

00080351

00080363University of Florida00080567University of Florida00080568University of Florida	93.701 93.701 93.701 93.701 93.701 93.701	127,833 122,338 10,658
00080567University of Florida00080568University of Florida	93.701 93.701 93.701	122,338
00080568 University of Florida	93.701	
00080569 University of Florida	93.701	9,961
00080573 University of Florida		14,763
00080657 University of Florida	93.701	118,064
00080792 University of Florida	93.701	295,765
00080793 University of Florida	93.701	7,850
00080846 University of Florida	93.701	105,688
00080847 University of Florida	93.701	43,929
00080848 University of Florida	93.701	26,471
00080945 University of Florida	93.701	95,718
00081068 University of Florida	93.701	326,049
00081109 University of Florida	93.701	499,791
00081147 University of Florida	93.701	158,693
00081167 University of Florida	93.701	158,274
00081168 University of Florida	93.701	35,216
00081172 University of Florida	93.701	37,906
00081305 University of Florida	93.701	75,000
00081328 University of Florida	93.701	112,300
00081341 University of Florida	93.701	19,192
00081348 University of Florida	93.701	72,947
00081486 University of Florida	93.701	69,696
00081556 University of Florida	93.701	170,004
00081595 University of Florida	93.701	31,198
00081640 University of Florida	93.701	303,172
00081712 University of Florida	93.701	332,574
00081713 University of Florida	93.701	38,707
00081719 University of Florida	93.701	26,880
00081721 University of Florida	93.701	24,077
00082000 University of Florida	93.701	1,780,994
00082022 University of Florida	93.701	46,136
00082023 University of Florida	93.701	10,625
00082175 University of Florida	93.701	49,670
00082238 University of Florida	93.701	3,317
00082278 University of Florida	93.701	23,360
00082302 University of Florida	93.701	20,000
00082381 University of Florida	93.701	82,382
00082723 University of Florida	93.701	5,411
00082776 University of Florida	93.701	64,674
00082785 University of Florida	93.701	163,684
00082834 University of Florida	93.701	43,949
0002204 University of Florida	93.701	115,723
00082997 University of Florida	93.701	215,277
00083057 University of Florida	93.701	189,727
00083077 University of Florida	93.701	58,761
	93.701	
00083079 University of Florida 00083117 University of Florida	93.701	100,311 9,899
00083152 University of Florida	93.701	16,043
00083566 University of Florida	93.701	35,869
00083581 University of Florida	93.701	140,631
	93.701	128,192
00083628 University of Florida	93.701	181,292
00083633 University of Florida	93.701	85,857
00083798 University of Florida	93.701	78,912
00083811 University of Florida	93.701	47,890
00083854 University of Florida	93.701	230,340
00083905 University of Florida	93.701	15,473
00083907 University of Florida	93.701	172,526
00083932 University of Florida	93.701	149,211
00083951 University of Florida	93.701	27,025
00083952 University of Florida	93.701	6,473
00083969 University of Florida	93.701	113,438
00083972 University of Florida	93.701	13,835
00083975 University of Florida	93.701	159,963
00084084 University of Florida	93.701	45,150
00084097 University of Florida	93.701	32,129
00084098 University of Florida	93.701	35,248
00084104 University of Florida	93.701	84,128

FEDERAL AWARDING AGENCY / AWARD NUMBER	ADMINISTERING AGENCY	CFDA NUMBER	2009-2010 EXPENDITURES
00084127	University of Florida	93.701	46,117
00084134	University of Florida	93.701	54,788
00084147	University of Florida	93.701	118,850
00084249	University of Florida	93.701	130,523
00084251	University of Florida	93.701	25,115
00084252	University of Florida	93.701	20,847
00084323	University of Florida	93.701	101,300
00084336	University of Florida	93.701	34,277
00084367	University of Florida	93.701	56,842
00084454	University of Florida	93.701	42,848
00084459	University of Florida	93.701	186,122
00084492	University of Florida	93.701	232,758
00084525	University of Florida	93.701	48,599
00084532	University of Florida	93.701	386,542
00084534 00084535	University of Florida University of Florida	93.701 93.701	103,944 13,869
00084595	University of Florida	93.701	540,314
00084985	University of Florida	93.701	42,128
00084988	University of Florida	93.701	30,513
00085168	University of Florida	93.701	21,265
00085268	University of Florida	93.701	27,544
00085537	University of Florida	93.701	72,573
00085538	University of Florida	93.701	4,856
00085539	University of Florida	93.701	3,639
00085548	University of Florida	93.701	31,996
00085595	University of Florida	93.701	23,146
00085888	University of Florida	93.701	4,356
00085894	University of Florida	93.701	38,585
00085903	University of Florida	93.701	69,838
00085964	University of Florida	93.701	75,979
00086079	University of Florida	93.701	43,205
00086088	University of Florida	93.701	85,500
00086107	University of Florida	93.701	180,299
00086257	University of Florida	93.701	3,291
00086355	University of Florida	93.701	797
00086929	University of Florida	93.701	148,897
00086930	University of Florida	93.701	4,828
00086931	University of Florida	93.701	17,377
00087155	University of Florida	93.701	5,863
00087158	University of Florida	93.701	2,001
00087312	University of Florida	93.701	119
00087854	University of Florida	93.701	31
00088171	University of Florida University of Florida	93.701	10,700
00089001 100026-D	,	93.701 93.701	7,371 47,643
111632010-7348230	University of South Florida University of South Florida	93.701	16,676
1F33Al081488-01	Florida International University	93.701	52,144
1P30DA028807-01	University of South Florida	93.701	180,942
1R01CA140408-01	University of South Florida	93.701	168,672
1R01DA025640-01A1	Florida International University	93.701	348,899
1R01TW008508-01	University of South Florida	93.701	233,928
1R03AIO80338-02	University of South Florida	93.701	44,789
1R21AG033332-01A1	University of South Florida	93.701	120,067
1R21CA129263-01A2	University of Central Florida	93.701	105,252
1R21DK081878-01A1	University of South Florida	93.701	99,724
1R21NR011224-01A1	University of South Florida	93.701	155,032
1R21NS066371-01	Florida Atlantic University	93.701	209,567
1R34HD065274-01	University of South Florida	93.701	137,350
1RC1LM010455-01	University of South Florida	93.701	223,449
27127/98013894	University of South Florida	93.701	6,481
2-R01-EY016674-04A1	Florida International University	93.701	82,616
2R56AI023338-25	University of South Florida	93.701	69,069
3823-5	University of South Florida	93.701	4,872
3G12RR003020-25S1	Florida A & M University	93.701	40,304
3P20MD002288-03S1	Florida International University	93.701	93,251
3R01AA016091-03S1	University of South Florida	93.701	95,571
3R01AI057559-05S1	University of South Florida	93.701	247,962
3R01AIO49724-09S1	University of South Florida	93.701	63,179
3R01CA111196-04S1	University of South Florida	93.701	12,713

FEDERAL AWARDING AGENCY /

EDERAL AWARDING AGENCY / WARD NUMBER	ADMINISTERING AGENCY	CFDA NUMBER	2009-2010 EXPENDITURES
3R01DC003387	Florida State University	93.701	5,617
3R01DC004295-08S1	University of South Florida	93.701	77,957
3R01DK054393-06S2	University of South Florida	93.701	4,714
3R01DK054393-06S3	University of South Florida	93.701	4,495
3R01EY013022-10S1	Florida Atlantic University	93.701	121,081
3R01NR005000-06S1	University of South Florida	93.701	101,359
3R15CA119253-01A1S1	Florida International University	93.701	88,053
3R15CA135513-01S1	Florida Atlantic University	93.701	127,776
3R21AA014407-03S1	Florida Atlantic University	93.701	7,795
3R25GM061347-09S2	Florida International University	93.701	85,775
3R37GM029994	Florida State University	93.701	31,658
3R56CA093455-05S1	Florida Atlantic University	93.701	144,687
3R82F	Florida State University	93.701	80,129
3R84D	Florida State University	93.701	57,464
3SC1GM083685-02S1	Florida International University	93.701	110,958
3T34GM083688-02S1	Florida International University	93.701	47,641
5RC1DE020274-02	University of South Florida	93.701	177,096
675149Z	University of South Florida	93.701	1,119
8771-S01	University of South Florida	93.701	52,045
AI073795-01A2S1	University of Central Florida	93.701	3,398
	University of South Florida		
AMK007_SB_001 ARRA	University of South Florida University of Central Florida	93.701 93.701	20,612 29,413
IR15AG03374-01	Florida Atlantic University	93.701	44,634
IRC2AT005917-01	Florida Atlantic University	93.701	445,260
P30HL101265-01	University of South Florida	93.701	345,085
P50HD052120	Florida State University	93.701	60,669
R01 Al073795-02S1	University of Central Florida	93.701	54,000
R01 Al078783-03S1	University of Central Florida	93.701	22,787
R01 GM083324-02S1	University of Central Florida	93.701	122,732
R01 HL091793	University of Central Florida	93.701	295,037
R01281-ARRA	University of South Florida	93.701	33,221
R01AI055461	Florida State University	93.701	32,771
R01DC002035	Florida State University	93.701	303,391
R01DK043200	Florida State University	93.701	13,550
R01DK073936	Florida State University	93.701	18,337
R01GM058187	Florida State University	93.701	135,023
R01GM065268	Florida State University	93.701	78,340
R01GM066041	Florida State University	93.701	32,256
R01GM068756	Florida State University	93.701	11,551
R01GM072562	Florida State University	93.701	57,918
R01GM083337	Florida State University	93.701	79,816
R01HD065272	Florida State University	93.701	302,426
R01HL083153	University of South Florida	93.701	329,117
R01MH058616	Florida State University	93.701	25,042
R01MH077730	Florida State University	93.701	65,051
R01NS011892	Florida State University	93.701	72,575
R01NS062825	University of Central Florida	93.701	182,120
R15NR012189	University of Central Florida	93.701	6,661
R15NS057771	Florida State University	93.701	16,660
R21 AI076394	University of Central Florida	93.701	119,377
R21AI078376-01A1S1	University of Central Florida	93.701	6,487
R21DC010926	Florida State University	93.701	82,723
RC1MH089727	Florida State University	93.701	179,300
RU166-761/4692428	Florida State University	93.701	27,302
UF09214	University of North Florida	93.701	16,875
90RC004301	University of Central Florida	93.718	31,903
00061805	University of Florida	93.767	608
00062351	University of Florida	93.767	518,440
00081668	University of Florida	93.767	33,729
EXD001	Florida State University	93.778	222,139
M0423	Florida State University	93.778	1,295,209
00002344	University of Florida	93.837	1,295,209
00003125	University of Florida	93.837	180,450
00004886	University of Florida	93.837	4,510
00018913	University of Florida	93.837	1,321
00020195	University of Florida	93.837	30
00022341	University of Florida	93.837	72,869
0003074-117106-1	University of South Florida	93.837	20,661
0004811	University of South Florida	93.837	573

00051347 University of Florida 93.837 00051530 University of Florida 93.837 00051549 University of Florida 93.837 00055454 University of Florida 93.837 00056083 University of Florida 93.837 00056084 University of Florida 93.837 00056420 University of Florida 93.837 0005718 University of Florida 93.837 0005722 University of Florida 93.837 00057523 University of Florida 93.837 00057524 University of Florida 93.837 00057525 University of Florida 93.837 00057522 University of Florida 93.837 00057523 University of Florida 93.837 00065401 University of Florida 93.837 0006405 University of Florida 93.837 0006406 University of Florida 93.837 0006405 University of Florida 93.837 00066123 University of Florida 93.837 <th>3 111,390 5,332 78,308 286,548 6,398 51,260</th>	3 111,390 5,332 78,308 286,548 6,398 51,260
00051530 University of Florida 93.837 00055454 University of Florida 93.837 00056083 University of Florida 93.837 00056084 University of Florida 93.837 00056084 University of Florida 93.837 00056084 University of Florida 93.837 00056420 University of Florida 93.837 0005718 University of Florida 93.837 00057523 University of Florida 93.837 00057524 University of Florida 93.837 00057525 University of Florida 93.837 00057523 University of Florida 93.837 00065763 University of Florida 93.837 00061924 University of Florida 93.837 00061924 University of Florida 93.837 00064801 University of Florida 93.837 00064801 University of Florida 93.837 0006620 University of Florida 93.837 00066213 University of Florida 93.837	111,390 5,332 78,308 286,548 6,398
00051889 University of Florida 93.837 00055454 University of Florida 93.837 00056084 University of Florida 93.837 00056084 University of Florida 93.837 00056420 University of Florida 93.837 00056420 University of Florida 93.837 0005718 University of Florida 93.837 00057522 University of Florida 93.837 00057523 University of Florida 93.837 00057524 University of Florida 93.837 00057523 University of Florida 93.837 00065288 University of Florida 93.837 00066230 University of Florida 93.837 00066423 University of Florida 93.837	5,332 78,308 286,548 6,398
00055454 University of Florida 93.837 00056083 University of Florida 93.837 000560420 University of Florida 93.837 00056420 University of Florida 93.837 00056420 University of Florida 93.837 0005718 K University of Florida 93.837 0005718 F University of Florida 93.837 00057522 University of Florida 93.837 00057734 University of Florida 93.837 00057734 University of Florida 93.837 0006520 University of Florida 93.837 00065288 University of Florida 93.837 0006400 University of Florida 93.837 0006420 University of Florida 93.837 0006421 University of Florida 93.837 0006420 University of Florida 93.837 0006421 University of Florida 93.837 0006620 University of Florida 93.837 0006633 University of Florida 93.837 <td>78,308 286,548 6,398</td>	78,308 286,548 6,398
00056084 University of Florida 93.837 00056420 University of Florida 93.837 0005718 University of Florida 93.837 0005718 University of Florida 93.837 0005718 University of Florida 93.837 0005719 University of Florida 93.837 00057522 University of Florida 93.837 00057523 University of Florida 93.837 00057524 University of Florida 93.837 00057523 University of Florida 93.837 00057524 University of Florida 93.837 000651924 University of Florida 93.837 00065192 University of Florida 93.837 00064069 University of Florida 93.837 00064025 University of Florida 93.837 0006620 University of Florida 93.837 0006633 University of Florida 93.837 0006633 University of Florida 93.837 0006633 University of Florida 93.837	286,548 6,398
00056420 University of Florida 93.837 00056428 University of Florida 93.837 0005718 K University of Florida 93.837 0005718 University of Florida 93.837 00057523 University of Florida 93.837 00061924 University of Florida 93.837 00064059 University of Florida 93.837 00064069 University of Florida 93.837 00066123 University of Florida 93.837 00066230 University of Florida 93.837 00066334 University of Florida 93.837 00066335 University of Florida 93.837 00066336 University of Florida 93.837 00066335 University of Florida 93.837	
00056428 University of Florida 93.837 0005718 K University of Florida 93.837 0005718F University of Florida 93.837 00057522 University of Florida 93.837 00057523 University of Florida 93.837 00057734 University of Florida 93.837 00061924 University of Florida 93.837 00065268 University of Florida 93.837 00064069 University of Florida 93.837 00064051 University of Florida 93.837 00064059 University of Florida 93.837 00066123 University of Florida 93.837 00066250 University of Florida 93.837 00066334 University of Florida 93.837 00066335 University of Florida 93.837 00066334 University of Florida 93.837 00066334 University of Florida 93.837 0006634 University of Florida 93.837 00069814 University of Florida 93.837	51,260
0005718 K University of Florida 93.837 0005718F University of Florida 93.837 00057522 University of Florida 93.837 00057523 University of Florida 93.837 00057734 University of Florida 93.837 0005734 University of Florida 93.837 0006124 University of Florida 93.837 00064069 University of Florida 93.837 00064069 University of Florida 93.837 00064801 University of Florida 93.837 00064801 University of Florida 93.837 00066123 University of Florida 93.837 00066334 University of Florida 93.837 00066335 University of Florida 93.837 00066335 University of Florida 93.837 00066336 University of Florida 93.837 00066336 University of Florida 93.837 00066336 University of Florida 93.837 0006699 University of Florida 93.837	
0005718F University of Florida 93.837 00057522 University of Florida 93.837 00057523 University of Florida 93.837 00057734 University of Florida 93.837 00061924 University of Florida 93.837 00062588 University of Florida 93.837 00064069 University of Florida 93.837 0006405 University of Florida 93.837 00064069 University of Florida 93.837 0006405 University of Florida 93.837 00066250 University of Florida 93.837 00066333 University of Florida 93.837 00066334 University of Florida 93.837 00066335 University of Florida 93.837 00066334 University of Florida 93.837 00066334 University of Florida 93.837 00066915 University of Florida 93.837 00069813 University of Florida 93.837 00069814 University of Florida 93.837	103,786
00057522 University of Florida 93.837 00057734 University of Florida 93.837 00061924 University of Florida 93.837 00062588 University of Florida 93.837 00064069 University of Florida 93.837 00064069 University of Florida 93.837 00064069 University of Florida 93.837 00064061 University of Florida 93.837 00064051 University of Florida 93.837 00066123 University of Florida 93.837 0006633 University of Florida 93.837 0006634 University of Florida 93.837 0006635 University of Florida 93.837 0006634 University of Florida 93.837 00066981 University of Florida 93.837 00069815 University of Florida 93.837	28,484
00057523University of Florida93.83700057734University of Florida93.83700061924University of Florida93.83700062588University of Florida93.83700063101University of Florida93.8370006409University of Florida93.8370006409University of Florida93.8370006401University of Florida93.8370006423University of Florida93.83700066250University of Florida93.83700066334University of Florida93.83700066335University of Florida93.83700066334University of Florida93.83700066335University of Florida93.83700066336University of Florida93.83700066337University of Florida93.83700066336University of Florida93.83700066336University of Florida93.83700066336University of Florida93.83700066336University of Florida93.83700066336University of Florida93.83700066336University of Florida93.83700067995University of Florida93.83700069815University of Florida93.83700071368University of Florida93.83700071369University of Florida93.83700071370University of Florida93.83700074392University of Florida93.83700076943University of Florida <td< td=""><td>143,584</td></td<>	143,584
00057734 University of Florida 93.837 00061924 University of Florida 93.837 00062588 University of Florida 93.837 00064069 University of Florida 93.837 00064069 University of Florida 93.837 00064061 University of Florida 93.837 0006495 115237-1 University of Florida 93.837 00066123 University of Florida 93.837 00066334 University of Florida 93.837 00066335 University of Florida 93.837 00066334 University of Florida 93.837 00066335 University of Florida 93.837 00066336 University of Florida 93.837 00067995 University of Florida 93.837 00068913 University of Florida 93.837 00069814 University of Florida 93.837 00071369 University of Florida 93.837 00071369 University of Florida 93.837 00071369 University of Florida 93.837	523,882
00061924 University of Florida 93.837 00062588 University of Florida 93.837 00064069 University of Florida 93.837 00064069 University of Florida 93.837 00064801 University of Florida 93.837 00064801 University of Florida 93.837 00064801 University of Florida 93.837 00066123 University of Florida 93.837 00066250 University of Florida 93.837 00066333 University of Florida 93.837 00066334 University of Florida 93.837 0006635 University of Florida 93.837 0006634 University of Florida 93.837 00067995 University of Florida 93.837 00069813 University of Florida 93.837 00069814 University of Florida 93.837 00069815 University of Florida 93.837 00071368 University of Florida 93.837 00071369 University of Florida 93.837	45,784
00062588 University of Florida 93.837 00063101 University of Florida 93.837 00064069 University of Florida 93.837 00064801 University of Florida 93.837 0006495 115237-1 University of Florida 93.837 00066250 University of Florida 93.837 00066333 University of Florida 93.837 00066334 University of Florida 93.837 00066335 University of Florida 93.837 00066336 University of Florida 93.837 00066335 University of Florida 93.837 00067541 University of Florida 93.837 00068913 University of Florida 93.837 00069814 University of Florida 93.837 00070334 University of Florida 93.837 00071369 University of Florida 93.837 00071369 University of Florida 93.837 0007347 University of Florida 93.837 0007340 University of Florida 93.837 </td <td>4,687</td>	4,687
00063101 University of Florida 93.837 00064069 University of Florida 93.837 0006495 University of Florida 93.837 0006495 115237-1 University of Florida 93.837 00066123 University of Florida 93.837 00066230 University of Florida 93.837 00066333 University of Florida 93.837 00066334 University of Florida 93.837 00066335 University of Florida 93.837 00066334 University of Florida 93.837 00066335 University of Florida 93.837 00066336 University of Florida 93.837 00067995 University of Florida 93.837 00069813 University of Florida 93.837 00069816 University of Florida 93.837 00069818 University of Florida 93.837 00071368 University of Florida 93.837 00071370 University of Florida 93.837 00073471 University of Florida	287,800
00064009 University of Florida 93.837 00064801 University of Florida 93.837 0006495 115237-1 University of Florida 93.837 00066250 University of Florida 93.837 00066333 University of Florida 93.837 00066334 University of Florida 93.837 00067541 University of Florida 93.837 00068913 University of Florida 93.837 00069814 University of Florida 93.837 00069815 University of Florida 93.837 00071369 University of Florida 93.837 00071369 University of Florida 93.837 00071370 University of Florida 93.837 00074392 University of Florida 93.837 00074393 University of Florida 93.837 00076943 University of Florida 93.837	148,178
00064801 University of Florida 93.837 0006495 115237-1 University of Florida 93.837 00066123 University of Florida 93.837 00066333 University of Florida 93.837 00066333 University of Florida 93.837 00066334 University of Florida 93.837 00066335 University of Florida 93.837 00067541 University of Florida 93.837 000663913 University of Florida 93.837 00069813 University of Florida 93.837 00069814 University of Florida 93.837 00069815 University of Florida 93.837 00070334 University of Florida 93.837 00071368 University of Florida 93.837 00071370 University of Florida 93.837 00074392 University of Florida 93.837 00074393 University of Florida 93.837 0007494 University of Florida 93.837 00076943 University of Florida 93.837	11,491
0006495 115237-1 University of Florida 93.837 00066123 University of Florida 93.837 00066250 University of Florida 93.837 00066333 University of Florida 93.837 00066334 University of Florida 93.837 00066335 University of Florida 93.837 0006635 University of Florida 93.837 00067541 University of Florida 93.837 00069813 University of Florida 93.837 00069814 University of Florida 93.837 00069815 University of Florida 93.837 00070334 University of Florida 93.837 00071368 University of Florida 93.837 00071370 University of Florida 93.837 00073471 University of Florida 93.837 00074392 University of Florida 93.837 00076943 University of Florida 93.837 00076943 University of Florida 93.837 00076944 University of Florida 93.837<	8,357
00066123 University of Florida 93.837 00066250 University of Florida 93.837 00066333 University of Florida 93.837 00066334 University of Florida 93.837 00066335 University of Florida 93.837 00066336 University of Florida 93.837 00067541 University of Florida 93.837 00069813 University of Florida 93.837 00069814 University of Florida 93.837 00069815 University of Florida 93.837 00069816 University of Florida 93.837 000734 University of Florida 93.837 00071369 University of Florida 93.837 00071370 University of Florida 93.837 00074392 University of Florida 93.837 00074393 University of Florida 93.837 00076943 University of Florida 93.837 00076944 University of Florida 93.837 00076945 University of Florida 93.837	541,991
00066250 University of Florida 93.837 00066333 University of Florida 93.837 00066334 University of Florida 93.837 00066335 University of Florida 93.837 00067541 University of Florida 93.837 00069813 University of Florida 93.837 00069814 University of Florida 93.837 00069815 University of Florida 93.837 00070334 University of Florida 93.837 00071369 University of Florida 93.837 00071370 University of Florida 93.837 00073471 University of Florida 93.837 00076943 University of Florida 93.837 00076943 University of Florida 93.837 00076945 University of Florida 93.837 00076946 University of Florida 93.837	58,305
00066333 University of Florida 93.837 00066334 University of Florida 93.837 00066335 University of Florida 93.837 00067541 University of Florida 93.837 00069813 University of Florida 93.837 00069814 University of Florida 93.837 00069815 University of Florida 93.837 00069816 University of Florida 93.837 00070334 University of Florida 93.837 00071368 University of Florida 93.837 00073471 University of Florida 93.837 00071369 University of Florida 93.837 00073471 University of Florida 93.837 00074392 University of Florida 93.837 00076943 University of Florida 93.837 00076945 University of Florida 93.837 00076945 University of Florida 93.837 00076945 University of Florida 93.837 00076946 University of Florida 93.837	9,399
00066334 University of Florida 93.837 0006335 University of Florida 93.837 00067541 University of Florida 93.837 00067995 University of Florida 93.837 00069813 University of Florida 93.837 00069814 University of Florida 93.837 00069815 University of Florida 93.837 00070334 University of Florida 93.837 00071368 University of Florida 93.837 00071370 University of Florida 93.837 00073471 University of Florida 93.837 00073492 University of Florida 93.837 00076943 University of Florida 93.837 00076943 University of Florida 93.837 00076944 University of Florida 93.837 00076945 University of Florida 93.837 00076946 University of Florida 93.837 00076945 University of Florida 93.837 00076946 University of Florida 93.837	608,553
00066335 University of Florida 93.837 00067541 University of Florida 93.837 00067995 University of Florida 93.837 00069813 University of Florida 93.837 00069814 University of Florida 93.837 00069815 University of Florida 93.837 00069818 University of Florida 93.837 00070334 University of Florida 93.837 00071368 University of Florida 93.837 00071370 University of Florida 93.837 00074392 University of Florida 93.837 00074393 University of Florida 93.837 00076943 University of Florida 93.837 00076945 University of Florida 93.837 00076946 University of Florida 93.837	881,853
00067541 University of Florida 93.837 00067995 University of Florida 93.837 00068813 University of Florida 93.837 00069814 University of Florida 93.837 00069815 University of Florida 93.837 00069816 University of Florida 93.837 00069817 University of Florida 93.837 00070334 University of Florida 93.837 00071368 University of Florida 93.837 00071370 University of Florida 93.837 00073471 University of Florida 93.837 00074392 University of Florida 93.837 00076943 University of Florida 93.837 00076943 University of Florida 93.837 00076944 University of Florida 93.837 00076945 University of Florida 93.837 00076946 University of Florida 93.837 00076947 University of Florida 93.837 00076948 University of Florida 93.837	27,644
00067995 University of Florida 93.837 00069813 University of Florida 93.837 00069814 University of Florida 93.837 00069815 University of Florida 93.837 00069818 University of Florida 93.837 00070334 University of Florida 93.837 00071368 University of Florida 93.837 00071369 University of Florida 93.837 00073471 University of Florida 93.837 00074392 University of Florida 93.837 00076943 University of Florida 93.837 00076944 University of Florida 93.837 00076945 University of Florida 93.837 00076946 University of Florida 93.837	9,353
00067995 University of Florida 93.837 00069813 University of Florida 93.837 00069814 University of Florida 93.837 00069815 University of Florida 93.837 00069818 University of Florida 93.837 00070334 University of Florida 93.837 00071368 University of Florida 93.837 00071369 University of Florida 93.837 00073471 University of Florida 93.837 00074392 University of Florida 93.837 00076943 University of Florida 93.837 00076944 University of Florida 93.837 00076945 University of Florida 93.837 00076946 University of Florida 93.837	350,984
00069813 University of Florida 93.837 00069814 University of Florida 93.837 00069815 University of Florida 93.837 00069818 University of Florida 93.837 00070334 University of Florida 93.837 00071368 University of Florida 93.837 00071369 University of Florida 93.837 00071370 University of Florida 93.837 00074392 University of Florida 93.837 00076943 University of Florida 93.837 00076945 University of Florida 93.837 00076945 University of Florida 93.837 00076946 University of Florida 93.837 00076945 University of Florida 93.837 00076946 University of Florida 93.837	159,197
00069814 University of Florida 93.837 00069815 University of Florida 93.837 00069818 University of Florida 93.837 00070334 University of Florida 93.837 00071368 University of Florida 93.837 00071369 University of Florida 93.837 00071370 University of Florida 93.837 00074392 University of Florida 93.837 00076943 University of Florida 93.837 00076944 University of Florida 93.837 00076945 University of Florida 93.837 00076946 University of Florida 93.837 00076946 University of Florida 93.837 00076945 University of Florida 93.837 00076946 University of Florida 93.837 00076946 University of Florida 93.837 00076946 University of Florida 93.837 00076948 University of Florida 93.837	97,328
00069815 University of Florida 93.837 00069818 University of Florida 93.837 00070334 University of Florida 93.837 00071368 University of Florida 93.837 00071369 University of Florida 93.837 00071370 University of Florida 93.837 00073471 University of Florida 93.837 00074392 University of Florida 93.837 00076943 University of Florida 93.837 00076944 University of Florida 93.837 00076945 University of Florida 93.837 00076946 University of Florida 93.837 00076947 University of Florida 93.837 00076948 University of Florida 93.837	15,629
00069818 University of Florida 93.837 00070334 University of Florida 93.837 00071368 University of Florida 93.837 00071369 University of Florida 93.837 00071370 University of Florida 93.837 00073471 University of Florida 93.837 00074392 University of Florida 93.837 00076943 University of Florida 93.837 00076943 University of Florida 93.837 00076944 University of Florida 93.837 00076945 University of Florida 93.837 00076946 University of Florida 93.837 00076947 University of Florida 93.837 00076948 University of Florida 93.837	6,986
00070334 University of Florida 93.837 00071368 University of Florida 93.837 00071369 University of Florida 93.837 00071370 University of Florida 93.837 00073471 University of Florida 93.837 00074392 University of Florida 93.837 00076943 University of Florida 93.837 00076943 University of Florida 93.837 00076945 University of Florida 93.837 00076946 University of Florida 93.837 00076947 University of Florida 93.837 00076948 University of Florida 93.837	9,636
00071368 University of Florida 93.837 00071369 University of Florida 93.837 00071370 University of Florida 93.837 00073471 University of Florida 93.837 00074392 University of Florida 93.837 00076943 University of Florida 93.837 00076943 University of Florida 93.837 00076944 University of Florida 93.837 00076945 University of Florida 93.837 00076946 University of Florida 93.837 00076947 University of Florida 93.837 00076948 University of Florida 93.837	549
00071369 University of Florida 93.837 00071370 University of Florida 93.837 00073471 University of Florida 93.837 00074392 University of Florida 93.837 00076943 University of Florida 93.837 00076943 University of Florida 93.837 00076944 University of Florida 93.837 00076945 University of Florida 93.837 00076946 University of Florida 93.837 00076947 University of Florida 93.837 00076948 University of Florida 93.837	316,807
00071370 University of Florida 93.837 00073471 University of Florida 93.837 00074392 University of Florida 93.837 00074393 University of Florida 93.837 00076943 University of Florida 93.837 00076944 University of Florida 93.837 00076945 University of Florida 93.837 00076946 University of Florida 93.837 00076946 University of Florida 93.837 00076947 University of Florida 93.837 00076948 University of Florida 93.837	76,170
00073471 University of Florida 93.837 00074392 University of Florida 93.837 00074393 University of Florida 93.837 00076943 University of Florida 93.837 00076944 University of Florida 93.837 00076945 University of Florida 93.837 00076946 University of Florida 93.837 00076947 University of Florida 93.837 00076948 University of Florida 93.837	61,214
00074392 University of Florida 93.837 00074393 University of Florida 93.837 00076943 University of Florida 93.837 00076944 University of Florida 93.837 00076945 University of Florida 93.837 00076946 University of Florida 93.837 00076947 University of Florida 93.837 00076948 University of Florida 93.837	13,498
00074393 University of Florida 93.837 00076943 University of Florida 93.837 00076944 University of Florida 93.837 00076945 University of Florida 93.837 00076946 University of Florida 93.837 00076947 University of Florida 93.837 00076948 University of Florida 93.837	264,971
00076943 University of Florida 93.837 00076944 University of Florida 93.837 00076945 University of Florida 93.837 00076946 University of Florida 93.837 00076947 University of Florida 93.837 00076948 University of Florida 93.837	84,602
00076944 University of Florida 93.837 00076945 University of Florida 93.837 00076946 University of Florida 93.837 00076947 University of Florida 93.837 00076948 University of Florida 93.837	272,867
00076945 University of Florida 93.837 00076946 University of Florida 93.837 00076947 University of Florida 93.837 00076948 University of Florida 93.837	403,922
00076946 University of Florida 93.837 00076947 University of Florida 93.837 00076948 University of Florida 93.837	479,551
00076947 University of Florida 93.837 00076948 University of Florida 93.837	340,100
00076948 University of Florida 93.837	286,838
	227,754
	129,773
00077328 University of Florida 93.837	254,962
00077329 University of Florida 93.837	12,054
00077521 University of Florida 93.837	41,063
00077523 University of Florida 93.837	6,890
00077835 University of Florida 93.837	170,913
00078130 University of Florida 93.837	55,634
00078733 University of Florida 93.837	212,314
00078734 University of Florida 93.837	11,727
00078735 University of Florida 93.837	16,691
0007833 University of Florida 93.837	18,676
00079137 University of Florida 93.837	44,035
00079138 University of Florida 93.837	44,035
00079139 University of Florida 93.837	4,230
•	
00079935 University of Florida 93.837	184,425
00079936 University of Florida 93.837	150,448
00079937 University of Florida 93.837	25,704
00079938 University of Florida 93.837	4,728
00079994 University of Florida 93.837	130,002
00080384 University of Florida 93.837	1,486
00081852 University of Florida 93.837	11,874
00082084 University of Florida 93.837	70,627
00082252 University of Florida 93.837	47,977
00082253 University of Florida 93.837	3,305
00082254 University of Florida 93.837	2,692
00084001 University of Florida 93.837	164,577

FEDERAL AWARDING AGENCY / AWARD NUMBER	ADMINISTERING AGENCY	CFDA NUMBER	2009-2010 EXPENDITURES
00084003	University of Florida	93.837	19,143
00084873	University of Florida	93.837	15,265
00085838	University of Florida	93.837	189,827
00085839	University of Florida	93.837	6,367
00085840	University of Florida	93.837	11,782
00085841	University of Florida	93.837	18,240
00085842	University of Florida	93.837	38,370
00085843	University of Florida	93.837	4,310
00085844	University of Florida	93.837	10,172
00086948 00087952	University of Florida	93.837	114,324
00007952 001-2009	University of Florida University of Florida	93.837 93.837	19,230 34,337
06-001	University of Florida	93.837	24,427
1000697305	University of Florida	93.837	49,999
108216-1	University of Florida	93.837	5,438
1R21HL085795	University of Central Florida	93.837	69,263
1SC1HL095101-01	Florida International University	93.837	266,008
2R56HL069458-06A2	University of Central Florida	93.837	205,641
3R01HL078716-04S1	University of Central Florida	93.837	16,497
4R00HL088520-02	University of South Florida	93.837	125,910
5 R01 HL067306-04	University of South Florida	93.837	1,197
5-30141	University of South Florida	93.837	44,028
5R33HL089071-03	University of South Florida	93.837	260,220
60015098	University of Florida	93.837	9,754
7R01HL079636	University of Central Florida	93.837	141,675
FY09.505.001	University of Florida	93.837	47,870
M6306102201 N630610901	University of Florida University of Florida	93.837 93.837	62,406 15,769
NS 2005-067	University of Florida	93.837	3,233
Prime Awd No. R21HL093605 / Subawd No. UF0912	Florida International University	93.837	64,372
R01HL078716	University of Central Florida	93.837	75
R01HL090646	University of Central Florida	93.837	248,006
R211HL088299	University of South Florida	93.837	164,606
RA251127BAJ	University of Florida	93.837	208,439
RESS04357	University of South Florida	93.837	29,247
RO1 HL078817	University of South Florida	93.837	208,916
UF08134	University of Central Florida	93.837	18,009
W000131394	University of Florida	93.837	12,552
00006366	University of Florida	93.838	5,011
00019012	University of Florida	93.838	2,375
00056276 00061572	University of Florida University of Florida	93.838 93.838	55,570 402,970
00066100	University of Florida	93.838	354,311
00070024	University of Florida	93.838	198,722
00078726	University of Florida	93.838	135,022
00078727	University of Florida	93.838	135,508
00079602	University of Florida	93.838	296,689
1 R01 HL071101-04	University of South Florida	93.838	19,105
15757	University of South Florida	93.838	9,542
2000772616	University of Florida	93.838	142,928
5 R01 HL056683-12	University of South Florida	93.838	89,478
60004425	University of Florida	93.838	6,413
60011698	University of Florida	93.838	6,808
TGN-HL076964-01	University of South Florida	93.838	12,026
00034087 00050777	University of Florida University of Florida	93.839 93.839	10,403 11,554
00057686	University of Florida	93.839	87,177
00063622	University of Florida	93.839	20,071
00064659	University of Florida	93.839	7,127
00064665	University of Florida	93.839	9,868
00065316	University of Florida	93.839	7
00066006	University of Florida	93.839	8,755
00067945	University of Florida	93.839	197,375
00070874	University of Florida	93.839	327,732
00070875	University of Florida	93.839	13,988
00070876	University of Florida	93.839	9,706
00072755	University of Florida	93.839	283,394
00078938	University of Florida	93.839	56,751
00080622	University of Florida	93.839	493,440

FEDERAL AWARDING AGENCY / AWARD NUMBER	ADMINISTERING AGENCY	CFDA NUMBER	2009-2010 EXPENDITURES
23684-03-307, prj. 3	University of Florida	93.839	23,624
23685-03-307 PJ 3	University of Florida	93.839	332,319
5 R01 HL59818-05	University of South Florida	93.839	43,689
5G12RR003020-23	Florida A & M University	93.839	61
5G12RR003020-25	Florida A & M University	93.839	2,454,865
8668-PO-001	University of South Florida	93.839	27,373
R01HL094467	University of Central Florida	93.839	332,934
00003844	University of Florida	93.846	6,044
00004701	University of Florida	93.846	2,687
00019140	University of Florida	93.846	2,561
00049135	University of Florida	93.846	50,527
00055503	University of Florida	93.846	254,360
00060144	University of Florida	93.846	189,547
00060145	University of Florida	93.846	27,787
00060146	University of Florida	93.846	20,576
00064015 00064016	University of Florida	93.846	341,995
00070646	University of Florida University of Florida	93.846 93.846	13,043 103,205
00070830	University of Florida	93.846	258,310
00070831	University of Florida	93.846	60,482
00070832	University of Florida	93.846	30,775
00070833	University of Florida	93.846	52,131
00070834	University of Florida	93.846	43,903
00070835	University of Florida	93.846	42,304
00073746	University of Florida	93.846	255,215
00073747	University of Florida	93.846	15,075
00073967	University of Florida	93.846	253,594
00073968	University of Florida	93.846	21,033
00073969	University of Florida	93.846	11,177
00073970	University of Florida	93.846	4,666
00075130	University of Florida	93.846	28,204
00075292	University of Florida	93.846	294,855
00077820	University of Florida	93.846	66,200
00079247	University of Florida	93.846	19,925
00079248	University of Florida	93.846	2,419
00079635	University of Florida	93.846	61,801
00080689	University of Florida	93.846	17,209
00084429	University of Florida	93.846	110,048
00084704	University of Florida	93.846	46,934
00089054	University of Florida	93.846	4,271
1F32AR056937-01	University of South Florida	93.846	39,689
1S11AR47455-01A1	Florida A & M University	93.846	65,516
2R01AR040994-15A1	Florida Atlantic University	93.846	522,064
3692-5	University of South Florida	93.846	50,926
508280-06-01	Florida State University	93.846	47
5-30467	University of Florida	93.846	70,776
550306 552058	University of Florida University of South Florida	93.846	109 145,941
552058 552243	University of Florida	93.846 93.846	33,923
572245 5R01AR044745-14	University of South Florida	93.846	312,364
5R01AR047421	Florida State University	93.846	295,850
5R21AR053646	University of South Florida	93.846	37,240
00012923	University of Florida	93.847	12
00052193	University of Florida	93.847	6,648
00057132	University of Florida	93.847	394,013
00057134	University of Florida	93.847	242,750
00057143	University of Florida	93.847	146,083
00057144	University of Florida	93.847	17,509
00057145	University of Florida	93.847	327,811
00057146	University of Florida	93.847	191,155
00057796	University of Florida	93.847	193,478
00057924	University of Florida	93.847	14,495
00058819	University of Florida	93.847	199,266
00058820	University of Florida	93.847	13,261
00059925	University of Florida	93.847	141,929
00067248	University of Florida	93.847	3,809
00068212	University of Florida	93.847	72,760
00068573	University of Florida	93.847	9,757
00068575	University of Florida	93.847	13,305

-

FEDERAL AWARDING AGENCY / AWARD NUMBER	ADMINISTERING AGENCY	CFDA NUMBER	2009-2010 EXPENDITURES
00068588	University of Florida	93.847	309,639
00068589	University of Florida	93.847	19,933
00069760	University of Florida	93.847	17,951
00069761	University of Florida	93.847	7,111
00071163	University of Florida	93.847	278,602
00073041	University of Florida	93.847	324,934
00073042	University of Florida	93.847	17,849
00073536	University of Florida	93.847	258,290
00073668	University of Florida	93.847	294,102
00075172	University of Florida	93.847	70,415
00075674	5		
00076489	University of Florida	93.847	26,925
	University of Florida	93.847	395,464
00076490	University of Florida	93.847	33,797
00076491	University of Florida	93.847	14,074
00076704	University of Florida	93.847	51,346
00077420	University of Florida	93.847	227,749
00077623	University of Florida	93.847	159,497
00077624	University of Florida	93.847	98,090
00079001	University of Florida	93.847	366,483
00079108	University of Florida	93.847	13,801
00079245	University of Florida	93.847	57,133
00079503	University of Florida	93.847	15,590
00079727	University of Florida	93.847	1,465
00082380	University of Florida	93.847	61,140
00083801	University of Florida	93.847	5,567
00084259	University of Florida	93.847	10,245
00084767	University of Florida	93.847	23,398
00088233	University of Florida	93.847	88,141
00088649	University of Florida	93.847	4,351
09-D11	University of Florida	93.847	10,632
1`5U01DK063790	University of South Florida	93.847	6,219,880
1R01DK081358	Florida State University	93.847	133,937
1SC1DK083060-01	Florida International University	93.847	365,426
22234-1	University of Florida	93.847	113,680
5 U01 HD051997-02	University of South Florida	93.847	825
552021	University of Florida	93.847	38,915
5R01DK043200	Florida State University	93.847	187,487
5R01DK075414-03	University of South Florida	93.847	178,240
5U01HD051997-04	University of South Florida	93.847	509,959
6119-1094-00-A	Florida State University	93.847	33,261
K23DK081607	Florida State University	93.847	26,321
R00DK078779	Florida State University	93.847	212,925
R01DK043200	Florida State University	93.847	174,067
	-		
R01DK054393-07	University of South Florida	93.847	531,272
R01DK05573406A2	University of Central Florida	93.847	189,035
R01DK059466	Florida State University	93.847	254,132
R01DK073936	Florida State University	93.847	248,064
R01DK080714	Florida State University	93.847	331,105
R01DK081413	University of Central Florida	93.847	247,238
R7319-G2	University of Florida	93.847	39,025
R8604-G1	University of Florida	93.847	7,298
S-TRN0809-GN58	University of South Florida	93.847	2,536,466
UF09053	University of South Florida	93.847	7,750
00002626	University of Florida	93.853	418,540
00003566	University of Florida	93.853	187,661
00004350	University of Florida	93.853	121,396
00004352	University of Florida	93.853	81,808
00004817	University of Florida	93.853	59,255
00048079	University of Florida	93.853	50,011
00048746	University of Florida	93.853	199,981
00048750	University of Florida	93.853	6,064
00054758	University of Florida	93.853	394,180
00054936	University of Florida	93.853	288,031
00054937	University of Florida	93.853	87,817
00056138	University of Florida	93.853	117,037
00056891	University of Florida	93.853	1,605
00057565	University of Florida	93.853	398,066
00057566	University of Florida	93.853	68,321
00057568	University of Florida	93.853	39,762
			00,102

FEDERAL AWARDING AGENCY / AWARD NUMBER	ADMINISTERING AGENCY	CFDA NUMBER	2009-2010 EXPENDITURES
00059833	University of Florida	93.853	266,532
00060514	University of Florida	93.853	283,998
00060517	University of Florida	93.853	14,099
00060518	University of Florida	93.853	20,201
00060586	University of Florida	93.853	6,426
00060670	University of Florida	93.853	27,396
00061823	University of Florida	93.853	299,775
00062036	University of Florida	93.853	21,080
00064505	University of Florida	93.853	317,815
00064719	University of Florida	93.853	155,163
00065284	University of Florida	93.853	118,199
00065500	University of Florida	93.853	62
00065582 00066621	University of Florida University of Florida	93.853 93.853	30,175 43,059
00066740	University of Florida	93.853	43,039
00067004	University of Florida	93.853	316,643
00068916	University of Florida	93.853	23,520
00069181	University of Florida	93.853	16,538
00073375	University of Florida	93.853	135,269
00073376	University of Florida	93.853	77,080
00073377	University of Florida	93.853	65,385
00073856	University of Florida	93.853	299
00074757	University of Florida	93.853	324,091
00075851	University of Florida	93.853	29,556
00075933	University of Florida	93.853	283
00076308	University of Florida	93.853	505,215
00076342	University of Florida	93.853	12,211
00076660	University of Florida	93.853	1,184
00077615	University of Florida	93.853	123,177
00078008	University of Florida	93.853	401,163
00079126	University of Florida	93.853	129,693
00079368	University of Florida	93.853	631,600
00079858	University of Florida	93.853	123,268
00079859	University of Florida	93.853	17,206
00079885	University of Florida	93.853	118,227
00081443	University of Florida	93.853	26,631
00081811 00082613	University of Florida University of Florida	93.853 93.853	1,298 110,925
00082752	University of Florida	93.853	827,935
00082753	University of Florida	93.853	19,814
00082754	University of Florida	93.853	19,990
00082756	University of Florida	93.853	67,407
00083145	University of Florida	93.853	23,168
00083660	University of Florida	93.853	39,912
00083671	University of Florida	93.853	45,545
00083672	University of Florida	93.853	8,039
00085039	University of Florida	93.853	114,422
00086767	University of Florida	93.853	6,839
00087235	University of Florida	93.853	59,226
00087396	University of Florida	93.853	9,614
00088398	University of Florida	93.853	11,943
004974/1005378	University of Florida	93.853	9,558
005695	University of Florida	93.853	8,082
007	University of Florida	93.853	3,833
05-0444	University of Florida	93.853	34,585
0980 G GH894	University of Florida	93.853	298,704
1R01 NS055143-02	University of Florida	93.853	55,484
1R13NS070364-01	University of South Florida	93.853	18,000
1R15NS062402-01A2 1RO1 NS048229-01A1	University of Central Florida Florida Atlantic University	93.853 93.853	43,143 131,094
1R01NS048229-01A1 1R01NS055193-01A2	University of Central Florida	93.853	414,071
2004A004864/219314	University of Florida	93.853	9,960
2009-2121	University of Florida	93.853	9,900 601
412852-G	University of Florida	93.853	17,632
414356-G	University of South Florida	93.853	10,063
414530-G	University of Florida	93.853	76,117
414986	University of Florida	93.853	171,113
4U10NS044425-06	University of South Florida	93.853	8,578

-

FEDERAL AWARDING AGENCY / AWARD NUMBER	ADMINISTERING AGENCY	CFDA NUMBER	2009-2010 EXPENDITURES
5 R01 NS052839-05	University of South Florida	93.853	315,337
5R01NS050355	Florida State University	93.853	277,149
5R01NS050452	University of Central Florida	93.853	287,279
5R01NS052741-02	Florida State University	93.853	33,821
5R01NS052741-03	Florida State University	93.853	9,435
5R21NS060907-02	University of South Florida	93.853	124,967
5R37NS019814-24	University of South Florida	93.853	506,309
5U01NS046295-02	Florida International University	93.853	323
5U01NS055914-03	University of South Florida	93.853	196,075
5U10NS044425-07	University of South Florida	93.853	84,524
5U10NS044425-08	University of South Florida	93.853	37,739
7R01 NS044609-05	Florida Atlantic University	93.853	99,467
9U54NS064808-06	University of South Florida	93.853	2,194,253
A06379	University of Florida	93.853	57,210
A06760 (M-08-287)	University of Florida	93.853	8,351
A07223 (M05A00383)	University of Florida	93.853	24,780
A07223 (M09A10110)	University of Florida	93.853	10
A07593 (M10A10558)	University of Florida	93.853	55,088
	University of Florida		
A07593 (M10A10559)	,	93.853	193
F31NS062667	Florida State University	93.853	30,053
JK0700172	University of Florida	93.853	232,667
M112513	University of Florida	93.853	8,520
MUSC08-074	University of Florida	93.853	27,141
N627626901	University of Florida	93.853	521,475
ONE (1)	University of Florida	93.853	195,210
P021-040-K663-1105	University of Florida	93.853	24,766
QN815456	University of Florida	93.853	95,919
R01 NS053567	Florida State University	93.853	51,868
R01NS011892	Florida State University	93.853	243,813
R01NS053616	Florida State University	93.853	243,588
R15NS057771	Florida State University	93.853	33,742
R21 NS066265	University of Central Florida	93.853	153,695
R41NS062531	University of Central Florida	93.853	28,120
Site # 160	University of Florida	93.853	50,308
T0506010028	University of South Florida	93.853	40,800
U01NS052592	University of South Florida	93.853	27,949
UTA07-407	University of Florida	93.853	121,941
00003081	University of Florida	93.855	150,703
00003583	University of Florida	93.855	182,698
00003634	University of Florida	93.855	2,805
00048104	University of Florida	93.855	101,448
00049277	University of Florida	93.855	21,009
00050178	University of Florida	93.855	4,371
00050989	University of Florida	93.855	134,000
00053053	University of Florida	93.855	141,699
00055861	University of Florida	93.855	234,475
00056020	University of Florida	93.855	81,052
00056910	University of Florida	93.855	270,171
00057574	University of Florida	93.855	15,085
00058621	University of Florida	93.855	361,693
00058633	University of Florida	93.855	355,647
00058635	University of Florida	93.855	27,514
00059838	University of Florida	93.855	589,735
00059839	University of Florida	93.855	275,778
00059840	University of Florida	93.855	151,958
00059842	•	93.855	
	University of Florida	93.855	314,435
00059843	University of Florida		6,692
00059844	University of Florida	93.855	15,750
00060290	University of Florida	93.855	233,080
00060303	University of Florida	93.855	370,072
00060368	University of Florida	93.855	31,410
00060384	University of Florida	93.855	7,033
00060831	University of Florida	93.855	49,242
00061582	University of Florida	93.855	254,556
00061645	University of Florida	93.855	92
00062263	University of Florida	93.855	120,388
00063519	University of Florida	93.855	40,559
00064813	University of Florida	93.855	64,814
00065877	University of Florida	93.855	326,351

FEDERAL AWARDING AGENCY / AWARD NUMBER	ADMINISTERING AGENCY	CFDA NUMBER	2009-2010 EXPENDITURES
00065989	University of Florida	93.855	264,555
00066343	University of Florida	93.855	51,063
00068381	University of Florida	93.855	86,249
00068627	University of Florida	93.855	421,131
00068629	University of Florida	93.855	18,856
00068690	University of Florida	93.855	46,108
00069377	University of Florida	93.855	307,383
00069698	University of Florida	93.855	316,150
00069874	University of Florida	93.855	138,365
00070280	University of Florida	93.855	221,358
00072288 00073145	University of Florida University of Florida	93.855 93.855	402,046 446,371
00073716	University of Florida	93.855	222,029
00075403	University of Florida	93.855	42,628
00075418	University of Florida	93.855	303,152
00075491	University of Florida	93.855	515,719
00075976	University of Florida	93.855	97,810
00076721	University of Florida	93.855	22,369
00076731	University of Florida	93.855	33
00077649	University of Florida	93.855	107,468
00079195	University of Florida	93.855	105,301
00079196	University of Florida	93.855	10,083
00081056	University of Florida	93.855	122,726
00082288	University of Florida	93.855	3,299
00084110 00084217	University of Florida University of Florida	93.855 93.855	74,715 58,628
00084479	University of Florida	93.855	361,165
00084657	University of Florida	93.855	13,372
00084764	University of Florida	93.855	57,771
00084834	University of Florida	93.855	37,619
00085244	University of Florida	93.855	82,997
00085726	University of Florida	93.855	74,823
00087028	University of Florida	93.855	83,048
00087031	University of Florida	93.855	45,173
00087225	University of Florida	93.855	52,388
00087282	University of Florida	93.855	51,546
00087446	University of Florida	93.855	6,783
0009889	University of Florida	93.855	93,999
0216503 1010	Florida State University University of Central Florida	93.855 93.855	89,004 94,921
10712	University of Central Florida	93.855	311,938
11-15474-99-01-G3	University of South Florida	93.855	1,402
11-15474-99-01-G4	University of South Florida	93.855	3,034
149048-0007	Florida International University	93.855	5,308
170617	Florida Atlantic University	93.855	71,921
1F31Al084557-01	University of South Florida	93.855	32,638
1R01Al060753	University of Central Florida	93.855	381,962
1R01Al073783	University of Central Florida	93.855	388,348
1R03Al083904-01	University of South Florida	93.855	43,543
1R15A/060654-01A2	University of North Florida	93.855	60,122
1SC1Al081376	Florida International University	93.855	292,047
2R01Al023338-25A1	University of South Florida	93.855	175,875
2R01Al038178-10A1 2R01Al045545	University of South Florida Florida International University	93.855 93.855	340,475 1,036
34-5301-2054-301	University of Florida	93.855	52,369
4-01202	Florida State University	93.855	7
431567-19300	University of Florida	93.855	29,866
5 R01 Al057559-05	University of South Florida	93.855	220,543
5 R01 AI058973-05	University of South Florida	93.855	191,788
50945-8620	University of Florida	93.855	29,856
5-50683	University of Florida	93.855	53,108
5-89845	University of Florida	93.855	56,890
5R01AI035272	University of Central Florida	93.855	468,344
5R01Al045545-09	Florida International University	93.855	302,863
5R01Al072465-03	University of South Florida	93.855	372,924
5R01Al077662-02	University of South Florida	93.855	339,451
7 R01Al048562-10	University of South Florida	93.855	222,339
7245945	University of South Florida	93.855	161,966
7R01Al033656-16REV	University of South Florida	93.855	183,662

CFDA

NUMBER

2009-2010

EXPENDITURES

FEDERAL AWARDING AGENCY / AWARD NUMBER	ADMINISTERING AGENCY
7R01Al043428-10	Florida International Univer
7R01Al058170-05	Florida International Univer
7R01Al064478-05	University of South Florid
7R01AIO49724-10	University of South Florid
A06466 (M07A00649)	University of Florida
AI075523	University of South Floric

_

7R01Al043428-10	Florida International University	93.855	33,459
7R01Al058170-05	Florida International University	93.855	109,318
7R01Al064478-05	University of South Florida	93.855	648,448
7R01AIO49724-10	University of South Florida	93.855	571,369
A06466 (M07A00649)	University of Florida	93.855	55,089
AI075523	University of South Florida	93.855	15,169
G120-10-W2707	University of Florida	93.855	188,152
K08 Al062468	University of South Florida	93.855	32,661
K22AI081729	University of Central Florida	93.855	39,140
K22AI081730	University of Central Florida	93.855	55,779
M22-TA-032-0907-3	University of South Florida	93.855	3,510
NIH000069	University of Florida	93.855	80,607
P01AI074805	Florida State University	93.855	726,925
PO10035958	University of South Florida	93.855	251,802
R01 AI047723-06	University of South Florida	93.855	157,652
R01 AI055461	Florida State University	93.855	220,793
R01 AI066244	University of Florida	93.855	20,747
R01AI023007	Florida State University	93.855	269,263
R01Al073795	University of Central Florida	93.855	361,930
R01Al073891	Florida State University	93.855	382,656
R01Al079150	Florida State University	93.855	246,622
R21 AI082693	University of Central Florida	93.855	187,004
R21AI076078	University of South Florida	93.855	182,336
R21AI076881-01	University of Central Florida	93.855	92,120
R21AI078376-01A1	University of Central Florida	93.855	147,355
R43Al080431	University of South Florida	93.855	30,730
S-0000240	Florida A & M University	93.855	70
SERCEB 5-51554	University of Florida	93.855	446,649
UF08032	University of South Florida	93.855	53,578
UF08130	University of South Florida	93.855	103
UNC-CH 5-50781	University of Florida	93.855	5
00004897	University of Florida	93.856	7,036
00049326	University of Florida	93.856	212,296
00055039	University of Florida	93.856	289,756
00073451	University of Florida	93.856	116,579
08-900	University of Florida	93.856	96,582
5-36321	University of South Florida	93.856	155,384
5R01Al046582	University of Central Florida	93.856	159,285
5R01AI052820-05	Florida Atlantic University	93.856	30,592
7R01AI05201703	University of Central Florida	93.856	403,676
SSS CPCR2 23 11	University of Florida	93.856	186,827
UF05018	University of South Florida	93.856	75,557
00002586	University of Florida	93.859	30,725
00003002	University of Florida	93.859	40,039
00006550	University of Florida	93.859	182,405
00052027	University of Florida	93.859	2,033
00056934	University of Florida	93.859	96,606
00057110	University of Florida	93.859	59,494
00057258	University of Florida	93.859	4,682
00057514	University of Florida	93.859	632
00058727	University of Florida	93.859	157,911
00061280	University of Florida	93.859	137,382
00061637	University of Florida	93.859	226,076
00061686	University of Florida	93.859	279,510
00064305	University of Florida	93.859	295,804
00065937	University of Florida	93.859	208,706
00066008	University of Florida	93.859	147,692
00066009	University of Florida	93.859	26,368
00066191	University of Florida	93.859	286,884
00066671	University of Florida	93.859	58,991
00067849	University of Florida	93.859	157,050
00068600	University of Florida	93.859	280,328
00068716	University of Florida	93.859	341,703
00068717	University of Florida	93.859	105,496
00069953	University of Florida	93.859	497,903
00069982	University of Florida	93.859	147,576
00070661	University of Florida	93.859	50,703
00070661 00070662	University of Florida University of Florida	93.859	13,204

FEDERAL AWARDING AGENCY / AWARD NUMBER	ADMINISTERING AGENCY	CFDA NUMBER	2009-2010 EXPENDITURES
00072155	University of Florida	93.859	408,134
00073047	University of Florida	93.859	247,145
00073048	University of Florida	93.859	99,430
00073493	University of Florida	93.859	235,929
00075823	University of Florida	93.859	190,064
00076496	University of Florida	93.859	57,188
00076498	University of Florida	93.859	5,845
00076555	University of Florida	93.859	960,204
00076556	University of Florida	93.859	28,074
00076590	University of Florida	93.859	124,472
00078750	University of Florida	93.859	348,179
00078753	University of Florida	93.859	378,301
00080194	University of Florida	93.859	271,484
00081116	University of Florida	93.859	371,081
00082370	University of Florida	93.859	40,052
00082441	University of Florida	93.859	172,530
00083360	University of Florida	93.859	1,056,636
00083361	University of Florida	93.859	274,566
00083842	University of Florida	93.859	174,371
00083845	University of Florida	93.859	30,570
00084269	University of Florida	93.859	48,018
00085323	University of Florida	93.859	3,134
00087029	University of Florida	93.859	82,047
00087502	University of Florida	93.859	344
00088325 00088478	University of Florida	93.859	49,294
08-10	University of Florida University of Florida	93.859 93.859	42,227 1,845
1 P20 MD00501-01	Florida A & M University	93.859	6,844
1 R01 GM082935-01A1	University of South Florida	93.859	343,882
1 R25 GM63251-01	Florida A & M University	93.859	81,570
1 S06 GM 073621-01	Florida Atlantic University	93.859	5,237
1 S06 GM073621-01	Florida Atlantic University	93.859	31,068
1 S06 GM073621-01	Florida Atlantic University	93.859	10,913
1R01GM081425	University of South Florida	93.859	277,003
1R01GM084331	University of Central Florida	93.859	255,465
1R15GM079678	Florida State University	93.859	50,992
1R15GM07976301A1	University of Central Florida	93.859	2,849
1R15GM080697	University of Central Florida	93.859	58,591
1R15GM080737-01	Florida Atlantic University	93.859	1,897
1R01GM083324-01A1	University of Central Florida	93.859	265,023
1SC1CA138175-02	Florida International University	93.859	87,414
1SC1CA138176-01	Florida International University	93.859	215,271
1SC1CA143958-01A1	Florida International University	93.859	179,183
1SC1DK084343-01A1	Florida International University	93.859	307,655
1SC1GM083685-01	Florida International University	93.859	252,235
1SC1GM0884451-01	Florida A & M University	93.859	293,591
1SC1HD063059-01A1	Florida International University	93.859	225,227
1SC3GM083671	Florida International University	93.859	52,074
1SC3GM084751-01A1	Florida International University	93.859	65,795
1SC3GM084752-01	Florida International University	93.859	89,335
1SC3GM084816-01	Florida International University	93.859	132,776
1SC3GM084827-01A1 1T34GM083688-01	Florida International University	93.859	20,064
1T36GM078004-01	Florida International University	93.859	319,729
2009 ASCB MAC Visiting Professor	Florida International University Florida International University	93.859 93.859	331,823 2,637
2009 ASOB MAC VISILING PTOLESSOF	University of Florida	93.859	334,042
2G12RR003020-24	Florida A & M University	93.859	275,871
2R01GM066958	Florida State University	93.859	244,246
333375,2T36GM08640-02A1	Florida International University	93.859	426
3R01GM084331-01A1S1	University of Central Florida	93.859	46,619
4-01155	Florida State University	93.859	95,624
5 R01 GM64850-04	University of South Florida	93.859	2,491
5 S06 GM008205-22	Florida International University	93.859	410
5R01GM030598	Florida State University	93.859	143,952
5R01GM058187	Florida State University	93.859	86,012
5R01GM063879	University of Central Florida	93.859	186,189
5R01GM073977-04	University of South Florida	93.859	423,752
5R01GM078359	Florida State University	93.859	401,348
5R01GM078985	Florida State University	93.859	20,035

FEDERAL AWARDING AGENCY / AWARD NUMBER	ADMINISTERING AGENCY	CFDA NUMBER	2009-2010 EXPENDITURES
5R01GM080270	University of South Florida	93.859	289,256
5R37GM029994	Florida State University	93.859	266,649
5S06GM008111-35	Florida A & M University	93.859	1,953
5S06GM008111-36	Florida A & M University	93.859	218,865
5SC3GM083723-02	Florida International University	93.859	108,239
7R37GM055425-026	Florida International University	93.859	313,500
9000613	University of South Florida	93.859	84,352
ABIM00132_9000612	Florida State University	93.859	43,158
ABIM00134_9000717	Florida State University	93.859	10,831
GBIMO0127A(B)	Florida State University Florida State University	93.859	90,925
GC11893.133562 HHSN276200900823P	Florida A & M University	93.859 93.859	172,801 14,763
N01-DK-6-2203	University of South Florida	93.859	143,697
R01GM065268	Florida State University	93.859	225,670
R01GM066041	Florida State University	93.859	190,959
R01GM068756	Florida State University	93.859	108,281
R01GM072562	Florida State University	93.859	235,282
R01GM073120	Florida State University	93.859	126,442
R01GM081382	Florida State University	93.859	34,431
R01GM082948	Florida State University	93.859	242,495
R01GM083337	Florida State University	93.859	268,097
R01GM085165	Florida State University	93.859	297,424
R15GM065884	University of Central Florida	93.859	31,924
R21GM079592	Florida State University	93.859	112,983
R25GM061347	Florida International University	93.859	822,052
RR166-732/4689078	Florida State University	93.859	369,141
RR166-732/4693638 RR166-732/4693648	Florida Atlantic University Florida State University	93.859 93.859	21,044 34,480
RR166-732/4693668	University of Florida	93.859	40,717
RR166-737/4689088	University of Florida	93.859	20,428
S06 GM073621-01	Florida Atlantic University	93.859	81,542
UTA09-000913	University of Florida	93.859	27,302
00000120	University of Florida	93.865	21,002
00001764	University of Florida	93.865	192,365
00003841	University of Florida	93.865	123,743
00004838	University of Florida	93.865	139,525
00004845	University of Florida	93.865	251,150
00020212	University of Florida	93.865	104
00020995	University of Florida	93.865	54,536
000342391-005	University of Florida	93.865	73,923
00048760	University of Florida	93.865	181,970
0005130 (Core A)	Florida State University	93.865	250,649
00058379	University of Florida	93.865	15,092
00059880 00060374	University of Florida	93.865	14,703
00060396	University of Florida University of Florida	93.865 93.865	102,594 233,915
00061194	University of Florida	93.865	727
00061633	University of Florida	93.865	40,953
00064142	University of Florida	93.865	87,352
00064143	University of Florida	93.865	20,104
00064144	University of Florida	93.865	1,938
00064203	University of Florida	93.865	30,048
00066696	University of Florida	93.865	250,642
00066697	University of Florida	93.865	18,558
00066698	University of Florida	93.865	9,197
00066780	University of Florida	93.865	34,319
00067656	University of Florida	93.865	247,642
00068049	University of Florida	93.865	247,459
00068050	University of Florida	93.865	45,492
00068198	University of Florida	93.865	145,571
00068199	University of Florida	93.865	19,073 152 711
00070716 00070718	University of Florida University of Florida	93.865 93.865	152,711 28,955
00070718	University of Florida	93.865	28,955 124,313
00070937	University of Florida	93.865 93.865	5,505
00072079	University of Florida	93.865	255,948
00073011	University of Florida	93.865	21,150
00073852	University of Florida	93.865	143,091
00073853	University of Florida	93.865	45,201
			,

FEDERAL AWARDING AGENCY / AWARD NUMBER	ADMINISTERING AGENCY	CFDA NUMBER	2009-2010 EXPENDITURES
00073976	University of Florida	93.865	111,269
00073977	University of Florida	93.865	13,643
00074975	University of Florida	93.865	23,068
00075191	University of Florida	93.865	300
00075424	University of Florida	93.865	98,156
00077513	University of Florida	93.865	13,806
00077656	University of Florida	93.865	76,121
00080095	University of Florida	93.865	5,088
00080096	University of Florida	93.865	4,099
00081963	University of Florida	93.865	19,324
00082296	University of Florida	93.865	4,896
00084693	University of Florida	93.865	317,885
00085029	University of Florida	93.865	11,738
007	University of South Florida	93.865	47,453
074 TAN81 & 083	University of South Florida	93.865	15,716
1 R03 HD052602-01	Florida International University	93.865	9,305
1 R21 HD050730-01A1	University of South Florida	93.865	909
1 S06 GM073621-01	Florida Atlantic University	93.865	51,368
10-022	University of Florida	93.865	361,647
16997-S1	Florida State University	93.865	24,584
1R01HD050725-01A1	-	93.865	284,507
	Florida Atlantic University		
1R03HD056152-01A2	University of South Florida	93.865	46,984
1R15HD06000801	University of Central Florida	93.865	69,611
1R21HD060718-01	Florida Atlantic University	93.865	210,623
23397-02170-S01	Florida State University	93.865	32,590
2G11HD038341-07	Florida International University	93.865	33,479
3 U01 HD424	University of South Florida	93.865	1,663
3057-USF-DHHS-1542	University of South Florida	93.865	3,958
3R01HD050725-02S1	Florida Atlantic University	93.865	27,698
3R03HD054427-01S1	Florida Atlantic University	93.865	422
430-17-02	Florida State University	93.865	2,865
5 U01 HD040497-04	University of South Florida	93.865	2,793
552934	University of Florida	93.865	43,041
5R01 HD31117-07	University of South Florida	93.865	442
5R01HD048423-10	Florida International University	93.865	155,366
5R01HD051471-03	Florida International University	93.865	194,344
5R01HD053776-02	Florida International University	93.865	261,800
5U01HD040497-10	University of South Florida	93.865	155,109
620400	University of Florida	93.865	18,664
684800	University of Florida	93.865	8,267
7R01HD037067-10	Florida International University	93.865	305,218
7R21HD059951-02	Florida International University	93.865	147,286
8U1HD40497A	University of South Florida	93.865	9,512
GRT00007380/60011063	Florida State University	93.865	22,701
HHSN275200800002C	University of South Florida	93.865	129,213
IR03HD054427-01	Florida Atlantic University	93.865	8,334
P0022128	University of South Florida	93.865	21,003
P50HD052120	Florida State University	93.865	1,307,791
R01HD048539	Florida State University	93.865	435,335
R01HD058869	Florida State University	93.865	451,162
R03HD052526	-	93.865	
	Florida State University		49,863
R03HD060758	Florida State University	93.865	25,657
R21HD062834	Florida State University	93.865	53,989
SG-03-1830.001-02	University of South Florida	93.865	17
SITE 132	University of Florida	93.865	6,087
Subaward No. 239022	University of South Florida	93.865	60,196
U01HD060292	Florida State University	93.865	289,259
Z195301	Florida State University	93.865	26,968
0000205	University of South Florida	93.866	72,144
00002334	University of Florida	93.866	120,719
00004757	University of Florida	93.866	26,578
00004777	University of Florida	93.866	80,493
00008902	University of Florida	93.866	44,125
00010094	University of Florida	93.866	12,201
00053418	University of Florida	93.866	629
00057543	University of Florida	93.866	181,488
00060317	University of Florida	93.866	130,782
00062437	University of Florida	93.866	213,239
		50.000	,

FEDERAL AWARDING AGENCY / AWARD NUMBER	ADMINISTERING AGENCY	CFDA NUMBER	2009-2010 EXPENDITURES
00065120	University of Florida	93.866	232,263
00065366	University of Florida	93.866	39,961
00067387	University of Florida	93.866	171,958
00068224	University of Florida	93.866	30,470
00068370	University of Florida	93.866	324,410
00068371	University of Florida	93.866	14,130
00068464	University of Florida	93.866	119,800
00069830	University of Florida	93.866	289,823
00069831	University of Florida	93.866	18,124
00072566	University of Florida	93.866	213,629
00072973	University of Florida	93.866	129,782
00074861	University of Florida	93.866	452,122
00074862	University of Florida	93.866	43,638
00074863	University of Florida	93.866	31,909
00076141	University of Florida	93.866	117,234
00076603	University of Florida	93.866	91,604
00076754	University of Florida	93.866	25,593
00076909	University of Florida	93.866	67,389
00077966	University of Florida	93.866	72,369
00077967	University of Florida	93.866	17,125
00078000	University of Florida	93.866	3,842
00081133	University of Florida	93.866	204,790
00081134	University of Florida	93.866	19,571
00081139	University of Florida	93.866	28,028
00081140	University of Florida	93.866	51,824
00081145	University of Florida	93.866	9,464
00081148	University of Florida	93.866	21,946
00081149	University of Florida	93.866	11,650
00081150	University of Florida	93.866	18,256
00081151	University of Florida	93.866	9,096
00081153	University of Florida	93.866	23,504
00081153	•		
00081159	University of Florida	93.866	15,623
	University of Florida	93.866	16,215
00081160	University of Florida	93.866	24,079
00081164	University of Florida	93.866	48,425
00081165	University of Florida	93.866	14,417
00081166	University of Florida	93.866	5,291
00081169	University of Florida	93.866	29,918
00081170	University of Florida	93.866	3,456
00081173	University of Florida	93.866	81,221
00081174	University of Florida	93.866	32,745
00081177	University of Florida	93.866	8,874
00085453	University of Florida	93.866	20,774
00085454	University of Florida	93.866	20,430
00085826	University of Florida	93.866	58,272
00086522	University of Florida	93.866	12,060
00087095	University of Florida	93.866	45,290
00087110	University of Florida	93.866	6,090
00087112	University of Florida	93.866	6,575
00087117	University of Florida	93.866	16,662
00087124	University of Florida	93.866	4,642
00087125	University of Florida	93.866	5,138
00087126	University of Florida	93.866	7,274
00087129	University of Florida	93.866	13,826
00087130	University of Florida	93.866	3,569
00087154	University of Florida	93.866	5,377
00087157	University of Florida	93.866	1,901
00087159	University of Florida	93.866	17,849
00087160	University of Florida	93.866	4,784
00087161	University of Florida	93.866	1,739
00087162	University of Florida	93.866	9,553
00087164	University of Florida	93.866	6,574
00087166	University of Florida	93.866	27,709
00087167	University of Florida	93.866	10,485
06-SC-NIH-1015	University of South Florida	93.866	10,548
080-19550-PY0101	Florida State University	93.866	2,895
10213659-004	University of South Florida	93.866	5,305
10-NIH-1020	University of South Florida	93.866	54,113
11012	University of Florida	93.866	27,507
		30.000	21,001

FEDERAL AWARDING AGENCY / AWARD NUMBER	ADMINISTERING AGENCY	CFDA NUMBER	2009-2010 EXPENDITURES
181000540007306	Florida State University	93.866	29,558
1R01AG032432-01	University of South Florida	93.866	124,147
1R21AG031429-01A2	University of South Florida	93.866	29,042
2008-0213-01	University of Florida	93.866	22,833
2008-03931	University of South Florida	93.866	242,082
2R15AG022556-02A1	Florida Atlantic University	93.866	53,559
2R15AG022530-02A1	University of North Florida	93.866	6,886
45P50AG025711-04	University of South Florida	93.866	76,935
4R00AG031291-02	University of South Florida	93.866	343,638
5 R01 AG 07554-18	University of South Florida	93.866	42,384
5 R01 AG015490-11			
	University of South Florida	93.866	310,265
5 R01 AG018478-10	University of South Florida	93.866	242,228
5 R01 AG025509-05	University of South Florida	93.866	359,827
5 R01 AG09665	University of South Florida	93.866	3,551
5 R01 AG13973-15	University of South Florida	93.866	1,307
5 R21 AG031037-02	University of South Florida	93.866	58,249
54367	Florida Atlantic University	93.866	7,699
552260 / PO 2304014	University of Florida	93.866	272,696
5P01AG004418-27	University of South Florida	93.866	1,067,856
5P50AG025711-03	University of South Florida	93.866	24,439
5P50AG025711-05	University of South Florida	93.866	1,326,420
5R00AG030471	Florida State University	93.866	229,487
5R01AG0315291	University of Central Florida	93.866	189,537
5R21AG028182-2REVISE	University of South Florida	93.866	23,312
621690	University of South Florida	93.866	5,610
655896	University of South Florida	93.866	50,687
66475P	Florida State University	93.866	48,200
66604H	Florida State University	93.866	237,091
71078-2007-001	University of Florida	93.866	84,193
71082-2005-01	University of Florida	93.866	167,828
7R01AG021020			
	University of Central Florida	93.866	2,660
7R01AG022574-05	University of South Florida	93.866	305,251
9-526-3406	University of Florida	93.866	16,527
AFD1016	Florida State University	93.866	22,427
G71101-2009-001	University of Florida	93.866	40,646
HS763-062565 G71084	University of Florida	93.866	158,664
IRIS AG028512-01	University of North Florida	93.866	50,647
P50 AG025711-01	University of South Florida	93.866	815
PO USSPC-0000000428,7R01AG025533-04	Florida International University	93.866	13,762
Prime # 1R43AG033417	University of South Florida	93.866	25,110
R01AG034067	Florida State University	93.866	25,957
R41 AG031586-01	University of South Florida	93.866	31,108
UNT 71087-2005-001	University of Florida	93.866	33,475
WFUHS10900	University of Florida	93.866	34,372
00002587	University of Florida	93.867	136,412
00050695	University of Florida	93.867	3,442
00052076	University of Florida	93.867	303,819
00057324	University of Florida	93.867	287,567
00058778	University of Florida	93.867	362,273
00058779	University of Florida	93.867	10,739
00060608	University of Florida	93.867	295,725
00064055	University of Florida		
	5	93.867	408,355
00064067	University of Florida	93.867	158,310
00064486	University of Florida	93.867	56,182
00065088	University of Florida	93.867	201,857
00068703	University of Florida	93.867	282,339
00070669	University of Florida	93.867	419,778
00073150	University of Florida	93.867	461,903
00073929	University of Florida	93.867	151,909
00073930	University of Florida	93.867	130,647
00075626	University of Florida	93.867	98,132
00075840	University of Florida	93.867	271,582
00075841	University of Florida	93.867	88,798
00078748	University of Florida	93.867	46,626
00079082	University of Florida	93.867	161,542
00079551	University of Florida	93.867	82,787
00081850	University of Florida	93.867	50,832
00081987	University of Florida	93.867	355,676
00081987	University of Florida	93.867	261,580
00002130	University ULFIUIUd	33.007	201,000

University of Florida

EDERAL AWARDING AGENCY / WARD NUMBER	ADMINISTERING AGENCY	CFDA NUMBER	2009-2010 EXPENDITURES
00082797	University of Florida	93.867	7,669
00082798	University of Florida	93.867	18,770
00083738	University of Florida	93.867	2,970
00085221	University of Florida	93.867	94,681
00088293	University of Florida	93.867	28,007
00088296	University of Florida	93.867	8,308
1R03 EY016119-01	Florida Atlantic University	93.867	8,082
1R21HD060718-01	Florida Atlantic University	93.867	8,033
2R01EY013022-11	Florida Atlantic University	93.867	171,225
541375	University of Florida	93.867	57,514
549135	University of Florida	93.867	5,790
550797	University of Florida	93.867	244,500
551667 PO#:2366296	University of Florida	93.867	32,845
552692	University of Florida	93.867	409,947
5R01 EY008104	University of South Florida	93.867	195,037
5R01EY005129-29	University of South Florida	93.867	632,480
66479M	University of Florida	93.867	41,268
66497R	University of Florida	93.867	7,668
7R01EY016164	University of Central Florida	93.867	413,866
C00015664-1	University of Florida	93.867	23,518
	Florida State University		
F31EY020106	5	93.867	10,953
LSUHSC FED SUBCONTR 12.11.07	Florida Atlantic University	93.867	11,657
M151697	University of Florida	93.867	54,369
M155622	University of Florida	93.867	121,257
M155623	University of Florida	93.867	5,363
M155624	University of Florida	93.867	145,759
PO#2307605	University of Florida	93.867	196,681
R01EY017753	Florida State University	93.867	271,957
R43 EY019201	University of Florida	93.867	54,178
RS20070334-01	University of Central Florida	93.867	42,303
U01EY014660-02	University of South Florida	93.867	22,004
U10EY008057	University of South Florida	93.867	103,539
UTA07-250	University of Florida	93.867	15,328
00069185	University of Florida	93.879	82,129
00069186	University of Florida	93.879	3,999
G13LM009606	Florida State University	93.879	87,150
00057487	University of Florida	93.887	13,858
1C76HF03086-01-00	Florida A & M University	93.887	301,654
1C76HF14595-01	Florida International University	93.887	27,079
A07B80	Florida State University	93.913	1,229
A0E156	Florida State University	93.913	15,520
00077382	University of Florida	93.918	71,840
1TO8HP13311-01-00	University of Central Florida	93.925	475,557
TOAHP15850-01-00	University of Central Florida	93.925	115,814
H49MC00051-09-00	University of North Florida	93.926	97,435
LD705	Florida State University	93.958	40,144
1 A03HP15137-01-00			
A03HP01194	Florida International University Florida A & M University	93.964 93.964	5,206
	University of South Florida		13,574 303
R30 CCR413042-06	5	93.978	
00072845	University of Florida	93.989	52,584
1R03TW008136-01	University of Central Florida	93.989	27,029
00001903	University of Florida	93.UNK	385
00002329	University of Florida	93.UNK	141,902
00002823	University of Florida	93.UNK	1,981
00004839	University of Florida	93.UNK	590,962
00005246	University of Florida	93.UNK	55
0001032	University of Florida	93.UNK	61,816
0001190	University of Florida	93.UNK	8,078
00016423	University of Florida	93.UNK	3,894
00017082	University of Florida	93.UNK	150
00017096	University of Florida	93.UNK	688
00017098	University of Florida	93.UNK	419
00018145	University of Florida	93.UNK	232,719
00021145	University of Florida	93.UNK	445,362
	University of Florida	93.UNK	22,943
00021149	erine only of Fiorida		
00021149 00021150	University of Florida	93 LINK	1 Milli
00021150	University of Florida	93.UNK	1,910 3.030
	University of Florida University of Florida University of Florida	93.UNK 93.UNK 93.UNK	3,030 1,483

-

FEDERAL AWARDING AGENCY / AWARD NUMBER	ADMINISTERING AGENCY	CFDA NUMBER	2009-2010 EXPENDITURES
00021154	University of Florida	93.UNK	578
00021155	University of Florida	93.UNK	14,833
00021156	University of Florida	93.UNK	1,000
00021157	University of Florida	93.UNK	15,005
00021161	University of Florida	93.UNK	5,459
00021199	University of Florida	93.UNK	4,720
00023476	University of Florida	93.UNK	562
00034092	University of Florida	93.UNK	3,234
00042258	University of Florida	93.UNK	9,615
00042890	University of Florida	93.UNK	13,773
00042901	University of Florida	93.UNK	74,221
00049055	University of Florida	93.UNK	56,535
00049064	University of Florida	93.UNK	68,041
00049327	University of Florida	93.UNK	8,645
00049411	University of Florida	93.UNK	399
00049485	University of Florida	93.UNK	85
00050583	University of Florida	93.UNK	30,477
00050588	University of Florida	93.UNK	865
00050844	University of Florida	93.UNK	31
00052070	University of Florida	93.UNK	330,544
00052101	University of Florida	93.UNK	8,201
00052299	University of Florida	93.UNK	305,183
00052480	University of Florida	93.UNK	10
00052636	University of Florida	93.UNK	14
00054093	University of Florida	93.UNK	1,294
00054262	University of Florida	93.UNK	18,641
00054555	University of Florida	93.UNK	3,925
00054638	University of Florida	93.UNK	4,753
00054641			
	University of Florida	93.UNK	5,286
00054642	University of Florida	93.UNK	3,615
00055290	University of Florida	93.UNK	644
00055544	University of Florida	93.UNK	16
00055770	University of Florida	93.UNK	63
00056100	University of Florida	93.UNK	41
00056320	University of Florida	93.UNK	81,007
00056345	University of Florida	93.UNK	206,914
00056952	University of Florida	93.UNK	449,933
00057605	University of Florida	93.UNK	50,780
00057715	University of Florida	93.UNK	261,534
00057841	University of Florida	93.UNK	142,890
00057842	University of Florida	93.UNK	16,485
00058001	University of Florida	93.UNK	362
00058147	University of Florida	93.UNK	1,207
00058175	University of Florida	93.UNK	13,151
00058198	University of Florida	93.UNK	67
00058963	University of Florida	93.UNK	2,385
00059378	University of Florida	93.UNK	11,613
00059751	University of Florida	93.UNK	1,629
00059830	University of Florida	93.UNK	392
00060421	University of Florida	93.UNK	204,840
00060422	University of Florida	93.UNK	5,341
00060934	University of Florida	93.UNK	245,221
00060935	University of Florida	93.UNK	16,029
00061107	University of Florida	93.UNK	116
00061479	University of Florida	93.UNK	300
00061727	University of Florida	93.UNK	94
00062384	University of Florida	93.UNK	8,321
00063077	University of Florida	93.UNK	96,550
00063386	University of Florida	93.UNK	984
00063987	University of Florida	93.UNK	1,943
00064468	University of Florida	93.UNK	257,061
00064745	University of Florida	93.UNK	8
00066544	University of Florida	93.UNK	192,546
00066874	University of Florida	93.UNK	275,109
00066950	University of Florida	93.UNK	14,167
00067452	University of Florida	93.UNK	1,161
00067521	University of Florida	93.UNK	57,063
00067548	University of Florida	93.UNK	2,968
00068514	University of Florida	93.UNK	162,647

FEDERAL AWARDING AGENCY / AWARD NUMBER	ADMINISTERING AGENCY	CFDA NUMBER	2009-2010 EXPENDITURES
00068927	University of Florida	93.UNK	91,868
00070522	University of Florida	93.UNK	8,939
00070982	University of Florida	93.UNK	21,074
00070983	University of Florida	93.UNK	4,434
00070984	University of Florida	93.UNK	2,179
00070985	University of Florida	93.UNK	1,117
00072377	University of Florida	93.UNK	7,845
00073066	University of Florida	93.UNK	100,356
00073067	University of Florida	93.UNK	209,770
00073133	University of Florida	93.UNK	2,700
00073554	University of Florida	93.UNK	70,631
00074345	University of Florida	93.UNK	17,081
00074621	University of Florida	93.UNK	236,866
00075416	University of Florida	93.UNK	282,482
			486
00075433	University of Florida	93.UNK	
00075881	University of Florida	93.UNK	2,204
00075958	University of Florida	93.UNK	63,233
00076177	University of Florida	93.UNK	175
00078360	University of Florida	93.UNK	76,971
00078362	University of Florida	93.UNK	4,165
00078535	University of Florida	93.UNK	25,080
00078788	University of Florida	93.UNK	89,572
00079202	University of Florida	93.UNK	23
00079659	University of Florida	93.UNK	5,696
00079920	University of Florida	93.UNK	71,354
00080787	University of Florida	93.UNK	66,803
00081879	University of Florida	93.UNK	24,338
00082246	University of Florida	93.UNK	191,459
00083725	University of Florida	93.UNK	38,410
00084321	University of Florida	93.UNK	2,905
00085569	University of Florida	93.UNK	74,314
00086031	University of Florida	93.UNK	87,236
06-0959S	University of Florida	93.UNK	19,622
09-1668-11520-FA72	University of Florida	93.UNK	31,487
09IPA907597	University of North Florida	93.UNK	9,521
10-1767	University of Florida	93.UNK	8,795
17644	University of Florida	93.UNK	43,246
19069	University of Florida	93.UNK	118,782
19730	University of Florida	93.UNK	6,944
1R15EY017995-01A1	Florida Atlantic University	93.UNK	35,139
1R15HL093710-01A1	Florida A & M University	93.UNK	101,889
1R15NS066339-01	Florida Atlantic University	93.UNK	95,043
1U01TS000108-01	Florida A & M University	93.UNK	29,855
2000483324	University of Florida	93.UNK	820
215029	University of Florida	93.UNK	46,032
23301-2-CCLS20127A	University of Florida	93.UNK	278,507
3000335217	University of Florida	93.UNK	10,026
300819401-01	University of Florida	93.UNK	26,520
31569/33943/37368	University of Florida	93.UNK	1,600
4000519672	University of Florida	93.UNK	583
7P41GM07957-04	Florida Atlantic University	93.UNK	250,363
8403-23589-1	University of Florida	93.UNK	24,492
8530-5038	University of Florida	93.UNK	871,055
A074BD	Florida State University	93.UNK	518
BBT-02 & BBT-03	University of Florida	93.UNK	43,584
CALGB100104	University of Florida	93.UNK	5,480
CDC-UF-TASK 134 1109	University of Florida	93.UNK	36,176
DSR0004 Was CFDA 93.206	University of South Florida	93.UNK	9,007
E2902	University of Florida	93.UNK	225
EH06-201-S16	University of North Florida	93.UNK	191,122
F31DA027300	Florida State University	93.UNK	27,915
FY04.121.004	University of Florida	93.UNK	4,774
FY09.339.001	Florida State University	93.UNK	100
GC11729.131113	Florida State University	93.UNK	18,617
HHSN253200800022C	University of South Florida	93.UNK	378,627
HHSN267200700014C	University of South Florida	93.UNK	10,871,793
HHSN267200800019C	University of South Florida	93.UNK	28,361,634
K99DK078779	Florida State University	93.UNK	8,782
LJ818	Florida International University	93.UNK	845,349
		30.UNK	040,049

FEDERAL AWARDING AGENCY / AWARD NUMBER	ADMINISTERING AGENCY	CFDA NUMBER	2009-2010 EXPENDITURES
NS 2006-091	University of Florida	93.UNK	11
PACT1	University of Florida	93.UNK	124
PO300819701-01	University of Florida	93.UNK	73,894
PSAUFLRM00	University of Florida	93.UNK	2,027
R43AG028218	University of Florida	93.UNK	8,304
W507982	University of Florida	93.UNK	83
Total - U. S. Department of Health and Human Services			\$297,792,969
U. S. Corporation for National and Community Service			
00082060	University of Florida	94.004	182,535
00086837 Total - U. S. Corporation for National and Community Service	University of Florida	94.004	21,595 \$204,130
			φ204,130
U. S. Department of Homeland Security		07.000	00.750
	University of Florida	97.039	26,750
08HS-H9-02-47-05-054 000002048	Florida State University	97.039 97.061	363,926
Z930104	Florida A & M University	97.061	4,567
2009-ST-062-000016	University of North Florida Florida International University	97.062	40,421 44,567
428-40-02	University of Florida	97.002	14,915
00056106	University of Florida	97.UNK	14,915
00081516	University of Florida	97.UNK	1,195
00082856	University of Florida	97.UNK	14,227
08-073	University of Central Florida	97.UNK	119,468
2005-GT-T5-K011	Florida State University	97.UNK	707,381
2008-TH-T8-K006	University of North Florida	97.UNK	39,292
A01359	Florida State University	97.UNK	1,356
A0B97B	Florida State University	97.UNK	5,500
DEAC0506OR23100	Florida A & M University	97.UNK	28,139
DHS-FSU-SUB-08-1	Florida State University	97.UNK	139
Total - U. S. Department of Homeland Security	Fiolida State Oniversity	37.000	\$1,413,459
U. S. Agency for International Development			
00064708	University of Florida	98.001	498,725
00064709	University of Florida	98.001	91,043
00077364	University of Florida	98.001	573,926
514-C-00-06-00302-00	Florida International University	98.001	6,799,507
608-A-00-09-00074	Florida International University	98.001	31,903
61-3886 A	University of Florida	98.001	147,065
623-A-00-05-00350-00	Florida International University	98.001	949,617
DFD-G-00-05-00229-00	Florida International University	98.001	63,617
DFD-G-00-09-00247-00	Florida International University	98.001	170,011
EPP-A-00-04-00015-00	Florida International University	98.001	735,556
RLA-A-00-08-00004-00	Florida International University	98.001	153,243
523-A-00-06-00009-00 under AEG-A-00-05-00007-0	Florida International University	98.012	71,377
RC710-025/3842088	University of Florida	98.012	63,401
RC710-025/3842098	University of Florida	98.012	12,720
RC710-025/3842108	University of Florida	98.012	12,647
00077173	University of Florida	98.UNK	277,671
Total - U. S. Agency for International Development			\$10,652,029
Other Federal Grants			
00053754	University of Florida	99.UNK	82
00065081	University of Florida	99.UNK	1,774
075000520027086	Florida State University	99.UNK	23,275
2008-0657212-000	Florida A & M University	99.UNK	20,000
M26-063	University of Florida	99.UNK	3,289
Z600929 Total - Other Federal Grants	University of Florida	99.UNK	12,392
			\$60,812
Total Research and Development Awards			\$678,081,149

OTHER REPORTS

The Auditor General reports listed below include findings and information that may enhance the reader's understanding of the State of Florida's administration of Federal awards:

Report Type/Number	Report Title	Date of Report
Information Technology Audit No. 2011-082	Northwood Shared Resource Center – Data Center Operations	January 2011
Information Technology Audit No. 2011-021	Agency for Workforce Innovation – Southwood Shared Resource Center – Unemployment Insurance Program	October 2010
Information Technology Audit No. 2011-013	Agency for Workforce Innovation – One Stop Management Information System	September 2010
Operational Audit No. 2011-002	Agency for Health Care Administration – Prior Audit Follow-Up	July 2010
Operational Audit No. 2010-189	Agency for Health Care Administration – Medicaid Facility Reimbursement Rates	April 2010
Operational Audit No. 2010-139	Agency for Health Care Administration – Medicaid Payments and Related Controls	March 2010

Audit reports prepared by the Auditor General can be obtained through our Web site (www.myflorida.com/audgen).

Additionally, the State's Office of Program Policy Analysis and Government Accountability's issued a program review of the Florida Retirement System Pension Plan, dated June 2010 (report No. 10-46). A copy of this report can be obtained online at (<u>www.oppaga.state.fl.us</u>).

THIS PAGE INTENTIONALLY LEFT BLANK.

INDEX OF FINDINGS BY STATE AGENCY

State Agency	Finding Number Program Title	State Agency Finding Number	Program Title
Florida Agency	for Health Care Administration	Florida Department of Correctio	ns
	Children's Health Insurance Program	FS 10-008 Long-term liabilitie	es
FA 10-057	Medicaid Cluster	Florida Department of Education	n
	Medicaid Cluster	FA 10-003 Child Nutrition Clu	
FA 10-059 FA 10-060 FA 10-061 FA 10-062	Children's Health Insurance Program	FA 10-022 Career and Techr Improving Teache Special Educatior Special Educatior Special Educatior Special Educatior	nical Education - Basic Grants to States er Quality State Grants - Preschool Grants, Recovery Act - Cluster - Grants to States, Recovery Act
	Medicaid Cluster Medicaid Cluster	Title I, Part A Clus	
FA 10-066 FA 10-067		FA 10-023 Title I, Part A Clus	
FA 10-068		Special Education	
	Net Receivables, Deferred Revenues	Title I, Part A Clus	n Grants to States, Recovery Act ster
	Net Receivables, Grants and donations	FA 10-025 Title I, Part A Clus	
FS 10-004	Accounts payable, Expenditures, Due from Federal, Grants		- Preschool Grants, Recovery Act
Florida Agency	for Workforce Innovation	Special Education	
FA 10-009 FA 10-010	Unemployment Insurance	FA 10-027 Federal Family Ed	
	WIA Cluster		nical Education - Basic Grants to States
	Employment Service Cluster		vices - Vocational Rehabilitation Grants
	WIA Cluster Child Care Cluster	to States Rehabilitation Ser	vices - Vocational Rehabilitation Grants
		to States, Reco	overy Act
	Accounts payable, Benefit payments, Due from Federal, Grants	to States	vices - Vocational Rehabilitation Grants
-	nent of Children and Family Services	to States, Reco	
FA 10-001 FA 10-002 FA 10-037	SNAP Cluster	FA 10-031 Rehabilitation Ser to States	vices - Vocational Rehabilitation Grants
	Medicaid Cluster Refugee and Entrant Assistance - State Administered	Rehabilitation Ser to States, Reco	vices - Vocational Rehabilitation Grants overy Act
	Programs TANF Cluster	FA 10-034 State Fiscal Stabi	lization Fund Cluster
	Block Grants for Prevention and Treatment of Substance	FA 10-035 Schedule of Expe	
	Abuse Medicaid Cluster	Florida Department of Environm	
	Refugee and Entrant Assistance - State Administered Programs	Fund	ants for Drinking Water State Revolving
	TANF Cluster	FS 10-007 Accounts payable	e, Expenditures
FA 10-041 FA 10-042	TANF Cluster	Florida Department of Financial	Services
FA 10-043		FS 10-003 Advances to and	from other funds
FA 10-048	Refugee and Entrant Assistance - State Administered	FS 10-006 Net assets, depos	sits, interest
EA 10.064	Programs Medicaid Cluster	FS 10-009 Due to/from, trans	
	Block Grants for Community Mental Health Services	FS 10-010 Schedule of Expe	nditures of Federal Awards
FA 10-072	Block Grants for Prevention and Treatment of Substance	Florida Department of Health FA 10-004 Child and Adult C	are Food Dreason
FA 10-073	Abuse		0
FS 10-011	Schedule of Expenditures of Federal Awards	FA 10-039 Public Health Em FA 10-040	ergency Preparedness
Florida Departn	nent of Community Affairs		ant Assistance - State Administered
	Community Development Block Grants/State's Program Community Development Block Grants/State's Program and	Programs FA 10-053 Children's Health	Insurance Program
FA 10-016 FA 10-017 FA 10-018	Non-Entitlement Grants in Hawaii (Recovery Act Funded) Weatherization Assistance for Low-Income Persons	FA 10-054 FA 10-055 Maternal and Chil States Medical Assistand	d Health Services Block Grant to the ce Program
FA 10-019		Special Education	- Grants for Infants and Families with
FA 10-020		Disabilities Special Educatior	- Preschool Grants
FA 10-049	Low-Income Home Energy Assistance		

FA 10-077 Disaster Grants - Public Assistance (Presidentially

Declared Disasters)

-027	Federal Family Education Loans
-028	Career and Technical Education - Basic Grants to States
-029	Rehabilitation Services - Vocational Rehabilitation Grants to States
	Rehabilitation Services - Vocational Rehabilitation Grants to States, Recovery Act
-030	Rehabilitation Services - Vocational Rehabilitation Grants to States
	Rehabilitation Services - Vocational Rehabilitation Grants to States, Recovery Act
-031	Rehabilitation Services - Vocational Rehabilitation Grants to States
	Rehabilitation Services - Vocational Rehabilitation Grants to States, Recovery Act
-034	State Fiscal Stabilization Fund Cluster
-035	Schedule of Expenditures of Federal Awards
partr	nent of Environmental Protection
-015	Capitalization Grants for Drinking Water State Revolving Fund
-007	Accounts payable, Expenditures
partr	nent of Financial Services
-003	Advances to and from other funds
-006	Net assets, deposits, interest
-009	Due to/from, transfers, reserves
-010	Schedule of Expenditures of Federal Awards
partr	nent of Health
-004	Child and Adult Care Food Program
-039 -040	Public Health Emergency Preparedness
-047	Refugee and Entrant Assistance - State Administered Programs
-053 -054	Children's Health Insurance Program
	Maternal and Child Health Services Block Grant to the States
	Medical Assistance Program Special Education - Grants for Infants and Families with

INDEX OF FINDINGS BY STATE AGENCY

State Agency Finding Number

Program Title

Florida Department of Health (continued)

FA 10-056 Children's Health Insurance Program Maternal and Child Health Services Block Grant to the

States Medical Assistance Program

Special Education - Grants for Infants and Families with Disabilities

FA 10-069 National Bioterrorism Hospital Preparedness Program

FA 10-070 HIV Care Formula Grants

Florida Department of Law Enforcement

FA 10-006 Recovery Act - Edward Byrne Memorial Justice Assistance FA 10-007 Grant (JAG) Program/Grants to States and Territories

FA 10-008

Florida Department of Management Services

FS 10-008 Long-term liabilities

Florida Department of Revenue

FA 10-042 TANF Cluster

FA 10-044 Child Support Enforcement FA 10-045 FA 10-046

Florida Department of Transportation

FA 10-013 Highway Planning and Construction

FA 10-014

FA 10-058 Medicaid Cluster

Florida Division of Emergency Management

FA 10-074 Disaster Grants - Public Assistance (Presidentially

FA 10-075 Declared Disasters)

FA 10-076 FA 10-077

FA 10-078

FA 10-079

FA 10-080 Hazard Mitigation Grant

FA 10-081 Emergency Management Performance Grants

FA 10-082 Homeland Security

FA 10-083

State Courts System

FA 10-006 Recovery Act - Edward Byrne Memorial Justice Assistance Grant (JAG) Program/Grants to States and Territories

INDEX OF FEDERAL FINDINGS BY STATE UNIVERSITIES, COLLEGES, AND COMMUNITY COLLEGES

State Universities and	Community Colleges
Finding Number	Program Title

Florida A & M University

FA 10-085 Student Financial Aid Cluster

Florida Atlantic University

FA 10-107 Research and Development Cluster

Florida International University

FA 10-084 Student Financial Aid Cluster FA 10-095

Florida State University

FA 10-108 Research and Development Cluster

University of Central Florida

FA 10-106 Research and Development Cluster

University of Florida

FA 10-033 State Fiscal Stabilization Fund Cluster FA 10-109 Research and Development Cluster FA 10-111

University of South Florida

FA 10-110 Research and Development Cluster FA 10-112

University of West Florida

FA 10-097 Student Financial Aid Cluster

Brevard Community College

FA 10-084 Student Financial Aid Cluster FA 10-094

Broward College

FA 10-084 Student Financial Aid Cluster FA 10-098

College of Central Florida

FA 10-084 Student Financial Aid Cluster

Daytona State College

FA 10-036 Schedule of Expenditures of Federal Awards FA 10-084 Student Financial Aid Cluster FA 10-086 FA 10-099

Edison State College

FA 10-095 Student Financial Aid Cluster

Florida Gateway College

FA 10-084 Student Financial Aid Cluster

Florida Keys Community College

FA 10-084 Student Financial Aid Cluster

State Universities and Community Colleges Finding Number Program Title

Florida State College at Jacksonville

FA 10-100 Student Financial Aid Cluster

Hillsborough Community College

FA 10-084 Student Financial Aid Cluster FA 10-087 FA 10-091 FA 10-101

Northwest Florida State College

FA 10-084 Student Financial Aid Cluster FA 10-088 FA 10-102

Palm Beach State College

FA 10-084 Student Financial Aid Cluster FA 10-103

Pasco-Hernando Community College

FA 10-084 Student Financial Aid Cluster FA 10-092 FA 10-104

Polk State College

FA 10-084 Student Financial Aid Cluster FA 10-105

Santa Fe College

FA 10-084 Student Financial Aid Cluster FA 10-089 FA 10-094 FA 10-096

Seminole State College of Florida

FA 10-084 Student Financial Aid Cluster FA 10-095

St. Johns River Community College

FA 10-084 Student Financial Aid Cluster FA 10-096

St. Petersburg College

FA 10-090 Student Financial Aid Cluster

State College of Florida/Manatee-Sarasota FA 10-096 Student Financial Aid Cluster

Tallahassee Community College

FA 10-093 Student Financial Aid Cluster

Valencia Community College

FA 10-084 Student Financial Aid Cluster

THIS PAGE INTENTIONALLY LEFT BLANK.

INDEX OF FEDERAL FINDINGS BY FEDERAL AGENCY AND COMPLIANCE REQUIREMENT

CFDA Number	Activities Allowed or Unallowed	Allowable Costs/Cost Principles	Cash Management	Eligibility	Matching Level of Effort, Earmarking	Period of Availability of Federal Funds	Reporting	Subrecipient Monitoring	Special Tests and Provisions
United State	s Departmen	t of Agricultur	e		1 1			•	
10.551 10.561	FA 10-001	FA 10-001 FA 10-037		FA 10-037			FA 10-037		FA 10-002 FA 10-037
10.553 10.555 10.556 10.559	FA 10-003	FA 10-003		FA 10-003			FA 10-003		
10.558		FA 10-004		FA 10-004					
United State	s Departmen	t of Housing a	nd Urban Dev	velopment					
14.228	-	FA 10-005		-				FA 10-005	·
14.255		FA 10-005						FA 10-005	
United State	s Departmen	t of Justice	•		·		·		
16.803		FA 10-006					FA 10-007 FA 10-008		
United State	s Departmen	t of Labor							
17.207 17.801 17.804							FA 10-012		
17.225			FA 10-009				FA 10-010		
17.258 17.259 17.260							FA 10-011 FA 10-012		
United State	s Departmen	t of Transport	ation		1				
20.205								FA 10-013 FA 10-014	
National Sci	ence Founda	tion			1 1				
47.050		FA 10-112*							
United State	s Environme	ntal Protection	n Agency		1			- I .	
66.468							FA 10-015		
United State	s Departmen	t of Enerav							
81.042	FA 10-016 FA 10-017	FA 10-017 FA 10-018	FA 10-019					FA 10-020	
United State	s Departmen	t of Education	1						
84.007 84.032 84.033 84.038 84.268 84.375 84.376 84.379		FA 10-084		FA 10-084					
84.007 84.032 84.033 84.063				FA 10-086 FA 10-088					
84.007 84.063				FA 10-087					
84.032			FA 10-085						FA 10-085 FA 10-095 FA 10-096 FA 10-097
84.032 84.063									FA 10-093 FA 10-099 FA 10-101 FA 10-103 FA 10-104
84.032 84.063 84.375									FA 10-100
84.032 84.268									FA 10-094

^RCFDA number includes expenditures of American Recovery and Reinvestment Act (ARRA) funding. * CFDA number is included within the Research and Development Cluster

INDEX OF FEDERAL FINDINGS BY FEDERAL AGENCY AND COMPLIANCE REQUIREMENT

CFDA Number	Activities Allowed or Unallowed	Allowable Costs/Cost Principles	Cash Management	Eligibility	Matching Level of Effort, Earmarking	Period of Availability of Federal Funds	Reporting	Subrecipient Monitoring	Special Tests and Provisions
United States	Department	of Education	(continued)						
84.033 ^R				FA 10-090					
84.063 ^R				FA 10-091					FA 10-092 FA 10-098 FA 10-105
84.063 ^R 84.268 84.375				FA 10-089					
84.063 ^R 84.375									FA 10-102
84.010					FA 10-023				
84.010 84.389 ^R			FA 10-022				FA 10-024	FA 10-025	FA 10-025
84.027 84.173			FA 10-022		FA 10-026		FA 10-024		
84.173		FA 10-055							
84.032							FA 10-027		FA 10-027
84.048		FA 10-028	FA 10-022						
84.126		FA 10-029 FA 10-030					FA 10-031		
84.181		FA 10-055 FA 10-056							
84.367			FA 10-022						
84.390		FA 10-029 FA 10-030					FA 10-031		
84.391 ^R			FA 10-022		FA 10-026		FA 10-024		
84.392 ^R			FA 10-022		FA 10-026		FA 10-024		
84.394 ^R					FA 10-034				
84.394 ^R 84.397 ^R	FA 10-033	FA 10-033	FA 10-022						
United State	s Department	of Health and	d Human Serv	rices					
Various ^R		FA 10-106* FA 10-107* FA 10-108* FA 10-109* FA 10-110* FA 10-111*							
93.866		FA 10-112*							
93.069	FA 10-039	FA 10-039			FA 10-040				
93.558		FA 10-037		FA 10-037			FA 10-037		FA 10-037
93.558 93.714 ^R 93.716 ^R		FA 10-041		FA 10-041				FA 10-038	FA 10-042 FA 10-043
93.563 ^R									FA 10-044 FA 10-045 FA 10-046
93.566	FA 10-047	FA 10-037 FA 10-047 FA 10-048		FA 10-037 FA 10-048			FA 10-037	FA 10-038	FA 10-037
93.568					FA 10-049				
93.575 93.596 93.713 ^R					FA 10-050		FA 10-050		
93.767	FA 10-052 FA 10-053	FA 10-052 FA 10-053 FA 10-054 FA 10-055 FA 10-056	FA 10-063						

^RCFDA number includes expenditures of American Recovery and Reinvestment Act (ARRA) funding. * CFDA number is included within the Research and Development Cluster

INDEX OF FEDERAL FINDINGS BY FEDERAL AGENCY AND COMPLIANCE REQUIREMENT

CFDA Number	Activities Allowed or Unallowed	Allowable Costs/Cost Principles	Cash Management	Eligibility	Matching Level of Effort, Earmarking	Period of Availability of Federal Funds	Reporting	Subrecipient Monitoring	Special Tests and Provisions
United State	s Department	of Health and	l Human Servi	ices (continue	ed)				
93.775 93.776 93.777 93.778 ^R	FA 10-052 FA 10-057 FA 10-058 FA 10-059	FA 10-052 FA 10-058 FA 10-059 FA 10-060 FA 10-061	FA 10-062 FA 10-063	FA 10-064			FA 10-059 FA 10-065 FA 10-066	FA 10-038	FA 10-067 FA 10-068
93.778 ^R		FA 10-037 FA 10-055 FA 10-056		FA 10-037			FA 10-037		FA 10-037
93.889	FA 10-069	FA 10-069							
93.917			1	FA 10-070	1	1			
93.958					FA 10-071				
93.959					FA 10-072			FA 10-038	FA 10-073
93.994		FA 10-055 FA 10-056							
United State	es Departmen	t of Homeland	l Security						
97.004 97.067		FA 10-082			FA 10-083				FA 10-083
97.036	FA 10-074 FA 10-075	FA 10-074 FA 10-075 FA 10-076	FA 10-077			FA 10-075	FA 10-075 FA 10-078	FA 10-075 FA 10-076	FA 10-079
97.039		FA 10-080							
97.042		FA 10-081							

^RCFDA number includes expenditures of American Recovery and Reinvestment Act (ARRA) funding. * CFDA number is included within the Research and Development Cluster