

Key Largo Wastewater Treatment District

COMPREHENSIVE ANNUAL FINANCIAL REPORT SEPTEMBER 30, 2018

Key Largo Wastewater Treatment District Comprehensive Annual Financial Report For the Fiscal Year ended September 30, 2018

Table of Contents

I.	INTRODUCTORY SECTION	
	Letter of Transmittal Organization Chart List of Principal Officials	ii
II.	FINANCIAL SECTION	
	Independent Auditor's Report	
	Basic Financial Statements: Statement of Net Position Statement of Revenues, Expenses and Changes in Net Position. Statement of Cash Flows Notes to Financial Statements	9 10
	Required Supplementary Information: Schedule of Changes in Net OPEB Liability and Related Ratios	20
	Supplementary Information (Other Schedule): Schedule of Revenues and Expenses (Budgetary Basis) – Budget and Actual	21
III.	STATISTICAL SECTION	
	Net Position by Component Change in Net Position Revenues by Source Expenses by Function Monthly Rate Structure System Development Charge Structure Ratio of Outstanding Debt Demographic and Economic Statistics District Employees by Function Operating Indicators Miscellaneous Statistical Information	23 24 25 26 27 28
IV.	OTHER REPORTS (COMPLIANCE SECTION)	
	Independent Auditor's Report on Internal Control over Financial Reporting and on Compliance at Other Matters Based on an Audit of Financial Statements Performed in Accordance With Government Auditing Standards	31-32 .33-34 35
	Notes to Schedule of Expenditures of Federal Awards	36
	Schedule of Findings and Questioned Costs	37

Key Largo Wastewater Treatment District Comprehensive Annual Financial Report For the Fiscal Year ended September 30, 2018

Table of Contents (Continued)

IV.	OTHER	REPORTS	(COMPLIANCE	SECTION)	(Continued)
-----	-------	---------	-------------	----------	-------------

with the Requirements of Section 218.415, Florida	Independent Auditor's Report on Complianc
Auditor General of the State of Florida	Statutes, Required by Rule 10.556(10) of the
e Auditor General for the State of Florida39-40	Management Letter Pursuant to the Rules of

Key Largo Wastewater Treatment District

103355 Overseas Highway Key Largo, FL 33037 Phone: (305) 451-4019 Fax: (305) 453-5807 www.klwtd.com



April 5, 2019

Honorable Chairman, Members of the Board of Commissioners, and Citizens of Key Largo

The comprehensive annual financial report of the Key Largo Wastewater Treatment District, Florida for the fiscal year ended September 30, 2018, is submitted herewith pursuant to Florida Statute Chapter 218.39 and Chapter 189.436(3) governing audit requirements for special districts.

This report consists of management's representations concerning the finances of the Key Largo Wastewater Treatment District. Consequently, management assumes full responsibility for the completeness and reliability of all of the information presented in this report. To provide a reasonable basis for making these representations, management of the Key Largo Wastewater Treatment District has established a comprehensive internal control framework that is designed both to protect the District's assets from loss, theft, or misuse and to compile sufficient reliable information for the preparation of the Key Largo Wastewater Treatment District's financial statements in conformity with Generally Accepted Accounting Principles (GAAP). Because the cost of internal controls should not outweigh their benefits, the Key Largo Wastewater Treatment District's comprehensive framework of internal controls has been designed to provide reasonable rather than absolute assurance that the financial statements will be free from material misstatement. As management, we assert that, to the best of our knowledge and belief, this financial report is complete and reliable in all material respects.

The Key Largo Wastewater Treatment District's financial statements have been audited by Grau & Associates, a firm of licensed certified public accountants. The goal of the independent audit was to provide reasonable assurance that the financial statements of the Key Largo Wastewater Treatment District for the fiscal year ended September 30, 2018, are free of material misstatement. The independent audit involved examining, on a test basis, evidence supporting the amounts and disclosures in the financial statements; assessing the accounting principles used and significant estimates made by management; and evaluating the overall financial statement presentation. The independent auditor concluded, based upon the audit, that there was a reasonable basis for rendering an unqualified opinion that the Key Largo Wastewater Treatment District's financial statements for the fiscal year ended September 30, 2018, are fairly presented in conformity with GAAP. The independent auditor's report is presented as the first component of the financial section of this report.

In addition to meeting the requirements set forth above, the independent audit was also designed to meet the requirements of Chapter 10.550, Rules of the Auditor General. These standards require the independent auditor to report not only on the fair presentation of the basic financial statements, but also on the audited government's internal controls and compliance with legal requirements, with special emphasis on internal controls and legal requirements involving the administration of federal and state awards. The report is presented in the compliance section of this report.

In accordance with Governmental Accounting Standards Board Statement No. 34, Basic Financial Statements and Management's Discussion and Analysis for State and Local Governments, GAAP requires that management provide a narrative introduction, overview, and analysis to accompany the basic financial statements in the form of Management's Discussion and Analysis (MD&A). This letter of transmittal is designed to complement MD&A and should be read in conjunction with it. The Key Largo Wastewater Treatment District's MD&A can be found immediately following the independent auditor's report on the basic financial statements.

MISSION STATEMENT "The Mission of the Key Largo Wastewater Treatment District is to preserve and protect the delicate ecosystem of the Florida Keys while providing exceptional customer service."

The financial and accounting structure of the District consists of a single enterprise fund. The District is an Independent Special District authorized by Chapter 2002-337, Florida Statutes, enacted May 23, 2002. The principal function of the District is to provide for the design, construction and operation of wastewater treatment facilities to serve the island of Key Largo, an unincorporated portion of Monroe County, Florida. The District complies with the operating and reporting requirements of Chapter 189, Florida Statutes as applicable to Special Districts.

The District develops an annual budget to provide for the operations and capital programs of the District. A draft budget is developed by management and presented to the Board of Commissioners for review, revision and ultimate approval. The budget is adopted by the Board of Commissioners, by resolution, for the upcoming fiscal year of October 1st through September 30th.

The District's mission is part of larger state and national initiatives to save the Everglades and Florida Bay ecosystems for the benefit of future generations. In Key Largo, and typically all the Florida Keys except Key West, the disposal of domestic sewage has been historically handled by septic tanks and cesspits. Many commercial operations utilized small package sewage treatment plants. Florida statute 99-395 mandated the district establish goals which included the introduction of advanced wastewater treatment (AWT) and disposal infrastructure to serve all residents and commercial operations of Key Largo by July, 2010. This was later amended by the legislature in 2010 and the deadline for Advanced Wastewater Treatment standards required by the Statue 99-395 was extended to 2016.

Over 13,000 individual parcels of land exist on Key Largo. The District designed, engineered and constructed a main transmission line and associated collection systems to provide vacuum based collection services to the District's entire service area excluding properties where it was cost prohibitive to do so. This project was completed and placed into service during fiscal year 2011, which was 4 years earlier than the extended deadline. The completion of this project concluded the construction of the District's basic wastewater infrastructure throughout its entire service area, however, those unique properties that were unable to be provided with vacuum based collection services were given the option of joining the District's grinder pump project that started in fiscal year 2012, and was completed before the 2016 deadline.

From FY2015 to FY2016, the District also upgraded the plant capacity from a 2.3 million gallon per day (mgd) advanced wastewater treatment plant to 3.45mgd to provide treatment services to the Village of Islamorada service area.

During FY2018 the District started a capital upgrades project, which includes upgrading the headworks bypass piping, SBR bridge and process water pumping station at the wastewater treatment plant. The District also commenced work on a solar photovoltaic array project, which will provide solar power to operations building and disinfection basins at the wastewater treatment plant.

The District continues to improve the Key Largo system to increase efficiency, harden assets, protect against hurricanes and other catastrophic events, and to lessen any negative environmental impact.

In FY2019 the District will install solar panels over the disinfection basin to reduce chemical costs and produce clean energy, as well as installation of additional solar arrays at the plant, pump stations and Administration building. Installation of clean-agent fire suppression to protect major electrical panels at the wastewater treatment plant and vacuum pump stations will commence in FY2019.

The preparation of this comprehensive annual financial report for the Key Largo Wastewater Treatment District was made possible by the dedicated efforts of all members of the District's staff. Each staff member has our sincere appreciation for the contributions made to this report.

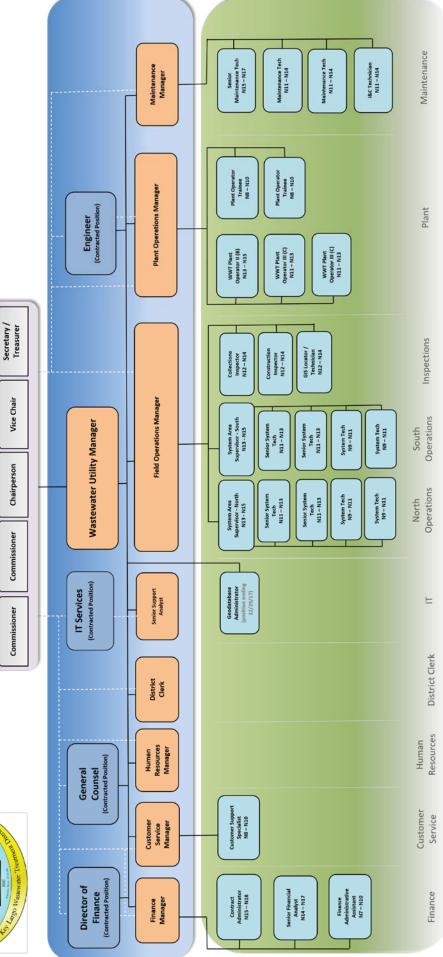
In closing, without the leadership and vision of the Board of Commissioners, preparation of this report would not have been possible.

Peter Rosasco, CPA General Manager & Finance Director



Key Largo Wastewater Treatment District FY18 Organizational Chart

Board of Commissioners



Peach = 9 Salaried Exempt positions
Dark Blue = 4 Contracted positions
Light Blue = 27 Hourly Non-Exempt positions
= Communication Chain
= Supervisory Chain

FY17 TOTAL FTE = 41 FY18 TOTAL FTE = 36

Revised 8/29/17

Key Largo Wastewater Treatment District List of Principal Officials

Board of Commissioners

FY2018

David Asdourian, Chairman

Andrew Tobin, Vice Chairman

Steve Gibbs, Commissioner

Robert Majeska, Commissioner

Sue Heim, Secretary/Treasurer

District Management

Peter Rosasco, CPA, General Manager and Finance Director

Connie Fazio, Finance Manager

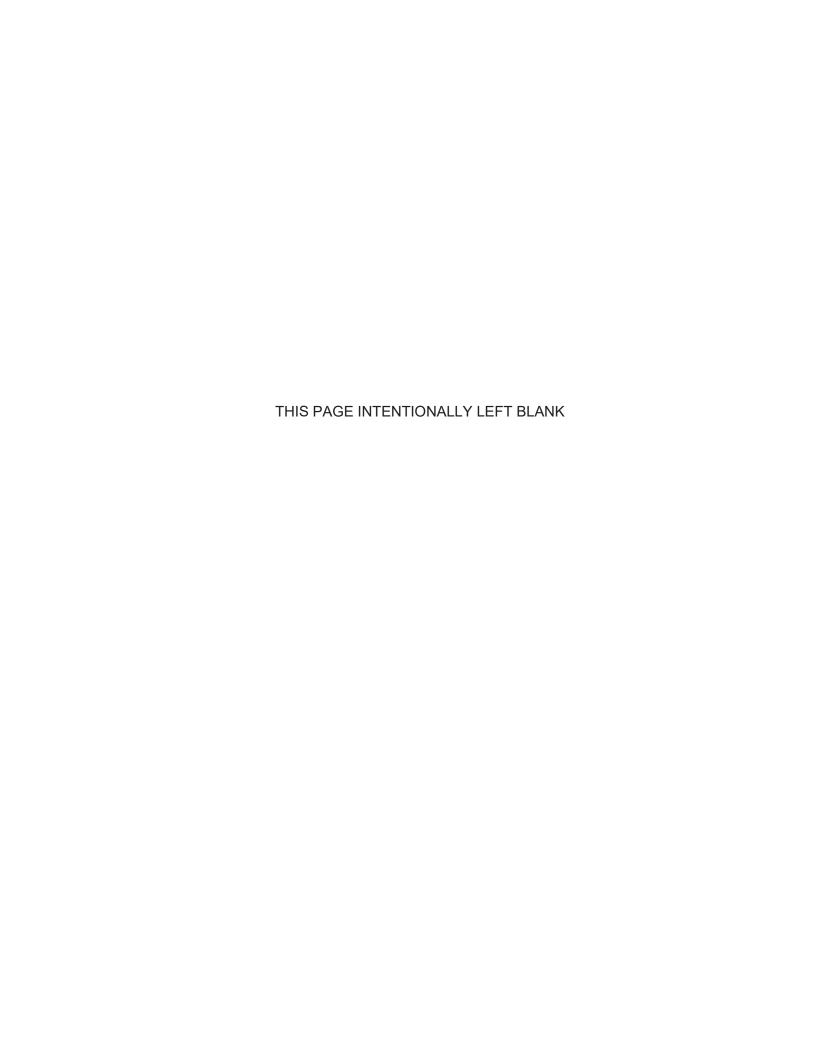
Diane Bockelman, Clerk to the Board

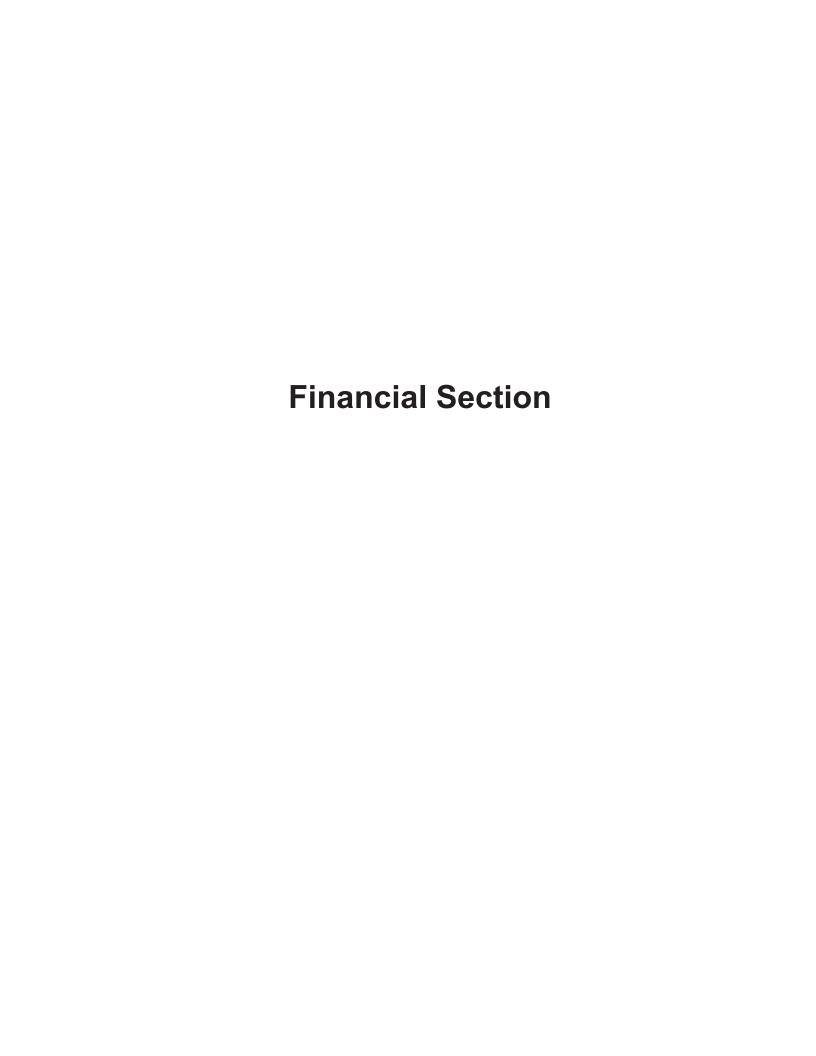
District Counsel

Nicholas Mulick

District Engineer

The Weiler Engineering Corp. R. Jeff Weiler P.E., President Edward R. Castle, Project Manager







951 Yamato Road • Suite 280 Boca Raton, Florida 33431 (561) 994-9299 • (800) 299-4728 Fax (561) 994-5823 www.graucpa.com

INDEPENDENT AUDITOR'S REPORT

Board of Directors
Key Largo Wastewater Treatment District
Key Largo, Florida

Report on the Financial Statements

We have audited the accompanying basic financial statements of Key Largo Wastewater Treatment District, Key Largo, Florida ("District") as of and for the fiscal year ended September 30, 2018, and the related notes to the financial statements, which collectively comprise the District's basic financial statements as listed in the table of contents.

Management's Responsibility for the Financial Statements

Management is responsible for the preparation and fair presentation of these financial statements in accordance with accounting principles generally accepted in the United States of America; this includes the design, implementation, and maintenance of internal control relevant to the preparation and fair presentation of financial statements that are free from material misstatement, whether due to fraud or error.

Auditor's Responsibility

Our responsibility is to express opinions on these financial statements based on our audit. We conducted our audit in accordance with auditing standards generally accepted in the United States of America and the standards applicable to financial audits contained in *Government Auditing Standards*, issued by the Comptroller General of the United States. Those standards require that we plan and perform the audit to obtain reasonable assurance about whether the financial statements are free from material misstatement.

An audit involves performing procedures to obtain audit evidence about the amounts and disclosures in the financial statements. The procedures selected depend on the auditor's judgment, including the assessment of the risks of material misstatement of the financial statements, whether due to fraud or error. In making those risk assessments, the auditor considers internal control relevant to the entity's preparation and fair presentation of the financial statements in order to design audit procedures that are appropriate in the circumstances, but not for the purpose of expressing an opinion on the effectiveness of the entity's internal control. Accordingly, we express no such opinion. An audit also includes evaluating the appropriateness of accounting policies used and the reasonableness of significant accounting estimates made by management, as well as evaluating the overall presentation of the financial statements.

We believe that the audit evidence we have obtained is sufficient and appropriate to provide a basis for our audit opinions.

Opinions

In our opinion, the financial statements referred to above present fairly, in all material respects, the respective financial position of the District as of September 30, 2018, and the respective changes in financial position, and, where applicable, cash flows thereof for the fiscal year then ended in accordance with accounting principles generally accepted in the United States of America.

Other Matters

Required Supplementary Information

Accounting principles generally accepted in the United States of America require that the management's discussion and analysis and other required supplementary information be presented to supplement the basic financial statements. Such information, although not a part of the basic financial statements, is required by the Governmental Accounting Standards Board, who considers it to be an essential part of financial reporting for placing the basic financial statements in an appropriate operational, economic, or historical context. We have applied certain limited procedures to the required supplementary information in accordance with auditing standards generally accepted in the United States of America, which consisted of inquiries of management about the methods of preparing the information and comparing the information for consistency with management's responses to our inquiries, the basic financial statements, and other knowledge we obtained during our audit of the basic financial statements. We do not express an opinion or provide any assurance on the information because the limited procedures do not provide us with sufficient evidence to express an opinion or provide any assurance.

Other Information

Our audit was conducted for the purpose of forming opinions on the financial statements that collectively comprise the District's financial statements as a whole. The introductory section, statistical section, and budgetary information are presented for purposes of additional analysis and are not a required part of the basic financial statements. The introductory, statistical sections and budgetary information have not been subjected to the auditing procedures applied in the audit of the basic financial statements and, accordingly, we do not express an opinion or provide any assurance on it.

Other Reporting Required by Government Auditing Standards

In accordance with *Government Auditing Standards*, we have also issued our report dated April 5, 2019, on our consideration of the District's internal control over financial reporting and on our tests of its compliance with certain provisions of laws, regulations, contracts, grant agreements and other matters. The purpose of that report is to describe the scope of our testing of internal control over financial reporting and compliance and the results of that testing, and not to provide an opinion on the effectiveness of the District's internal control over financial reporting or on compliance. That report is an integral part of an audit performed in accordance with *Government Auditing Standards* in considering the District's internal control over financial reporting and compliance.

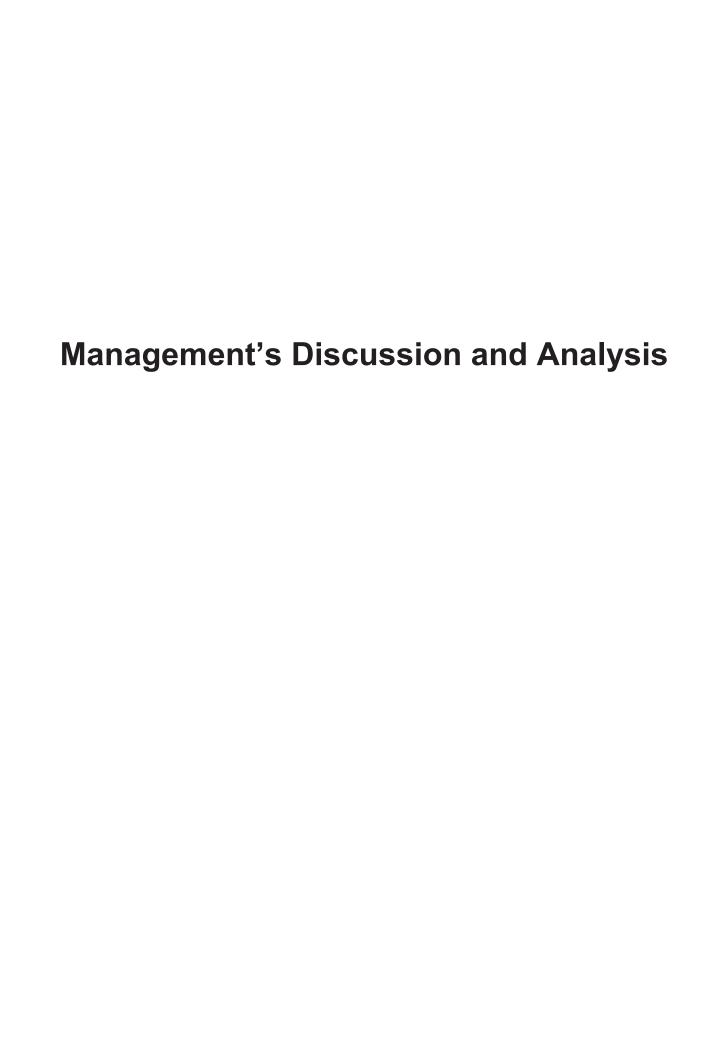
Report on Other Legal and Regulatory Requirements

We have also issued our report dated April 5, 2019, on our consideration of the District's compliance with the requirements of Section 218.415, Florida Statutes, as required by Rule 10.556(10) of the Auditor General of the State of Florida. The purpose of that report is to provide an opinion based on our examination conducted in accordance with attestation standards established by the American Institute of Certified Public Accountants.

April 5, 2019

By war & association





KEY LARGO WASTEWATER TREATMENT DISTRICT MANAGEMENT'S DISCUSSION AND ANALYSIS

On behalf of the Key Largo Wastewater Treatment District, Key Largo, Florida (District), management presents this narrative overview and analysis of financial activities of the District to readers of the District's financial statements for the fiscal year ended September 30, 2018. We are including this discussion and analysis in order to provide the reader with a better understanding of the District's overall financial position. This narrative should be considered in conjunction with the additional information contained in the introductory transmittal letter and the District's financial statements which follow in this section.

Overview of Operations

The District was formed as a special district with the election of inaugural commissioners on November 5, 2002, as provided in Chapter 2002-337, Florida Statutes. The District's mission includes the introduction and operation of advanced wastewater treatment and disposal infrastructure to serve all residents and commercial operations on the unincorporated island of Key Largo.

From FY2003 through FY2011, The District focused on its role as a new public utility and constructing a single regional treatment facility and vacuum collection system to the KLWTD service area. Originally, the wastewater treatment plant's capacity was 0.183mgd (million gallons per day) and was increased to 2.3mgd in FY2011 to ultimately serve the area with a single regional treatment facility. Installation of the transmission main and vacuum collection systems took place in all service areas.

The District created a policy of levying special assessments on all parcels to be benefited by the construction. The assessments on the benefiting property owners were intended to recover a portion of the cost of the improvements. Each parcel owner had the choice to pay the assessment in full or as a non-ad valorem tax over a 20 year period.

In FY2012 the District entered into an interlocal agreement with the Islamorada Village of Islands to treat its wastewater and sell treatment plant capacity space of 1.104 million gallons of average daily flow. In FY2014 the District began receiving flows from Islamorada for treatment.

From FY2015 through FY2016, the treatment plant capacity was upgraded to 3.45mgd to accommodate the additional flows from Islamorada. The system consistently meets Advanced Wastewater Treatment Standards (AWT).

A grinder pump project commenced during FY2012 and was substantially completed in FY2016. The grinder pump project provides centralized sewer service to properties where it was cost prohibitive to provide a vacuum based collection system.

A chemical feed system upgrade project and the blower upgrade project were completed in FY2017.

During FY2018, the District began a capital upgrades project that included a process water system project, a headworks bypass piping project, a bridge to SBR #3 and filter booster pump upgrade. In addition, a solar arrays project commenced in FY2018, which included solar panels over the disinfection basin and on the roof of the operations building. The solar panel project will decrease the District's electricity and chemical expenses, while utilizing sustainable energy.

The District's Single Enterprise Fund

The District uses proprietary fund accounting to record and report its results of operation as a single enterprise fund. This method of accounting is used when an entity charges customers for the services it provides.

Basic Financial Statements

The basic financial statements are designed to provide readers with a broad overview of the District's finances, in a manner similar to a private-sector business.

The *statement of net position* presents information on all the District's assets and liabilities, with the difference between the two reported as net position. Over time, increases or decreases in net position may serve as a useful indicator of whether the financial position of the District is improving or deteriorating.

The statement of revenues, expenses and changes in net position presents information showing how the District's net position changed during the most recent fiscal year. All changes in net position are reported as soon as the underlying event giving rise to the change occurs, regardless of the timing of related cash flows. Thus, revenues and expenses are reported in this statement for some items that will result in cash flows in future fiscal periods (e.g., earned but unused vacation leave).

District's Net Position

Total assets of the District at September 30, 2018, were \$180,573,478 and total liabilities amounted to \$61,232,861. Total net position of the District was \$119,310,272. For the prior year, total assets of the District at September 30, 2017, were \$185,296,136 and total liabilities amounted to \$69,874,813 and total net position of the District was \$115,421,323.

Total current assets of \$17,554,233 at September 30, 2018 consisted of \$1,034,061 in amounts due to the District from other government agencies and unrestricted cash and cash equivalents of \$11,552,632. Restricted current assets included cash and cash equivalents of \$4,939,225, restricted for debt service and reserves for future repairs and replacements. For the prior year, total current assets of \$14,415,939 at September 30, 2017 consisted of \$1,158,375 in amounts due to the District from other government agencies. The District had unrestricted cash and cash equivalents of \$9,312,730 and restricted cash and cash equivalents of \$3,871,968. These funds were restricted for debt service and reserves for future repairs and replacements.

Total noncurrent assets at September 30, 2018 of \$163,019,245 consisted essentially of \$12,935,238 in amounts due from other governments, \$58,295 in prepaid expense and other assets, \$25,326,249 in assessments levied but not received, \$124,699,463 in land, equipment, and infrastructure net of accumulated depreciation owned by the District. In the prior year, total noncurrent assets at September 30, 2017 of \$170,880,197 consisted essentially of \$59,095 in prepaid expenses and other assets, \$28,507,957 in assessments levied but not received, and \$128,695,777 in land, equipment, construction in progress, and infrastructure net of accumulated depreciation owned by the District.

District's Net Position (Continued)

Total liabilities at September 30, 2018 of \$61,232,861 included \$306,385 due to vendors for goods and services rendered, \$14,939 due to construction contractors for contracts and retainage payable, \$216,899 in accrued interest expense, \$30,767,510 in loans payable, of which \$4,472,844 is due next year, and \$25,328,222 for assessments levied but not yet received. In the prior year, liabilities at September 30, 2017 of \$69,874,813 included \$406,002 due to vendors for goods and services rendered, \$8,203 due to construction contractors for retainage payable, \$223,831 in accrued interest expense, \$40,578,452 in loans payable, and \$28,512,625 for assessments levied but not yet received.

Key components of the District's net position are reflected in the following table:

Key Components of Net Position

	September 30,				
		2018	2017 (Restated		
Current and other assets	\$	55,874,015	\$	56,600,359	
Capital assets, net of depreciation		124,699,463		128,695,777	
Total assets		180,573,478		185,296,136	
Current liabilities		5,011,067		4,994,386	
Long-term liabilities		56,221,794		64,880,427	
Total liabilities		61,232,861		69,874,813	
Deferred inflows of resources		30,345		-	
Net position					
Net investment in capital assets		89,444,170		88,109,122	
Restricted		4,722,326		3,648,137	
Unrestricted		25,143,776		23,664,064	
Total net position	\$	119,310,272	\$	115,421,323	

District Revenues, Expenses, and Changes in Net Position

The District's net position increased by \$3,888,949 during the current fiscal year; from \$115,421,323 on September 30, 2017 to \$119,310,272 on September 30, 2018. Total revenues for the period were \$15,576,166 and total expenses for the period were \$11,687,217. For the prior year, total revenues for the period were \$15,782,019 and total expenses for the period were \$12,133,007.

During the current fiscal year, operating revenues consisted of \$9,905,815 in charges to customers for services and related fees. The District received \$4,086,967 in assessments, \$360,234 in interest income and \$1,206,791 in grant income. For FY2017, operating revenue consisted of \$9,556,501 in charges to customers for services and related fees. Non-operating revenues consisted of \$1,190,014 in intergovernmental income, of which \$980,990 is from the interlocal agreement with Monroe County for the Mayfield funding swap, \$4,201,378 in assessments, \$334,835 in interest income, and \$498,000 in grant income.

District Revenues, Expenses, and Changes in Net Position (Continued)

Key elements of the change in net position are reflected in the following table:

Change in Net Position

Fiscal Year Ended September 30,

		2018	201	17 (Restated)
Operating activities:				
Charges for services	\$	9,905,815	\$	9,556,501
Cost of sales		(3,758,317)		(3,858,023)
Administration		(1,765,981)		(2,135,299)
Other		(441,702)		(354,727)
Depreciation		(4,652,670)		(4,623,560)
Net operating (loss)		(712,855)		(1,415,108)
Nonoperating activities:				
Grant revenue		1,206,791		498,000
Assessments		4,086,967		4,201,378
Interest income		360,234		334,835
Intergovernmental income		-		1,190,014
Gain (loss) on sale of assets		16,359		1,291
Interest expense		(1,068,547)		(1,161,398)
Net nonoperating activities		4,601,804		5,064,120
Change in net position		3,888,949		3,649,012
Net position, beginning, as restated		115,421,323		111,772,311
Net position, ending	\$	119,310,272	\$	115,421,323

Capital Assets and Project Plan

The District adopted a master facilities plan in March, 2006 to construct wastewater collection transmission and treatment facilities to serve the entire island of Key Largo. The wastewater transmission and treatment facilities project was substantially completed and in service at the end of FY2011.

The grinder pump project consisted of the connection of approximately 165 properties where it was cost prohibitive to provide vacuum based collection services. These properties require a grinder pump based collection system. Work on the grinder pump project commenced during fiscal year 2012 and was substantially complete and in service at during fiscal year 2016. The District also completed work on the treatment plant expansion project to increase the treatment plant capacity from a 2.3 mgd capacity to 3.45 mgd. The plant expansion project was necessary to accommodate the wastewater flows that the District receives from the Village of Islamorada. Chemical feed system upgrades and blower upgrade projects were substantially completed and placed into service during FY2017. During FY2018, the District began a process water system project, a headworks bypass piping project and other various small projects.

At September 30, 2018 the District had \$158,156,410 invested in land, infrastructure, equipment, and construction in progress. Depreciation of \$33,456,947 has been taken, which resulted in a net book value of \$124,699,463. More detailed information about the District's capital assets is presented in the notes to the financial statements.

Capital Debt

The District's capital debt decreased by \$5,338,098 during the current fiscal year, due to an advanced debt payment of \$1,000,000 to the BB&T revenue bonds and the regularly scheduled annual debt service payments. More detailed information about the District's capital debt is presented in the notes to the financial statements.

Economic Factors and Next Year's Budget

The unemployment rate for Monroe Country was 2.6% at December 2018, the lowest in the State, which is a decrease from a rate of 3.4% in December 2017. The rate compares favorably to the state's average unemployment rate of 3.3%.

Assessed property values in the District's service area increased in 2018; however, the District has no taxing authority, and no District revenue is derived from or dependent upon ad-valorem taxation. Therefore, this increase in property value should have no significant effect on the current or future financial performance.

During FY2019, the District is planning on continuing a process water system project, a headworks bypass piping project, solar arrays and fire suppression projects.

Contacting the District's Financial Management

This financial report is designed to provide our citizens, landowners, taxpayers, customers, and creditors with a general overview of the District's finances and to demonstrate the District's accountability for the financial resources it manages and the stewardship of the facilities it maintains. If you have questions about this report or need additional financial information, contact the Key Largo Wastewater Treatment District's Finance Department at 103355 Overseas Highway, Key Largo, Florida, 33037.

Basic Financial Statements

KEY LARGO WASTEWATER TREATMENT DISTRICT STATEMENT OF NET POSITION SEPTEMBER 30, 2018

ASSETS	
Current assets:	
Unrestricted:	
Cash and cash equivalents	\$ 11,552,632
Accounts receivable	5,000
Due from other governments	1,034,061
Prepaid expenses	23,315
Total unrestricted current assets	12,615,008
Restricted:	
Cash and cash equivalents	4,939,225
Total restricted current assets	4,939,225
Total current assets	17,554,233
Noncurrent assets:	
Due from other governments	12,935,238
Prepaid and other assets	58,295
Assessments receivable	25,326,249
Capital assets:	
Land	2,012,494
Construction in progress	304,286
Depreciable assets	155,839,630
Less accumulated depreciation	(33,456,947)
Total capital assets, net	124,699,463
Total noncurrent assets	163,019,245
Total assets	180,573,478
LIABILITIES Current liabilities: Accounts payable and accrued expenses	306,385
Payable from restricted assets:	
Accrued bond interest payable	216,899
Contracts and retainage payable	14,939
Current portion of long term debt	4,472,844
Total current liabilities	5,011,067
Noncurrent liabilities:	
Unearned revenue	25,328,222
Loans payable	30,767,510
Compensated absences	57,154
Other post employment benefits	68,908
Total noncurrent liabilities	56,221,794
Total liabilities	61,232,861
DEFERRED INFLOWS OF RESOURCES	
Other post employment benefits	30,345
Total deferred inflows of reources	30,345
NET POCITION	
NET POSITION	00 444 4=0
Net investment in capital assets	89,444,170
Restricted for debt service	878,681
Restricted for other	3,843,645
Unrestricted	25,143,776
Total net position	\$ 119,310,272

See accompanying notes to financial statements

KEY LARGO WASTEWATER TREATMENT DISTRICT STATEMENT OF REVENUES, EXPENSES, AND CHANGES IN NET POSITION FOR THE FISCAL YEAR ENDED SEPTEMBER 30, 2018

\$ 8,721,745
1,184,070
9,905,815
3,758,317
1,765,981
441,702
 4,652,670
 10,618,670
 (712,855)
1,206,791
4,086,967
360,234
16,359
 (1,068,547)
 4,601,804
3,888,949
445 404 000
 115,421,323
\$ 119,310,272

KEY LARGO WASTEWATER TREATMENT DISTRICT STATEMENT OF CASH FLOWS FOR THE FISCAL YEAR ENDED SEPTEMBER 30, 2018

Receipts from customers and users \$10,032,017 Payments to employees (2,185,947) Payments to suppliers (3,794,066) Net cash provided (used) by operating activities 4,052,004 Cash flows from capital and related financing activities: Grants and other intergovernmental 1,206,791 Assessments 4,084,272 Other income 682,130 Payments on bank loans (2,294,479) Payments and fees on loan from other government (3,043,619) Interest payments (1,075,479) Acquisition and construction of capital assets (664,695) Net cash provided (used) by capital and related financing activities (1,105,079) Cash flows from investing activities:
Payments to suppliers Net cash provided (used) by operating activities Cash flows from capital and related financing activities: Grants and other intergovernmental Assessments Other income 682,130 Payments on bank loans Payments and fees on loan from other government Interest payments Acquisition and construction of capital assets Net cash provided (used) by capital and related financing activities (3,794,066) 4,052,004 1,206,791 4,084,272 682,130 (2,294,479) (3,043,619) (1,075,479) Acquisition and construction of capital assets (664,695) Net cash provided (used) by capital and related financing activities (1,105,079)
Net cash provided (used) by operating activities Cash flows from capital and related financing activities: Grants and other intergovernmental 1,206,791 Assessments 4,084,272 Other income 682,130 Payments on bank loans (2,294,479) Payments and fees on loan from other government (3,043,619) Interest payments (1,075,479) Acquisition and construction of capital assets (664,695) Net cash provided (used) by capital and related financing activities (1,105,079)
Cash flows from capital and related financing activities: Grants and other intergovernmental 1,206,791 Assessments 4,084,272 Other income 682,130 Payments on bank loans (2,294,479) Payments and fees on loan from other government (3,043,619) Interest payments (1,075,479) Acquisition and construction of capital assets (664,695) Net cash provided (used) by capital and related financing activities (1,105,079)
Grants and other intergovernmental 1,206,791 Assessments 4,084,272 Other income 682,130 Payments on bank loans (2,294,479) Payments and fees on loan from other government (3,043,619) Interest payments (1,075,479) Acquisition and construction of capital assets (664,695) Net cash provided (used) by capital and related financing activities (1,105,079)
Grants and other intergovernmental 1,206,791 Assessments 4,084,272 Other income 682,130 Payments on bank loans (2,294,479) Payments and fees on loan from other government (3,043,619) Interest payments (1,075,479) Acquisition and construction of capital assets (664,695) Net cash provided (used) by capital and related financing activities (1,105,079)
Assessments 4,084,272 Other income 682,130 Payments on bank loans (2,294,479) Payments and fees on loan from other government (3,043,619) Interest payments (1,075,479) Acquisition and construction of capital assets (664,695) Net cash provided (used) by capital and related financing activities (1,105,079)
Other income 682,130 Payments on bank loans (2,294,479) Payments and fees on loan from other government (3,043,619) Interest payments (1,075,479) Acquisition and construction of capital assets (664,695) Net cash provided (used) by capital and related financing activities (1,105,079)
Payments on bank loans (2,294,479) Payments and fees on loan from other government (3,043,619) Interest payments (1,075,479) Acquisition and construction of capital assets (664,695) Net cash provided (used) by capital and related financing activities (1,105,079)
Payments and fees on loan from other government (3,043,619) Interest payments (1,075,479) Acquisition and construction of capital assets (664,695) Net cash provided (used) by capital and related financing activities (1,105,079)
Interest payments (1,075,479) Acquisition and construction of capital assets (664,695) Net cash provided (used) by capital and related financing activities (1,105,079)
Acquisition and construction of capital assets (664,695) Net cash provided (used) by capital and related financing activities (1,105,079)
Net cash provided (used) by capital and related financing activities (1,105,079)
Cash flows from investing activities:
Cash flows from investing activities:
Investment earnings 360,234
Net cash provided (used) by investing activities 360,234
Net increase (decrease) in cash and cash equivalents 3,307,159
·
Cash and cash equivalents (including restricted), October 1 13,184,698
Cash and cash equivalents (including restricted), September 30 \$\frac{16,491,857}{}\$
Reconciliation of operating (loss) to net cash
provided (used) by operating activities:
Operating (loss) \$ (712,855)
Adjustments to reconcile operating (loss)
to net cash provided (used) by operating activities:
Depreciation expense 4,652,670
(Increase)/Decrease in accounts receivable 1,528
(Increase)/Decrease in due from other governments 124,674
(Increase)/Decrease in inventory 25,436
(Increase)/Decrease in prepaid 18,027
Increase/(Decrease) in accounts payable (99,617)
Increase/(Decrease) in other post employment benefits 11,821
Increase/(Decrease) in compensated absences payable 30,320
Total adjustments 4,764,859
Net cash provided (used) by operating activities \$ 4,052,004

KEY LARGO WASTEWATER TREATMENT DISTRICT NOTES TO FINANCIAL STATEMENTS

NOTE 1 - REPORTING ENTITY

The Key Largo Wastewater Treatment District, Key Largo, Florida ("District") is an autonomous independent Special District and political body formed in 2002 by the Legislature of the State of Florida by House Bill 471, enacted as Chapter 2002-37, Laws of Florida, for the purpose of carrying out the planning, acquisition, development, operation, and management of a wastewater management system within the District's boundaries in Key Largo, Monroe County, Florida. This responsibility was transferred from the Florida Keys Aqueduct Authority ("FKAA") to the District pursuant to an Interlocal Agreement dated February 26, 2003 between the District, Monroe County, and FKAA. The District is governed by a five member Board of Directors which are elected in a nonpartisan election.

The financial statements were prepared in accordance with Governmental Accounting Standards Board ("GASB") Statements. Under the provisions of those standards, the financial reporting entity consists of the primary government, organizations for which the District is considered to be financially accountable and other organizations for which the nature and significance of their relationship with the District are such that, if excluded, the financial statements of the District would be considered incomplete or misleading. There are no entities considered to be component units of the District; therefore, the financial statements include only the operations of the District.

NOTE 2 – SUMMARY OF SIGNIFICANT ACCOUNTING POLICIES

The District operates as a proprietary fund type, specifically an enterprise fund. The District's financial statements are presented on the full accrual basis of accounting and conform to accounting principles generally accepted in the United States of America. The focus of a proprietary fund is the measurement of economic resources. Under this method revenues are recorded when earned and expenses are recorded when the liability is incurred, and all assets and liabilities associated with the entity are included on the balance sheet. The generally accepted accounting principles applicable to proprietary funds are similar to those applicable in the private sector.

Proprietary funds distinguish operating revenue and expenses from nonoperating items. Operating revenues and expenses generally result from providing services in connection with the fund's principal ongoing operations. The operating revenues of the District are charges to customers for sales and services. Operating expenses include the cost of sales and services, administrative expenses, and depreciation on capital assets. All revenue and expenses not meeting this definition are reported as nonoperating revenues and expenses.

New Accounting Standard Adopted

During fiscal year 2018, the District adopted one new accounting standard as follows:

GASB Statement No. 75 - Accounting and Financial Reporting for Postemployment Benefits Other Than Pensions

This Statement establishes new accounting and financial reporting requirements for governments whose employees are provided with OPEB, as well as for certain nonemployer governments that have a legal obligation to provide financial support for OPEB provided to the employees of other entities.

The implementation of GASB 75 had the following effect on beginning net position in fiscal year 2018:

	 Activities	
Net position - beginning, previously stated	\$ 115,423,675	
Adjustment of net OPEB liability for effect for adoption of GASB 75	 (2,352)	
Net position - beginning, previously stated	\$ 115,421,323	

Business Type

NOTE 2 – SUMMARY OF SIGNIFICANT ACCOUNTING POLICIES (Continued)

Deposits and Investments – The District's cash and cash equivalents are considered to be cash on hand and demand deposits (interest and non-interest bearing).

The District has elected to proceed under the Alternative Investment Guidelines as set forth in Section 218.415 (17) Florida Statutes. The District may invest any surplus public funds in the following:

- a) The Local Government Surplus Trust Funds, or any intergovernmental investment pool authorized pursuant to the Florida Interlocal Cooperation Act;
- b) Securities and Exchange Commission registered money market funds with the highest credit quality rating from a nationally recognized rating agency;
- c) Interest bearing time deposits or savings accounts in qualified public depositories;
- d) Direct obligations of the U.S. Treasury.

Securities listed in paragraph c and d shall be invested to provide sufficient liquidity to pay obligations as they come due.

The District records all interest revenue related to investment activities in the respective funds. Investments are measured at amortized cost or reported at fair value as required by generally accepted accounting principles.

Prepaids – Certain payments to vendors reflect costs applicable to future accounting periods and are recorded as prepaid items.

Restricted Assets – Restricted assets represent cash and other assets whose use is restricted by legal requirements, amounts set aside to meet sinking fund requirements and reserves for future repairs and replacements.

Capital Assets – Capital assets include property, plant, equipment and the wastewater collection system. The District maintains a \$750 threshold and estimated useful life of more than one year for additions to equipment. The remainder of capital assets with a value in excess of \$5,000 and an estimated useful life of in excess of two years are capitalized. Capital assets are recorded at historical cost. Donated capital assets are recorded at estimated fair value at the date of donation.

Interest incurred during the construction phase of capital assets is included as part of the capitalized value of the assets constructed.

The cost of normal maintenance and repairs that do not add to the value of the asset or materially extend assets lives are not capitalized but expensed as incurred. Major outlays for capital assets and improvements are capitalized as projects are constructed.

Property, plant and equipment of the District are depreciated using the straight-line method over the following estimated useful lives:

<u>Assets</u>	<u>Years</u>
Equipment – field and plant equipment	7-10
Equipment – vehicles	5
Infrastructure and building	30-40

The District's wastewater system was completed in sections. Depreciation begins when the section is completed and placed in service.

Long-term Obligations – The long-term debt of the District is reported as a liability in the statement of net position.

NOTE 2 – SUMMARY OF SIGNIFICANT ACCOUNTING POLICIES (Continued)

Compensated Absences – It is the District's policy to permit employees to accumulate earned but unused sick leave and vacation leave benefits. Sick leave may be accumulated up to 40 hours and vacation leave up to 8 hours per month for employees with the District under 5 years, and 12 hours per month for employees with the District over 5 years. New employees earn vacation time but are not able to use it until after the six months probationary period. All sick and vacation leave is accrued when earned in the government-wide and proprietary fund financial statements.

Other Postemployment Benefits (OPEB) – Effective October 1, 2017, the District adopted GASB Statement No. 75, Accounting and Financial Reporting for Postemployment Benefits Other Than Pensions. The primary objective of this Statement is to improve accounting and financial reporting by state and local governments for postemployment benefits other than pensions (other postemployment benefits or OPEB). It also improves information provided by state and local governmental employers about financial support for OPEB that is provided by other entities. See Note 8, Other Postemployment Benefits (OPEB), for more information on the District's OPEB Plan.

Deferred Outflows/Inflows of Resources – In addition to assets, the statement of financial position will sometimes report a separate section for deferred outflows of resources. This separate financial statement element, deferred outflows of resources, represents a consumption of net position that applies to a future period(s) and so will not be recognized as an outflow of resources (expense/expenditure) until then.

In addition to liabilities, the statement of financial position will sometimes report a separate section for deferred inflows of resources. This separate financial statement element, deferred inflows of resources, represents an acquisition of net position that applies to a future period(s) and so will not be recognized as an inflow of resources (revenue) until that time.

Revenue Recognition – Revenues that do not meet revenue recognition requirements (not earned) are recorded as unearned revenue.

Assessments are non-ad valorem assessments on parcels served within the District. The assessments were levied in phases one to two years before the related infrastructure for the area was completed. The assessments may be paid in one lump sum or allocated over a 20 year period. For assessments paid over a 20 year period, interest will be the lesser of the District's borrowing rate or 8% per year. There is no penalty for prepayments or deferred payments. The fiscal year for which annual assessments are levied begins on October 1 with discounts available for payments through February 28 and become delinquent on April 1. The District's annual assessments are billed and collected by the County Tax Assessor/Collector. The amounts remitted to the District are net of applicable discounts or fees and include interest on monies held from the day of collection to the day of distribution. The assessments were levied to fund a portion of the costs of the infrastructure being constructed to benefit parcels served and are reported as nonoperating revenues.

The portion of assessments receivable due and earned within the current fiscal period is considered to be revenue of the current period. The remainder is recorded as unearned revenue in the statement of net position.

Fund Equity/Net Position - Net position is the difference between assets and deferred outflows of resources less liabilities and deferred inflows of resources. Net position in the government-wide financial statements are categorized as net investment in capital assets, restricted or unrestricted. Net investment in capital assets represents net position related to infrastructure and property, plant and equipment. Restricted net position represents the assets restricted by the District's debt covenants or other contractual restrictions. Unrestricted net position consists of the net position not meeting the definition of either of the other two components.

The District first uses restricted resources, followed by unrestricted resources when an expense is incurred for purposes for which both restricted and unrestricted net position are available.

NOTE 2 – SUMMARY OF SIGNIFICANT ACCOUNTING POLICIES (Continued)

Use of Estimates – The preparation of financial statements in conformity with accounting principles generally accepted in the United States of America requires management to make estimates and assumptions that affect the reported amount of assets, liabilities, and changes therein, and the disclosure of contingent assets and liabilities. Actual results could differ from those estimates.

NOTE 3 – RESTRICTED CASH AND DEPOSITS

Cash and investment amounts restricted for specific use by outside parties at September 30, 2018 are as follows:

Restricted for debt service on loans	\$ 1,095,580
Restricted for renewal and replacement of capital assets	3,843,645
	\$ 4 939 225

Deposits

The District's cash balances were entirely covered by federal depository insurance or by a collateral pool pledged to the State Treasurer. Florida Statutes Chapter 280, "Florida Security for Public Deposits Act", requires all qualified depositories to deposit with the Treasurer or another banking institution eligible collateral equal to various percentages of the average daily balance for each month of all public deposits in excess of any applicable deposit insurance held. The percentage of eligible collateral (generally, U.S. Governmental and agency securities, state or local government debt, or corporate bonds) to public deposits is dependent upon the depository's financial history and its compliance with Chapter 280. In the event of a failure of a qualified public depository, the remaining public depositories would be responsible for covering any resulting losses.

NOTE 4 - CAPITAL ASSETS

The table below summarizes the capital activity for the fiscal year ended September 30, 2018.

	E	Beginning						Ending	
	Balance		Additions	Deletions		Transfers		Balance	
Capital assets, not being depreciated:									
Land	\$	2,012,494	\$ -	\$	- \$	-	\$	2,012,494	
Construction in progress		20,990	283,296		-	-		304,286	
Total capital assets, not being depreciated		2,033,484	283,296		-	-		2,316,780	
Capital assets,being depreciated:									
Buildings		793,716	-		-	-		793,716	
Treatment facilities		39,981,538	19,549		(934)	-		40,000,153	
Collection system		113,605,546	224,067		_	-		113,829,613	
Equipment		1,137,808	130,996		(52,656)	-		1,216,148	
Total capital assets, being depreciated		155,518,608	374,612		(53,590)	-		155,839,630	
Less accumulated depreciation for:									
Buildings		67,346	15,369		-	-		82,715	
Treatment facilities		8,200,087	1,567,990		-	-		9,768,077	
Collection system		19,799,407	2,932,483		-	-		22,731,890	
Equipment		789,475	136,828		52,038	-		874,265	
Total accumulated depreciation		28,856,315	4,652,670		52,038	-		33,456,947	
Total capital assets, being depreciated, net		126,662,293	(4,278,058)		(1,552)	-		122,382,683	
Total capital assets, net	\$	128,695,777	\$ (3,994,762)	\$	(1,552) \$	_	\$	124,699,463	

In connection with the District's wastewater treatment project, the District has entered into various contracts with engineers and contractors to construct the collection system and treatment plant. As of September 30, 2018, there are open contracts totaling approximately \$1,300,000.

NOTE 4 – CAPITAL ASSETS (Continued)

For the year ended September 30, 2018, no interest costs relating to construction were capitalized. The interest costs incurred and charged to expense was \$1,068,547 for the year ended September 30, 2018.

NOTE 5 - INTERLOCAL AGREEMENTS

On May 22, 2012, the District entered into an interlocal agreement with Islamorada Village of Islands ("Islamorada") for wastewater services. Under the terms of the agreement, the District will provide wastewater treatment and disposal services to Islamorada for a period of 30 years. The fee charged to Islamorada is \$4.65 per thousand gallons and adjusted in accordance with true-up provisions in the agreement. Wastewater treatment and disposal services commenced during June, 2014. Total revenue earned relating to wastewater services provided to Islamorada during the year ended September 30, 2018 totaled \$1,086,320. Furthermore, Islamorada purchased capacity from the District and also agreed to pay for its proportionate share of plant capacity upgrades that the District constructed. The District charged Islamorada \$10,176,000 for the purchase of capacity.

Florida Keys Water Quality Improvement Program

On October 31, 2014, the District entered into an interlocal agreement with the City of Marathon ("City"), Florida, and the Village of Islamorada ("Village"), Florida, to reallocate future grant revenue related to the United States Army Corps of Engineers' Florida Keys Water Quality Improvement Program ("FKWQIP"). The original FKWQIP agreement authorized grant reimbursements to the District, City, and Village in a total amount of \$100,000,000. Under the agreement, the District is eligible to receive \$29,560,000 in grant reimbursements, of which it had received \$17,653,470 as of September 30, 2017. During the current fiscal year the District received \$998,000 of funding which increased the total amount received to \$18,651,470.

Monroe County Interlocal Agreement

On March 11, 2015, the District was awarded a \$17,000,000 grant from the State of Florida Department of Environmental Protection to be applied toward the construction of the wastewater system improvements. During the fiscal year 2016 the District executed an interlocal agreement with Monroe County whereby the grant was assigned to Monroe County in exchange for the amount being repaid over a 10 year period with zero interest. The agreement also stipulated that during the first three years of the assignment, Monroe County would be obligated to repay a maximum of \$1,000,000 per year. Furthermore, since the note is being repaid over 9 more years, the District discounted the remaining \$16,000,000 due from Monroe County over 9 years (7 years remaining at 9/30/18) using a 2.04% discount rate to arrive at a discounted receivable balance of \$11,954,248. This amount is included as due from other governments.

Under the ILA agreement any other additional grant funds received by the District are eligible to be part of this exchange. The Florida Keys Environmental Stewardship Act was passed by the Florida State Legislature and signed into law in 2016. The Florida Keys received \$5,000,000 in 2016 from the Stewardship Act. The District was allocated \$1,250,000 of the \$5,000,000 allocation from the State of Florida Department of Environmental Protection for water quality improvement projects. The District Board, on October 18, 2016, approved exchanging the \$1,250,000 allocation with Monroe County. The note is being repaid over 12 years, therefore, the District discounted the \$1,250,000 due from Monroe County over 12 years (11 years remaining at 9/30/18) using a 2.04% discount rate to arrive at a discounted receivable balance of \$980,990, which is included as due from other governments on the balance sheet.

NOTE 6 - LONG-TERM DEBT

State Revolving Fund Loans

As of September 30, 2018, the District has entered into four revolving loan agreements with the State of Florida Department of Environmental Protection Clean Water State Revolving Fund Loan program to finance its wastewater utility capital projects. Under the terms of the loan agreements pledged revenues shall be the gross revenues, together with system development charges, and annual wastewater assessments, derived yearly from the operation of the sewer system after payment of operating and maintenance expenses and any yearly payment obligation of any senior debt obligations. Each loan shall be repaid in 40 semiannual payments. Through September 30, 2018 the District has borrowed a total of \$57,818,739 under these agreements, including capitalized interest. As of September 30, 2018, repayments have begun on all loan agreements and WW464020 and WW464030 were paid off. The breakdown as of September 30, 2018 of the total amounts authorized, the fixed weighted average interest rate, the estimated semi-annual payment amount and the amounts drawn to date on each loan is as follows:

SRF Loan Agreement	Total Loan Authorized Amount	Interest Rate	 emi-Annual ment Amount	Fotal Obligation September 30, 2018
WW46401P	\$ 22,670,199	2.41% - 2.68%	\$ 779,480	\$ 14,839,282
WW464010	32,077,094	2.49% - 2.92%	1,059,290	7,409,123
WW464020	891,422	2.56%	-	-
WW464030	2,180,024	2.68%	-	-
Total	\$ 57,818,739		\$ 1,838,770	\$ 22,248,405

Series 2013 and 2014

On December 19, 2013, the District issued \$10,000,000 of Utility Revenue Refunding Bond Series 2013 due October 15, 2027, with an initial interest rate of 2.70%. On January 6, 2014, the District issued \$10,000,000 of Utility Revenue Refunding Bond Series 2014 due October 15, 2027, with an initial interest rate of 2.70%. The Bonds were issued to refund a portion of the District's outstanding Utility Revenue Bond Series 2010 (the "Refunded Bonds"), and pay certain costs associated with the issuance of the Bonds. Interest and principal is to be paid quarterly on each October 15, January 15, April 15 and July 15. The Bonds interest rate can be adjusted in the event of a change in the corporate tax rate which occurred during the current fiscal year and, as a result, the interest rate has been adjusted to 3.28%.

The financing documents allow for the prepayment of the principal balance in whole on a scheduled payment date with a 1% prepayment premium. Extraordinary prepayments are also allowed in part once a year, on a payment date, specifically from grant and loan proceeds with no prepayment premium. This occurred during the current fiscal year as the District collected the Monroe County Interlocal Agreement revenue and prepaid \$500,000 of the Series 2013 and \$500,000 of the Series 2014 Bonds.

The District shall establish and collect fees and charges for the product services and facilities of its system to provide in each fiscal year net revenues, pledged system development charges, wastewater connection fees and any other special assessment proceeds, equal to at least 110% of the annual debt service becoming due in such fiscal year. The District is in compliance with those requirements of the Bonds at September 30, 2018.

Long-term debt transactions

Changes in long-term liability activity for the fiscal year ended September 30, 2018 were as follows:

	Balance		Additions		Payments		Balance		(One Year
State Revolving Loan WW46401P	\$	15,991,517	\$	-	\$	1,152,235	\$	14,839,282	\$	1,182,261
State Revolving Loan WW464010		9,300,507		-		1,891,384		7,409,123		1,940,381
Series 2013 Bonds		7,642,636		-		1,147,192		6,495,444		675,051
Series 2014 Bonds		7,643,792		-		1,147,287		6,496,505		675,151
Compensated absences		58,068		115,004		115,918		57,154		
Total long term debt	\$	40,636,520	\$	115,004	\$	5,454,016	\$	35,297,508	\$	4,472,844

NOTE 6 – LONG-TERM DEBT (Continued)

Long-term debt transactions (Continued)

The District's schedule of future debt service requirements is as follows:

	Total									
Year ending September 30,	Principal		Interest		Total					
		_		_						
2019	\$ 4,472,844	\$	964,541	\$	5,437,385					
2020	4,598,735		838,650		5,437,385					
2021	4,728,223		709,162		5,437,385					
2022	4,202,274		575,974		4,778,248					
2023	2,849,079		469,728		3,318,807					
2024-2028	11,369,675		1,072,730		12,442,405					
2029-2032	3,019,524		29,772		3,049,296					
	\$ 35,240,354	\$	4,660,557	\$	39,900,911					

NOTE 7 - DEFERRED COMPENSATION PLAN

The Key Largo Wastewater Treatment District Retirement Plan is a Deferred Compensation Plan 457(b) Plan established by the District to provide benefits at retirement to the employees of the District. All full-time employees can contribute after six months of service. Employees' interest in the District's contributions vest as follows: 25% after 1 year, 50% after 2 years, 75% after 3 years and 100% after 4 years.

The total payroll for all employees and payroll for employees covered by the 457(b) Plan for the current year were \$1,753,795. The District will match up to 6% of the employee's base salary. For the year ended September 30, 2018, the District and the covered employees made the required contributions of \$77,733 and \$102,312, respectively, for a total of \$180,045.

NOTE 8 – OTHER POSTEMPLOYMENT BENEFITS (OPEB)

Plan Description

The District provides post-employment healthcare insurance coverage to eligible individuals pursuant to the requirements of State law.

Eligibility - Eligible individuals include all regular, full-time employees of the District who retire from active service and are eligible for retirement or disability benefits under one of the pension plans sponsored by the District. Under certain conditions, eligible individuals for healthcare coverage also include spouses and dependent children.

Explicit Benefit Cost Sharing – Retiree and Dependents - Retirees must pay 100% of the monthly premium as determined by the insurance carrier. The premium varies depending on whether the retiree elects single or spouse / family coverage.

Implicit Benefits - Employees are permitted to continue coverage under the plans offered by the District in retirement by paying 100% of the cost of the premium for the continued coverage. This arrangement creates an implicit cost and liability for the District because the premium charged for these retirees is the same as the premium charged for active employees, who are younger than retirees on average. Since the same premiums are charged to active employees and retirees, and the District is unable to obtain age-adjusted premium information for the retirees, GASB 75 requires the district to calculate age-adjusted premiums for the purpose of projecting future benefits for retirees.

Surviving Spouse Benefit - Surviving beneficiaries continue to receive access to the District's medical coverage after the death of the retired employee as long as they pay the required premiums

NOTE 8 – OTHER POSTEMPLOYMENT BENEFITS (OPEB) (Continued)

Plan Description (Continued)

Disability Retirement Benefits - There are two types of disability retirement available to employees of the District: (1) in-line-of-duty disability retirement and (2) regular disability retirement. To qualify for either type of disability retirement, members must be totally and permanently disabled to the extent that they are unable to work in any job for any employer. In-line-of-duty disability benefits are available to members on their first day of employment. To be eligible for regular disability retirement, members must complete eight years of creditable service with the District.

Post Employment Benefits - Currently, 0 retired employees receive health benefits from the District. Future retirees will contribute 100% for coverage.

The District recognizes the cost of providing health insurance annually as expenses in the Statement of Revenues, Expenses and Changes in Net Position as costs are incurred. For the year ended September 30, 2018, the District recognized \$0 for its share of insurance premiums for currently enrolled retirees.

At September 30, 2018, the following employees were covered by benefit terms:

Inactive employees or beneficiaries currently receiving benefits	-
Inactive employees entitled to, but not yet receiving benefits	-
Active employees	31
	31

Changes in Net OPEB Liability

Sources of changes in the net OPEB liability were as follows:

	T	otal OPEB Laibility	Fiduciary Net Position	Net (OPEB Laibility
Balance as of September 30, 2017	\$	53,846	\$ -	\$	53,846
Changes due to:					
Service cost		15,762	-		15,762
Interest		1,912	-		1,912
Difference between expected and actual experience		50	-		50
Benefit payments		(2,662)	-		(2,662)
Balance as of September 30, 2018	\$	68,908	\$ -	\$	68,908

Deferred Inflows of Resources

Amounts reported as deferred inflows of resources related to the plan will be recognized in pension expense as follows:

Year Ending	Def	Deferred Inflows of					
September 30		Resources					
2019	\$	3,186					
2020		2,517					
2021		2,517					
2022		2,517					
Thereafter		19,608					
Total	\$	30,345					

NOTE 8 - OTHER POSTEMPLOYMENT BENEFITS (OPEB) (Continued)

Actuarial Assumptions

Significant actuarial assumptions used to calculate the total OPEB liability were as follows:

Measurement date October 1, 2018
Actuarial valuation date September 30, 2018

Actuarial cost method Entry age normal (Percent of Salary)

Actuarial assumptions:

Discount Rate 3.64%
Year 1 Inflation Rates 6.00%
Year 2 Inflation Rates 2.90%
Ultimate Inflation Rate 5.00%
Year Ultimate Inflation Rate is Reached 2083

Payroll Growth 4.20% per year.

Mortality RP-2000 Combined Healthy Participant Table Projected 10 Years using Projection Scale AA

Retirement Rates Experience-based table of rates

Sensitivity of the Net OPEB Liability to Changes in the Discount Rate

The following presents the net OPEB liability of the District, as well as what the District's net OPEB liability would be if it were calculated using a discount rate that is 1-percentage-point lower (2.64%) or 1- percentage-point higher (4.64%) than the current discount rate:

1% Decrease		С	urrent Discount		1% Increase				
(2.64%)			Rate (3.64%)	(4.64%)					
9	77.951	\$	68.908	\$	61.093				

Sensitivity of the Net OPEB Liability Using Alternative Healthcare Cost Trend Rates

The following presents the net OPEB liability of the District, as well as what the District's net OPEB liability would be if it were calculated using healthcare cost trend rates that are 1-percentage-point lower (8% decreasing to 7%) or 1-percentage-point higher (8% increasing to 9%) than the current healthcare cost trend rates:

	пе	altricare Cost		
1% Decrease	Tre	end Rates - 8%		
(7%)		Baseline	1%	Increase (9%)

Haalthaara Coot

OPEB Expense

For the year ended September 30, 2018, the District recognized OPEB expense of \$11,821.

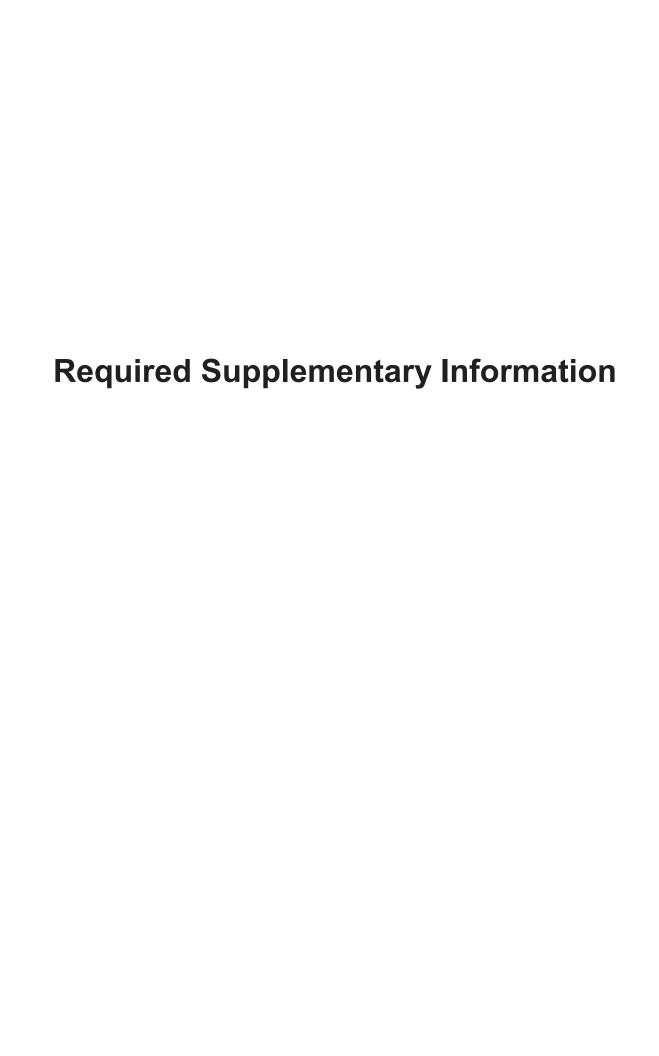
NOTE 9 - RISK MANAGEMENT

The District is exposed to various risks of loss related to torts and errors and omissions. During the current fiscal year, the District maintained liability and errors and omissions insurance through PGIT Insurance), coverage may not extend to all situations. There were no significant settled claims during the past three years that exceeded the insurance coverage.

NOTE 10 – LITIGATION AND CLAIMS

The District is involved in various claims and litigation arising in the ordinary course of operations, none of which, in the opinion of the Board of Commissioners, will have a material effect on the District's financial position and all claims are covered by insurance carrier.





KEY LARGO WASTEWATER TREATMENT DISTRICT SCHEDULE OF CHANGES IN NET OPEB LIABILITY AND RELATED RATIOS FOR THE FISCAL YEAR ENDED SEPTEMBER 30, 2018

		2018
Total OPEB Liability		_
Beginning balance	\$	53,846
Service cost		15,762
Interest		1,912
Difference between expected and actual experience		50
Benefit payments and refunds		(2,662)
Ending balance	\$	68,908
Plan Fiduciary Net Position		
Beginning balance	\$	
Service cost	Φ	-
Interest		-
Benefit payments and refunds		_
Ending balance	\$	
Ending balance	Ψ_	
Net OPEB Liability		
Beginning balance	\$	53,846
Service cost		15,762
Interest		1,912
Difference between expected and actual experience		50
Benefit payments and refunds		(2,662)
Ending balance	\$	68,908
DI CL : CL IODED I L'III		0.000/
Plan fiduciary net position as a percentage of total OPEB liability		0.00%
Covered employee payroll	\$	1,540,986
Net OPEB liability as a percentage of covered employee payroll		4.47%

Supplementary Information

KEY LARGO WASTEWATER TREATMENT DISTRICT SCHEDULE OF REVENUES AND EXPENSES (BUDGETARY BASIS) – BUDGET AND ACTUAL FOR THE FISCAL YEAR ENDED SEPTEMBER 30, 2018

	Budg	eted Amounts		Actual	Variance with Final Budget - Positive
		ginal & Final	•	Amounts	(Negative)
OPERATING REVENUES:		<u>J</u>			, ,
Wastewater Service Revenue	\$	9,710,800	\$	8,721,745	\$ (989,055)
Other revenues		-		1,184,070	1,184,070
Total operating revenues		9,710,800		9,905,815	195,015
OPERATING EXPENSES:					
Department:					
Administrative		2,145,524		1,754,160	391,364
Collections		2,146,184		1,658,565	487,619
Maintenance		481,807		441,702	40,105
Treatment Plant		2,397,204		2,099,752	297,452
Total operating expenses		7,170,719		5,954,179	1,216,540
Budgetary basis operating income (loss)		2,540,081		3,951,636	1,411,555
NON OPERATING REVENUES (EXPENSES):					
Assessments		3,895,181		3,903,551	8,370
SDC Prepayments		170,000		183,416	13,416
Interest income		40,000		360,234	320,234
Other income		1,069,753		-	(1,069,753)
Gain/(loss) on disposal		-		16,359	16,359
Capital outlay		(1,686,527)		657,908	2,344,435
Debt service		(5,389,770)		(6,406,645)	(1,016,875)
Grant income		-		1,206,791	1,206,791
Transfer to capital reserve		(638,718)		-	638,718
Total non operating revenues (expenses)		(2,540,081)		(78,386)	2,461,695
Budgetary basis income (loss)		-		3,873,250	3,873,250
OPEB Expense		-		(11,821)	(11,821)
Debt service principal		-		5,338,098	5,338,098
Depreciation		_		(4,652,670)	(4,652,670)
Capital asset additions		-		(657,908)	(657,908)
GAAP basis change in net position	\$	-	\$	3,888,949	\$ 3,888,949

Statistical Section

This part of the District's comprehensive annual financial report represents information as a context for understanding what the information in the accompanying financial statements and notes to the basic financial statements says about the District's overall financial health.

Financial Trends:

These schedules contain trend information to help the reader understand how the District's financial performance and well-being have changed over time.

Revenue Capacity:

These schedules contain information to help readers assess the factors affecting the District's ability to generate revenues.

Debt Capacity:

These schedules present information to help the reader assess the affordability of the District's current levels of outstanding debt and the District's ability to incur additional debt in the future.

Demographic and Economic Information:

These schedules offer demographic and economic indications to help the reader understand the environment within which the District's financial activities take place and to help make comparisons over time with other agencies.

Operating Information:

These schedules contain information about the District's operations and resources to help the reader understand how the District's financial information relates to the services the District provides and the activities it performs.

Sources: Unless otherwise indicated, information in these schedules is derived from the comprehensive annual financial reports for the respective years.

KEY LARGO WASTEWATER TREATMENT DISTRICT NET POSITION BY COMPONENT

												Fiscal Year	Į.						
		2018		2017 *		2016		2015	2014		2013	2012		2011		2010	2009		2008
Net investment in capital																			
assets	\$	39,444,170	€	\$ 89,444,170 \$ 88,109,122 \$ 84,330,537	~ ↔		₩	\$ 78,118,004 \$ 72,420,100 \$ 57,918,010 \$ 56,848,024 \$ 43,200,732 \$ 27,621,330 \$ 19,230,593 \$ 19,774,464	72,420,	100 \$	57,918,010	\$ 56,848,0	324 \$	43,200,732	↔	27,621,330	\$ 19,230,	\$ 869	19,774,464
Restricted		4,722,326		3,648,137		4,437,594		4,553,495	2,533,008	800	7,236,276	6,366,921	121	15,658,154		38,133,096	27,257,778	778	12,839,163
Unrestricted	١٦	25,144,142		23,664,064		23,004,180		10,595,667	13,515,500		21,471,157	20,916,652	352	12,714,887		158,199	(63,	(63,417)	(146,530)
Total net position	\$	19,310,638	\$	15,421,323	\$	11,772,311	₩	\$ 119,310,638 \$ 115,421,323 \$ 111,772,311 \$ 93,267,166 \$ 88,468,608 \$ 86,625,443 \$ 84,131,597 \$ 71,573,773 \$ 65,912,625 \$ 46,424,954 \$ 32,467,097	88,468,	\$ 809	86,625,443	\$ 84,131,5	\$ 269	71,573,773	\$	35,912,625	\$ 46,424,	954 \$	32,467,097

KEY LARGO WASTEWATER TREATMENT DISTRICT CHANGE IN NET POSITION

							Fiscal Year				
	2018	2017 *	2016	2015	2014	2013	2012	2011	2010	2009	2008
Operating revenues:											
Charges for service	\$ 9,905,815	\$ 9,556,501	\$ 9,369,902	\$ 9,024,977	\$ 8,648,563	\$ 8,259,561 \$	7,982,364	\$ 4,750,891 \$	814,061 \$	705,935	\$ 603,047
Ad valorem taxes	٠	,	,	1	,	,	1	,	٠	653,289	843,001
Total operating revenues	9,905,815	9,556,501	9,369,902	9,024,977	8,648,563	8,259,561	7,982,364	4,750,891	814,061	1,359,224	1,446,048
Operating expenses:											
Cost of sales and services	3,758,317	3,858,023	3,462,536	3,434,263	3,063,570	2,739,794	2,443,119	1,435,715	732,969	707,200	428,281
Administration	1,765,615	2,135,299	2,061,163	1,933,311	1,755,937	1,762,678	1,579,319	1,262,205	839,941	676,191	636,691
Professional and other	441,702	354,727	134,052	175,224	262,912	138,631	174,844	178,168	147,290	175,484	392,859
Depreciation	4,652,670	4,623,560	4,188,921	4,003,065	3,975,919	3,915,064	3,790,497	3,475,347	387,419	376,540	371,420
Total operating expenses	10,618,304	10,971,609	9,846,672	9,545,863	9,058,338	8,556,167	7,987,779	6,351,435	2,107,619	1,935,415	1,829,251
Total operating income (loss)	(712,489)	(1,415,108)	(476,770)	(520,886)	(409,775)	(296,606)	(5,415)	(1,600,544)	(1,293,558)	(576,191)	(383,203)
Nonoperating revenues (expenses):											
Grant revenue	1,206,791	498,000	1,257,882	795,356	195,762	,	,	200,000	13,439,479	4,825,358	2,224,498
Intergovernmental	•	1,190,014	14,747,826	•	•	,	11,678,229	1,457,479	3,704,411	4,107,049	2,448,767
Assessments	4,086,967	4,201,378	4,284,578	4,603,764	4,808,534	5,026,498	5,295,038	5,570,211	5,757,448	5,225,617	5,298,845
Other	•	•	•	1	(11,985)	•	4,185	•	•	•	•
Other income	•	•	•	1,395,209	59,680	•	•	•	•	•	•
Interest income	360,234	334,835	23,108	18,860	243,242	169,382	21,810	47,837	108,259	795,171	204,565
Gain (loss) on sale of assets	16,359	1,291	(3,640)	•		4,536	(1,850,125)	•	•	•	,
Interest expense	(1,068,547)	(1,161,398)	(1,327,839)	(1,493,745)	(2,971,624)	(2,409,964)	(2,585,898)	(2,502,009)	(2,228,368)	(419,147)	(22,144)
Bond issuance costs					(70,669)	-	-			-	
Total nonoperating revenues	4,601,804	5,064,120	18,981,915	5,319,444	2,252,940	2,790,452	12,563,239	5,073,518	20,781,229	14,534,048	10,154,531
Change in net position	\$ 3,889,315	\$ 3,649,012	\$ 18,505,145	\$ 4,798,558	\$ 1,843,165	\$ 2,493,846 \$	12,557,824	\$ 3,472,974 \$	\$ 19,487,671 \$	13,957,857	\$ 9,771,328
ı		*Restated									

KEY LARGO WASTEWATER TREATMENT DISTRICT REVENUES BY SOURCE

	Oper	Operating	Total		N	Nonoperating			Total	ř	Total
Fiscal	Sewer Service	Ad valorem Taxes	Operating Revenue	Grants	Intergovernmental	Assessments	Interest	Other	Non- Operating Revenue	Com	Combined Revenue
2018	\$ 9,905,815	, &	\$ 9,905,815	\$ 1,206,791	9	\$ 4,086,967	\$ 360,234	\$ 16,359	\$ 5,670,351	\$ 15,	15,576,166
2017	9,556,501	•	9,556,501	498,000	1,190,014	4,201,378	334,835	1,291	6,225,518	15,	15,782,019
2016	9,369,902	•	9,369,902	1,257,882	1	4,284,578	23, 108	14,744,186	20,309,754	29,	29,679,656
2015	9,024,977	•	9,024,977	795,356		4,603,764	18,860	1,395,209	6,813,189	15,	5,838,166
2014	8,648,563	•	8,648,563	195,762	1	4,808,534	243,242	29,680	5,307,218	13,	3,955,781
2013	8,259,561	•	8,259,561	•	1	5,026,498	169,382	4,536	5,200,416	13,	13,459,977
2012	7,982,364	•	7,982,364	•	11,678,229	5,295,038	21,810	4,185	16,999,262	24,	24,981,626
2011	4,750,891	•	4,750,891	200,000	1,457,479	5,570,211	47,837	•	7,575,527	12,	12,326,418
2010	814,061	•	814,061	13,439,479	3,704,411	5,757,448	108,259	•	23,009,597	23,	23,823,658
2009	705,935		1,359,224	4,825,358	4,107,049	5,225,617	795,171	•	14,953,195	16,	16,312,419
2008	603,047	843,001	1,446,048	2,224,498	2,448,767	5,298,845	204,565	•	10,176,675	7	1,622,723

KEY LARGO WASTEWATER TREATMENT DISTRICT EXPENSES BY FUNCTION

				Operating Expenses	xpe	uses			Total		Total	
Fiscal	ပိ	Sost of Sales			ပိ	ontractual			Operating	Š	Non- Operating	Combined
Year	a	and Service	Ad	Adminstration	ā	and Other	Depreciation		Expenses		Expenses	Expenses
2018	↔	3,758,317	S	1,765,615	S	441,702	\$ 4,652,670	8	10,618,304	S	1,068,547	\$ 11,686,851
2017*		3,858,023		2, 135, 299		354,727	4,623,560		10,971,609		1,161,398	12, 133, 007
2016		3,462,536		2,061,163		134,052	4, 188, 921		9,846,672		1,327,839	11,174,511
2015		3,434,263		1,933,311		175,224	4,003,065		9,545,863		1,493,745	11,039,608
2014		3,063,570		1,755,937		262,912	3,975,919		9,058,338		3,054,278	12,112,616
2013		2,739,794		1,762,678		138,631	3,915,064		8,556,167		2,409,964	`
2012		2,443,119		1,579,319		174,844	3,790,497		7,987,779		4,305,186	12,292,965
2011		1,435,715		1,262,205		178,168	3,475,347		6,351,435		2,502,009	
2010		732,969		839,941		147,290	387,419		2,107,619		2,228,368	4,335,987
2009		707,200		676, 191		175,484	376,540		1,935,415		419,147	2,354,562

KEY LARGO WASTEWATER TREATMENT DISTRICT MONTHLY RATE STRUCTURE

Charge (EDU) \$ 33.60 33.60 33.60 33.60 33.60 33.60 33.60	Flow				
(EDU) \$ 33.60 \$ 33.60 \$ 33.60 \$ 33.60 \$ 33.60 \$ 33.60	Charge		Average Monthly Service Fees	Service Fees	
\$ 33.60 33.60 33.60 33.60 33.60 33.60 33.60 33.60	(1,000 Gal.)	Residential	Non-Residential	Accounts	EDU's
		\$ 445,907	\$ 285,281	9,768	14,484
	5.27	459,706	257,843	9,485	14,130
	5.27	464,893	270,074	9,447	14,251
	5.27	458,674	268,133	9,449	14,251
	5.27	454,580	251,894	9,260	14,144
	5.27	462,464	257,970	9,085	14,110
	5.27	449,623	251,267	9,124	14,097
	5.27	271,035	138,334	6,107	10,085
	5.27	56,915	6,894	1,256	1,470
	5.27	45,842	6,743	655	1,023
	5.27	42,710	5,605	299	1,023
33.60	5.27	43,760	2,400	929	681

KEY LARGO WASTEWATER TREATMENT DISTRICT SYSTEM DEVELOPMENT CHARGE STRUCTURE

			Total			698,322	•	•	502,715	1,598,910	•	•	15,440,482	23,354,131	20,793,629	19,696,550
		Assessment	Non-Residential	(318,722	•	•	170,340	273,400	•	•	2,860,780	8,412,311	4,354,407	7,906,212
			Residential N	9		379,600		•	332,375	1,325,510	•		12,579,702	14,941,820	16,439,222	11,790,338
	Low Pressure	Equipment	& Lateral Connection	1		•	1		3,300	3,300			1	ı	ı	•
Fee Structure	Connection	Charge	(Each)	(2,535		•	2,250	2,250	•	•	2,250	2,250	2,200	2,150
	Capacity	Charge	(EDU)	(у	•	3,305	•		2,950	2,950			2,950	2,950	2,850	2,820
l					2017*	2016	2015*	2014*	2013	2012	2011*	2010*	2009	2008	2007	2006

^{*}The district did not assess any additional properties

KEY LARGO WASTEWATER TREATMENT DISTRICT RATIO OF OUTSTANDING DEBT

90	∢ ₫	Assessed Property	Percentage of Assessed		Pledged
Loans	Na Na	en	Value		Kevenue
35,240,354 \$ 5,334	,334	5,334,439,293	0.6606%	↔	13,992,782
40,578,452 5,058,	,058,	5,058,475,900	0.8022%		13,757,879
47,178,256 4,431,	,431,	4,431,117,858	1.0647%		13,064,121
54,702,805 4,064,	,064,	4,064,563,117	1.3458%		13,195,923
58,329,191 3,794,	,794,	3,794,887,898	1.5370%		13,321,671
75,043,966 3,556,0	,556,	3,556,651,483	2.1100%		13,263,687
75,835,590 3,223,2	,223,2	3,223,256,011	2.3528%		12,935,426
90,881,354 3,208,2	,208,2	3,208,230,358	2.8328%		10,184,823
80,049,168 3,802,4	,802,	3,802,498,273	2.1052%		6,571,509
41,212,198 3,479,	,479,	3,479,137,002	1.1846%		5,931,552
7,953,334 4,464,5	,464,	4,464,565,476	0.1781%		5,901,892
3,193,855 4,818,8	,818,	4,818,870,865	0.0663%		2,990,924
1,206,982 4,306,0	,306,0	4,306,056,741	0.0280%		745,693
1,014,285 3,375,5	,375,	3,375,533,340	0.0300%		1
100,000 2,737,7	737	2,737,790,340	0.0037%		•

KEY LARGO WASTEWATER TREATMENT DISTRICT DEMOGRAPHIC AND ECONOMIC STATISTICS

	Assessed	Estimated Resident Population	lent Population
	Property	Key Largo	Monroe
	Value	District	County
2018	\$ 5,334,439,293	10,433	76,047
2017	5,058,475,900	10,433	76,047
2016	4,431,117,858	10,433	76,047
2015	4,064,563,117	10,433	73,090
2014	3,794,887,898	10,433	74,044
2013	3,556,651,483	10,433	73,560
2012	3,223,256,011	10,433	72,897
2011	3,208,230,358	10,433	73,090
2010	3,802,498,273	11,019	73,460
2009	3,479,137,002	10,909	72,243
2008	4,464,565,476	12,886	76,081
2007	4,818,870,865	14,078	79,942
2006	4,306,056,741	14,655	83,219
2002	3,375,533,340	14,340	81,433
2004	2,737,790,904	14,310	81,236

KEY LARGO WASTEWATER TREATMENT DISTRICT DISTRICT EMPLOYEES BY FUNCTION

	2018	2017	2016	2015	2014	2013	2012	2011	2010	2009	
Executive (Commissioners)	2	2	2	2	2	2	4	2	2	2	
Administration	œ	6	12	7		13	7	7	9	9	
Operations	24	24	20	16	18	16	20	24	9	2	
Construction	0	0	2	3	4	4	9	7	18	13	
	37	38	39	35	38	38	37	43	35	29	

KEY LARGO WASTEWATER TREATMENT DISTRICT OPERATING INDICATORS

	2018	2017	2016	2015	2014	2013	2012	2011	2010	2009
Number of Employees	37	38	36	35	38	38	37	43	35	59
Number of Customers	9,768	9,511	9,447	9,449	9,260	9,085	9,124	6,107	2,683	655
Collection Main (feet)	427,000	427,000	427,000	427,000	427,000	427,000	426,161	426,161	386,000	190,000
Transmission Main (feet)	120,000	120,000	120,000	120,000	120,000	120,000	119,801	119,801	100,000	27,000
Number of Vacuum Pits	3540	3538	3538	3525	3505	3500	2550	2548	2000	1240
Number of Vacuum Stations	7	7	7	7	7	7	7	9	Ŋ	7
Average Daily Flow (gallons)	1,661,000	1,460,000	1,380,000	1,363,000	1,210,000	1,019,000	912,000	679,000	450,000	47,320
Peak Daily Flow (gallons)	2,304,000	2,150,000	1,950,000	1,974,000 1,780,000	1,780,000	1,450,000	1,749,000	1,010,000	525,000	, 000,99

KEY LARGO WASTEWATER TREATMENT DISTRICT MISCELLANEOUS STATISTICAL INFORMATION

Date of Formation November 19, 2002

Form of Government Independent Special District

Board Elections Non-partisan

Equivalent Dwelling Units (EDU's) 14,300 (Estimate)

Geographic Size 14.4 Square Miles

Water System Supplied by the Florida Keys Aqueduct Authority

Electric Service Provided by the Florida Keys Electric Co-op

Sanitary Sewage Provided by the Key Largo Wastewater Treatment District



INDEPENDENT AUDITOR'S REPORT ON INTERNAL CONTROL OVER FINANCIAL REPORTING AND ON COMPLIANCE AND OTHER MATTERS BASED ON AN AUDIT OF FINANCIAL STATEMENTS PERFORMED IN ACCORDANCE WITH GOVERNMENT AUDITING STANDARDS

Board of Commissioners Key Largo Wastewater Treatment District Key Largo, Florida

We have audited, in accordance with the auditing standards generally accepted in the United States of America and the standards applicable to financial audits contained in *Government Auditing Standards* issued by the Comptroller General of the United States, the basic financial statements of Key Largo Wastewater Treatment District, Key Largo, Florida ("District") as of and for the fiscal year ended September 30, 2018, and the related notes to the financial statements, which collectively comprise the District's basic financial statements, and have issued our opinion thereon dated April 5, 2019.

Internal Control Over Financial Reporting

In planning and performing our audit of the financial statements, we considered the District's internal control over financial reporting (internal control) to determine the audit procedures that are appropriate in the circumstances for the purpose of expressing our opinions on the financial statements, but not for the purpose of expressing an opinion on the effectiveness of the District's internal control. Accordingly, we do not express an opinion on the effectiveness of the District's internal control.

A deficiency in internal control exists when the design or operation of a control does not allow management or employees, in the normal course of performing their assigned functions, to prevent, or detect and correct misstatements on a timely basis. A material weakness is a deficiency, or a combination of deficiencies, in internal control such that there is a reasonable possibility that a material misstatement of the entity's financial statements will not be prevented, or detected and corrected on a timely basis. A significant deficiency is a deficiency, or a combination of deficiencies, in internal control that is less severe than a material weakness, yet important enough to merit attention by those charged with governance.

Our consideration of internal control was for the limited purpose described in the first paragraph of this section and was not designed to identify all deficiencies in internal control that might be material weaknesses or, significant deficiencies. Given these limitations, during our audit we did not identify any deficiencies in internal control that we consider to be material weaknesses. However, material weaknesses may exist that have not been identified.

Compliance and Other Matters

As part of obtaining reasonable assurance about whether the District's financial statements are free from material misstatement, we performed tests of its compliance with certain provisions of laws, regulations, contracts, and agreements, noncompliance with which could have a direct and material effect on the determination of financial statement amounts. However, providing an opinion on compliance with those provisions was not an objective of our audit, and accordingly, we do not express such an opinion. The results of our tests disclosed no instances of noncompliance or other matters that are required to be reported under *Government Auditing Standards*.

Purpose of this Report

The purpose of this report is solely to describe the scope of our testing of internal control and compliance and the results of that testing, and not to provide an opinion on the effectiveness of the entity's internal control or on compliance. This report is an integral part of an audit performed in accordance with *Government Auditing Standards* in considering the entity's internal control and compliance. Accordingly, this communication is not suitable for any other purpose.

Draw & assocutes

April 5, 2019



INDEPENDENT AUDITOR'S REPORT ON COMPLIANCE FOR EACH MAJOR PROGRAM AND ON INTERNAL CONTROL OVER COMPLIANCE REQUIRED BY THE UNIFORM GUIDANCE

Board of Commissioners Key Largo Wastewater Treatment District Key Largo, Florida

Report on Compliance for Each Major Federal Program

We have audited Key Largo Wastewater Treatment District, Key Largo, Florida (the "District") compliance with the types of compliance requirements described in the *OMB Compliance Supplement* that could have a direct and material effect on each of the District's major federal programs for the fiscal year ended September 30, 2018. The District's major federal programs are identified in the summary of auditor's results section of the accompanying schedule of findings and questioned costs.

Management's Responsibility

Management is responsible for compliance with the requirements of laws, regulations, contracts, and grants applicable to its federal programs.

Auditor's Responsibility

Our responsibility is to express an opinion on compliance for each of the District's major federal programs based on our audit of the types of compliance requirements referred to above. We conducted our audit of compliance in accordance with auditing standards generally accepted in the United States of America; the standards applicable to financial audits contained in *Government Auditing Standards*, issued by the Comptroller General of the United States; and the audit requirements of Title 2 U.S. *Code of Federal Regulations* Part 200, *Uniform Administrative Requirements, Cost Principles, and Audit Requirements for Federal Awards* (Uniform Guidance). Those standards and the Uniform Guidance require that we plan and perform the audit to obtain reasonable assurance about whether noncompliance with the types of compliance requirements referred to above that could have a direct and material effect on a major federal program occurred. An audit includes examining, on a test basis, evidence about the District's compliance with those requirements and performing such other procedures as we considered necessary in the circumstances.

We believe that our audit provides a reasonable basis for our opinion on compliance for each major federal program. However, our audit does not provide a legal determination of the District's compliance.

Opinion on Each Major Federal Program

In our opinion, the District complied, in all material respects, with the types of compliance requirements referred to above that could have a direct and material effect on each of its major federal programs for the fiscal year ended September 30, 2018.

Report on Internal Control Over Compliance

Management of the District is responsible for establishing and maintaining effective internal control over compliance with the types of compliance requirements referred to above. In planning and performing our audit of compliance, we considered the District's internal control over compliance with the types of requirements that could have a direct and material effect on each major federal program to determine the auditing procedures that are appropriate in the circumstances for the purpose of expressing an opinion on compliance for each major federal program and to test and report on internal control over compliance in accordance with the Uniform Guidance, but not for the purpose of expressing an opinion on the effectiveness of internal control over compliance. Accordingly, we do not express an opinion on the effectiveness of the District's internal control over compliance.

A deficiency in internal control over compliance exists when the design or operation of a control over compliance does not allow management or employees, in the normal course of performing their assigned functions, to prevent, or detect and correct, noncompliance with a type of compliance requirement of a federal program on a timely basis. A material weakness in internal control over compliance is a deficiency, or combination of deficiencies, in internal control over compliance, such that there is a reasonable possibility that material noncompliance with a type of compliance requirement of a federal program will not be prevented, or detected and corrected, on a timely basis. A significant deficiency in internal control over compliance is a deficiency, or a combination of deficiencies, in internal control over compliance with a type of compliance requirement of a federal program that is less severe than a material weakness in internal control over compliance, yet important enough to merit attention by those charged with governance.

Our consideration of internal control over compliance was for the limited purpose described in the first paragraph of this section and was not designed to identify all deficiencies in internal control over compliance that might be material weaknesses or significant deficiencies. We did not identify any deficiencies in internal control over compliance that we consider to be material weaknesses. However, material weaknesses may exist that have not been identified.

Other Matters

Other Information

We have audited the basic financial statements of the Key Largo Wastewater Treatment District as of and for the year ended September 30, 2018 and have issued our report dated April 5, 2019. Our audit was conducted for the purpose of forming an opinion on the financial statements as a whole. The accompanying schedule of expenditures of federal awards, as required by the Uniform Guidance, *Audits of States, Local Governments, and Non-Profit Organizations*, is presented for purposes of additional analysis and is not a required part of the financial statements. Such information is the responsibility of management and was derived from and relates directly to the underlying accounting and other records used to prepare the financial statements. The information has been subjected to the auditing procedures applied in the audit of the financial statements and certain additional procedures, including comparing and reconciling such information directly to the underlying accounting and other records used to prepare the financial statements or to the financial statements themselves, and other additional procedures in accordance with auditing standards generally accepted in the United States of America. In our opinion, the information is fairly stated, in all material respects, in relation to the financial statements as a whole.

The purpose of this report on internal control over compliance is solely to describe the scope of our testing of internal control over compliance and the results of that testing based on the requirements of the Uniform Guidance. Accordingly, this report is not suitable for any other purpose.

April 5, 2019

Dyan & assocutes

KEY LARGO WASTEWATER TREATMENT DISTRICT SCHEDULE OF EXPENDITURES OF FEDERAL AWARDS FOR THE YEAR ENDED SEPTEMBER 30, 2018

FederalAgency Pass-through Entity, Federal Program MAJOR PROGRAM	CFDA/ CSFA Number	Agency or Pass-through Number	Ехр	enditures
Department of Defense Florida Key Water Quality Improvement Program	12.113	N/A	\$	998,000
TOTAL EXPENDITURES OF FEDERAL AWARDS			\$	998,000

KEY LARGO WASTEWATER TREATMENT DISTRICT NOTES TO SCHEDULE OF EXPENDITURES OF FEDERAL AWARDS FOR THE YEAR ENDED SEPTEMBER 30, 2018

NOTE A - BASIS OF PRESENTATION

The accompanying schedule of expenditures of federal awards includes the federal grant activity of Key Largo Wastewater Treatment District, Key Largo, Florida (the "District") under the program of the federal government listed below for the fiscal year ended September 30, 2018. The information in this schedule is presented in accordance with the requirements of Title 2 U.S. Code of Federal Regulations (CFR) Part 200, Uniform Administrative Requirements, Cost Principles, and Audit Requirements for Federal Awards. Because the schedule presents only a selected portion of the operations of the District, it is not intended to and does not present the financial position, changes in net assets, cash flows or functional expenses of the District.

The major program tested ensured coverage of at least 20 percent of federally granted funds. Actual coverage is 100 percent of total cash and noncash Federal award program expenditures.

Major Federal Award Programs DescriptionFY2018 ExpendituresPublic Assistance Grants\$ 998,000

NOTE B - SUMMARY OF SIGNIFICANT ACCOUNTING POLICIES

Expenditures reported on the schedule are reported on the accrual basis of accounting. Such expenditures are recognized following the cost principles contained in Title 2 U.S. Code of Federal Regulations (CFR) Part 200, *Uniform Administrative Requirements, Cost Principles, and Audit Requirement for Federal Awards* wherein certain types of expenditures are not allowable or are limited as to reimbursement. Additionally, the District did not elect to use the 10 percent *de minimis* indirect cost rate.

Pass-through entity identifying numbers are presented where available.

NOTE C - FINDINGS OF NONCOMPLIANCE

There were no findings of noncompliance identified in connection with the 2018 Federal Single Audit.

KEY LARGO WASTEWATER TREATMENT DISTRICT SCHEDULE OF FINDINGS AND QUESTIONED COSTS FOR THE YEAR ENDED SEPTEMBER 30, 2018

A. SUMMARY OF AUDIT RESULTS

- 1. The auditor's report expresses an unmodified opinion on the financial statements of Key Largo Wastewater Treatment District, Key Largo, Florida (the "District").
- 2. No significant deficiencies or material weaknesses relating to the audit of the financial statements are reported in the independent auditor's report on internal control over financial reporting and on compliance and other matters based on an audit of financial statements performed in accordance with *Government Auditing Standards*.
- 3. No instances of noncompliance material to the financial statements of the District were disclosed during the audit.
- 4. No significant deficiencies or material weaknesses relating to the audit of the major federal award programs are reported in the independent auditor's report on compliance for each major program and on internal control over compliance required by the Uniform Guidance.
- 5. The independent auditor's report on compliance for the major federal award program for the District expresses an unmodified opinion.
- 6. There were no audit findings relative to the major federal awards tested for the District.
- 7. The programs tested as a major program:

Program CFDA #
Public Assistance Grants 12.113

- 8. The dollar threshold used to distinguish between Type A and Type B programs was \$750,000.
- 9. The District was not determined to be a low-risk auditee.

B. CURRENT YEAR FINDINGS AND RECOMMENDATION - FINANCIAL STATEMENT AUDIT

None

C. PRIOR YEAR FINDINGS

None

D. FINDINGS AND QUESTIONED COSTS - MAJOR FEDERAL AWARDS

None

E. OTHER ISSUES

No summary schedule of prior audit findings and corrective action plan is required because there were no prior audit findings related to federal award programs.



INDEPENDENT AUDITOR'S REPORT ON COMPLIANCE WITH THE REQUIREMENTS OF SECTION 218.415, FLORIDA STATUTES, REQUIRED BY RULE 10.556(10) OF THE AUDITOR GENERAL OF THE STATE OF FLORIDA

Board of Commissioners Key Largo Wastewater Treatment District Key Largo, Florida

We have examined Key Largo Wastewater Treatment District, Key Largo, Florida's ("District") compliance with the requirements of Section 218.415, Florida Statutes, in accordance with Rule 10.556(10) of the Auditor General of the State of Florida during the fiscal year ended September 30, 2018. Management is responsible for District's compliance with those requirements. Our responsibility is to express an opinion on District's compliance based on our examination.

Our examination was conducted in accordance with attestation standards established by the American Institute of Certified Public Accountants. Those standards require that we plan and perform the examination to obtain reasonable assurance about whether the District complied, in all material respects, with the specified requirements referenced in Section 218.415, Florida Statutes. An examination involves performing procedures to obtain evidence about whether the District complied with the specified requirements. The nature, timing, and extent of the procedures selected depend on our judgment, including an assessment of the risks of material noncompliance, whether due to fraud or error. We believe that the evidence we obtained is sufficient and appropriate to provide a reasonable basis for our opinion. Our examination does not provide a legal determination on the District's compliance with specified requirements.

In our opinion, the District complied, in all material respects, with the aforementioned requirements for the fiscal year ended September 30, 2018.

This report is intended solely for the information and use of the Legislative Auditing Committee, members of the Florida Senate and the Florida House of Representatives, the Florida Auditor General, management, and the Board of Commissioners of Key Largo Wastewater Treatment District, Key Largo, Florida and is not intended to be and should not be used by anyone other than these specified parties.

April 5, 2019

Dear & Association



MANAGEMENT LETTER PURSUANT TO THE RULES OF THE AUDITOR GENERAL FOR THE STATE OF FLORIDA

Board of Directors Key Largo Wastewater Treatment District Key Largo, Florida

Report on the Financial Statements

We have audited the accompanying basic financial statements of Key Largo Wastewater Treatment District, Key Largo, Florida ("District") as of and for the fiscal year ended September 30, 2018, and have issued our report thereon dated April 5, 2019.

Auditor's Responsibility

We conducted our audit in accordance with auditing standards generally accepted in the United States of America; the standards applicable to financial audits contained in Government Auditing Standards, issued by the Comptroller General of the United States; and Chapter 10.550, Rules of the Florida Auditor General.

Other Reporting Requirements

We have issued our Independent Auditor's Report on Internal Control over Financial Reporting and on Compliance and Other Matters Based on an Audit of the Financial Statements Performed in Accordance with *Government Auditing Standards*; and Independent Auditor's Report on an examination conducted in accordance with *AICPA Professional Standards*, AT-C Section 315, regarding compliance requirements in accordance with Chapter 10.550, Rules of the Auditor General. Disclosures in those reports, which are dated April 5, 2019, should be considered in conjunction with this management letter.

Purpose of this Letter

The purpose of this letter is to comment on those matters required by Chapter 10.550 of the Rules of the Auditor General for the State of Florida. Accordingly, in connection with our audit of the financial statements of the District, as described in the first paragraph, we report the following:

- I. Current year findings and recommendations.
- II. Status of prior year findings and recommendations.
- III. Compliance with the Provisions of the Auditor General of the State of Florida.

Our management letter is intended solely for the information and use of the Legislative Auditing Committee, members of the Florida Senate and the Florida House of Representatives, the Florida Auditor General, Federal and other granting agencies, as applicable, management, and the Board of Commissioners of Key Largo Wastewater Treatment District, Key Largo, Florida and is not intended to be and should not be used by anyone other than these specified parties.

We wish to thank Key Largo Wastewater Treatment District, Key Largo, Florida and the personnel associated with it, for the opportunity to be of service to them in this endeavor as well as future engagements, and the courtesies extended to us.

Dhaw & Association April 5, 2019

REPORT TO MANAGEMENT

I. CURRENT YEAR FINDINGS AND RECOMMENDATIONS

None

II. PRIOR YEAR FINDINGS AND RECOMMENDATIONS

None

III. COMPLIANCE WITH THE PROVISIONS OF THE AUDITOR GENERAL OF THE STATE OF FLORIDA

Unless otherwise required to be reported in the auditor's report on compliance and internal controls, the management letter shall include, but not be limited to the following:

1. A statement as to whether or not corrective actions have been taken to address findings and recommendations made in the preceding annual financial audit report.

There were no significant findings and recommendations made in the preceding annual financial audit report for the fiscal year ended September 30, 2017.

2. Any recommendations to improve the local governmental entity's financial management.

There were no such matters discovered by, or that came to the attention of, the auditor, to be reported for the fiscal year ended September 30, 2018.

3. Noncompliance with provisions of contracts or grant agreements, or abuse, that have occurred, or are likely to have occurred, that have an effect on the financial statements that is less than material but which warrants the attention of those charged with governance.

There were no such matters discovered by, or that came to the attention of, the auditor, to be reported, for the fiscal year ended September 30, 2018.

- 4. The name or official title and legal authority of the District are disclosed in the notes to the financial statements.
- 5. The District has not met one or more of the financial emergency conditions described in Section 218.503(1), Florida Statutes.
- 6. We applied financial condition assessment procedures and no deteriorating financial conditions were noted as of September 30, 2018. It is management's responsibility to monitor financial condition, and our financial condition assessment was based in part on representations made by management and the review of financial information provided by same.